Airbus Annual Report 2022

# Progressing With

AIRBUS

We pioneer sustainable aerospace for a safe and united world

In 2022, we made progress on objectives that support our purpose to pioneer sustainable aerospace for a safe and united world.

We focused on navigating a complex operating environment while at the same time moving forward with our priorities. This included the development of new products, improving our industrial set-up and securing contracts that help nations protect their values, citizens and sovereignty.

## It was a year of progressing with purpose.

#### Contents

- 02 Airbus SE at a glance
- 04 Chairman's message
- 06 CEO interview
- 08 Purpose in action
- 12 Strategy13 Sustainability
- 15 Airbus
- 16 Airbus Helicopters
- 17 Airbus Defence and Space
- **18** CFO interview
- 20 Share information

Where applicable, 'Airbus' refers to commercial aircraft and the integrated functions while 'the Company' refers to Airbus SE together with its subsidiaries.

#### Rounding

Due to rounding, numbers presented may not add up precisely to the totals provided and percentages may not precisely reflect the absolute figures.



The year saw many significant events across the Company. These included contract signings and programme milestones as well as progress on decarbonisation.

#### **Financial**

#### \_\_\_\_\_

#### Energy consumption (GWh)

(From stationary sources and electricity)

CO2e Scope 1 & 2 emissions (ktons)

Total employee training (millions of hours)

**Ethics & Compliance e-learning sessions** 

Non-Financial<sup>(2)</sup>

2,594

(CO<sub>2</sub> equivalent)

1.79

(1 Oct. 2021 to 30 Sept. 2022)

(1 Oct. 2021 to 30 Sept. 2022)

Number of employees

(End 2021: 126,495)



**Revenues** (€ million)

EBIT Adjusted (€ million)



(2021: 4,865)

**EBIT Reported** (€ million)

(2021: 5,342)

Reported earnings per share <sup>(1)</sup> (€)



(2021: 5.36)

Order intake (€ million)



(1) FY2022 average number of shares 787,080,579 compared to 785,326,074 in FY2021.

(2) For further information see the Non-Financial Information section of the Universal Registration Document 2022.





# Safeguarding future security in Europe

Key defence contracts were signed with governments and between industry partners that will help safeguard Europe's long-term security and its strategic autonomy. These included Demonstrator Phase 1B of the Future Combat Air System programme (pictured), the Eurodrone global contract and Spain's order for 20 latest-generation Eurofighter jets.

# A321XLR flight testing gets underway

 $\langle \cdot \rangle$ 

The A321XLR flew for the first time, with three prototype aircraft involved in the flight testing campaign by the end of the year. It will provide operators with longer range for single-aisle commercial aircraft and offer lower fuel consumption per seat compared to previousgeneration aircraft.

#### Overview / Airbus SE at a glance



 $\wedge$ 

Summit showcases international cooperation The Airbus Summit 2022 brought together business leaders, partners and industry experts to evaluate progress on sustainability in the field of aviation. Panel events focusing on decarbonisation, disruptive technologies and hydrogen sat alongside discussions on the need for robust European defence and security and what's next in Space (pictured, featuring Airbus employee and ESA-selected astronaut Pablo Álvarez Fernández).

#### > New outsize transport service launched

Airbus launched a new transport service for outsized freight based on the BelugaST and aimed at customers worldwide. The BelugaST fleet is progressively being made available as the larger BelugaXLs increasingly serve Airbus' own internal transport requirements. An Airbus Eurostar Neo satellite being delivered to the Kennedy Space Center in Florida (pictured) shows the aircraft's capability.

#### Further progress for the H160 helicopter

The innovative twin-engined H160 helicopter entered into service, representing a key landmark for the programme. Showing its multi-role capability, an H160 started operating in Japan as an 'eye in the sky' for television stations while the first ever ACH160 variant was delivered in Brazil. Meanwhile, the French Navy received its first H160 for search and rescue missions (pictured).





#### Airshows highlight industry's recovery and priorities

Against a backdrop of rising passenger traffic, the aerospace industry reconnected at the Farnborough Airshow for the first time since the COVID pandemic. The UK event (pictured) was also an opportunity for Airbus to display products and showcase its ambition to decarbonise. The ILA Berlin Air Show took place for the first time since 2018, including a strong focus on defence.



#### External revenue split



#### Order book in value by region





René Obermann Chairman of the Board

René Obermann outlines the Company's operating environment and performance in 2022. He also highlights the Board's activities and resolutions at the 2023 AGM.

Dear Shareholders, dear Stakeholders, 2022 proved to be a year of considerable geopolitical and economic uncertainty. In my remarks last year, I referenced what was then an emerging crisis on Europe's eastern

borders. Regrettably, the conflict continues, demonstrating the fragility of global peace and underscoring the need for a renewed focus on defence as a prerequisite for sustainability and prosperity.

**2022 Dividend** (€ per share)

To be proposed to the 2023 AGM

Russia's invasion of Ukraine has been a wake-up call for Europe. It has not only highlighted the essential role that defence plays in society but also how European nations need to work closely together and achieve even higher levels of strategic autonomy in this critical area. They have to remain strong and reliable partner countries within NATO and for other allies. Close cooperation is also required to ensure that Europe remains competitive in the rapidly evolving Space sector.

Reflecting on the year for our industry, the lingering effects of the COVID pandemic, combined with the war in Ukraine, led to global disruption and underscored the need to ensure a robust supply chain, not overly dependent on any single source. Soaring energy prices and inflation impacted the global economy and forced central banks to raise interest rates sharply. This all led to stark increases in the cost of living for people around the world. Heightened geopolitical tensions outside of Europe also compounded the complex operating environment. Nevertheless, passenger traffic continued to recover globally, demonstrating the vital role air travel plays in connecting people and driving international trade.

At Airbus, commercial aircraft deliveries increased year-on-year, although fewer aircraft were delivered than originally targeted amid the difficult operating environment. In a promising development, some important defence contracts were signed that will safeguard EU nations' sovereignty over the coming decades, including the next phase of the Future Combat Air System. Meanwhile, the helicopters business had another successful year with higher deliveries. Overall, the Company reported increased revenues, free cash flow and EBIT Adjusted.

Against this backdrop, the Board and its Committees met frequently during 2022. There were dedicated sessions to discuss topics of note, including the defence strategy, safety and cybersecurity. The Board also closely monitored developments in various legal proceedings and together with the Audit Committee supported management as it adjusted the 2022 guidance during the year. The Remuneration, Nomination and Governance Committee supported the search for a new Chief Financial Officer and new non-executive directors. Recruiting people with key skills and retaining them – particularly in emerging technologies and cybersecurity – was a topic that we revisited several times. Airbus recognises the power of diversity, which drives creativity, innovation and problem solving, and continues to strive to be a competitive employer. Attracting the best talent will be of great importance in the years to come.

Sustainability was a key theme that continued to resonate for the Board, specifically at meetings of the Ethics, Compliance and Sustainability Committee. Important topics such as Ethics and Compliance, our decarbonisation agenda, Human Rights and Inclusion and Diversity were frequently addressed at the highest level. Airbus is dedicated to leading the journey towards sustainable aerospace and coalescing a supportive ecosystem that embraces alternative fuels and enables disruptive technologies. We can't do this alone. The right frameworks and incentives at a government level will be needed to improve both appetite and capacity for sustainable aviation fuel. However, the direction of travel is clear: at the ICAO 41st Assembly, Member States achieved an historic alignment with aviation industry bodies such as IATA and ATAG. adopting the long-term aspirational goal to reach 'net-zero carbon emissions by 2050'.

Board Members were highly motivated to take a closer look at certain Airbus facilities. A Board meeting took place on the Broughton site in the UK while visits were organised at Defence and Space facilities in Getafe (Spain), Manching (Germany) and Labège (France). These visits provide valuable insight into the hard work undertaken by employees to deliver on the Company's priorities.

With the easing of health and travel protocols, members of the Board and management team were pleased to welcome shareholders in person at the 2022 Annual General Meeting in Amsterdam. This meeting approved Irene Rummelhoff's appointment to the Board as a non-executive director, bringing expertise in the fields of energy transition and renewables. Lord Drayson resigned from the Board on the date of the 2022 AGM to focus on his political and business interests, and we thank him for his engagement during his five years as a nonexecutive director.

At this year's AGM, the Board mandates of Ralph Crosby Jr., Mark Dunkerley and Stephan Gemkow are due for renewal and we are proposing a three-year term for Antony Wood. Antony replaced Lord Drayson on the Board in December 2022 and brings with him extensive experience of the aerospace industry and defence sector. Through our staggered director renewal process, we aim to ensure the Board has the right skills going forward.

In 2022, Airbus resumed paying dividends after a two-year hiatus that was necessary to maintain the Company's liquidity and financial strength during the COVID crisis. At this year's AGM, we will propose the payment of a higher aross dividend of € 1.80 per share, reflecting our commitment towards sustainable dividend growth.

Finally, on behalf of the Board I salute the strong engagement of Airbus employees globally, from members of the Executive Committee setting the strategy right through to those joining at the very start of their careers. Together, we aim to ensure that Airbus remains resilient and continues to progress - with purpose.

**René Obermann** Chairman of the Board

# GG

2022 proved to be a year of considerable geopolitical and economic uncertainty... I salute the strong engagement of Airbus employees."

#### **Board of Directors** As of 31 December 2022









René Obermann Chairman of the Board of Directors, Airbus SE

**Guillaume Faury** Chief Executive Officer Airbus SE

Victor Chu

Jean-Pierre Clamadieu Chairman of Ethics. Compliance and Sustainability Committee













Ralph D. Crosby, Jr.

Mark Dunkerlev

Stephan Gemkow

**Catherine Guillouard** Chair of Audit Committee









Amparo Moraleda Chair of Remuneration Nomination and Governance Committee

Irene Rummelhoff

Antony Wood

Audit Committee

Remuneration, Nomination and Governance Committee

**Claudia Nemat** 

Ethics, Compliance and Sustainability Committee

# Staying the COUPSE



Guillaume Faury outlines Airbus' performance in 2022, including the key operational and financial takeaways. He also discusses the priorities for the Company.

#### Q. How would you assess Airbus' year?

Even though there were some notable successes, 2022 proved to be more difficult than expected. We began the year full of optimism, in anticipation of finally putting COVID-19 behind us. Demand for commercial aviation had rebounded in most parts of the world and airlines had high expectations of Airbus to provide them with the aircraft they needed. However, after two years dominated by a pandemic-driven demand crisis, we faced the opposite challenge: a crisis of supply.

There were various macroeconomic headwinds to navigate, and Russia's invasion of Ukraine – plus the related sanctions – added to the adverse operating environment. The industry faced many constraints over the supply of labour, raw materials and electronic components against a backdrop of sharply rising inflation and

We delivered a solid underlying financial performance." energy prices. The pandemic also continued to cast a long shadow in some parts of the world.

However, we came together as Team Airbus to address these challenges and make progress on our strategic priorities. This combined effort meant we achieved our financial targets even though we had to reduce our commercial aircraft delivery targets.

## Q. What were the main operational and commercial developments?

The number of commercial aircraft deliveries rose by eight percent year-on-year to 661, although as stated this was less than we had aimed for. Nevertheless, it was a successful year on the sales front, with the 1,078 gross and 820 net orders reflecting the broad strength, competitiveness and efficiency of our product line.

We set out our A320 Family production plans with an objective to reach a monthly rate of 75 aircraft in 2026. To support this we are modernising and upgrading our industrial set-up globally, including upgrading our A320 Family final assembly facilities to all be capable of producing the in-demand A321 model. We established two new entities in the year for our reorganised and streamlined aerostructures operations. Probably the most significant operational landmark was the maiden flight of our A321XLR, which will open up new routes for single-aisle aircraft operators. Helicopters saw a solid performance with higher deliveries, and a book-to-bill above 1 by units and value. It was particularly pleasing to see the H160 enter into service and mark further delivery milestones, while securing additional orders. Highlights on the military side included the launch of a major upgrade to the Tiger helicopter for France and Spain.

Defence and Space achieved a book-to-bill by value above 1, driven by some major defence projects that are critical to Europe's ambitions for strategic autonomy. This included a major advance in the Future Combat Air System programme, with the signing of the Demonstrator Phase 1B contract, and additionally there was the global Eurodrone agreement. Operational highlights in Space included a successful Moon-orbiting mission for the Orion spacecraft, which relied on the Airbus-built European Service Module.

#### Q. How was the financial performance?

We delivered a solid underlying financial performance overall despite the adverse and complex operating environment. Airbus 'Commercial' and the Helicopters activities each reported higher EBIT Adjusted, while Defence and Space's performance reflected various headwinds including the loss of two Pléiades Neo satellites and the Ariane 6 delay.

Overall, we ended the year with an EBIT Adjusted of  $\in$  5.6 billion, representing a 16 percent increase year-on-year. Free cash flow before M&A and customer financing improved to  $\in$  4.7 billion and was supported by the favourable foreign exchange environment.

The Board has been able to recommend the payment of a 2022 dividend of  $\in$  1.80 per share, up from  $\in$  1.50 in 2021, and representing an improved payout ratio.

#### Q. What are the key priorities for this year and beyond?

We already know that 2023 will be another year characterised by geopolitical and macroeconomic challenges. As a company we have to be prepared for that. The so-called VUCA world is a reality for all businesses now, but I am confident we can still thrive thanks to the pride, ingenuity and commitment of the teams here at Airbus. with our solid foundation of safety, quality, integrity, compliance and security.

This year we need to remain focused on meeting our commitments for both our civil and military customers. We want to deliver on our commercial aircraft backlog over the coming years as there is strong demand globally for more fuel-efficient aircraft. Therefore, one of our principal operational priorities is to ramp-up single-aisle aircraft production. To achieve this we will need to remain vigilant against pressures on our supply chain and work closely with our partners.

Having the right skills and resources internally is vital if we are to meet these growth ambitions, progress with our decarbonisation roadmap and transform the Company. This transformation will usher in the next generation of products and services, including technologies that will be critical for the huge defence projects we are working on. Aside from more traditional technical and manufacturing profiles, we need expertise in areas such as new energies, cyber and digital. Our human resources function is leading the search for the best talent.

As we highlighted at our second Airbus Summit, which took place in late 2022, we have continued to play a leading role in setting the sustainability agenda for the aerospace sector. We made progress on our decarbonisation strategy and through collaboration and partnerships are now seeing our ambitions give way to real progress.

Sustainable aviation fuel (SAF) is a key decarbonisation solution, and we were pleased to announce a partnership with Neste, one of the world's leading SAF producers, to promote the take-up of SAF. We continued to mature new technologies that could power the next generation of commercial aircraft, and announced partnerships that support the development of a hydrogen ecosystem. The aviation industry was buoyed further in 2022 by the announcement that the International Civil Aviation Organization had adopted a long-term aspirational goal to reach 'net-zero carbon emissions by 2050'.

In 2022, we submitted near-term greenhouse gas emission reduction targets to the Science Based Targets initiative (SBTi) for validation. These targets, which cover the entire scope of our emissions, have now been validated. They will help us to provide greater transparency and accountability, and ensure we are doing what we sav we will do.

Our aim is to stay the course and continue pioneering sustainable aerospace for a safe and united world. We know what we need to do, and will remain focused on delivering operational excellence and adapting to meet future challenges.

#### **Executive Committee** As of 31 December 2022









**Guillaume Faury** Chief Executive Officer Airbus SE

Dominik Asam<sup>(1)</sup> Chief Financial Officer

Thierry Baril Bruno Even Chief Executive Officer Chief Human Resources Officer Airbus Helicopters











Alberto Gutiérrez Chief Operating Officer

John Harrison General Counsel

Executive Vice President Digital and Information Management

Catherine Jestin

Julia Kitcher Executive Vice President Communications and Corporate Affairs



Sabine Klauke Chief Technical Officer

Philippe Mhun **Christian Scherer** Executive Vice President Chief Commercial Officer Programmes and Services and Head of Airbus International



Michael Schoellhorn Chief Executive Officer Airbus Defence and Space

(1) Dominik Asam left the Company in March 2023. See page 19 for details on his successor

### Guided by the purpose

Airbus pioneers sustainable aerospace for a safe and united world. The following pages illustrate how this purpose is embedded into everything the Company does.

A321AIRBUS

# Valuing people and their contribution to Airbus' success.

2022 was a year of milestone anniversaries. Airbus has been connecting people with its commercial aircraft for many decades and celebrated the 50th anniversary of the first A300 flight during the year. 2022 also marked the 30th anniversary of the creation of Eurocepter, the foundation for what is now Airbus Helicopters. To celebrate this milestone, Airbus Helicopters hosted Airbus Pioneer Days in France, Germany and Spain, inviting employees and their close family and friends for a day of activities. Airbus also continued to break ground in 2022 with new projects, such as the maiden flight of the A321XLR in June.

Airbus' 130,000 colleagues care deeply about the communities where the Company operates and are united by a shared commitment to maximise

their positive impact on people and the planet. Airbus is pleased to support its employees and the causes they care about through the launch of a new community impact platform, +impact. The Company also hosted events to raise funds for specific partner organisations. For example, Airbus hosted a charity run in October (pictured) 2022 at its Blagnac and Saint-Martin sites in aid of Airbus Foundation partner Alliance pour l'Education – United Way. This charity supports equal opportunities and schooling for young people in priority areas in Toulouse, France.

15

JET A-1

## Developing the SAF ecosystem and bolstering in-house research.

In 2022, Airbus continued to advance its decarbonisation agenda, particularly with the use of sustainable aviation fuel (SAF). The year saw several key milestones in the usage of SAF, with the world's first helicopter flight (an H225)

solely powered by SAF in June, October's first commercial aircraft delivery flight in China using a SAF-blend, and the first 100% SAF flight using an in-service military aircraft (an A330 MRTT) in November. Airbus signed a Memorandum of Understanding (MOU) with Neste, one of the world's leading SAF producers, to promote the aviation sector's transition to SAF. The Company also used 30% SAF on the BelugaST transporting an Airbus-built telecommunications satellite to the Kennedy Space Center in October.

up-to 80% less emissions with a neat product

**DESTE M** 

Sustainable Aviation Fuel TURVAETAISTYS SN () ()

Airbus continued to invest in its in-house research capabilities, particularly those which explore disruptive technologies. The year concluded with a collaboration agreement signed between wholly-owned subsidiary Airbus UpNext and CERN, the European laboratory for particle physics, to mature superconducting technologies and their potential application in future aircraft.

## Helping nations protect their citizens, values and infrastructure.

Airbus products, services and systems are in continuous use by armed forces and public authorities to help nations protect their people, borders and critical assets. Defence is a prerequisite for a safer and more secure world. This was clearly shown in 2022 as major conflict continued on Europe's eastern borders. Airbus-built military aircraft such as the Eurofighter, A330 MRTT, C295 and A400M fulfil critical roles while Airbus satellites provide secure communications for armed forces and connectivity and intelligence solutions to governments. Airbus helicopters perform critical parapublic roles such as search and rescue, law enforcement and emergency medical services while military models such as the H225M and NH90 serve armed forces worldwide.

Airbus Defence and Space successfully tested a removable firefighting kit on the A400M in Spain (pictured), showing the aircraft's wide-ranging capabilities. This innovation was a response to the increasing threat presented by wildfires, as seen so dramatically in parts of Europe and elsewhere during 2022. The Airbus solution comprises a roll-on/roll-off kit that requires no modification to existing aircraft and therefore enables a rapid response to unforeseen fires. These innovations complement Airbus helicopters that are already extensively used in firefighting missions.

# Expanding human knowledge of Earth and the Universe.

The purpose is clearly demonstrated in the Company's pioneering Space activities, from satellites that connect people and monitor climate change on Earth through to spacecraft and instruments that expand human knowledge of the Universe. In 2022, the uncrewed Orion spacecraft (pictured) successfully orbited the Moon before

and a

returning safely as part of NASA's Artemis I mission. Under the full Artemis programme, a lunar landing is planned and would represent humankind's first return to the Moon in over 50 years. Orion relies on Airbus technology for essential functions that the astronauts will need to stay alive through the European Service Module (ESM) which sits just underneath the Crew Module. Under a European Space Agency contract, Airbus in Bremen, Germany, is responsible for building the ESM, which both propels and manoeuvres Orion and provides the spacecraft's crew with water and oxygen.

ET.

The James Webb Space Telescope – which includes the Airbus-built Near Infrared Spectrograph or NIRSpec instrument – started sending images and data back to Earth in 2022. NIRSpec was designed, developed, and integrated on the telescope by a team of more than 70 people at Airbus sites in Ottobrunn and Friedrichshafen, Germany, as well as Toulouse, France – with support from NASA and a number of European subcontractors.



# Grow Airbus as an aerospace and defence leader

The Company's ability to grow in the future will be earned through continuous innovation, both in and around its current portfolio, as well as when preparing the future generation of products and related services.

# Leverage European roots to pursue global reach

Over 50 years, the Company has built on its strong European heritage to become truly international. Continued investment in its global footprint is a key strength when addressing international markets.



# Increase capacity to invest for the future

The right combination of growth, profitability and resilience is vital to the Company's long-term competitiveness. Continuous improvement is essential to further support the Company's resilience and prepare for future investments.



# Lead the transformation of the aerospace industry

Meaningful reductions in carbon emissions are within reach. Through a resilient business model, the Company will continue to lead the decarbonisation of the aerospace sector while meeting international ESG standards.

# Driven by our strategy

The Airbus Strategy is based on four key near-term areas of focus that will enable the Company to deliver on its purpose. These areas of focus are drawn from the major trends that influence our operating environment: geopolitics, sovereignty, resilience and sustainability.

For further details of the strategy see the Universal Registration Document.

# Continuing the SUSTAINABUILTY FOCUS Airbus' purpose is to pioneer sustainable aerospace for a safe and united world. The Company is deeply aware of its responsibility to society and future

#### **Commitment to the UN SDGs**

Through its business activities and sustainability commitments, the Company contributes to at least eight of the United Nations Sustainable Development Goals.

17 PARTNERSHIPS

æ



#### Quality education

Ensure inclusive and equitable quality education and promote lifelong learning opportunities for all.



Gender equality Achieve gender equality and empower all women and girls.



Decent work and economic growth Promote sustained, inclusive and sustainable economic growth, full and productive employment and decent work for all.



Industry, innovation, and infrastructure Build resilient infrastructure, promote inclusive and sustainable industrialisation and foster innovation.



Climate action Take urgent action to combat climate change and its impacts.



Justice for all and build effective, accounta and inclusive institutions at all levels. Partnerships for the goals Strengthen the means of implementation

and revitalise the global partnership for

sustainable development.

Airbus' purpose is to pioneer sustainable aerospace for a safe and united world. The Company is deeply aware of its responsibility to society and future generations, and contributes to the UN Sustainable Development Goals ("SDGs") through its core business and how it operates. The Company approaches sustainability by respecting the planet, valuing people and enabling prosperity. These guiding principles are embedded in its operations and activities.

The Company strives to respect the planet, improving its products as well as addressing its environmental impact. 2022 saw many milestones in the deployment of sustainable aviation fuel, as well as efforts to reduce emissions on Airbus sites and in the service life of Airbus products. In order to hold itself accountable to making continuous improvement in this area, in 2022 Airbus established robust, clearly-defined targets in line with climate science and submitted them to the Science Based Targets initiative (SBTi) for validation, which were approved by the SBTi in January 2023.

The Company is committed to valuing people, with a business built on a foundation of safety,

quality, integrity, compliance and security. Valuing people also means supporting humanitarian efforts and global resilience. Global events in 2022, notably the war in Ukraine, saw the relationship between sustainability and security, and the ways in which safety, defence and sustainability mutually reinforce each other, come to the fore.

The Company enables prosperity, and recognises the way in which it can help to unite cultures, connect economies and encourage global cooperation. Some of the many agreements signed during the course of 2022 included: partnerships with engine manufacturer CFM International to ground- and flight-test a hydrogen combustion engine and a flight-test demonstrator for advanced open fan architecture: a partnership to advance the ecosystem for alternative propulsion technologies with Renault; research on superconductivity that could be applied to future electric or hydrogenpowered aircraft; and a partnership with HyPort to create one of the first airport production and distribution stations for low-carbon hydrogen.

The Company's sustainability strategy remains aligned with four priority sustainability commitments which correspond to the relevant UN SDGs (see table): to lead the journey towards clean aerospace; to build our business on the foundation of safety and quality; to respect human rights and foster inclusion; and to exemplify business integrity. The Universal Registration Document provides detailed disclosures on each of these commitments.



The following examples represent a selection of the sustainability activities which took place across the Company in 2022.

## Strengthening our corporate approach to community impact

In 2022, Airbus SE strengthened its approach to community impact by launching a new Community Impact Policy, with an emphasis on supporting communities in a sustainable. equitable and measurable way, and focusing on three principle themes: supporting and developing vulnerable communities, vouth and quality education, and safeguarding the future of the planet. The Company also launched a new dedicated digital platform, +impact, to empower employees to donate, fundraise and volunteer for causes they care about. To tie in with the launch of this platform, a donation-matching campaign supported impact-projects that had existing partnerships with Airbus: this initiative reached over 60 organisations across 15 countries including the UK, France, Germany, Spain, Kenya, USA, and several countries in the Latin America and Asia Pacific regions.

Throughout the year, Airbus also developed several corporate giving partnerships, prioritising projects which respond to specific community needs and create lasting positive impact. Examples of projects that were undertaken in 2022 included constructing transitional houses in Latin America; securing access to early education opportunities for children from underserved communities in the Philippines and mentoring girls in STEM subjects in Latin America; and biodiversity restoration projects such as rejuvenating two lakes in Bangalore and Manesar (India) and rebuilding a wildlife pond in Bristol (UK).





# Amplifying our impact via the Airbus Foundation

The Airbus Foundation facilitates philanthropic initiatives worldwide by providing access to Airbus' unique portfolio of high-tech products, services and know-how.

In 2022, the Airbus Foundation continued to work with its partners to provide humanitarian response, carrying more than 175 tons of aid and chartering 302 flight hours in response to flooding and famine crises, among others, in countries like the Philippines, Madagascar and Somalia. The Foundation provided 27,419 km<sup>2</sup> of satellite imagery coverage to its partners worldwide to facilitate assessment and response planning.

The Airbus Foundation enriched its offering for young people by launching a new, free-toaccess website featuring STEM content in four languages: the Airbus Foundation Discovery Space. In 2022, the Foundation's youth programmes reached 9,000 students across 17 locations.

The Airbus Foundation provided 2,453 km<sup>2</sup> of satellite imagery to the Connected Conservation Foundation, to support the preservation of wildlife and natural ecosystems in South Africa and Kenya. It also provided imagery and technical data and project management services to the International Union for Conservation of Nature, supporting validation of their Restoration Barometer, which monitors the progress of forest restoration projects.

## Reducing energy consumption and emissions on our sites

The Company is committed to taking environmental responsibility seriously and is actively replacing energy-intensive assets and optimising energy consumption. A portfolio of measures is currently being phased in. This includes low-energy lighting; improved insulation; voltage management; optimised heating, cooling and ventilation systems; and renewable energy production either on site or nearby, such as photovoltaic panels for electricity and biogas or biomass for heating.

In Broughton, UK, Paint Shops were placed on automatic standby during weekends and shutdowns, leading to energy savings of 340 MWh. 17,500 fixed phones were removed across European sites, which in France represented electricity savings of 920 MWh. There are also other levers to be deployed: switching to lower-emission vehicles where possible and better planning of internal flights and logistics. New Beluga jigs and tools have enabled each logistic flight to transport two A350 wings instead of one. Airbus also began to use SAF in its internal flight test activities, and in December 2022 launched its first test campaign to explore the use of renewable fuel for its fleet of maritime vessels.





#### Investing in innovation and research

2022 saw Airbus make a number of investments in innovation and research, putting its weight behind renewable energy technologies. Airbus invested as Limited Partner in Hv24's Clean H2 Infra Fund, which aims to "scale up the global hydrogen economy and end-to-end value chain" by investing in hydrogen infrastructure projects worldwide. Airbus' participation allows it to support the broader hydrogen ecosystem and promote more widespread use of hydrogen on a cross-industry basis. Airbus also continued to explore operational improvements, with the conclusion of the pan-European ALBATROSS project in November, which explored how to improve air traffic management processes using the latest technologies and data science.

The Company invested in Carbon Engineering Ltd., a Canadian-based climate tech company that develops Direct Atmosphere Carbon Capture (DACC) licensed technology. The investment will support R&T efforts in developing advanced technology at Carbon Engineering's largest DACC Research & Development facility. Airbus also signed an agreement with 1PointFive for the offtake purchase of 400,000 tons of carbon removal credits as a way of bringing carbon removals to the aviation industry – a move that attracted interest from a number of major airlines.



External revenues by activity



92%

Platforms

Services

Deliveries (units)



Net order intake (units)

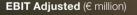


(2021: 507)

**Revenues** (€ million)



(2021:36,164)





 After a reduction of two aircraft previously recorded as sold in December 2021 for which a transfer was not possible due to international sanctions against Russia.

(2) Two A330s delivered on operating lease.

# Airbus

#### Key events 2022

- Deliveries rise 8% to 661<sup>(1)</sup> aircraft
- Book-to-bill significantly above 1
- A321XLR flight testing begins
- Sustainable aviation fuel flights continue

Commercial aircraft orders and deliveries rose year-on-year, with a solid increase in revenues and earnings. 2022 included a number of operational and sustainability milestones.

Gross orders increased to 1,078 commercial aircraft (2021: 771 aircraft), with net orders rising to 820 aircraft (2021: 507 aircraft) and corresponding to a book-to-bill ratio by units well above 1. Increasing momentum was seen for widebodied aircraft, with 63 gross orders of which 24 were A350F freighters. Across all product ranges, the total order backlog stood at 7,239 aircraft at the end of 2022.

A total of 661<sup>(1)</sup> commercial aircraft were delivered (2021: 611<sup>(2)</sup> aircraft) and by aircraft type comprised 53 A220 Family, 516 A320 Family, 32 A330 Family and 60 A350 Family. Revenues increased 15% to € 41,428 million (2021: € 36,164 million), mainly reflecting the higher number of deliveries and the strengthening of the US dollar. EBIT Adjusted increased to € 4,600 million (2021: € 3,570 million), reflecting the delivery increase and supported by some non-recurring elements partly offset by a less favourable currency hedge rate compared to 2021. The nonrecurring elements included positive impacts from retirement obligations and compliancerelated topics, partly offset by the impact from international sanctions against Russia.

#### **Operational developments**

To support the A320 Family ramp-up, Airbus is upgrading its industrial set-up including making all A320 Family aircraft final assembly lines A321-capable. The A321XLR programme began its flight-test campaign, paving the way for the certification of the long-range capable aircraft. By the end of 2022, three prototype A321XLRs were involved in flight-testing.

A new transport service began operations in 2022, using Airbus A300-600ST 'BelugaST' aircraft to deliver special payloads for customers worldwide.

During 2022, Airbus continued to test the potential for higher proportions of sustainable aviation fuel in its commercial aircraft. All Airbus aircraft can currently fly using a 50% blend of SAF. Airbus' ambition is for all of its aircraft to be capable of flying on 100% SAF by 2030.

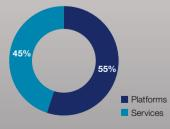


# Airbus Helicopters

#### Key events 2022

- Book-to-bill above 1
- Deliveries increase to 344 units
- H160 goes into operation
- Progress on sustainability roadmap

#### External revenues by activity



The Division contributed positively to the Company's overall financial performance, with higher revenues and earnings. **Deliveries increased and milestones** were achieved on programmes and decarbonisation initiatives.

Airbus Helicopters' order intake was well spread across programmes, with the overall total of 362 net orders (2021: 414 units) including 12 H160s. The book-to-bill ratio was above 1 both in units and value. Significant orders included a major upgrade of the Tiger helicopter for the French and Spanish armies and a follow-up support contract for the US Army's entire fleet of UH-72A and UH-72B Lakota utility and training helicopters.

Deliveries increased to 344 units (2021: 338 units) with the Division retaining its strong market position. On the H160 programme, the first ACH160 was delivered to a Brazilian customer while the French Navy took delivery of the first H160 for search and rescue operations. Meanwhile, the first ever H160 went into service globally, with a Japanese customer.

Revenues increased by 8% to € 7,048 million (2021: € 6.509 million), mainly reflecting growth in services and a favourable mix in programmes. EBIT Adjusted increased to € 639 million (2021: € 535 million), reflecting the higher services and programme execution. Non-recurring elements included the positive impact related to retirement obligations booked in Q1. The EBIT Adjusted margin increased to 9.1% from 8.2% in 2021.

#### Sustainability and innovation

Further progress was made to reduce the carbon footprint of current and future aircraft,

Net order intake (units) **Revenues** (€ million)



with a focus on using sustainable aviation fuel, hybridisation and electrification.

The DisruptiveLab demonstrator was unveiled at the Airbus Summit and uses a clean sheet design to test technologies destined to improve aircraft performance and reduce helicopters' CO<sub>2</sub> emissions. Several partnerships were announced to support the entry-into-service of the CityAirbus NextGen electric vertical take-off and landing prototype. During 2022, an H225 performed the first ever helicopter flight solely powered by sustainable aviation fuel.

Airbus Helicopters continued to innovate for military applications, with the VSR700 unmanned aerial system beginning trials for autonomous take-off and landing capabilities at sea.

#### **Deliveries** (units)

(2021: 414)



#### **EBIT Adjusted** (€ million)



# Eurodron

# Airbus Defence and Space

#### Key events 2022

- Book-to-bill by value around 1.2
- Signing of FCAS, Eurodrone contracts
- Airbus-built ESM powers Orion spacecraft
- Progress on sustainability initiatives

#### Net order intake (€ million)

13,666( (2021: 13,656)

#### Order book (€ million)



**Revenues** (€ million)



EBIT Adjusted (€ million)



#### External revenues by activity

33%

67% Platforms Services

The Division achieved some key defence contract wins while earnings reflected the difficult operating environment. Progress was made on sustainability initiatives.

Airbus Defence and Space's net order intake was stable at € 13,660 million (2021: € 13,656 million), corresponding to a book-to-bill ratio of around 1.2. Included were the Eurodrone global contract, Demonstrator Phase 1B of Europe's Future Combat Air System and 20 latest-generation Eurofighters for the Spanish Air Force. These agreements will support Europe's security requirements and strategic autonomy. In Space Systems, contracts included the supply of two high-performance optical Earth observation satellites and related services for Poland. Revenues increased 11% to  $\in$  11,259 million (2021:  $\in$  10,186 million), mainly driven by higher volume in Military Aircraft and Eurodrone. Underlying profitability, or EBIT Adjusted, decreased to  $\in$  384 million (2021:  $\in$  696 million), mainly reflecting impairments related to the loss of two Pléiades Neo satellites in December and delays to the Ariane 6 launcher, as well as the impact of rising inflation. This was partly offset by higher volume in Military Aircraft, the ramp-up in Eurodrone and the positive impact related to retirement obligations booked in Q1.

#### Operational and sustainability highlights

A total of 10 A400M military airlifters were delivered during the year. The A330 MRTT became the world's first tanker aircraft to be certified for automatic air-to-air refuelling boom operations. Telecommunications satellites were successfully placed into orbit while the Airbus-built European Service Module powered the Orion spacecraft as part of the Artemis I Moon-orbiting mission.

٩

The first test flights of A400M and C295 aircraft partly powered by sustainable aviation fuel (SAF) took place during the year. Separately, Airbus worked with the UK's Royal Air Force and industry partners to conduct a test flight of an in-service A330 MRTT using 100% SAF in both of its engines. Military aircraft played an important role in helping nations to protect their citizens and strongly contributed to various humanitarian missions around the world in 2022. In Space Systems, a number of satellites are in development to support climate change monitoring.

# Solid performance in a complex year

**Dominik Asam** Former Chief Financial Officer

Dominik Asam, who left the Company in March 2023, explains the key drivers behind the 2022 financial performance, focusing on earnings and cash flow.

# **Q:** How was the underlying financial performance?

The year was characterised by a complex operating environment. We met our financial targets and delivered solid results, but were confronted by multiple disruptions in the supply chain that meant we had to adapt our operations during the year. Commercial aircraft deliveries, which are a key driver of the financial performance, rose by 8% but that was only around half of the increase initially planned.

Looking firstly at the top-line, consolidated revenues rose by 13% year-on-year to € 58.8 billion and mainly reflected the higher commercial aircraft deliveries, increased contributions from Airbus Helicopters and Airbus Defence and Space, along with the appreciation of the US dollar. EBIT Adjusted, which measures our underlying earnings, increased by 16% to € 5.6 billion reflecting the aircraft deliveries, competitiveness efforts and the overall net positive impact of non-recurring elements. These included positive effects related to retirement obligations and progress on compliance topics, and negative effects resulting from international sanctions against Russia and the loss of the two Pléiades Neo satellites in December 2022.

Across the business lines, EBIT Adjusted for the commercial aircraft activities increased by 29% to € 4.6 billion, reflecting the deliveries and supported by some non-recurring elements, but partially offset by a less favourable currency hedging rate compared to 2021. Airbus Helicopters made a positive contribution to the Company's overall performance with a 19% increase in EBIT Adjusted to € 639 million, reflecting higher services and good programme execution. The Division's profit margin increased to 9.1% from 8.2% in 2021. Airbus Defence and Space's EBIT Adjusted however declined 45% to € 384 million, mainly due to the loss of the Pléiades Neo satellites, delays to the Ariane 6 launcher, as well as the impact of rising inflation.

#### **Q: What was the reported performance like?**

Consolidated EBIT reported was  $\in$  5.3 billion, stable compared to 2021, with Adjustments totalling a net negative  $\in$  0.3 billion. The largest positive adjustment was from the technical dollar pre-delivery payment mismatch and balance sheet revaluation while on the negative side it was related to a charge on the A400M programme. As far as the bottom line goes, net income amounted to  $\in$  4.2 billion and was broadly in line with 2021, with reported earnings per share of  $\in$  5.40 compared to  $\in$  5.36 in 2021. The solid net income performance was a factor that enabled the Board to propose a higher dividend payout for the year.

## **Q:** Can you explain the cash performance in 2022?

If we start with the gross cash flow from operations of  $\in$  +5.5 billion, this mainly reflected the EBIT Adjusted outcome. Working capital included a positive phasing impact from the timing of receipts and payments and was supported by the strong US dollar. Capital expenditure during the year amounted to around  $\in$  2.5 billion compared to  $\in$  1.9 billion in 2021 as we focused on our main operational priorities including the production ramp-up.

### The year was characterised by a complex operating environment."

GG

Free cash flow before M&A and customer financing totalled  $\in$  4.7 billion, up 33% year-on-year, and was supported by the working capital phasing impact and the dollar appreciation. The cash evolution during the year also reflected the payment of the 2021 dividend totalling  $\in$  1.2 billion and pension contributions of  $\in$  0.6 billion. It's worth noting that the net pension deficit was reduced during the course of 2022, mainly driven by rises in interest rates.

The Company ended the year with an improved net cash position of  $\in$  9.4 billion compared to  $\in$  7.7 billion at the end of 2021. The total liquidity position further strengthened to  $\in$  31.6 billion.

## **Q: How would you summarise your time at Airbus?**

There was obviously quite a steep learning curve to begin with when I joined Airbus from the world of semiconductors back in 2019. However, these are both technology- and innovation-led industries and I'm grateful for my colleagues in Finance and beyond for quickly bringing me up to speed. Looking back, the Company had to weather some major challenges to its balance sheet, including the pandemic and the compliance settlement payments, but it still closed 2022 with a strong liquidity position. Finally, I'd like to wish my successor all the best and no doubt I'll have a sense of pride every time I step onto an Airbus aircraft in the future!

#### **Revenues** (€ million)



#### **EBIT Adjusted** (€ million)



#### **EBIT Reported** (€ million)



#### Net income (€ million)



#### Reported earnings per share<sup>(1)</sup> (€)



(2021: 5.36)

## Free cash flow before M&A and customer financing (€ million)



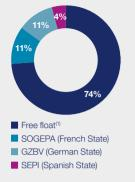


#### CFO succession

Airbus SE announced in February 2023 that Thomas Toepfer (pictured) will succeed Dominik Asam as Chief Financial Officer and join the Company on 1 September 2023. Toepfer has been CFO of Covestro AG – a DAX 40 company and one of the world's leading suppliers of premium polymers – since April 2018. Dominik Asam left Airbus in March 2023 and Xavier Tardy is ensuring continuity during the interim period in addition to his role as Executive Vice President Finance for Airbus Defence and Space.

(1) FY2022 average number of shares 787,080,579 compared to 785,326,074 in FY2021.

#### **Shareholding structure** As of 31 December 2022



(1) Includes shares held by the Company itself.

#### Annual General Meeting: 19 April 2023



E-mail: ir@airbus.com Website: www.airbus.com



- Airbus SE - CAC 40 - DAX 40 - MSCI World Aerospace and Defence Index

# Share Information

# In 2022, the Airbus SE share price was rather volatile and closed at € 111.02, down 1.2%.

After opening at € 113.60 in January, the Airbus SE share price started the year in positive territory, supported by the full-year 2021 commercial aircraft orders and deliveries performance. Later in the first quarter, Airbus SE's share price – in line with global equity markets – suffered from overall supply chain tensions, inflationary pressures and the COVID-19 resurgence in China. This was aggravated from mid-February by Russia's invasion of Ukraine, although defence stocks surged amid the announcement of defence budget increases, and as investors started to reconsider their stance towards the sector.

Share price evolution

In the second quarter, while global equity markets were volatile in line with the aforementioned macro environment, Airbus SE's announcement that it would increase the monthly production rate of the A320 Family to 75 supported the share price, as did the solid financials for the first quarter. Later, the Airbus SE share price was impacted by lower-than-expected deliveries, suppliers' comments on production delays and concerns around the potential impact of energy shortages on Airbus production.

In the third quarter, equity markets partially recovered before retreating from mid-August due to inflationary pressures, central banks' monetary policy decisions and growing fears of recession. Airbus SE's share price was also under pressure following the A320 Family production ramp-up adjustment announced in the Company's first-half results, despite a strong financial performance.

In the fourth quarter, besides following the upward trend of global markets, supported by signs of cooling inflation and slower tightening of interest rate policy, Airbus SE's share price reacted positively to the Company's increased free cash flow guidance. This guidance raised investors' expectations for higher shareholder returns. Towards the end of the year, though, Airbus SE's share price experienced turbulence after rumours about delivery delays in 2023, and following the withdrawal of delivery guidance for the 2022 financial year, alongside the ramp-up adjustment announcement.

With a stable performance throughout 2022 (-1%), Airbus SE shares outperformed the CAC 40 index (-9%) and the DAX 40 index (-12%), but underperformed the aerospace and defence sector (MSCI World Aerospace and Defence Index +11%).

Cover © Airbus SAS 2022 p.2 © Airbus Defence and Space GmbH 2019 p.2 © Airbus SAS 2022 p.3 © Airbus Helicopters 2022 Anthony PECCHI p.4 © Airbus SAS 2022 p.5 Victor Chu, Jean-Pierre Clamadieu © Airbus SAS 2019, René Obermann, Guillaume Faury, Ralph D. Crosby, Jr., Mark Dunkerley, Stephan Gemkow, Catherine Guillouard, Amparo Moraleda, Irene Rummelhoff, Antony Wood © Airbus SAS 2022, Claudia Nemat © Airbus SAS p.6 © Airbus SAS 2022 p.7 © Airbus SAS p.8 © Airbus SAS 2022 p.9 © Neste 2022 p.10 © Airbus Defence and Space GmbH 2022 p.11 © NASA p.12 © Airbus Defence and Space GmbH 2022 p.13 © Airbus SAS 2004 p.13 © Airbus SAS 2022 p.14 © Renata Ahumada 2022 p.14 © Airbus Defence and Space GmbH 2022 p.14 © Airbus SAS 2019 p.14 © Airbus SAS 2019 p.15 © Airbus SAS 2021 p.16 © Airbus Helicopters 2019 Eric RAZ -IMAGINR p.17 © Airbus Defence and Space GmbH 2021 p.18 © Airbus SAS 2019 p.19 © Covestro

All rights reserved.

p.20 © Airbus SAS 2021

Image credits

Designed and produced by Superunion **www.superunion.com** 

Airbus Annual Report 2022

# Universal Registration Document 2022



# Universal Registration Document

Airbus SE is a European public company (*Societas Europaea*), with its seat in Amsterdam, the Netherlands, which is listed in France, Germany and Spain.

As a result of the relabelling to a single Airbus brand, Airbus SE together with its subsidiaries is referred to as "**the Company**" and no longer the Group. The segment formerly known as "Airbus Commercial Aircraft" is referred to as "**Airbus**". See "– Management's Discussion and Analysis of Financial Condition and Results of Operations – 2.1.1.2 Reportable Business Segments".

In addition to historical information, this Universal Registration Document includes forward-looking statements. The forwardlooking statements are generally identified by the use of forward-looking words, such as "anticipate", "believe", "estimate", "expect", "intend", "plan", "project", "predict", "will", "should", "may" or other variations of such terms, or by discussion of strategy. These statements relate to the Company's future prospects, developments and business strategies and are based on analyses or forecasts of future results and estimates of amounts not yet determinable. These forward-looking statements represent the view of the Company only as of the dates they are made, and the Company disclaims any obligation to update forward-looking statements, except as may be otherwise required by law. The forward-looking statements in this Universal Registration Document involve known and unknown risks, uncertainties and other factors that could cause the Company's actual future results, performance and achievements to differ materially from those forecasted or suggested herein.

These include changes in general economic and business conditions, as well as the factors described under "Risk Factors" below.

This Universal Registration Document was prepared in accordance with Annex 1 and 2 of Commission Delegated Regulation (EU) 2019/980 and has been filed in English with the *Autoriteit Financiële Markten* (the "**AFM**") on 4 April 2023 in its capacity as competent authority under Regulation (EU) 2017/1129 (the "**Prospectus Regulation**") without prior approval pursuant to Article 9 of the Prospectus Regulation.

This Universal Registration Document may be used for the purposes of an offer to the public of securities or admission of securities to trading on a regulated market if approved by the AFM together with any amendments, if applicable, and a securities note and summary approved in accordance with the Prospectus Regulation.

#### **Risk Factors**



Information on the Company's Activities

02

Management's Discussion and Analysis of Financial Condition and Results of Operations

03

General Description of the Company and its Share Capital



**Corporate Governance** 

05

**General Information** 

# Universal Registration Document

Risk Factors		
1.	Financial Market Risks	8
2.	Business-Related Risks	12
3.	Legal Risks	20
	Environment Useren Diebte Uselth & Cefety Dieke	00

4. Environment, Human Rights, Health & Safety Risks 23

# 01

Infor	Information on the Company's Activities 29		
1.1	Presentation of the Company	30	
1.1.1	Overview	30	
1.1.2	Airbus (Commercial Aircraft)	35	
1.1.3	Helicopters	44	
1.1.4	Defence and Space	50	
1.1.5	Investments	57	
1.1.6	Insurance	58	
1.1.7	Legal and Arbitration Proceedings	58	
1.2	Non-Financial Information	61	
1.2.1	The Company's Approach to Sustainability	61	
1.2.2	Climate Change	68	
1.2.3	Pollution	86	
1.2.4	Materials and Circularity	88	
1.2.5	Water	90	
	Biodiversity	92	
	Aviation and Product Safety	93	
1.2.8		95	
1.2.9	Health and Safety	97	
	Human Rights	102	
1.2.11	Inclusion and Diversity	107	
1.2.12	Social Dialogue	109 111	
	People Business Integrity	115	
	Responsible Supply Chain	113	
	Community Impact	126	
	ESG Data Board	128	
	TCFD Correspondence Table	137	
	EU Taxonomy	138	
	GRI Index	144	
	SASB Correspondence Table	148	
1.3	Other Corporate Activities	149	
1.4	Recent Developments	157	

# 

Management's Discussion and Analysis of Financial Condition and Results of Operations 159			
2.1	Operating and Financial Review	160	
2.1.1	Overview	161	
2.1.2	Significant Accounting Considerations,		
	Policies and Estimates	164	
2.1.3	Performance Measures	165	
2.1.4	Results of Operations	169	
2.1.5	Changes in Total Equity		
	(Including Non-Controlling Interests)	173	
2.1.6	Liquidity and Capital Resources	174	
2.2	Financial Statements	178	
2.3	Statutory Auditor Fees	178	
2.4	Information Regarding the Statutory Auditors	178	

# 

#### **General Description of the Company** and its Share Capital

3.1	General Description of the Company
3.1.1	Commercial and Corporate Names,
	Seat and Registered Office
3.1.2	Legal Form
3.1.3	Governing Laws and Disclosures
3.1.4	Date of Incorporation and Duration of the Company
3.1.5	Objects of the Company
3.1.6	Commercial and Companies Registry
3.1.7	Inspection of Corporate Documents
3.1.8	Financial Year
3.1.9	Allocation and Distribution of Income
3.1.10	General Meetings
3.1.11	Disclosure of Holdings
3.1.12	Mandatory Disposal
3.1.13	Mandatory Offers
0.1.10	Manualory Offers
<b>3.2</b>	General Description of the Share Capital
3.2	General Description of the Share Capital
<b>3.2</b> 3.2.1	General Description of the Share Capital Issued Share Capital
<b>3.2</b> 3.2.1 3.2.2	General Description of the Share Capital Issued Share Capital Authorised Share Capital
<b>3.2</b> 3.2.1 3.2.2	<b>General Description of the Share Capital</b> Issued Share Capital Authorised Share Capital Modification of Share Capital or Rights Attached
<b>3.2</b> 3.2.1 3.2.2 3.2.3	<b>General Description of the Share Capital</b> Issued Share Capital Authorised Share Capital Modification of Share Capital or Rights Attached to the Shares
<b>3.2</b> 3.2.1 3.2.2 3.2.3	<b>General Description of the Share Capital</b> Issued Share Capital Authorised Share Capital Modification of Share Capital or Rights Attached to the Shares Securities Granting Access to the Company's
<b>3.2</b> 3.2.1 3.2.2 3.2.3 3.2.4	<b>General Description of the Share Capital</b> Issued Share Capital Authorised Share Capital Modification of Share Capital or Rights Attached to the Shares Securities Granting Access to the Company's Share Capital
<b>3.2</b> 3.2.1 3.2.2 3.2.3 3.2.4 3.2.5	<b>General Description of the Share Capital</b> Issued Share Capital Authorised Share Capital Modification of Share Capital or Rights Attached to the Shares Securities Granting Access to the Company's Share Capital Changes in the Issued Share Capital
<ul> <li><b>3.2</b></li> <li>3.2.1</li> <li>3.2.2</li> <li>3.2.3</li> <li>3.2.4</li> <li>3.2.5</li> <li><b>3.3</b></li> </ul>	General Description of the Share Capital Issued Share Capital Authorised Share Capital Modification of Share Capital or Rights Attached to the Shares Securities Granting Access to the Company's Share Capital Changes in the Issued Share Capital Shareholdings and Voting Rights
<b>3.2</b> 3.2.1 3.2.2 3.2.3 3.2.4 3.2.5 <b>3.3</b> 3.3.1	General Description of the Share Capital Issued Share Capital Authorised Share Capital Modification of Share Capital or Rights Attached to the Shares Securities Granting Access to the Company's Share Capital Changes in the Issued Share Capital Shareholdings and Voting Rights Shareholding Structure at the End of 2022

3.3.4	Changes in the Shareholding of the Company	195
3.3.5	Persons Exercising Control over the Company	195
3.3.6	Simplified Group Structure Chart	195
3.3.7	Purchase by the Company of its Own Shares	197
3.4	Dividends	199
	Dividends Dividends and Cash Distributions Paid	<b>199</b> 199
3.4.1	Dividends and Cash Distributions Paid	199

# 

178	78 Corporate Governance		203
178	4.1	Management and Control	204
	4.1.1	Corporate Governance Arrangements	204
	4.1.2	Dutch Corporate Governance Code,	
		"Comply or Explain"	228
	4.1.3	Enterprise Risk Management System	229
	4.1.4	Internal Audit	231
	4.2	Interests of Directors and Principal	
		Executive Officers	232
181	4.2.1	Remuneration Policy	232
182	4.2.2	Long-Term Incentives Granted to the Chief	
		Executive Officer	247
182	4.2.3	Related Party Transactions	247
182	4.3	<b>Employee Success Sharing and Incentive Plans</b>	248
182	4.3.1	Employee Success Sharing and Incentive Agreements	248
183	4.3.2	Employee Share Ownership Plans	248
184	4.3.3	Long-Term Incentive Plans	249

# 

	Gene	eral Information	255
	5.1	Entity Responsible for the Universal Registration Document	256
	5.2	Statement of the Entity Responsible for the Universal Registration Document	256
	5.3	Information Policy	256
	5.4	Undertakings of the Company Regarding Information	257
	5.5	Significant Changes	257
	5.6	Statement on Approval	257

6 Airbus / Annual Report – Universal Registration Document 2022

# Risk Factors

1.	Financial Market Risks	8
2.	Business-Related Risks	12
3.	Legal Risks	20
4	Environment, Human Bights, Health & Safety Bisks	23

The Company is subject to the risks and uncertainties described below that may materially affect its business, results of operations and financial condition. These are not the only risks the Company faces. Additional risks and uncertainties not presently known to the Company, or that it currently considers immaterial may also impair its business and operations.

Although a certain degree of risk is inherent in the Company's business (as described in the risk factors mentioned in this section), the Company endeavours to minimise risk to the extent reasonably possible. To achieve its strategy, the Company is prepared to take modest or low event risks to provide sufficient predictability on profitability and cash flow given the necessity to stay competitive, invest in research and development and manage the diversified business portfolio in a world of uncertain market and economic conditions. Due to the importance of programmes and operations for the Company, a particular focus is put on the operational dimension of risk identification and management. Within the area of legal and compliance risks, the Company seeks to ensure that its business practices conform to applicable laws, regulations and ethical business principles, while developing a culture of integrity. Regarding financial risks, our risk approach can be qualified as prudent and the Company aims to minimise the downside risk through an appropriate liquidity buffer, moderate financial leverage and the use of hedging derivatives and other insurance products.

# 1. Financial Market Risks

## **Global Economic Conditions**

#### The Company's business, results of operations and financial condition are materially affected by global economic conditions.

Market disruptions and significant economic downturns may develop quickly due to, among other things, crises affecting credit or liquidity markets, regional or global recessions, sharp fluctuations in or sustained high commodity prices (including gas and oil), energy shortage or unavailability, currency exchange rates or interest rates, rapid increases in or sustained high levels of inflation or deflation, sovereign debt and bank debt rating downgrades, restructurings or defaults, or adverse geopolitical events (including armed conflicts such as Russia's invasion of Ukraine, rising tensions around the world, global pandemic diseases such as COVID-19 or the impact of potentially conflicting policies from the United States ("US"), European Union, Russia and China with ramifications beyond their borders). Recent US administrations have introduced greater uncertainty with respect to US tax and trade policies, tariffs and government regulations affecting trade between the US and other countries. Such measures, and the countermeasures they provoked, affected and may continue to affect countries where our customers and suppliers are located or where the Company has an operational presence or to which its financing activities are linked. See "- Business-Related Risks - Ukraine Crisis",

"- Business-Related Risks - COVID-19 Risks" and "- Business-Related Risks - Availability of Government and other Sources of Financing".

The Company's global presence includes France, Germany, Spain and the UK as well as fully-owned subsidiaries in the US, China, Japan, India and in the Middle East, and spare parts centres in Hamburg, Frankfurt, Washington, Beijing, Dubai and Singapore. At the end of 2022, the Company had engineering and training centres in Toulouse, Miami, Mexico, Wichita, Hamburg, Bangalore, Beijing and Singapore. There are also hubs and field service stations around the world. The Company also relies on industrial co-operation and partnerships with major companies and a wide network of suppliers. This global presence entails the risk of being affected by weak market and economic conditions in particular in Europe, the US and Asia where it manufactures and to which it sells the majority of its products.

It is a priority to ensure that the Company can identify, attract, develop and retain a world-class competent, motivated and flexible workforce, which fits current business requirements and future business needs in each of the countries in which the Company has a presence. A change in economic conditions in any of the geographies where the Company has significant numbers of employees or key employees may therefore impact its ability to compete effectively for employees in such countries. At the end of 2022, approximately 18,000 suppliers from more than 90 countries supply parts, components, systems and services to the Company. In 2022, the Company's overall external sourcing volume was estimated around €44 billion. The Company requires its suppliers' and subcontractors' services in order to deliver our products and generate revenue and profit. Therefore financial, economic and geopolitical instability in any part of the world that would affect our suppliers or subcontractors, including conditions resulting in sharply rising inflation, increasing energy prices, their inability to obtain credit or even in their insolvency, could impact the Company's ability to meet its customer obligations in a satisfactory and timely manner. In addition, financial, economic and geopolitical instability affecting suppliers or subcontractors could impact such parties' ability to meet their obligations under risk sharing partnership agreements entered into with the Company. The health and economic crisis resulting from the COVID-19 pandemic and the consequences of Russia's invasion of Ukraine have increased the Company's exposure to supply chain risk. See "- Business-Related Risks - Dependence on Key Suppliers and Subcontractors".

The behaviour of our customers and by extension, the demand for and supply of the Company's products and services has been and may continue to be materially affected by global economic conditions. Historically, the Company has experienced that order intake for commercial aircraft has shown cyclical trends, due in part to changes in passenger demand for air travel and the air cargo share of freight activity, which are in turn driven by a range of economic variables including gross domestic product ("**GDP**") growth and private consumption levels.

A deterioration in economic factors driven by geopolitical events such as Russia's invasion of Ukraine or by new variants of the COVID-19 pandemic and the related drop in air travel in many parts of the world driving our commercial airline business, could lead to protracted weak demand for our commercial aircraft. The relative size of the Company's commercial aircraft business relative to its defence, space and government activities has diluted the latter's ability to serve as an effective tool to counter commercial cycles.

Demand for military and parapublic products may be affected by governmental budget constraints caused by economic pressure.

Therefore protracted weak global economic conditions could directly result in:

- financial distress of airlines and lessors, and potential bankruptcies around the world;
- requests by customers to postpone or cancel existing orders for aircraft (including helicopters) or decisions by customers to review their order intake strategy due to, among other things, lack of adequate credit supply from the market to finance aircraft purchases or increases in operating costs or weak levels of passenger demand for air travel and cargo activity more generally, which could negatively impact the Company's results of operations;

- variations in public spending for defence, homeland security and space activities, which may lead to termination or reduction of future funding or cancellations or delays impacting existing contracts which could negatively impact the Company's results of operations; and
- an increase in the amount of sales financing that the Company is requested to provide to its customers to support mainly aircraft deliveries typically secured over the underlying aircraft and bearing exposure to the customer credit risk. See "- Financial Market Risks - Sales Financing Arrangements".

In addition, in the commercial aircraft industry it is the industry standard to include revision clauses in sales and supplier contracts due to the lengthy terms of such contracts. Such revision clauses can be based on one or multiple indices and therefore, can evolve due to changes in economic measures on which such indices are based, thereby potentially negatively impacting the Company's results.

The Company generally finances its manufacturing activities and product development programmes, and in particular the development of new commercial aircraft, through a combination of cash flows generated by operating activities, customer advances, European governments' refundable advances and risk-sharing partnerships with subcontractors. In addition, the Company's military activities benefit from governmentfinanced research and development contracts. If necessary, the Company may raise funds in the capital markets. Weak economic circumstances, uncertainty or adverse trends leading to liquidity constraints or reduced availability of finance for the Company's customers, suppliers, European and other governments, and other risk sharing partners may affect the Company's ability to finance its product development programmes and raise funds in the capital markets.

The Company's financial results could also be negatively affected depending on gains or losses realised on the sale or exchange of financial instruments; impairment charges resulting from revaluations of debt and equity securities and other investments; interest rates; cash balances; and changes in fair value of derivative instruments. Increased volatility in the financial markets and overall economic uncertainty would increase the risk of the actual amounts realised in the future on the Company's financial instruments differing significantly from the fair values currently assigned to them.

Although the potential negative impact of global economic conditions has been thoroughly assessed, the consequences thereof could have unforeseen material effects on the Company's business, results of operations and financial condition, and in particular if these were to impact the Company's commercial aviation activities or otherwise impact its access to financing.

## Foreign Currency Exposure

In 2022, more than 70% of the Company's revenues are denominated in US dollars, with approximately 60% of such currency exposure "naturally hedged" by US dollar-denominated costs. The remainder of costs are incurred primarily in euros and to a lesser extent, pounds sterling. Consequently, to the extent that the Company does not cover its net current and future exchange rate exposure from the time of a customer order to the time of delivery, its profits will be affected by market changes in the exchange rate of the US dollar against these currencies. There are complexities inherent in determining whether and when foreign currency exposure of the Company will materialise, in particular given the possibility of unpredictable revenue variations arising from order cancellations, postponements or delivery delays.

Regarding the foreign exchange risk, the Company may also have difficulty in fully implementing its hedging strategy if its hedging counterparties are unwilling to increase derivatives risk limits with the Company, and is exposed to the risk of non-performance or default by these hedging counterparties. The exchange rates at which the Company is able to hedge its foreign currency exposure may also deteriorate, as the euro could appreciate against the US dollar for some time, as has been the case in the past and as higher capital requirements for banks result in higher credit charges for uncollateralised derivatives. Accordingly, the Company's foreign currency hedging strategy may not protect it from significant changes in the exchange rate of the US dollar to the euro and the pound sterling, in particular over the long-term, which could have a negative effect on its financial condition and results of operations.

Moreover, to further mitigate the impact of exchange rate fluctuations on its profits, the Company might enter into a euro conversion agreement with its customers to convert fully or partially the payment from US dollar into euro based on an agreed conversion rate. This agreement is implemented on an exceptional basis and at the specific request of the customer, and is accounted for in the IFRS Consolidated Financial Statements as a contract in euros. Since 2022 and going-forward, the Company has presented its matured hedge portfolio and euro conversion on a blended basis and therefore blended rates reflect both the EBIT impact of hedge rates of the US dollar hedge portfolio and euro conversion.

As of 31 December 2022, the blended portfolio which amounts to US\$93.9 billion with maturities up to 2029 and covers a major portion of the foreign exchange exposure expected over the period of the operative planning.

The portion of the Company's US dollar-denominated revenues that is not covered in accordance with the Company's coverage strategy will be exposed to fluctuations in exchange rates, which may be significant.

Furthermore, the Company is exposed to certain other price risks such as interest rate risks, changes in commodity prices and in the price of its own stocks. Adverse movements of these prices may jeopardise the Company's profitability if not hedged.

Currency exchange rate fluctuations in currencies other than the US dollar in which the Company incurs its principal manufacturing expenses (mainly the euro) may affect the ability of the Company to compete with competitors whose costs are incurred in other currencies. This is particularly true with respect to fluctuations relative to the US dollar, as many of the Company's products and those of its competitors (e.g. in the defence export market) are priced in US dollars. The Company's ability to compete with competitors may be eroded to the extent that any of the Company's principal currencies appreciates in value against the principal currencies of such competitors.

The Company's consolidated revenues, costs, assets and liabilities denominated in currencies other than the euro are translated into the euro for the purposes of compiling its financial statements. Changes in the value of these currencies relative to the euro will, therefore, have an effect on the euro value of the Company's reported revenues, costs, EBIT<sup>(1)</sup>, other financial results, assets, liabilities and equity.

## **Sales Financing Arrangements**

In support of sales, the Company may agree, case by case, to participate in the financing of selected customers. Over 2020 to 2022, the average number of aircraft delivered in respect of which financing support has been provided by Airbus amounted to approximately 1% of the number of deliveries over the same period.

The risks arising from the Company's sales financing activities may be classified into two categories: (i) credit risk, which relates to the customer's ability to perform its obligations under a financing arrangement, and (ii) aircraft value risk, which primarily relates to unexpected decreases in the future value of aircraft. Defaults by its customers or significant decreases in the value of the financed aircraft in the resale market may materially adversely affect the Company's business, results of operations and financial condition. The Company's sales financing arrangements expose it to residual aircraft value risk, because it generally retains security interests in aircraft for the purpose of securing customers' performance of their financial obligations to the Company, and/ or because it may guarantee a portion of the value of certain aircraft at certain anniversaries from the date of their delivery to customers. Under adverse market conditions, the market for used aircraft could become illiquid and the market value of used aircraft could significantly decrease below projected amounts. In the event of a financing customer default at a time when the market value for a used aircraft has unexpectedly decreased, the Company would be exposed to the difference between the outstanding loan amount and the market value of the aircraft, net of ancillary costs (such as maintenance and remarketing costs, etc.). Similarly, if an unexpected decrease in the market value of a given aircraft coincided with the exercise

(1) Airbus continues to use the term EBIT. EBIT is identical to profit before financial result and income taxes.

window date of an asset value guarantee with respect to that aircraft, the Company would be exposed to losing as much as the difference between the market value of such aircraft and the guaranteed amount, though such amounts are usually capped. Through the Airbus Asset Management department or as a result of past financing transactions, the Company is the owner of used aircraft, exposing it directly to fluctuations in the market value of these used aircraft. In addition, the Company has backstop commitments to provide financing related to orders on the Company's and ATR's backlog. The Company's sales financing exposure could rise in line with future sales growth depending on the agreement reached with customers. The Company remains exposed to the risk of defaults by its customers or significant decreases in the value of the financed aircraft in the resale market, which may have a negative effect on its future financial condition and results of operations.

## Liquidity

The Company is exposed to liquidity risk in case of funding needs during a market disruption situation. If the liquidity risk would materialise, the Company could be at risk of not being able to pay its creditors and shareholders in due time or could have to delay the closing of some transactions. The liquidity risk can arise when money markets and debt capital markets are closed for new issuances for a period of time. In order to mitigate this risk, the Company maintains:

- significant amounts of highly liquid cash on-balance sheet;
- undrawn committed credit facilities;
- diversified euro funding programmes (such as a €12 billion euro medium-term note ("EMTN") programme eligible to the Corporate Sector Purchase Programme of the European Central Bank ("ECB"), a €11 billion Negotiable European Commercial Paper programme eligible to the Pandemic Emergency Purchase Programme of the ECB, and a €4 billion euro Commercial Paper programme); and
- access to US dollar funding (through a US\$3 billion US Commercial Paper programme, and a 144A US dollar bond market).

On 5 July 2022, the Company signed a new sustainabilitylinked Revolving Syndicated Credit Facility (the "**2022 facility**") committed by 38 banks for  $\in$ 8 billion with a maturity of five years and two extension options of one year (subject to banks' approval). This facility incorporates an adjustment mechanism that links the applicable margin of the facility (which can go either up or down) to the achievement of annual targets for two selected sustainability key performance indicators related to environmental rating and health & safety. The 2022 facility cancels and replaces the  $\in$ 6 billion Revolving Syndicated Credit Facility signed in 2020.

Going forward, the Company will continue to adopt a prudent approach when it comes to managing its liquidity with the objective of maintaining its robust credit rating.

### **Counterparty Credit**

In addition to the credit risk relating to sales financing as discussed above, the Company is exposed to credit risk to the extent of non-performance by its counterparties for financial instruments, such as hedging instruments (US\$76.2 billion nominal value at 31 December 2022) and cash investments (€22.06 billion nominal value at 31 December 2022). However, the Company has policies in place to avoid concentrations of credit risk and to ensure that credit risk exposure is limited.

Counterparties for transactions in cash, cash equivalents and securities as well as for derivative transactions are limited to highly-rated financial institutions, corporates or sovereigns. The Company's credit limit system assigns maximum exposure lines to such counterparties, based on a minimum credit rating threshold as published by Standard & Poor's and Moody's. If neither is present, Fitch ratings are used. Besides the credit rating, the limit system also takes into account fundamental counterparty data, as well as sector and maturity allocations and further qualitative and quantitative criteria such as credit risk indicators. The credit exposure of the Company is reviewed on a regular basis and the respective limits are regularly monitored and updated.

As of 31 December 2022 the credit exposure had been estimated as follows (in € million)<sup>(1)</sup>:

Source of risk	Exposure	Unexpected Loss Contribution
Banks	4,991	34
Corporates	4,816	104
Sovereign issuers	1,583	15
Money market funds	12,210	17
Total	23,600	170

<sup>(1)</sup> Not audited.

The Company also seeks to maintain a certain level of diversification in its portfolio between individual counterparties as well as between financial institutions, corporates and sovereigns in order to avoid an increased concentration of credit risk on only a few counterparties.

However, there can be no assurance that the Company will not lose the benefit of certain derivatives or cash investments in case of a systemic market disruption. In such circumstances, the value and liquidity of these financial instruments could decline and result in a significant impairment, which may in turn have a negative effect on the Company's financial condition and results of operations.

Moreover, the progressive implementation of new financial regulations and adjustments to existing regulations will have an impact on the business model of banks (for example, the split between investment banking and commercial banking activities) and on the capital structure and cost of such banks' activities in relation to over-the-counter derivatives, and therefore on the funding consequences of central clearing and collateralisation of over-the-counter derivatives for corporations like the Company. This may ultimately increase the cost and reduce the liquidity of the Company's long-term hedges, for example, as banks seek to either pass-on the additional costs to their corporate counterparties or withdraw from low-profit businesses altogether.

## **Pension Commitments**

The Company participates in several pension plans for both executive and non-executive employees, some of which are underfunded. As of 31 December 2022, the provision for retirement plans and similar obligations amounted to €3.5 billion (compared to €7.1 billion as of 31 December 2021). In addition as a consequence of the increased discount rates a non-current asset of €0.6 billion has been accounted for to reflect the surplus in two pension funds in the UK. For information related to these plans, please refer to the "Notes to the IFRS Consolidated Financial Statements – Note 32: Post-Employment Benefits". The Company has recorded a provision in its balance sheet for its share of the underfunding measured in accordance with IFRS based on current estimates. These estimates will be reviewed annually and as the case may be revised leading the Company to record lower or higher provisions.

Necessary adjustments of such provisions include but are not limited to (i) the discount factor (dependent in part on interest rates) and the inflation rate applied to calculate the net present value of the pension liabilities, (ii) the performance of the asset classes which are represented in the pension assets, and (iii) behavioural assumptions regarding beneficiaries, and (iv) additional cash injections contributed by the Company from time to time to the pension assets. The Company has taken measures to reduce potential losses on the pension assets and to better match the characteristics of the pension liabilities with those of the pension assets as a long-term objective. Nevertheless, any required additional provisions would have a negative effect on the Company's total equity (net of deferred tax), which could in turn have a negative effect on its future financial condition.

# 2. Business-Related Risks

## **Commercial Aircraft and Helicopter Market Factors**

Historically, the Company has experienced that order intake for commercial aircraft has shown cyclical trends, due in part to changes in passenger demand for air travel and the air cargo share of freight activity, which are in turn driven by a range of economic variables, such as GDP growth, private consumption levels or working age population size. Other factors, however, play an important role in determining the market for commercial aircraft, such as (i) the average age and technical obsolescence of the fleet relative to new aircraft; (ii) the number and characteristics of aircraft taken out of service and parked pending potential return into service; (iii) passenger and freight load factors; (iv) airline pricing policies and resultant yields; (v) airline financial health; (vi) the availability of third party financing for aircraft purchases; (vii) evolution of fuel price; (viii) regulatory environment; (ix) environmental constraints imposed upon aircraft operations, such as the Carbon Offsetting and Reduction Scheme for International Aviation ("CORSIA"), carbon standards and other environmental taxes; and (x) market evolutionary factors such as the volume of business-related travel or the growth of low-cost passenger airline business models or the

impact of e-commerce on air cargo volumes or consolidation of airlines. The health and economic crisis resulting from the COVID-19 pandemic, armed conflicts such as Russia's invasion of Ukraine, and rising tensions around the world can amplify the impact of these factors.

The factors described above may have a material impact on the commercial aircraft industry and, therefore, on the Company's financial condition and results of operations. In 2022, the commercial aircraft business segment of Airbus recorded total revenues of €41.4 billion – representing 69% of the Company's revenues. See "– Information on the Company's Activities – 1.1.1 Overview". During the COVID-19 pandemic, the Company observed that the downturn in its commercial aircraft business was partially mitigated by its defence, space and government activities. Such a cyclical pattern had already been observed in the past but historically diminished, due to the significant growth of the Company's commercial aircraft business relative to its other activities, until the global pandemic arrived.

The commercial helicopter market in which the Company operates has shown cyclical trends and could also be influenced by factors listed above. The civil & parapublic market has shown signs of recovery in 2022, notably in the intermediate single engine and medium twin helicopter segment and the private & business aviation and aerial work market. The offshore oil & gas market shows signs of recovery with increased flight hours however the level of investment in the acquisition of new platforms has not significantly increased. Flight hours have now exceeded pre-pandemic levels and Airbus Helicopters has increased revenues thanks to the wide-ranging portfolio of service solutions.

## **COVID-19 Risks**

Over the last three years, new variants of the COVID-19 pandemic, the resulting health and economic crisis and actions taken in response to the spread of the pandemic, including government measures, lockdowns, travel limitations and restrictions, have resulted in significant disruption to the Company's business, operations and supply chain.

The aerospace industry, the financial health of operators, airlines, lessors and suppliers, commercial aircraft market, demand for air travel and commercial air traffic have been severely impacted by the COVID-19 pandemic and the resulting health and economic crisis. As a result, airlines reduced capacity, grounded portions of their fleets and sought to implement measures to reduce cash spending and secure liquidity. Some airlines also sought arrangements with creditors, restructuring or applying for bankruptcy or insolvency protection, which may have further consequences for the Company and its order book as well as other consequences resulting from the related proceedings. The Company will continue to face additional risks and uncertainties resulting from future consequences of the health and economic crisis on operators, airlines, lessors, suppliers and other actors in the air transport industry. See also "- Business-related risks - Commercial Aircraft and Helicopter Market Factors" below.

Notably in 2020 and 2021, a number of measures were taken by the Company to implement stringent health and safety procedures while taking account of stock levels and production lead-times. The COVID-19 crisis may lead to further disruptions to the Company's internal operations and to its ability to deliver products and services. See also "– Business-related risks – Dependence on Key Suppliers and Subcontractors" below.

In addition to its impact on the financial viability of operators, airlines and lessors and the reduction of commercial air traffic, lockdowns, travel limitations and restrictions around the world have posed logistical challenges and may continue to cause disruptions to the Company's business, its operations and supply chain. These measures have and may continue to adversely affect the Company's ability to deliver products and services as well as customers' ability to take delivery of aircraft.

The Company has been adversely affected by weak market and economic conditions in markets around the world. Protracted weaker market and economic conditions and their knock-on effects have resulted in and could continue to result in (i) additional requests by customers to postpone delivery or cancel existing orders for aircraft (including helicopters) or other products including services, (ii) decisions by customers to review their fleet strategy, (iii) weak levels of passenger demand for air travel and cargo activity more generally, (iv) a sustained reduction in the volume of air travel for business purposes, and (v) prolonged or additional travel limitations and restrictions, which could negatively impact the Company's results of operations.

In 2022, the Company delivered 661 commercial aircraft, an increase of 8% compared to 2021 (compared to 611 commercial aircraft in 2021). This excludes two deliveries recorded in December 2021 (two A350-900 Aeroflot) for which a transfer was not possible due to international sanctions. In 2022, the Company recorded 258 commercial aircraft cancellations (compared to 264 cancellations in 2021).

The Company continues to monitor the evolution of the COVID-19 pandemic and will evaluate further impacts and additional measures going forward while taking into account the latest industry outlook.

The Company's business, results of operations and financial condition have been materially affected in prior years by the COVID-19 pandemic, and the Company may continue to face significant risks and uncertainties related to certain regions including China. There can be no assurance that the Company's business, results of operations and financial condition will not be materially affected by other pandemics in the future.

Please refer to the "Notes to the IFRS Consolidated Financial Statements – Note 3: Macroeconomic Environment".

## **Ukraine Crisis**

Russia's invasion of Ukraine on 24 February 2022 and the resulting export control restrictions and international sanctions against Russia, Belarus and certain Russian entities and individuals have resulted in disruption to the Company's business, its operations, data management and supply chain.

Following the imposition of export control restrictions and sanctions by the EU, the UK, the US and other countries that are relevant to the Company's business, the Company announced

in March 2022 it has suspended the delivery of aircraft and support services to Russian customers, as well as the supply of spare parts, equipment and software to Russia. The Company is complying with all applicable regulations and sanctions to its facilities and operations in Russia (including the Airbus Russia affiliate, Airbus Engineering Centre (ECAR), representation office in Moscow and the Space Division's two joint ventures in Russia, Energia Satellite Technologies and Synertech). See "– Legal risks – Export Control Laws and Regulations" below. The crisis has increased the Company's exposure to supply chain disruption risk. Part of the titanium used by the Company is sourced from Russia, both directly and indirectly through the Company's suppliers. While geopolitical risks are integrated into the Company's titanium sourcing policies, the impact of Russia's invasion of Ukraine on the Company's ability to source materials and components and any future expansion of sanctions is being reviewed.

The Company is also indirectly exposed through its partnership into the joint venture ArianeGroup. Arianespace paid and received payments for the Soyuz programme for which Roscosmos decided to suspend the rocket launches operated by Arianespace. Agreements have been reached on prepayments received with two of these clients. Negotiations are well advanced with the remaining customers. Due to the above mentioned export control restrictions and sanctions, the Company has been unable to deliver two aircraft previously recorded as sold at 31 December 2021. As a result, the associated revenues and margin have been derecognised as of 31 March 2022. These aircraft have been remarketed in the second quarter 2022.

As of 31 December 2022, the resulting recorded EBIT charge amounts to approximately  $\notin$  0.1 billion, mainly relating to Airbus.

Although the full impact cannot reasonably be assessed at the time of this report, the Company's business, results of operations and financial condition may be materially affected by the direct and indirect impacts of Russia's invasion of Ukraine and the resulting export control restrictions and international sanctions. See also "– Business-related risks – Dependence on Key Suppliers and Subcontractors" and "– Business-related risks – Industrial System Adaptation" below.

## **Cyber Security Risks**

The Company's extensive information and communications systems, industrial environment, products and services are exposed to cyber security risks. Cyber security threats are rapidly changing and scenarios of attacks are becoming more sophisticated.

The Company is exposed to a number of different cyber security risks, directly or through its supply chain, arising from actions that may be intentional and hostile, accidental or negligent. Some of the objectives of an attacker are espionage, to influence, to create an obstacle to functioning or for lucrative purposes. The main cyber security risks for the Company are intrusion in systems leading to data leakage, attacks impacting the resilience of industrial systems and compromising products and services.

All of the above mentioned risks are heightened in the context of the increasingly common use of digital solutions by the Company (including greater use of cloud services, mobile devices, "internet of things"), increasingly capable adversaries and integration with the extended enterprise. Risks related to the Company's industrial control systems, manufacturing processes and products are growing with the increase of interconnectivity and digitalisation. Moreover, a main challenge is to maintain an appropriate level of security of complex and legacy industrial systems to face attacks from hackers, who are improving their techniques and skills rapidly.

Finally, the Company is exposed to reputational damage and destabilisation from the growing volume of false and malicious information injected into media and social networks.

The Company continues to make significant efforts to prevent such risks from materialising. Targeted investments will reduce but not eradicate likelihood and impact through strengthening the business cyber protection and resilience.

The materialisation of one or several of such risks could lead to severe damage, including but not limited to significant financial loss, need for additional investment, contractual or reputational performance degradation, loss of intellectual property, loss of business data and information, operational business degradation or disruptions, and product or services malfunctions. Loss of personal data may result in administrative, civil or criminal liabilities including significant fines and penalties.

## Physical Security, Terrorism, Pandemics and Other Catastrophic Events

Terrorist attacks, public health crises and the spread of disease (such as the global COVID-19 pandemic), armed conflict and rising military tensions have demonstrated that such events may negatively affect public perception of air travel, which may in turn reduce demand for travel and commercial aircraft. The outbreak of wars, riots or political unrest or uncertainties including those resulting in an acute increase of cost of living may also affect the willingness of the public to travel by air. Furthermore, major aircraft accidents may have a negative effect on the public's or regulators' perception of the safety of a given class of aircraft, a given airline, form of design or air traffic management. Flight activity ramp-up requires particular focus on safety aspects such as removing aircraft from storage and pilot training. As a result of such factors, the aeronautic industry may be confronted again with additional sudden or prolonged reduced demand for air transport and be compelled to take additional costly security and safety measures. The Company may, therefore, suffer from a decline in demand for all or certain types of its aircraft or other products, and the Company's customers may postpone delivery or cancel orders.

In addition to affecting demand for its products, catastrophic events could disrupt the Company's internal operations, supply chain or its ability to deliver products and services. Disruptions may be related to threats to infrastructure, personnel security and physical security and may arise from terrorism, conflict and civil unrests, malicious acts, natural disasters, fire, damaging weather, and other types of incidents such as drone air traffic disruption. Effects of such events may be amplified if they happen on single points of failure (SPOFs) for which dedicated identification and mitigations are monitored. Any resulting impact on the Company's production, services or information systems could have a significant adverse effect on the Company's operations, financial condition and results of operations as well as on its reputation and on its products and services.

# **Dependence on Key Suppliers and Subcontractors**

The Company is dependent on numerous key suppliers and subcontractors to provide it with the raw materials, parts, assemblies, systems, equipment and services that it needs to manufacture and deliver its products.

The Company relies upon the good performance and financial health of its suppliers and subcontractors to meet the obligations defined under their contracts. A supplier's performance and health may be negatively impacted by a variety of topics including: the COVID-19 pandemic and its resulting economic impact; local quarantines; loss of skilled resources as a result of workforce reduction and difficulties to re-staff due to market employment tensions; need for working capital increase while state/bank loans obtained to weather the COVID-19 crisis have reached maturity in a context of inflation, high energy costs and interest rate increases; difficulty gaining access to the needed material and components, including semiconductors and electronic components in the needed quantity and time frame and at competitive conditions as well as transport and logistic means availability; energy supply shortages including as a consequence of Russia's invasion of Ukraine; cyber security threats; geopolitical unrest; export controls evolving regulations, sanctions and embargoes; and environmental issues.

# **Industrial System Adaptation**

The Company faces a challenging risk profile due to the adverse geopolitical and economic environment, which increases the risks concerning its ability to adapt its industrial system and increase its production rates on the commercial aircraft programmes as planned.

In May 2022, the Company confirmed that commercial aircraft production for the A320 Family was progressing towards a monthly rate of 65 aircraft by early 2024, in a complex environment. Taking into account the fact that this complex environment will persist longer than previously expected, the Company announced in December 2022 that it will adjust the speed of the A320 Family ramp-up to rate 65 for 2023 and 2024, maintaining its objective to reach a monthly rate of 75 aircraft by the middle of the decade. In February 2023, the Company announced it was progressing towards a monthly production rate of 65 aircraft by the end of 2024 and 75 in 2026.

In February 2023, the Company announced that, in order to meet growing demand for widebody aircraft as international air travel recovers, and following a feasibility study with the supply chain, it is now targeting a monthly production rate of 9 A350s at the end of 2025.

In the context described above, changes to the Company's production or development schedules may impact suppliers and customers so that they initiate claims under their respective contracts for financial compensation or do not fulfil their on time and on quality delivery commitments. This may have a negative effect on the financial condition and results of operations of the Company.

As the Company's global sourcing footprint extends, some suppliers (or their sub-tier suppliers) may have production facilities located in countries that are exposed to socio-political unrest, natural disasters or sanctions imposed by governmental authorities which could interrupt deliveries. This may have a negative effect on the financial condition and results of operations of the Company.

The Company cannot fully protect itself from non-performance of a supplier, including in case of external factors beyond its control, which could disrupt production and in turn may have a negative effect on the financial condition and results of operations of the Company. Nevertheless, the Company is striving to improve its supply chain resilience and has implemented a robust governance to prevent, anticipate and monitor supply chain disruption risks and efficient management of issues.

While the Company is engaged in the process of adapting its industrial set-up in order to reach its targeted production rates, it will continue to monitor the ramp-up across the complete value chain for all commercial aircraft programmes and seek to adapt to the new complex environment. This encompasses the full industrial process, including the supply chain (raw material, subcontracted work packages, equipment, etc.) and the Company's resource adaptation (headcount, skills and competencies). In this process, the Company focuses attention on quality industrial adherence Production Organisation Approval (POA). Acquiring the specific skills and competencies that the Company needs to support the ramp-up remains a challenging task for the human resource and management teams in the current aviation hiring environment.

Taking into account the complex environment, the Company cannot fully protect itself from production disruptions and delays, which may have a negative effect on the financial condition and results of operations of the Company.

For more details on specific programme risks, see "– Businessrelated risks – Programme-Specific Risks" below.

# **Technologically Advanced Products and Services**

The Company offers its customers products and services that are technologically advanced, so the design, manufacturing, components and materials utilised can be complex and require substantial integration and coordination along the supply chain. In addition, most of the Company's products must function under demanding operating conditions. Throughout the lifecycle of its products, the Company performs checks and inspections, which may result in modifications, retrofits or other corrective actions, each of which may have an adverse effect on production, operations, in-service performance or financial condition. There can be no assurance that the Company's products or services will be successfully developed, manufactured or operated or that they will perform as intended.

Certain of the Company's contracts require it (i) to forfeit part of its expected profit, (ii) to receive reduced payments, (iii) to provide a replacement launch or other products or services, (iv) to provide cancellation rights, or (v) to reduce the price of subsequent sales to the same customer if its products fail to be delivered on time or to perform adequately. No assurances can be given that performance penalties or contract cancellations will not be imposed should the Company fail to meet delivery schedules or other measures of contract performance, in particular with respect to programmes and developments such as the A220, ACJ TwentyTwo, A321XLR, A330 LMXT, A350-1000 ULR, A350 Freighter, A400M, H160 or Ariane 6. See "– Business-related risks – Programme-Specific Risks" below.

In addition to the risk of contract cancellations, the Company may also incur significant costs or loss of revenues in connection with remedial action required to correct any performance issues detected in its products or services. Moreover, to the extent that a performance issue is considered to have a possible impact on safety, regulators could suspend the authorisation for the affected product or service.

Any significant problems with the development, manufacturing, operation, performance or safety of the Company's products and services could have a significant adverse effect on the Company's financial condition and results of operations as well as on the reputation of the Company and its products and services.

## Dependence on Public Spending and on Certain Markets

In any single market, public spending (including defence and security spending) depends on a complex mix of geopolitical considerations and budgetary priorities, and may therefore be subject to significant fluctuations from year to year and country to country. Any termination or reduction of future funding or cancellations or delays impacting existing contracts may have a negative effect on the Company's financial condition and results of operations. In instances where several countries undertake to enter together into defence or other procurement contracts, economic, political or budgetary constraints in any one of these countries may have a negative effect on the ability of the Company to enter into or perform such contracts.

The Company has a geographically diverse backlog. Adverse economic and political conditions, as well as downturns in broad economic trends in certain countries or regions, may have a negative effect on the Company's financial condition and results of operations generated not only in those regions but may also affect the rest of the world due to complex economic interdependencies.

# Availability of Government and Other Sources of Financing

In prior years, the Company and its principal competitors have each received different types of government financing of product research and development. However, no assurances can be given that government financing will continue to be made available in the future. Moreover, the availability of other outside sources of financing will depend on a variety of factors such as market conditions, the general availability of credit, the Company's credit ratings, as well as the possibility that lenders or investors could develop a negative perception of the Company's long- or short-term financial prospects if it incurred large losses or if the level of its business activity decreased due to an economic downturn. The Company may, therefore, not be able to successfully obtain additional outside financing on appropriate terms, or at all, which may limit the Company's future ability to make capital expenditures, fully carry out its research and development efforts and fund operations.

# **Competition and Market Access**

The markets in which the Company operates are highly competitive. With regard to the Company's commercial aircraft business for aircraft with more than 150 seats, the Company today operates in a competitive duopoly. In China, however, an indigenous large aircraft (single aisle) received its type certificate in September 2022 from the Chinese authorities. The Company therefore also faces competition from a third player, in China only, as this certification has not yet been recognised by any other regulator. The design, development and production of commercial aircraft involves high barriers to entry (including certification requirements, large investment needs, skilled competencies and access to technology and long development cycles). Although the two main market participants for aircraft with more than 150 seats have secured significant order backlogs, the competition could grow its market presence or launch new products or services that could have a negative impact on the Company's revenues, future financial condition and results of operations.

New players are operating or seeking to operate in the Company's existing markets, which may impact the structure and profitability of these markets. In addition, enterprises with different business models and alternative technologies could substitute the Company's services and some of its products or component parts thereof. In some areas, competitors may have more extensive or more specialised engineering, manufacturing, support and marketing capabilities. There can be no assurance that the Company will be able to continue to operate in the long term as the market leader or compete successfully against these future competitors or that the competitive pressures it faces in all business areas will not result in reduced revenues, market share or profit. See "– Environment, Human Rights, Health & Safety Risks – Climate-Related Risks" below. In addition, competitors may develop the capability to manufacture products or provide

services similar to those of the Company. This would result in these companies marketing their own products or services and competing directly with the Company for sales of these products or services, all of which could significantly reduce the Company's revenues.

In addition, the contracts for many aerospace and defence products are awarded, implicitly or explicitly, on the basis of home country preference or geopolitical considerations. Although the Company is a multinational company which helps to broaden its domestic market, it may remain at a competitive disadvantage in certain countries, especially outside of Europe, relative to local contractors for certain products. The strategic importance and political sensitivity attached to the aerospace and defence industries means that political considerations will play a role in the choice of many products and services for the foreseeable future.

The contracts for many aerospace and defence products and services are from time to time associated with offset obligations. The Company may face difficulties to meet those obligations, to leverage the assets of the country and at the same time to optimise its industrial base and supply chain.

### Major Research and Development Programmes

The business environment in many of the Company's principal operating business segments is characterised by extensive research and development costs requiring significant up-front investments with a high level of complexity. For the year 2022, research and development expenses were €3.1 billion. For the year 2021, research and development expenses were €2.7 billion (compared to €2.9 billion for 2020).

Due to the technologically advanced complex nature of the products that the Company produces and the long period, including ramp up time, it takes to produce them, the business plans underlying such investments often contemplate a long payback period before these investments are recouped, and assume a certain level of return over the course of this period in order to justify the initial investment. There can be no assurance that the commercial, technical and market assumptions underlying such business plans will be met, and consequently, the payback period or returns contemplated therein achieved.

Significant technological, skills and industrial challenges exist to achieve the Company's sustainability ambitions for the future generations of aerospace. These ambitions require cross industry and cross government collaboration to address the technological risks that need to be overcome. See "– Environment, Human Rights, Health & Safety Risks – Climate-Related Risks" below.

Successful development of new programmes also depends on the Company's ability to attract and retain engineers and other professionals with the technical skills and experience required to meet its specific needs. Demand for such engineers may often exceed supply depending on the market, resulting in intense competition for qualified professionals. The Company's attrition rate in 2022 was 5.0% overall (including subsidiaries) (compared to 7.4% overall in 2021). There can be no assurance that the Company will attract and retain the personnel it requires to conduct its operations successfully and in particular to attract and retain engineers and other professionals with the technical skills and experience required for its research and development programmes. Failure to attract and retain such personnel or an increase in the Company's employee turnover rate could negatively affect the Company's financial condition and results of operations more generally and particularly its ability to successfully execute its research and development programmes.

There is a risk of additional repercussions from COVID-19's impact on skills and expertise. Significant effort has been made to maintain key resources and cope with the increased departure of skilled staff with improved knowledge management and knowledge transfer schemes across the Company.

The COVID-19 crisis has impacted key company technological developments and competencies, but despite this, the Company continues seeking to further its development in sustainable technologies. This commitment directs a significant proportion of the longer term technology research efforts for future products and services and is based on solving complex problems backed by exploring multiple technology pathways. Retaining this ambitious programme is achieved with national research funding through frameworks such as CORAC, LUFO, ATI, CDTI and Horizon Europe where the frameworks enable the Company and the wider aviation ecosystem to mature and develop the required key competencies and technologies.

No assurances can be given that the Company will achieve the anticipated level of returns from these programmes and other development projects, which may negatively affect the Company's financial condition and results of operations and competitiveness.

# Acquisitions, Divestments, Joint Ventures and Strategic Alliances

As part of its business strategy, the Company may acquire or divest businesses and/or form joint ventures or strategic alliances. Executing acquisitions and divestments can be difficult and costly due to the complexities inherent in integrating or carving out people, operations, technologies and products. There can be no assurance that any of the businesses that the Company intends to acquire or divest can be integrated or carved out successfully, as timely as originally planned or that they will perform well and deliver the expected synergies or cost savings once integrated or separated. In addition, regulatory, administrative, opposition by stakeholders or social partners or other contractual conditions can prevent transactions from being finalised. Each acquisition, divestment, joint venture and strategic alliance is very specific in its nature, purpose, risk and opportunities. The Company identifies risks through a detailed and systematic due diligence process and addresses the risks identified through price mitigation and/or appropriate contractual coverage, such as indemnification mechanisms, both being the tailored-made results of complex negotiations with the sellers/ buyers and/or partners. The Company's business, results of operations and financial condition may be materially affected if these transactions will not be successfully completed or do not produce the expected benefits.

## **Public-Private Partnerships and Private Finance Initiatives**

Governmental customers may request proposals and grant contracts under schemes known as public-private partnerships ("**PPPs**"). PPPs differ substantially from traditional defence equipment sales, as they often incorporate elements such as:

- the provision of extensive operational services over the life of the equipment;
- continued ownership and financing of the equipment by a party other than the customer, such as the equipment provider;
- mandatory compliance with specific customer requirements pertaining to public accounting or government procurement regulations; and
- provisions allowing for the service provider to seek additional customers for unused capacity.

The Company is party to PPP and private finance initiatives ("**PFI**") contracts, for example the two UK Ministry of Defence projects, Skynet 5 and related telecommunications services, and the AirTanker ("**FSTA**"). One of the complexities presented by PFIs lies in the allocation of risks and the timing thereof among different parties over the life-time of the project.

There can be no assurance of the extent to which the Company will efficiently and effectively (i) compete for future PFI or PPP programmes, (ii) administer the services contemplated under the contracts, (iii) finance the acquisition of the equipment and the ongoing provision of services related thereto, or (iv) access the markets for the commercialisation of excess capacity. The Company may also encounter unexpected political, budgetary, regulatory or competitive risks over the long duration of PPP and PFI programmes.

# **Programme-Specific Risks**

In addition to the risk factors mentioned above, the Company also faces the following programme-specific risks that could have a material impact on the Company's business, results of operations and financial condition.

The Company faces the following main challenges on its commercial programmes:

- adapt to rate and stabilise operational performance post-COVID-19 while maintaining high safety and quality standards;
- monitor and support the supply chain with a specific focus on engine manufacturers, especially in terms of availability and maturity of both production and in-service engines;
- accompany customers and facilitate deliveries to customers including by remote delivery process;
- ensure a strong customer focus to support return to operations; and
- protect priority projects and deliver developments as per revised plan in an environment of increased certification scrutiny and greater complexity, including A321XLR, A220, ACJ TwentyTwo, A350 Freighter, A350-1000 ULR, A330 LMXT (KC-Y) and Digital (DDMS and Skywise).

A320 Family programme. In response to the COVID-19 market environment, the commercial aircraft production rate for the A320 Family was reduced to 40 per month in June 2020. In 2021 and 2022, the Company announced demand for the A320 Family leading to a gradual increase in production for the upcoming years. The Company proactively and constantly monitors the backlog, the internal and external supply chain, including engines, so as to ensure readiness for further rate adaptations in accordance with traffic evolution, to minimise inventory levels, and secure aircraft storage capacity. In connection with the A320 Family programme, the Company faces the following challenges: ensure the A321XLR on-track development including A321XLR certification topics with primary airworthiness authorities, adapt and upgrade our industrial system and capability to meet the growing market demands and corresponding product mix within the family. Market demand for A320 Family aircraft, production and supply chain capabilities will evolve in the next few years and the Company will closely monitor these evolutions including a projected significant increase in A321 production. Attention will remain high on the overall supply chain including engines' ramp up availability and engine maturity in-service.

A400M programme. After the Company signed a contract amendment to restructure the contract, risks remain on development of technical capabilities (development effort as well as possible commercial agreement associated costs in order to reach Type Acceptance) and the associated costs, on aircraft operational reliability, on cost reductions and on securing sufficient export orders in time as per the revised baseline.

For further information, please refer to the "Notes to the IFRS Consolidated Financial Statements – Note 13: Revenue and Gross Margin".

A350 programme. In connection with the A350 programme, the Company faces the following main challenges: secure revised delivery targets and further rate adaptation depending on traffic evolution, monitor and support the supply chain including lead-time items from corresponding suppliers, reduce recurring costs to improve competitiveness within a widebody market that starts to recover, and deliver on major programme developments (A350 Freighter development, A350-1000 Ultra Long Range certification baseline, A350 new paint scheme). Attention will remain high towards the engine manufacturer's capacity to deliver on engines' maturity and competitiveness topics.

**A330 programme.** In response to the new COVID-19 market environment, the commercial aircraft production rate for the A330 programme was adapted to two per month in June 2020. Then, following new orders, the decision was taken in Q3 2021 to increase the production rate to almost three, which was done at the end of 2022. In February 2023, the Company announced it now targets to reach rate 4 in 2024. Decisions on further rate adaptation will depend on traffic evolution. In connection with the A330 programme, the main challenges the Company faces are to secure product competitiveness in the widebody market segment, and to monitor and support the supply chain. The developments were delivered on track in recent years. Attention will remain high towards the engine manufacturer's capacity to deliver on engines' maturity and competitiveness topics.

**A220 programme.** In connection with the A220 programme, the main challenges the Company faces are to secure the A220 cost reduction trajectory with a strong focus on its Design to Cost roadmap and recurring cost reduction, and to ensure an A220 book to bill ratio above one to fill current open slots. As a consequence of the COVID-19 pandemic, the commercial aircraft production rates were adapted to rate five per month

(in Mirabel and in Mobile) in 2020-2021 and have been around rate six since early 2022 with a monthly production target of rate 14 targeted for the middle of the decade. Attention will remain high on the overall supply chain including engine maturity and availability in service.

**A380 programme.** In connection with the A380 programme, the Company faces the following main challenges: secure ageing fleet in-service support for the next decades and long-term competitiveness.

**H175 programme.** Positive market trend leading to a production ramp up challenge.

**NH90 programme.** Risk of termination of Norway's contract for 14 NH90 helicopters (13 of which have already been delivered) following receipt of notice of termination dated 9 June 2022. Parties are engaged in discussions with a view to resolve the matter.

For further information, please refer to the "Notes to the IFRS Consolidated Financial Statements – Note 13: Revenue and Gross Margin".

**H160 programme.** The main challenge for the H160 programme is the industrial ramp-up phase.

**Border security.** In connection with border security projects, the Company faces the following main challenges: meeting the schedule and cost objectives taking into account the complexity of the local infrastructures to be delivered and the integration of commercial-off-the-shelf products (radars, cameras and other sensors) interfaced into complex system networks; assuring efficient project and staffing; managing the rollout including subcontractors and customers. Negotiations on change requests in this respect along with schedule re-alignments remain ongoing. The Company continues to engage with its customer to agree a way forward on this contract. The outcome of these negotiations is presently unclear but could result in significant further financial impacts.

**Launchers.** Following the failed first commercial flight of the Vega C launcher on 20 December 2022 and in light of the few years delay in the launch of Ariane 5's successor, Ariane 6, with its maiden flight scheduled at the time of publication of this report to take place by the end of 2023, the Company faces a challenge related to Europe's lack of independent access to space in the short term.

# 3. Legal Risks

# Legal and Regulatory Proceedings

The Company is currently engaged in a number of active legal and regulatory proceedings. For further information, please refer to "Notes to the IFRS Consolidated Financial Statements – Note 39: Litigation and Claims".

For the investigation by the UK Serious Fraud Office ("SFO"), France's Parquet National Financier ("PNF"), and the US Departments of State ("DoS") and Justice ("DoJ"), which is described in "Anti-Corruption Laws and Regulations", the Company has reached an agreement with the authorities, which was approved by the French and UK courts and US court and regulator on 31 January 2020. The agreement resulted in a fine totalling €3.6 billion plus costs to the French, UK, and US authorities. The three-year deferral period expired on 30 January 2023, after which time the charges would be dismissed, absent extension by the authorities or agreement among the parties. The Company awaits the formal determination by the authorities that it has complied with the agreements' terms throughout the period and to close the prosecutions in line with the procedural requirements of each country. On 13 February 2023, the SFO gave notice to the Company discontinuing the prosecution. On 17 March 2023, the PNF gave notice of the same with receipt of the Constat de l'extinction de l'action publique. For further information about the investigation and related securities litigation, see immediately below and "- 1.1.7 Legal and Arbitration Proceedings".

The Company expects to continue to spend time and incur expenses associated with its defence of legal and regulatory proceedings, regardless of the outcome, and this may divert the efforts and attention of management from normal business operations. Although the Company is unable to predict the outcome of these proceedings, it is possible that they will result in the imposition of damages, fines or other remedies, which could have a material effect on the Company's business, results of operations and financial condition. An unfavourable ruling could also negatively impact the Company's stock price and reputation.

In addition, the Company is from time to time subject to government inquiries and investigations of its business and competitive environment due, among other things, to the heavily regulated nature of its industry. Such inquiries and investigations may cover matters relating to, among other matters, anti-bribery laws and regulations, export control laws and regulations, securities law, trade law and competition law. An adverse decision in any such matter could have a material effect on the Company's business, results of operations and financial condition. In addition to the risk of an unfavourable ruling against the Company, any such inquiry or investigation could negatively affect the Company's reputation and its ability to attract and retain customers and investors, which could have a negative effect on its business, results of operations and financial condition. See "- Information on the Company's Activities - Non-Financial Information – 1.2.14 Exemplify business integrity".

## **Anti-Corruption Laws and Regulations**

The Company is required to comply with applicable anti-bribery laws and regulations in jurisdictions around the world where it does business. To that end, an anti-corruption programme has been put in place that seeks to ensure adequate identification, assessment, monitoring and mitigation of corruption risks. Despite these efforts, ethical misconduct or non-compliance with applicable laws and regulations by the Company, its employees or any third party acting on its behalf could expose it to liability or have a negative impact on its business.

The Company may be subject to administrative, civil or criminal liabilities including significant fines and penalties, as well as suspension or debarment from government or non-government contracts for some period of time. The Company may also be required to modify its business practices and compliance programme and/or have a compliance monitor imposed on it. Any one or more of the foregoing could have a significant adverse effect on the Company's reputation and its business, results of operations and financial condition.

In 2016, for example, the Company announced that it had discovered misstatements and omissions in certain applications for export credit financing for the Company's customers, and had engaged legal, investigative and forensic accounting experts to conduct a review. Separately, the UK SFO announced that it had opened a criminal investigation into allegations of fraud, bribery and corruption in the civil aviation business of

the Company, relating to irregularities concerning third party consultants. The Company was subsequently informed that the French authorities, the PNF, had also opened a preliminary investigation into the same subject and that the two authorities would act in coordination going forward. The Company engaged with the government of the US (DoS and DoJ) relating to conduct forming part of the SFO/PNF investigation that could fall within US jurisdiction. The Company also engaged with the government of the US concerning breaches of the International Traffic in Arms Regulations ("ITAR"). On 31 January 2020, the French and UK courts and US court and regulator approved an agreement reached by the Company with the authorities. Any breach of the terms of the agreements by the Company could lead to rescission by the authorities of the terms of the agreements and reopening of the prosecutions. Prosecution could result in the imposition of further monetary penalties or other sanctions including additional tax liability and could have a material impact on the Financial Statements, business and operations of the Company. The agreements reached with authorities may lead to additional commercial litigation and arbitration against the Company and tax liability in the future, which could have a material impact on the Financial Statements, business and operations of the Company. For futher information, see "- 1.1.7 Legal and Arbitration Proceedings (Investigation by the UK SFO, France's PNF, US Departments of State and Justice and Related Commercial Litigation)".

# **Export Controls Laws and Regulations**

The export market is a significant market for the Company. In addition, many of the products the Company designs and manufactures for military use are considered to be of national strategic interest. Consequently, the export of such products outside of the jurisdictions in which they are produced may be restricted or subject to licensing and export control requirements, notably by the UK, France, Germany and Spain, where the Company carries out its principal activities relating to military products and services as well as by other countries where suppliers are based, including but not exclusively the US. There can be no assurance (i) that the export controls to which the Company is subject will not become more restrictive, (ii) that new generations of the Company's products will not also be subject to similar or more stringent controls or (iii) that geopolitical factors or changing international circumstances will not make it impossible to obtain export licences for one or more clients or constrain the Company's ability to perform under previously signed contracts. Reduced access to military export markets may have a significant adverse effect on the Company's business, results of operations and financial condition.

Operating worldwide, the Company must comply with several, sometimes competing sets of sanctions laws and regulations implemented by transnational / national / regional authorities.

Depending on geopolitical considerations including national security interests and foreign policy, new sanctions regimes may be set up or the scope of existing ones may be widened, at any time, immediately impacting the Company's activities. This has been well illustrated in the current Ukrainian crisis. The imposition of international Export Control restrictions targeting the aviation and space sectors have resulted in Airbus suspending deliveries, the provisions of services and the supply of spare parts to customers in Russia. The Company continues to monitor the evolution of the export control restrictions and broader sanctions and will adapt to the changing environment.

The Company seeks to comply with all such laws and regulations. However, even unintentional violations or a failure to comply could result in suspension of the Company's export privileges, or preclude the Company from bidding on certain government contracts (even in the absence of a formal suspension or debarment).

Furthermore, the Company's ability to market new products and enter new markets may be dependent on obtaining government certifications and approvals in a timely manner.

## **Dependence on Joint Ventures and Minority Holdings**

The Company generates a proportion of its results through various consortia, joint ventures and equity holdings. The Company recognises its share in the results of its equity holdings in the proportion of the stake held. In 2022, the Company's total share of result from these arrangements amounted to €134 million (compared to €40 million in 2021 and €39 million in 2020). The Company's individually material joint ventures are ArianeGroup (50%), MBDA (37.5%) and ATR GIE (50%). For further information, please refer to the "Notes to the IFRS Consolidated Financial Statements – Note 10: Investments Accounted for under the Equity Method" and "– Note 16: Share of Profit from Investments Accounted for under the Equity Method and Other Income from Investments".

The formation of partnerships and alliances with other market players is an integral strategy of the Company, and the proportion of sales generated from consortia, joint ventures and equity holdings may rise in future years. This strategy may from time to time lead to changes in the organisational structure, or realignment in the control, of the Company's existing joint ventures.

The Company exercises varying and evolving degrees of control in the consortia, joint ventures and equity holdings in which it participates. While the Company seeks to participate only in ventures in which its interests are aligned with those of its partners, the risk of disagreement or deadlock is inherent in a jointly controlled entity, particularly in those entities that require the unanimous consent of all members with regard to major decisions and specify limited exit rights. The other parties in these entities may also be competitors of the Company, and thus may have interests that differ from those of the Company.

# **Product Liability and Warranty Claims**

The Company designs, develops and produces a number of high profile products of large individual value, particularly civil and military aircraft and space equipment. The Company is subject to the risk of product liability and warranty claims in the event that any of its products fails to perform as designed. While the Company believes that its insurance programmes are adequate to protect it from such liabilities, no assurances can be given that claims will not arise in the future or that such insurance coverage will be adequate. Some types of claimed damages, such as punitive, exemplary or moral damages may not be insured or insurable. The Company follows a policy of seeking to transfer the insurable risk of the Company to external insurance markets at reasonable rates, on customised and sufficient terms and limits as provided by the international insurance markets. The insurance industry remains unpredictable. There may be future demands to change scope of coverage, premiums and deductible amounts. No assurances can be given that the Company will be able to maintain its current levels of coverage nor that the insurance coverages in place are adequate to cover all significant risk exposure of the Company. Any problems in this respect may also have a significant adverse effect on the reputation of the Company and lead to a decline in demand for its products and services. Any reputational damage faced by the Company may be exacerbated due to the Company's visibility.

## **Intellectual Property**

The Company continuously seeks to develop and deliver new products to meet customers' evolving needs, while also improving its existing product lines. Technological innovation has been at the core of the Company's strategy since its creation. The Company's innovations often provide distinct competitive advantages, with many becoming standard in the aircraft industry. In addition, the Company designs, develops and produces a number of high profile products of large individual value, particularly civil and military aircraft and space equipment. Therefore, intellectual property ("**IP**") is one of the Company's most valuable assets and the protection of IP is critical to its business.

The Company relies upon patents, copyright, trademark, confidentiality and trade secret laws, and agreements with its employees, customers, suppliers and other parties, to establish and maintain its IP rights in its products and services and in its operations. In a typical year, the Company files around 800 new priority-establishing patent applications and files globally around 1,600 national patent applications in global markets where it seeks to protect its technology assets. The Company has granted patents for around 10,500 individual technologies with nearly 4,000 patents pending. This level of protection is benchmarked against peer and competitor companies and is considered sufficient to protect core, proprietary differentiating technology which is developed by the Company. Despite these efforts to protect its IP rights, any of the Company's direct or indirect IP rights could be challenged, invalidated or circumvented. Further, the laws of certain countries do not protect the Company's proprietary rights to the same extent as the laws in Europe and the US. Therefore, in certain jurisdictions the Company may be The Company cannot predict at this time the impact on it as a result of any product liability or warranty claims as such will depend on the nature and size of any such claim.

unable to protect its proprietary technology adequately against unauthorised third-party copying or use, which could adversely affect its competitive position. The Company may also face lack of certainty with respect to IP rights for existing or new research and development programmes and established or potential partnerships with private or public organisations, academic institutions and research councils, charities and government departments, where the relevant IP frameworks or user-rights/ ownership governing those relationships is dependent on the UK's former status as a member state of the European Union.

In the event the Company is unable to adequately procure and protect critical IP it could potentially not implement its business strategy.

The Company has been accused of infringement on occasion and could have additional claims asserted against it in the future. These claims could harm its reputation, result in financial penalties or prevent it from offering certain products or services which may be subject to such third-party IP rights. Any claims or litigation in this area, whether the Company ultimately wins or loses, could be time-consuming and costly, harm the Company's reputation or require it to enter into licensing arrangements. The Company might not be able to enter into these licensing arrangements on acceptable terms. If a claim of infringement were successful against it, an injunction might be ordered against the Company, causing further losses. There are currently no significant claims of IP infringement pending against the Company. Minor claims and pre-dispute matters commonly settle either without the issuance of formal legal proceedings or during initial proceedings.

# 4. Environment, Human Rights, Health & Safety Risks

# **Climate-Related Risks**

In accordance with the Task Force on Climate-related Financial Disclosures ("**TCFD**") recommendations, the Company is strengthening its enterprise risk management ("**ERM**") risk identification process for climate-related risks and opportunities, incorporating climate scenario analysis. The Company categorises its climate-related risks and opportunities according to the TCFD classification (*e.g.* physical, transitional and the corresponding subcategories). The scope of analysis is the Company – including its Divisions – and includes the upstream and downstream value chain. The ERM system aims for early identification of short-term ("**ST**", around 2025), medium-term ("**MT**", around 2035) and long-term ("**LT**", around 2050) climate-related risks and opportunities.

To identify the climate-related risks and opportunities, the Company used three temperature climate scenarios (1.5°C, 2°C and 3°C), five driving forces (e.g. environment, technology, social, political and economic) and three time horizons. Based on a qualitative analysis, the Company estimated the probability of risk or opportunity materialisation; the results are displayed in tables next to the corresponding risk. The assessment of risks and opportunities identified by the Company is subject to revision, as the methodology and process further mature.

#### Aggressive mitigation - Limiting warming to 1.5°C

This is an ambitious scenario that limits global warming to  $1.5^{\circ}$ C by the end of the century (50% chance) through stringent climate policies, laws and high levels of innovation reaching net-zero CO<sub>2</sub> emissions around 2050 with some countries (e.g., EU) reaching net-zero GHG by this point. In this scenario it is assumed that policies to decarbonise are introduced immediately (2020s). Such policies and laws could diverge across sectors, regions and pace or could be introduced smoothly and harmoniously. Progress towards sustainable development goals is fast.

Mitigation strategies implemented worldwide and across sectors include: (i) transitioning from fossil-based energy to very low or zero-carbon energy sources (renewable energy). Carbon Capture and Storage ("CCS") is used in targeted remaining fossil-based facilities; (ii) improving energy efficiency; (iii) deploying both nature and technology based Carbon Dioxide Removals ("CDR") to neutralise residual GHG emissions; and (iv) implementation of measures that could restrict demand.

CDR is used to accelerate decarbonisation but kept to the minimum possible (residual emissions) and broadly in line with sustainable levels of renewable energy production. Technologies could reduce the emissions of the transport sector in developed countries and limit emissions growth in developing countries. Demand-focused policies could reduce demand for transport services and support the shift to more energy efficient and low carbon intensive products and transport modes. While efficiency improvements can provide some mitigation potential, additional mitigation technologies for aviation are required. Renewable and low-carbon fuels, such as hydrogen, high density biofuels and synthetic fuels can provide a viable substitute for aviation when electrification is not possible, and contribute to renewable energy storage.

Generally, physical risks are relatively low but transition risks are high.

#### Strong mitigation - Warming limited to 2°C

This scenario assumes a more gradual approach in the introduction of climate mitigation actions limiting global warming to 2°C by the end of the century (~65% chance). Net-zero emissions are achieved after 2070. In this scenario, countries' ambitions of emissions reductions are different around the world and consequently, climate policies and laws are divergently introduced. Progress towards achieving sustainable development goals is slow. Development and growth proceed unevenly depending on the country and region. The environment experiences degradation despite measures that are less resource- and energy-intensive.

2°C Mitigation strategies implemented worldwide and across sectors include: (i) transitioning from fossil fuels to low carbon and renewable energy sources, CCS is used for fossil-based facilities; (ii) the deployment of CDR is slow and mostly focused in nature based solutions; (iii) improving energy efficiency and; (iv) implementation of demand measures.

Complementary investment will be needed in new grid management and storage solutions to ensure continued reliability. Carbonneutral fuels like (renewable) hydrogen, biofuels and synthetic fuels can provide a viable substitute when electrification is not possible.

Generally, physical risks are higher than in 1.5°C and transition risks are lower compared to a 1.5°C scenario.

#### Disorderly mitigation – Warming exceeding 3°C

The world's nations have failed to control climate change. Global agreements to limit GHG emissions have not been successful and global warming is over 3°C. This scenario results from "business as usual" behaviour.

3°C Unilateral decisions from some countries to protect their own population or resources have resulted in conflicts, creating humanitarian crises and mass movement of populations. In this scenario, GHG emissions have resulted in a complete change of the global climate, to an extent that is near impossible to predict today. Tipping points have been passed and triggered irreversible changes to the global ecosystem. Degraded environmental conditions have rendered the dryer areas of the world inhabitable, inducing further climate related migrations. In these conditions, the population has regrouped in giant urban areas and the global growth has stopped. Access to food, water and medicine is difficult for the majority, leading to significantly degraded living conditions and life expectancy.

Generally, transition risks are lower than physical risks.

#### Climate-related risks:

#### Technology. Transition - Technology

The Company has identified the risk of a reduction in the Company's business, results of operations and financial condition if a competitor brings a lower emission product to the market before it does. Delivering on commitments and potential future requirements to mitigate climate impacts will require significant technological developments for the commercial aircraft sector as well as appropriate infrastructure developments and other ecosystem adaptations. In the event that a competitor or new market participant has access to technological developments unavailable to the Company and is able to place on the market a large passenger aircraft with significantly lower emissions before the Company, climate mitigation requirements may push the market towards competing products until the Company and its partners can develop a competing alternative, which could lead to a temporary loss of market share and competitiveness as well as reduced revenue. This risk may trigger the need for the Company to develop new technologies faster in order to be able to market competitive products, leading to substantial research & technology ("R&T") and research & development ("R&D") expenses.

#### Energy Ecosystem Readiness. Transition - Market

The Company has identified the risk of low volumes of renewable electricity and of available sustainable biomass and the risk of them not being directed for the use of industries and/or aviation. This could result in insufficient quantities of sustainable aviation fuels ("**SAF**"), hydrogen, and energy for manufacturing activities, thereby limiting the Company's decarbonisation levers to align with the Paris Agreement temperature targets and increasing costs and operational restrictions. This could result in reduced attractiveness of current and new products leading to lower or longer returns on invested R&D. This market risk may trigger the need for the Company to deploy a dedicated ecosystem engagement plan (see "– Information on the Company's Activities – Non-Financial Information – 1.2.2 Climate change"), leading to material operating expenses and/or related investments.

# Change in climate, weather, environmental conditions, water availability and sea level rise. Physical – Chronic

The foreseen consequences of climate change include harsher average weather conditions, increased temperatures and a rise in sea level. The change in environmental conditions and available resources for manufacturing activities could produce an accelerated degradation of the Company's industrial infrastructure and assets (buildings, tools, hardware), and disruption of its supply chain therefore impacting the Company's manufacturing activities. In addition, the change in environmental conditions could also negatively impact the performance of products in operation and negatively impact the health and safety of the Company's employees. Longer-term shifts in climate patterns may result in temporary production disruption leading to loss in revenues and subsequently profit margins. Additionally, shifts in climate patterns could trigger the need for additional modifications to the Company's products as well as to industrial operations and procurement strategy. leading to increased costs and the adaptation of the Company's insurance policy.

# Change in climate, weather, environmental conditions and water availability. Physical – Acute

The foreseen consequences of climate change include more frequent extreme weather events, such as hurricanes, hail storms, heat waves, droughts or extreme cold spells. These could negatively impact the Company's products and operations, including but not limited to changes to aircraft operation safety standards, destruction and/or damage of exposed industrial infrastructure and increased risk to people's safety. The above may result in temporary production disruptions leading to loss in revenues and subsequently profit margins. Additionally, it could trigger the need for additional modifications to the aircraft in order to meet more stringent safety standards, as well as to industrial operations and procurement strategy, leading to increased costs and the adaptation of the Company's insurance policy.

Company's climate-related risks mapping	Climate scenario / time horizon(s) where risk or opportunity likelihood is considered medium or high, based on Company's qualitative analysis			
RISKS (see "- Risk Factors" for full description)	1.5°C	2°C	3°C	
Transition – Technology				
Transition – Market		$\blacktriangleright$		
Physical – Chronic	$\triangleright \triangleright \triangleright$	$\blacktriangleright \blacktriangleright \blacktriangleright$		
Physical - Acute	$\triangleright \triangleright \triangleright$			

The outcome of the Company's qualitative analysis is synthesised in the following table: Mitigation actions the Company has engaged, including to address these risks are presented in the section "1.2.2 – Climate change / IV. Transition plan".

Company's climate-related risks and opportunities mapping	Climate scenario / time horizon(s) where risk or opportunity likelihood is considered medium or high, based on Company's qualitative analysis		
RISKS (see "- Risk Factors" for full description)	1.5°C	2°C	3°C
Transition – Technology	$\blacktriangleright$		
Transition – Market			
Physical – Chronic	$\blacktriangleright \blacktriangleright \blacktriangleright$		
Physical – Acute	$\triangleright \triangleright \blacktriangleright$	$\blacktriangleright \blacktriangleright \blacktriangleright$	
OPPORTUNITIES			
Energy source	•••		
Market	$\blacktriangleright$		
Products and services			

The Company identified the following complementary climate-related risks presented below as per TCFD categories:

**Market:** Changes in societal expectations and growing concerns about climate change may impact market demand for air transport. In particular, a change in certain passengers' behaviour or their transition to other transport modes could decrease the demand for the Company's current and future generation of products, causing a loss of revenues.

The development of future products based on the ZEROe concepts will require significant investments in both products and supporting infrastructure, which could directly impact the operating costs of such a product.

The competitiveness of this next generation product will also strongly depend, among other factors, on the evolution of the price of carbon dioxide emissions. It is, therefore, crucial for the Company to account at each step of development for market expectations, while staying affordable for its customers and competitive with regards to competitors' portfolios. The failure to do so could result in the Company losing market share to competitors, as well as affecting the Company's return on investment with regards to future commercial aircraft products. **Policy and Legal:** Aviation and aerospace are complex industries, with long product development cycles and where change takes a long time to be implemented. A rapid evolution of climate-related policies (such as the EU zero-pollution communications) and regulatory frameworks (CO<sub>2</sub> standards, sustainable finance, emissions trading systems, aircraft operation restrictions, among others) could generate fast-changing requirements and could obstruct new product development pathways.

In particular for aviation, as this is a global industry, policies and regulations implemented at regional rather than international level, or these evolving at a different speed depending on the region, could result in a negative impact on the competitive conditions for manufacturers and aircraft operators. This could result in a loss of competitiveness for the Company.

**Reputation:** Reputational risks could be divided into several categories. Firstly, there is a risk that negative perceptions about the Company's environmental performance are used as key decision-making criteria for consumers, investors, or even new talents. Secondly, there is a risk that the Company's reputation is damaged by growing societal concerns about the climate change impact of aviation or by the lack of transparency on progress made to address climate-related issues. As an example, the Company was the first manufacturer to disclose its ambition to bring a hydrogen-powered aircraft to the market. If the ambition is perceived as unattainable or if the Company is not able to deliver on its ambition this could result in reputational damage leading to less investment, loss of revenues and reduced attractiveness. A similar situation could occur if the Company's environmental performance is not on par with its expressed ambition.

# **Regulated Chemicals**

Evolution of the chemicals' regulatory framework may lead to short- and long-term potential bans and restrictions, and result in business disruption across the Company's value chain.

With the aim of protecting human health and the environment, regulators at national and international level have developed a stringent set of legal requirements that are continuously evolving to regulate, minimise the use of and eliminate various substances.

Due to the above-mentioned regulatory requirements, the Company has identified the risk of chemicals obsolescence that may lead to supply disruption.

## **Regulatory Risks**

The Company's expenditure associated with environmental, human rights, health and safety challenges may increase due to both increased costs of compliance with regulations in those areas as well as reputational and litigation risks.

Given the scope of its activities and the industries in which it operates, the Company is subject to stringent environmental, human rights, health and safety laws and regulations in numerous jurisdictions around the world. The Company therefore incurs, and expects to continue to incur, significant capital expenditure and other operating costs to comply with increasingly complex laws and regulations covering the protection of the natural environment, as well as occupational health and safety and human rights. Moreover, new laws and regulations, the imposition of tougher licence requirements, increasingly strict enforcement or new interpretations of existing laws and regulations, may cause the Company to also incur increased capital expenditure and operating costs in the future, which could have a negative effect on the Company's business, results of operations and financial condition.

Health and safety expenditures include investments in the identification and the prevention, elimination or control of physical and psychological risks to people arising from work, including chemical, mechanical and physical agents in light of applicable regulations. Risks that could arise from work activities include the possibility of injury, physical and mental ill-health, damage to equipment, business interruption and regulatory action. Any reputational risk and claims against the Company that may result will also need to be managed and may lead to additional health and safety expenditure being required. The Company maintained its COVID-19 surveillance and appropriate risk management measures in the workplace. Environmental protection expenditures include costs to prevent, control, eliminate or reduce emissions to the environment, waste management, the content of the Company's products, and reporting and warning obligations. Current trends indicate that regulatory pressure on the international scene to reduce the environmental footprint of industry is steadily growing (circular economy and resources efficiency, energy transition and climate change engagement, air and water guality improvement).

In order to reduce the use of targeted substances and mitigate the risk of disruption in its operations and supply chain, the Company's policy is the development of alternative technologies that use substances of less concern and substitution of these when suitable alternatives meeting stringent certification and airworthiness criteria are available for deployment.

Complementary to substitution, digital solutions are being developed to improve traceability of regulated substances in our products from the early design steps down to the end of life.

If the Company fails to comply with environmental, human rights, health and safety laws and regulations, even if caused by factors beyond its control, that failure may result in the levying of civil or criminal penalties and fines against it. Regulatory authorities may require the Company to conduct investigations and undertake remedial activities, curtail operations or close installations or facilities temporarily to prevent imminent risks. In the event of an industrial accident or other serious incident, employees, customers and other third parties may file claims for ill-health, personal injury, or damage to property or the environment (including natural resources). Further, liability under some environmental, human rights, health and safety laws can be imposed retrospectively, on a joint and several basis, and in relation to contaminated sites, without any finding of noncompliance or fault. These potential liabilities may not always be covered by insurance, or may be only partially covered. The obligation to compensate for such damages could have a negative effect on the Company's business, results of operations and financial condition.

In addition, the various products manufactured and sold by the Company must comply with relevant health, safety and environmental laws, for example those designed to protect customers and downstream workers or communities, and those covering substances and preparations, in the jurisdictions in which they operate. Although the Company seeks to ensure that its products meet the highest quality standards, increasingly stringent and complex laws and regulations, new scientific discoveries, delivery of defective products or the obligation to notify or provide regulatory authorities or others with required information (such as under the European Union Regulation known as "REACH", which addresses the production and use of chemical substances) may force the Company to adapt, redesign, redevelop, recertify and/or eliminate its products from the market thereby incurring significant additional costs. Seizures of defective products may be pronounced, and the Company may incur administrative, civil or criminal liability. Any problems in this respect may also have a significant adverse effect on the reputation of the Company and lead to a decline in demand for its products and services.

Irrespective of compliance with applicable laws and regulations, the Company's reputation and the demand for its products may also be affected by the public perception of environmental and societal impacts of the Company's products in operation (such as the emission of greenhouse gases or noise) and of the impacts of the Company and its supply chain industrial operations on local communities, on the environment and on air and water quality. The Company cannot predict at this time the impact on it as a result of environmental, human rights, health and safety matters, and may be adversely affected by them in the manner described above. For further information on sustainability-related risks, see "– Information on the Company's Activities – 1.2 Non-Financial Information".



# 01

# Information on the Company's Activities

1.1	Presentation of the Company	30
1.1.1	Overview	30
1.1.2	Airbus (Commercial Aircraft)	35
1.1.3	Helicopters	44
1.1.4	Defence and Space	50
1.1.5	Investments	57
1.1.6	Insurance	58
1.1.7	Legal and Arbitration Proceedings	58
1.2	Non-Financial Information	61
1.2.1	The Company's Approach to Sustainability	61
1.2.2	Climate Change	68
1.2.3	Pollution	86
1.2.4	Materials and Circularity	88
1.2.5	Water	90
1.2.6	Biodiversity	92
1.2.7	Aviation and Product Safety	93
1.2.8	Cyber Security	95
1.2.9	Health and Safety	97
1.2.10	Human Rights	102
1.2.11	Inclusion and Diversity	107
1.2.12	Social Dialogue	109
1.2.13	People	111
1.2.14	Business Integrity	115
1.2.15	Responsible Supply Chain	118
1.2.16	Community Impact	126
1.2.17	ESG Data Board	128
1.2.18	TCFD Correspondence Table	137
1.2.19	EU Taxonomy	138
1.2.20	GRI Index	144
1.2.21	SASB Correspondence Table	148
1.3	Other Corporate Activities	149
1.4	Recent Developments	157

# 1.1 Presentation of the Company

## 1.1.1 Overview

Due to the nature of the markets in which the Company operates and the confidential nature of its businesses, any statements with respect to the Company's competitive position set out in paragraphs 1.1.1 through 1.1.5 below have been based on the Company's internal information sources, unless another source has been specified below.

Airbus pioneers sustainable aerospace for a safe and united world. The Company constantly innovates to provide efficient and technologically-advanced solutions in aerospace, defence, and connected services. In commercial aircraft, Airbus offers modern and fuel-efficient airliners and associated services. The Company is also a European leader in defence, security and space businesses. In helicopters, the Company provides civil and military rotorcraft solutions and services worldwide.

#### Strategy

In the current challenging operating environment, the Airbus purpose "We pioneer sustainable aerospace for a safe and united world" has never been more relevant. The Airbus strategy focuses on geopolitics, sovereignty, resilience and sustainability, and remains well placed to enable the Company to create value and remain profitable:

- 1. grow Airbus as an aerospace and defence leader;
- 2. leverage European roots to pursue global reach;
- 3. increase capacity to invest for the future; and
- 4. lead the transformation of the aerospace industry.

# 1. Grow Airbus as an Aerospace and Defence Leader

Leadership today is not a guarantee for leadership tomorrow. The Company believes that its ability to win business in the future will be earned through continuous innovation, both in and around its current portfolio as well as when preparing the future generation of products and related services. All activities must be executed to the highest quality and safety standards possible.

#### 1.1 Keep Current Portfolio Young and Competitive

The Company's financial success is strongly linked to capitalising on its current commercial aircraft portfolio through incremental improvements. Airbus estimates that its current products have substantial upside leading to exceptional longevity. This has been demonstrated by the New Engine Option (NEO) versions of A320 and A330 and stretch versions, such as the A321XLR, but also in smaller, incremental improvements on every product. The A330neo and the A350 both deliver high levels of fuel efficiency (25% fuel consumption saving compared to previous generation aircraft), accelerated pilot on boarding (all wide-body aircraft benefit from a common type rating making pilot training shorter, smoother and lower cost), and comfort through the exclusive airspace cabin, setting a modern benchmark in passenger comfort and wellbeing. The Company plans to continue incremental improvements further in the coming years on all Airbus aircraft, with a focus on fuel efficiency, environmental impact, operational improvements, recurring costs, digital connectivity and increased automation / autonomy functions. Airbus aircraft are also well suited to serve freighter and VIP markets. The decision to launch the A350 Freighter version ("A350F") in 2021 is a typical example, setting a new standard for air freight efficiency, responding to Boeing's positioning in this segment with a successful market entry (35 firm orders as of the end of 2022).

With the same logic, the helicopter portfolio is expanding through military versions of commercially successful products.

In order to keep the current portfolio competitive and to extend the longevity of its products beyond 2030, Airbus will continue evolving platform capabilities, such as A330 MRTT automatic air-to-air refuelling and new standard operating capabilities for the A400M. For services, new digital business will be addressed beyond our regular profitable MRO business.

#### **1.2 Pioneering for the Next Generation**

In preparing the next generation of aircraft, the requirement for improved sustainability will be the catalyst that allows aviation to continue to meet its larger purpose of uniting the world. The quest for lower carbon air travel will fundamentally change aerospace. Not since the introduction of the jet engine has the industry faced such a challenge, in particular around new energy sources. New certification challenges, new materials, new designs, new industrial processes and new business models will also be assessed, which will provide sources of opportunity. In short, the Company aims to set the standards and mature the technologies of sustainable aviation for the benefit of the environment and society at large, delivering products and services that make a step change from our customers while remaining viable and feasible for Airbus.

Airbus has already started preparing the enablers for this evolution and has invested in key R&T bricks. In 2022, the Company launched, together with CFM International, a flight test demonstrator for advanced open fan architecture. In addition, the ZEROe demonstrator development platform has been launched to test hydrogen technologies on the ground and in the air. Airbus' UpNext demonstrators study potential new products and services that encompass radical flying technological breakthroughs. Meanwhile Airbus has demonstrated formation flight missions, through its Fello'fly project, to realise fuel efficiency improvements on aircraft already operating in service. Airbus is also leading a European consortium to increase the air mobility capabilities of the armed forces of European Union Member States with the new Future Mid-size Tactical Cargo (FMTC) transport aircraft to complement the missions of the A400M.

#### 1.3 Build Advantages Through a Broad Span of Products and Services within Aerospace and Defence

The resilience provided by a broad portfolio of products and services is essential for Airbus today and will continue to be in the future. Most aerospace companies nurture a substantial defence and space element in their portfolio to gain synergies and increase stability. This is also true for Airbus, with commercial aircraft, helicopters, defence, space, and security activities all part of the portfolio. Governmental, military and commercial business, products and services, fixed wing and rotary platforms, satellites and launchers, both self- and customer-funded, are all elements which balance market variations, provide synergies, and help to smooth investment cycles. Additionally, as digital design, manufacturing & services require similar capabilities across aerospace segments, owning a broad portfolio delivers flexibility in resource allocation and the reuse of investments in core capabilities. The COVID-19 crisis demonstrated the importance of having strong and complementary helicopter, defence, space and security businesses alongside commercial aviation within the portfolio, enhancing the resilience of the overall group.

#### 1.4 Expand as a Leader Towards New Territories

In commercial aviation, the demand for more fuel-efficient solutions will play out globally and will drive demand for our products and services. In helicopters, Urban Air Mobility (**"UAM**") is at the forefront of a revolution towards more sustainable electric flight for complementary urban transport solutions using the third dimension. Capturing growth in these new vertical take-off and landing (**"VTOL**") and UAM markets, for both platforms and services, is a major driver for the Company's strategy. Airbus launched its CityAirbus NextGen eVTOL in 2021 for this purpose. In defence, shaping air and space power integrating aircraft, unmanned systems and space assets with a cloud structure for command and control, will revolutionise the performance of Airbus' defence customers in future and aims to secure the Company's long-term presence in defence markets.

#### 2. Leverage European Roots to Pursue Global Reach

The ambition of European industrialists to work together towards a common goal of creating one leading player in commercial aerospace has been decisive to the success of the Company.

#### 2.1 Global Reach Through Local Actions

Over the past 50 years, Airbus has grown from being a cooperation of national aerospace companies, in four European countries, to a global leader in commercial aerospace with a strong foothold in helicopters, defence, space and security. No aerospace and defence company is more culturally diverse. More than 140 nationalities make up the Company's workforce and over 20 languages are spoken, reflecting the diversity of its employees and customer base. This is a key strength of the Company in addressing global markets. Airbus has built on its strong European heritage to become truly international, operating

across more than 180 locations. The Company has invested in and grown aircraft and helicopter final assembly lines across Asia, Europe and the Americas.

In preparation for the single aisle production ramp-up to 75 aircraft per month (rate 75), the Company's commercial aircraft business launched the transformation of its industrial system across the world. The final assembly lines in Tianjin, China and Toulouse have been upgraded to make them A321 capable. Furthermore, a second assembly line in Mobile, USA is being established to further increase local capacity. To enable this surge of single aisle rates, major aircraft components assembly lines have been either upgraded (Broughton) or opened (Saint-Nazaire). In parallel, Airbus expanded its presence in Portugal, to create a new central and specialised Global Business Service Center, and in India, through the development of its engineering and Information Management competence centres.

#### 2.2 Aerospace and Defence is a Sovereign Industry

As the war in Ukraine has demonstrated, strong defence capabilities provide nations with physical security and the means to protect their citizens, values and vital infrastructure. This security is in turn a prerequisite of peace, the rule of law, political stability, democracy, environmental sustainability, human rights, economic development and prosperity and scientific progress.

All nations need a certain level of strategic autonomy and Airbus products and services help nations protect freedom, peace and security. Strongly rooted in all key national markets in Europe, the Company will continue to deliver on national needs while acting as a catalyst for broader European sovereignty requirements. In particular, Airbus is a long-term, trusted partner to France, Germany, the UK and Spain. Our relationships with these nations have been nurtured over several decades of manufacturing, supplying and maintaining critical defence systems for their armed forces. Our manufacturing system is a model of European integration and our growth as a Company owes much to our ability to operate freely across borders within Europe.

Our products and services range contribute to safety and security in many different ways. They range from the aircraft that allow nations to safeguard their airspace (Eurofighter, military helicopters, A400M) to intelligence capabilities (observation satellites, maritime surveillance), terrestrial space services, cyber security and secure satellite communications solutions for government defence departments and organisations devoted to public safety and emergency responders. All of these help to make the world a safer place.

#### 3. Increase Capacity to Invest for the Future

Market recovery after the COVID-19 pandemic has varied significantly across different world regions, driven by the pace of vaccination campaigns and the easing of travel restrictions. Domestic markets were first to recover, followed by regional and intercontinental markets, with the exception of China where "zero-COVID" policies created ongoing volatility throughout 2022. Market recovery unleashed waves of pent-up demand for air travel which almost all actors in the industry had major difficulties in accommodating, limited by their human resources and supply chains. The pressure on supply was compounded by Russia's invasion of Ukraine and its impacts on energy, critical raw materials and economic growth. The demand crisis is recovering fast but supply, production and ramp-up challenges remain.

#### 3.1 Right Combination of Growth, Profitability and Resilience

The Company continues to face a volatile, uncertain, complex and ambiguous market environment. At the same time the climate imperative for commercial aviation is increasingly recognised together with the collective drive towards decarbonisation for which Airbus is a leader. 2022 provided another significant milestone: the certification and first delivery of the Comac C919, the Chinese competitor to the A320 and Boeing 737. Hence the right combination of growth, profitability and resilience is vital to the Company's long-term competitiveness.

Aerospace remains a major backbone of the global economy and a vital service to people and businesses. Airbus is committed to playing its role in ensuring that its sectors consistently deliver on their vital role in the global economy by building resilience through having sufficient funds available to withstand the shocks; through close cooperation with stakeholders to ensure the overall travel value chain survives: through seamless coordination along the supply chain to detect issues rapidly; and through reinforcement of the balance sheet to continue investing in future competitiveness. To compete successfully, the Company continues to invest in the evolution of its product portfolio and its decarbonisation roadmap, the development and integration of the latest aircraft technologies, the introduction of new manufacturing technologies including greater use of automation, the implementation of Digital Design Manufacturing and Services, the restructuring of its industrial set-up including the creation of Airbus Atlantic and Airbus Aerostructures, as well as the optimisation of its supply chain relationships.

#### 3.2 Protecting Investments Important for the Longer Term

The Company believes that the way to remain attractive to investors, employees and society at large is to be at the forefront of innovation and to be a leader in the global market. This requires discipline on both revenues and the cost base, throughout all Airbus businesses, to gain sufficient volume and profitability to continuously drive the industry forward. Having successfully increased revenue and profit in the years before the COVID-19 crisis, continuous improvement is essential to further support Airbus' resilience and prepare for future investments. As the Company delivers on its strategy as a leader with European roots and global reach, the Company is uniquely positioned to pioneer the industry, deepen relations with its customers, expand its role in defence, space and helicopters, while delivering shareholder value in line with market expectations.

#### 4. Lead the Transformation of the Aerospace Industry

Aviation's licence to grow and operate in the future is inherently linked to sustainability. Improving the environmental impact of our day-to-day lives is at the top of agendas throughout the world. While some argue for limiting mobility, the Company believes the solution should not hinder people's ability to connect and unite across the world. Making the world a smaller and more transparent place to live makes it safer and more rewarding. The ability to discover, learn, share and remain safe are basic human needs and a guiding star for the Company. Air travel brings prosperity through the connections it makes. One in ten jobs around the world is in the travel and tourism industry, and air travel routes are the arteries of this system. Sufficient prosperity will be required to deliver the climate neutral transformation of industry that society demands. Hence, the purpose of the Company is to pioneer sustainable aerospace for a safe and united world.

The Company does not, however, operate in a vacuum. Social sustainability and good governance are integral elements in managing the Company's vision for a sustainable future. Airbus' business is deeply connected with environmental, social and governance ("**ESG**") objectives through various international standards, frameworks and initiatives.

Defence is a crucial component of security and security is the precondition for a responsible and sustainable world. In this endeavour, Airbus is committed to sustainable and responsible business practices, and maintaining the strictest legal and highest ethical standards in full compliance with international laws and European and national export control regulations. Our defence capabilities provide countries with the means to protect their citizens, democratic values and vital infrastructure, which is of incalculable societal value.

The capabilities and technologies that the Company develops in this sector will help its customers in the future air domain (teaming, autonomy, digital services, etc.) and protect key space assets. All in a future system-of-systems environment which will bring real operational superiority and will provide synergies to the civil activities.

The successful launch of FCAS's Phase 1B paves the way in this direction. The project will see major European defence partners cooperating to prove the viability of new high-end technologies – Next Generation Fighter, Remote Carriers (drones) and a Multi Domain Combat Cloud.

Current developments by the Company of future space capabilities and equipment (Low Earth Orbit Positioning, Navigation and Timing technologies, laser communication for high-speed modern connectivity, advanced processors and antennas, Very High Resolution earth observation solutions) are also spearheading future applications for defence or sustainability purposes and information superiority.

#### 4.1 Lead the Journey Towards Clean Aerospace

Airbus, and the wider aerospace industry, must ultimately determine ways to eliminate the impact of its activities on the climate. This must be achieved by the current generation. This is a clear expectation of the flying public and society at large, demonstrated by the announcements and commitments of international bodies such as IATA and ICAO during 2022. In response, Airbus is striving to lead the industry on a strong path to the lowest climate impact solutions as part of the industry's commitment to the Paris Agreement.

A major focus of the Company's sustainability strategy is reducing the  $CO_2$  emissions of its aircraft, as well as its industrial environmental footprint at its sites worldwide and throughout the supply chain. In 2022, we submitted to the Science-Based Targets initiative ("**SBTi**") our planned decarbonisation targets for both our industrial footprint as well as that of our sold products, whilst also developing scenarios to enable a transparent approach to Task Force on Climate-Related Financial Disclosures recommendations. The Company is investing in and developing viable products and services that are attractive and efficient for its customers by maturing the technologies related to sustainable aviation fuels ("**SAF**"), hydrogen, hybridisation, industrial systems, aircraft architectures based on next generation engines, future wing and fuselage design and automation.

Airbus believes SAF will play a key role in the decarbonisation of in-service and future aircraft. Research programmes towards 100% SAF capability have been continued in 2022, alongside incentivisation and support to assure a rapid growth in the overall SAF ecosystem. Meanwhile Airbus remains focused on maturing hydrogen ecosystem, transport and refuelling infrastructure to deliver on its ambition to bring the world's first hydrogen-powered commercial aircraft to market by 2035, known as ZEROe.

Airbus is also involved in the Single European Sky Air Traffic Management Research ("**SESAR**") initiative to optimise aircraft operations in Europe. In 2022, Airbus committed to carbon removals, both through investment in the worlds largest direct air carbon capture facility, as well as by purchasing open market carbon credits.

 $CO_2$  is not the only aviation emission known to have an impact on climate. Airbus is engaged at both international and European level with research institutes at the forefront of scientific knowledge on the non- $CO_2$  effects of aviation to better understand and respond to these challenges.

The Company has implemented its high5+ programme targets – a clear pathway to significantly reduce its environmental footprint in manufacturing activities with regards to  $CO_2$ , energy, water, air emissions and waste. Airbus believes in managing its products' environmental footprint across the entire lifecycle, from the design phase, raw material input, through the operational life and up to the end of the product life. This optimisation of energy and use of finite resources should bring both economic and environmental benefits.

Airbus satellites are today employed in monitoring the effects of climate change, with products, such as helicopters, also playing a key role supporting communities in tackling disasters.

# 4.2 Build our Business on the Foundation of Safety and Quality

Safety cannot be compromised. That is why the number one priority for the Company is to protect and safeguard people, suppliers, communities, customers and assets from health and safety risks arising from the Company's activities. Fostering a safety culture which goes beyond regulatory compliance in product safety and quality, and championing a "zero-harm" mind-set in which the Company takes responsibility for itself and others, is a core commitment of the Company's sustainability strategy. The Company focuses on developing rigorous safety management guidelines to ensure its long-term competitiveness.

#### 4.3 Respect Human Rights and Foster Inclusion

The Company's respect for human rights is an essential part of responsible business conduct in its business activities and throughout the value chain.

Airbus believes that everyone who works either for or with the Company, both within its business operations and the supply chain, contributes to its continued innovation, creativity, and business success. Therefore, it is imperative that the Company fosters empowerment, collaborative working, inclusiveness and diversity to enable a workplace to which people can bring their best selves. The Company ensures that its employees have access to a wealth of education and employee mobility opportunities to grow their skills because the Company strongly believes a more educated workforce is a more empowered workforce.

As declared in Airbus' Human Rights Policy Statement, Airbus commits to embed and advance respect for human rights, covering the activities under its full, direct control in its Divisions, affiliates and supply chain. Airbus has also committed to undertaking ongoing risk-based human rights due diligence on such activities to identify, address and remedy adverse impacts, to prioritise its most salient human rights issues and to be transparent in this regard.

#### 4.4 Exemplify Business Integrity

Business integrity is non-negotiable. As the Company's operations reach across more than 100 countries worldwide, it has a clear obligation to comply with laws and regulations wherever it operates. The Company conducts its business ethically, based on its values, and not only in compliance with laws and regulations. Furthermore, the Company strives for a culture of integrity in its people, partners and suppliers. In an effort to improve accountability, the Company is strengthening its current compliance programmes with the intention of becoming a benchmark in this area. To this end, the Company has established a dedicated Ethics & Compliance programme and organisation, ensuring that ethical and compliant behaviour is deeply embedded throughout the Company.

# Organisation of the Company's Businesses

The Company has organised its businesses into the following three operating segments: (i) Airbus, (ii) Helicopters and (iii) Defence and Space. The chart set out in "– General Description of the Company and its Share Capital – 3.3.6 Simplified Group Structure Chart" illustrates the allocation of activities.

#### Airbus (Commercial Aircraft)

Airbus is one of the world's leading aircraft manufacturers of passenger and freighter aircraft and related services.

In 2022, Airbus delivered 661 aircraft (compared to 611 deliveries in 2021) and received 1,078 gross orders (compared to 771 gross orders in 2021). After accounting for cancellations, net order intake for 2022 was 820 aircraft (compared to 507 aircraft in 2021). As of 31 December 2022, Airbus's backlog of commercial orders was 7,239 aircraft (compared to 7,082 aircraft in 2021).

In 2022, Airbus (Commercial Aircraft) recorded total revenues of  $\in$  41.4 billion – representing 69% of the Company's revenues. See "– 1.1.2 Airbus".

#### Helicopters

Airbus Helicopters is a global leader in the civil and military rotorcraft market, offering one of the most complete and modern ranges of helicopters and related services. This product range currently includes intermediate single-engine, light twin-engine, medium and medium-heavy rotorcraft, which are adaptable to all kinds of mission types based on customer needs. Airbus Helicopters delivered 344 helicopters in 2022 (compared to 338 in 2021) and received 362 net orders in 2022 (compared to 414 net orders in 2021). Order intake amounted to  $\notin$  9.34 billion (2021:  $\notin$  8.55 billion). Military contracts accounted for 63% of this order volume, with civil sales representing the remaining 37%. At the end of 2022, Airbus Helicopters order book stood at 757 helicopters (compared to 739 helicopters in 2021).

In 2022, Airbus Helicopters recorded total revenues of  $\in$  7.05 billion, representing 11% of the Company's revenues. See "- 1.1.3 Helicopters".

#### **Defence and Space**

Airbus Defence and Space is a European leader in defence, security and space businesses.

Airbus Defence and Space is organised in three main segments: Military Air Systems, Space Systems and Connected Intelligence. Airbus Defence and Space develops, produces and maintains cutting-edge products, systems and services, enabling governments, institutions and commercial customers to protect people and resources. In 2022, Airbus Defence and Space recorded total revenues of €11.26 billion, representing 19% of the Company's revenues. See "– 1.1.4 Defence and Space".

#### Summary Financial and Operating Data

The following tables provide summary financial and operating data for the Company for the past three years. See "– Management's Discussion and Analysis of Financial Condition and Results of Operations – 2.1 Operating and Financial Review".

#### REVENUE BY BUSINESS SEGMENT

2022	2021	2020
41,428	36,164	34,250
7,048	6,509	6,251
11,259	10,186	10,446
59,735	52,859	50,947
(972)	(710)	(1,035)
58,763	52,149	49,912
	41,428 7,048 11,259 <b>59,735</b> (972)	41,428         36,164           7,048         6,509           11,259         10,186 <b>59,735 52,859</b> (972)         (710)

#### ORDER INTAKE BY BUSINESS SEGMENT

	2022		2021		2020	
	(In € billion) (In p	ercentage) <sup>(1)</sup>	(In € billion) (In p	ercentage) <sup>(1)</sup>	(In € billion) (In p	ercentage) <sup>(1)</sup>
Airbus	59.7	72.2%	40.0	64.3%	16.1	48.1%
Airbus Helicopters	9.3	11.2%	8.6	13.7%	5.5	16.4%
Airbus Defence and Space	13.7	16.6%	13.7	22.0%	11.9	35.5%
Subtotal segmental order intake	82.7	100%	62.2	100%	33.5	100%
Eliminations	(0.2)		(0.2)		(0.2)	
Total	82.5		62.0		33.3	

(1) Before "Eliminations".

#### ORDER BACKLOG BY BUSINESS SEGMENT

	31 December					
	2022	2	2021		2020	
	(In € billion) (In p	ercentage) <sup>(1)</sup>	(In € billion) (In p	ercentage) <sup>(1)</sup>	(In € billion) (In p	ercentage) <sup>(1)</sup>
Airbus	390.5	86.9%	345.1	86.4%	324.7	86.8%
Airbus Helicopters	20.8	4.6%	18.0	4.5%	15.8	4.2%
Airbus Defence and Space	38.4	8.5%	36.1	9.1%	33.5	9.0%
Subtotal segmental order backlog	449.7	100%	399.2	100%	374.0	100%
Eliminations	(0.4)		(0.8)		(0.9)	
Total	449.2		398.4		373.1	

(1) Before "Eliminations".

Airbus SE itself does not engage in the core aerospace, defence or space business of the Company but coordinates related businesses, sets and controls objectives and approves major decisions for the Company. As the parent company, Airbus SE conducts activities which are essential to the Company's activities and which are an integral part of the overall management of the Company. In particular, finance activities pursued by Airbus SE are in support of the business activities and strategy of the Company. In connection therewith, Airbus SE provides or procures the provision of services to the subsidiaries of the Company. General management service agreements have been put in place with the subsidiaries and services are invoiced on a cost plus basis.

For management purposes, Airbus SE acts through its Board of Directors, Chief Executive Officer and Executive Committee in accordance with its corporate rules and procedures as described below under "– Corporate Governance – 4.1 Management and Control".

Within the framework defined by Airbus SE, Airbus, each Division, Business Unit and subsidiary is vested with full entrepreneurial responsibility.

# 1.1.2 Airbus (Commercial Aircraft)

Airbus is one of the world's leading aircraft manufacturers of passenger and freighter aircraft and related services. In order to help shape the future of air transportation, Airbus seeks innovative technological solutions and the most efficient sourcing and manufacturing possible, so airlines can grow sustainably and people can connect. Airbus' comprehensive product line comprises successful families of jetliners ranging in capacity from 100 to more than 400 seats: the A220 Family; the A320 Family including the latest advanced technology A320neo, which is civil aviation's best-selling product line; the A330 Family, including the advanced A330neo, the latest generation widebody A350 and its freighter derivative the A350F. Across its aircraft families Airbus' solutions ensure that aircraft share high commonality in airframes, on-board systems, cockpits and handling characteristics. This significantly reduces operating costs for airlines. See "- 1.1.1 Overview" for an introduction to Airbus.

Airbus' global presence includes activity in Europe (France, Germany, Spain and the UK), as well as in Canada, the US, China, Japan, India and in the Middle East. Airbus also has field service stations, spares, support and logistics centres as well as engineering centres worldwide. Airbus benefits from industrial co-operation and partnerships with major companies and an extensive network of suppliers around the world.

#### Strategy

Airbus' purpose is to "pioneer sustainable aerospace for a safe and united world". Airbus aims to keep its current commercial aircraft portfolio competitive through incremental improvements, while at the same time pioneering disruptive technologies. Airbus strives to find solutions that limit negative impact on the environment, and has set itself robust near-term science-based targets to reduce its greenhouse gas ("GHG") emissions which were validated by the Science-Based Targets initiative ("SBTi") in January 2023. The Company's decarbonisation roadmap integrates complementary elements, including fleet renewal, alternative propulsion and fuels, and improvements to aircraft operations including air traffic management. Airbus believes that SAF will play a key role in reducing the environmental footprint of the aviation industry, as it can be used both for in-service fleets and in the flying fleets of tomorrow. Airbus has actively tested 100% SAF capabilities on aircraft including the A380, A350 and A321neo. The Company's ambition is to have all its aircraft platforms capable of being operated

with 100% SAF before the end of the decade. Airbus is also actively engaged within the broader SAF ecosystem through strategic partnerships and efforts that encourage various SAF production pathways (including from biomass feedstock, or power-to-liquid technologies, etc.) with the aim to foster the development of the SAF market. Hydrogen is another area of focus. In September 2020, Airbus revealed three different hydrogen-powered concept aircraft entitled "ZEROe", and Airbus has engaged in a number of R&T projects and partnerships with the objective to bring a hydrogen-powered commercial aircraft to market in 2035. Success towards Airbus' decarbonisation roadmap can only be possible with the consistent engagement of the whole aviation ecosystem, including energy players. As a result, Airbus strives to foster collaborative engagement and is in constant dialogue with key stakeholders including airlines, operators, energy producers, financiers, regulators, industry organisations, non-governmental organisations and others, and engages with these stakeholders at events such as the Airbus Capital Market Day, the Airbus Summit or the Airbus Supplier Sustainability Council (established in 2022).

For further information, see "– 1.1.1 Overview – Strategy" and "– Non-Financial Information – 1.2.2 Climate change".

Aerospace is a major backbone of the global economy and a vital service to people and businesses. Airbus will continue to invest in its future in an evolving and highly competitive environment through the right combination of growth, profitability and resilience. Airbus intends to further strengthen the industrial set-up and industrial flow. The further transformation of the industrial value chain will ultimately improve quality, competitiveness, agility and sustainability of the entire ecosystem. The COVID-19 crisis and Russia's invasion of Ukraine both illustrate the imperative for Airbus to have strong and complementary businesses alongside commercial aviation within its portfolio to provide resilience in the face of uncertainty.

#### Market

#### **Market Drivers**

In the long-term, the main factors affecting the commercial aircraft market include passenger demand for air travel, airline pricing policies and resulting yields, cargo activity, economic growth cycles, evolution of the cost of energy, national and international regulation, the rate of replacement and obsolescence of existing fleets, the availability of aircraft financing sources and market evolutionary factors. The performance, competitive posture and strategy of aircraft manufacturers, airlines, cargo operators and leasing companies as well as wars, political unrest, pandemics and extraordinary events may also precipitate changes in demand and lead to short-term market imbalances. For further information, see "– Risk Factors – Business-Related Risks – Commercial Aircraft and Helicopter Market Factors".

Air transport market recovery continued throughout 2022, with IATA reporting traffic (Revenue Passenger Kilometres) globally up from 41.7% of 2019 volumes in 2021 to 68.5%. Load factors increased 12 points to nearly 79%. As restrictions were removed, pent-up demand for air travel caused pressure to increase service which outstripped the ability of airlines, airports and infrastructure to provide it, with the notable exception of markets directly impacted by the continuation of China's "zero-COVID" policies. Elsewhere, Domestic markets recovered to 2019 capacity levels by the end of the year, intra-regional market recovery continued outside Asia and intercontinental market recovery accelerated, led by a particularly strong transatlantic market. Airline yields remained strong and load factors recovered notably.

Conversely, Russia's invasion of Ukraine impacted air transport in many ways, including the application of sanctions to Russian operations, the sequestration of hundreds of civil aircraft owned by Western lessors and the closure of Russian airspace to the airlines of all countries choosing to apply sanctions. Russian air transport operations continued without the support of Western manufacturers and suppliers in a market essentially isolated from the rest of the world. The war created pressure on some critical raw materials and exacerbated supply chain tensions as well as driving significant volatility in fuel prices for air transport and heightened inflationary trends, increasing the risk of recession in some, mainly European countries. However the anticipated cooling of demand due to inflationary pressures has yet to materialise and the relaxation of China's "zero-COVID" policy may mitigate impacts and allow the industry to return to a trajectory more influenced by macroeconomics and demographics.

Around 1% of world freight tonne-kilometres is carried by air, although this represents ~30% of the total value of freight. After a period of exceptional demand and high yields during the pandemic recovery, the air cargo market cooled during 2022 and is now driven more by the habitual, cyclical, macroeconomic factors. Short-term headwinds include inflation, the strength of the US dollar and trade disruption. Equally, belly cargo capacity will return to the market as stored widebody aircraft re-enter service. Significant numbers of converted freighter aircraft ordered during the pandemic will enter service, mainly replacing older aircraft. Yet e-commerce growth will continue to be a strong driving force and will take an increasing share of the air cargo market. The freighter fleet contains a higher proportion of older aircraft and consequently future deliveries will be more for replacement than growth.

Having adapted its production rates in 2020 in response to the severity and speed of the industry downturn, Airbus was able in 2021 to stabilise widebody production and start to increase A320 Family production, placing unallocated aircraft and delivering part of the accumulated inventory. The process continued throughout 2022 although supply chain challenges impacted the company's ability to ramp-up production at the originally-intended pace, transforming a demand crisis into one of supply. Over the full year Airbus net deliveries totalled 661 new aircraft to

84 customers and net order intake was 820 aircraft. At the end of 2022 Airbus' firm order backlog was 7,239 aircraft, over 80% of which are for the A320 family.

Competitive market-based financing for new aircraft deliveries has remained available.

The recovery is following a similar pattern to previous recoveries: many stored aircraft will return to service, complementing newlydelivered aircraft to allow recovery of flight frequencies; load factors and aircraft utilisation will improve, followed by yields. The balance between these is dependent on individual operators' actions in a competitive marketplace for air transport services. As the world demonstrates greater collective resistance to successive COVID variants, the Company continues to expect the commercial aircraft market to return to pre-COVID levels between 2023 and 2025 and that the pandemic has not structurally changed the long-term market for commercial aircraft.

**Overall growth.** The long-term market for passenger aircraft depends primarily on passenger demand for air travel, which is itself primarily driven by economic or GDP growth, trade, fare levels and demographic growth. Measured in revenue passenger kilometres, air travel increased in every year from 1967 to 2000, except for 1991 due to the Gulf War, resulting in an average annual growth rate of 7.9% for the period. Demand for air transportation also proved resilient in the years following 2001, when successive shocks, including 9/11 and SARS in Asia, dampened demand.

At the end of 2008 and in 2009, the financial crisis and global economic difficulties witnessed resulted in only the third period of negative traffic growth during the jet age, and a cyclical downturn for airlines in terms of traffic (both passenger and cargo), yields and profitability. Despite these perturbations, the market recovered, driven by the underlying demand for air transport. After 2009 until the current crisis, the industry benefited from a prolonged period of stability which enabled airlines to collectively deliver profitability at historically high levels.

The fundamental drivers behind the need for air transport remain unchanged, as a means for enabling highly-efficient physical links between people and distribution of goods at a global scale. However it is an activity which must be conducted in a sustainable manner, and Airbus is committed to pioneering sustainable aviation. As more governments adapt public policy to drive towards net-zero GHG emissions, aviation will continue to play its part. Decarbonisation is likely to be encouraged by regulatory measures including incentives and taxation to varied extents in different regions. This may increase the differentiation between the costs of operation of more or less fuel-efficient aircraft. There is speculation as to whether increased ticket prices might dampen future growth of passenger demand. There is no historical precedent for this as aviation growth has been characterised by consistently strong improvements in efficiency and past increases in fuel prices have been largely passed through to consumers, although regional differences may be observed. Airbus is focused on providing more fuel efficient aircraft for fleet replacement and growth.

Through its analysis Airbus continues to believe in the long-term growth potential of the industry, with a continuing drive to the sustainable operation of commercial aircraft aimed at meeting the needs of both the environment and air passengers in the coming years. **Growth and Replacement.** Air transport is a global industry and demand for aircraft is subject to differences in the performance of national and regional economies as well as the evolution of energy costs. However aircraft are liquid assets that can be moved from one region to another and this provides a degree of mitigation to fluctuation of demand.

At the end of 2022, Airbus' backlog was 7,239 aircraft, an increase of 157 over the previous year. Close proximity and attentiveness to customer needs has enabled careful management of this backlog to mitigate the effect on production rates from the pandemic, and third-party financiers have continued to support the delivery of new, more environmentally-efficient aircraft.

Airline network development: "hub" and "point-to-point"

**networks.** Following deregulation, major airlines have sought to tailor their route networks and fleets to continuing changes in customer demand. Accordingly, where origin and destination demand prove sufficiently strong, airlines often employ direct, or "point-to-point" route services. However, where demand between two destinations proves insufficient, airlines have developed highly efficient "hub and spoke" systems, which provide passengers with access to a far greater number of air travel destinations through one or more flight connections.

The chosen system of route networks in turn affects aircraft demand, as hubs permit fleet standardisation around both smaller aircraft types for the short, high frequency and lower density routes that feed the hubs and larger aircraft types for the longer and higher density routes between hubs, themselves large point-to-point markets. As deregulation has led airlines to diversify their route network strategies, it has at the same time therefore encouraged the development of a wider range of aircraft in order to implement such strategies.

Airbus, like others in the industry, believes that route networks will continue to grow through expansion of capacity on existing routes and through the introduction of new routes. These new route markets are expected to be well served by the entire Airbus product offering from the A220 up to the A350. Airbus believes that it is well positioned to meet current and future market requirements given its complete family of products.

Once the air transport industry rebuilds after the COVID-19 crisis, airlines will review their positioning and business models in the frame of restructuring their operations. Airbus expects that existing networks will in the most part be continued, but airlines will also have the opportunity to develop their networks differently having undergone a forced, temporary downsizing. The availability from 2024 onwards of new-generation longer-range single aisle aircraft such as the A321XLR will provide greater optionality to airlines.

**Alliances.** The development of world airline alliances has reinforced the pattern of airline network development described above. According to data from Cirium, a UK-based aviation industry consultancy, one-third of the world's jetliner seats being flown today are operated by just 15 airlines. In the 1990s, the major airlines began to enter into alliances that gave each alliance member access to the other alliance members' hubs and routings, allowing airlines to concentrate their hub investments whilst at the same time extending their product offering and market access.

#### Market Structure and Competition

*Market segments.* Airbus competes in each of the four principal market segments for aircraft with more than 100 seats.

"Small" aircraft, such as the A220 and A320 Families, having 100 to more than 200 seats, and which are used principally for short-range and medium-range routes of up to 3,000 nautical miles.

"Medium" aircraft typically offer up to 300 seats on routes of up to 5,000 nautical miles. This includes long range versions of the A321, such as A321XLR, as well as the A330 Family.

"Large" aircraft, such as the A350, are widebody twin-aisle which seat more than 350 passengers on routes of up to 10,000 nautical miles.

"Freight" aircraft, such as the A350 Freighter, which form a fourth, related segment, are a combination of new build and converted ex-passenger aircraft. Converted aircraft are prevalent in the expanding e-commerce market which typically sees relatively low aircraft utilisation. This can provide an economical "second life" for in-service aircraft from the A320 and A330 families. See "– Airbus Canada, Regional Aircraft, Aerostructures, Seats, Aircraft Conversion – EFW". In 2021, Airbus launched a new A350F freighter model in response to customer demand. The addition of a freighter variant is also expected to contribute towards greater resilience of the A350 Programme to future market fluctuations.

Airbus also competes in the corporate, VIP business jet market with the ACJ. The ACJ portfolio is composed of the ACJ319neo, the ACJ320neo, the ACJ330neo and the ACJ350. To complete the ACJ family, Airbus launched, in October 2020, the ACJ TwoTwenty. The first aircraft has been handed over to a competition centre and entry into service is targeted for 2023.

Geographic differences. The high proportion of single aisle aircraft in use in both North America and Europe reflects the predominance of domestic short-range and medium-range flights, both from the expansion of the low-cost carrier and particularly in North America due to the development of hubs following deregulation. In comparison with North America and Europe, the Asia-Pacific region uses a greater proportion of twin-aisle aircraft, as populations tend to be more concentrated in fewer large urban centres. The tendency towards the use of twin-aisle aircraft is also reinforced by the fact that many of the region's major airports limit the number of flights, due to environmental concerns or the infrastructure constraints that limit the ability to increase flight frequency. These constraints necessitate higher average aircraft seating capacity per flight. However, Airbus believes that demand for single aisle aircraft in Asia will grow over the next 20 years, particularly as domestic markets in China and India and low-cost carriers continue to develop in the region.

*Competition.* Airbus has been operating in a competitive duopoly since Lockheed's withdrawal from the market in 1984 and Boeing's acquisition of McDonnell Douglas in 1997. As a result, the bulk of the market for passenger aircraft of more than 150 seats have been manufactured by either Airbus or Boeing.

Nevertheless, the high technology and high value nature of the business makes aircraft manufacturing an attractive industry in which to participate, and besides Boeing, Airbus faces international competitors. Embraer, whose primary focus has been on the regional market, has no announced intentions for higher-capacity aircraft but is studying a new 70/90-seat regional turboprop. Mitsubishi Heavy Industries announced the liquidation of their regional aircraft programme prior to Entry-Into-Service. New Russian programmes in the 100-seat and 180-seat categories are supported with renewed vigour but delayed by several years whilst components are substituted by those of Russian manufacture, and have a limited addressable market. In December 2022 the Chinese manufacturer COMAC delivered the first C919 airliner, a direct competitor to the A320neo. This significant milestone heralds the possible end of a period of duopoly in this market segment, although we consider the likely market penetration of this competitor to be more significant risk in the 2030s decade than the current decade.

In February 2020, Airbus SE, the Government of Québec and Bombardier Inc. agreed upon a new ownership structure for the A220 programme, whereby Bombardier transferred its remaining shares in Airbus Canada Limited Partnership (Airbus Canada) to Airbus and the Government of Québec. This agreement brings the shareholdings in Airbus Canada, responsible for the A220, to 75% for Airbus and 25% for the Government of Québec respectively. The Government's stake is redeemable by Airbus in 2026 – three years later than before. As part of this transaction, Airbus, *via* its wholly owned subsidiary Stelia Aerospace, acquired the A220 and A330 work package production capabilities from Bombardier in Saint-Laurent, Québec.

The partnership brings together two complementary products, the A220-100 and A220-300, targeting the 100-150 seat market segment with an addressable market of at least 7,000 new aircraft over the next 20 years in the segments in which they compete.

Airbus Canada benefits from Airbus' global reach, scale, procurement organisation and expertise in selling, marketing and producing the A220. Significant production efficiencies are anticipated by leveraging Airbus' production ramp-up expertise. In August 2019, Airbus started manufacturing the A220 also in Airbus' facility in Mobile, delivering its first US-assembled A220-300 aircraft in October 2020.

#### Customers

As of 31 December 2022, Airbus had 444 customers and a total of 21,701 aircraft had been ordered, of which 14,462 aircraft had been delivered to operators worldwide. The net backlog stood at 7,239 aircraft.

The table below shows Airbus' largest commitments in terms of total gross firm orders by customer for the year 2022 (minimum 50 units).

Customers Firm o		
CHINA EASTERN AIRLINES	100	
CHINA SOUTHERN AIRLINES	96	
BOC AVIATION	80	
INTERNATIONAL AIRLINES GROUP – IAG	73	
AIR CHINA	64	
EASYJET	56	
QANTAS AIRWAYS	52	

(1) Options are not included.

#### Products

# The Family Concept – Commonality across the Fleet

Airbus' aircraft families promote fleet commonality. This philosophy takes a central aircraft and tailors it to create derivatives to meet the needs of specific market segments. For example, both variants of the A220 have a significant level of common parts and can be operated by a single pilot pool. Alternatively, the A320, A330, A350 and A380 all share the same cockpit philosophy, fly-by-wire controls and handling characteristics, enabling pilots to transfer among these aircraft within the Airbus family with minimal additional training. Cross-crew qualification across families of aircraft supports airlines with operational flexibility. In addition, the emphasis on fleet commonality permits aircraft operators to realise significant cost savings in crew training, spare parts, maintenance and aircraft scheduling. The extent of cockpit commonality within and across families of aircraft is a unique feature of Airbus that, in management's opinion, constitutes a sustainable competitive advantage.

In addition, technological innovation has been at the core of Airbus' strategy since its creation. Each product in the Airbus family is intended to set new standards in areas crucial to airlines' success, such as cabin comfort, cargo capacity performance, economic performance, environmental impact and operational commonality. Airbus innovations often provide distinct competitive advantages, with many becoming standard in the aircraft industry.

**A220 Family.** Complementing the A320 Family, the A220-100 and A220-300 models cover the segment between 100 and 150 seats and offer a highly comfortable five-abreast cabin. With the most advanced aerodynamics, carbon fiber reinforced polymer (CFRP) materials, high-bypass Pratt & Whitney PW1500G engines and fly-by-wire controls, the A220 delivers 25% lower fuel burn per seat compared with previous generation aircraft. In addition to the airliner versions, 2020 saw the launch of the ACJ TwoTwenty business jet, based on the A220-100, combining an intercontinental capability of over 12 hours flight duration with unmatched personal space and comfort. Airbus manufactures, markets and supports A220 aircraft under the Airbus Canada Limited Partnership agreement (*g.v.*) finalised in 2018. In 2020, Airbus delivered the first US-assembled A220-300 aircraft from Mobile, Alabama.

Primary competitors to the A220 Family are the Embraer EMB190-E2 and EMB195-E2 and the Boeing 737 Max 7.

During 2022, Airbus received 127 gross orders for the A220 Family of aircraft and 105 net orders, with 53 aircraft having been delivered.

Model	Entry-into-service	Typical seating <sup>(1)</sup>	Range (km)	Length (metres)	Wingspan (metres)
A220-100	2016	100 to 120	6,390	35.0	35.1
A220-300	2016	120 to 150	6,297	38.7	35.1

#### A220 FAMILY TECHNICAL FEATURES

(1) Two-class layout.

**A320 Family.** With more than 16,700 aircraft sold, and over 10,600 delivered by the end of 2022, the A320 Family of single aisle aircraft includes the A319 and A321 derivatives, as well as the ACJ corporate jet. Each aircraft in the A320 Family shares the same systems, cockpit, operating procedures and cross-section.

At 3.95 metres diameter, the A320 Family has the widest fuselage cross-section of any competing single aisle aircraft. This provides a roomy six-abreast passenger cabin, a high comfort level and a spacious under floor cargo volume. The A320 Family incorporates digital fly-by-wire controls, an ergonomic cockpit and a modern structural material selection. The competitors are the Boeing 737 series and Comac C919.

Airbus continues to invest in improvements across the product line, as exemplified by the development of the A320neo family, including the A319neo, A320neo, A321neo and ACJ variants of the A319neo & A320neo. The A320neo Family incorporate many innovations including latest generation engines and cabin improvements which together deliver up to 20% in fuel savings compared with earlier A320 family aircraft. The A320neo with Pratt & Whitney engines was the first variant to receive Type Certification, from EASA and FAA, in November 2015, followed by the A320neo with CFM engines in May 2016. The A321neo with Pratt & Whitney engines received Joint Type Certification in December 2016 and with CFM engines in March 2017. Type Certification for the A319neo with CFM engines was achieved in December 2018 with the Pratt & Whitney engine variant the following year. The A320neo Family versions have over 95% airframe commonality with the A320ceo (current engine option) versions, enabling them to fit seamlessly into existing A320 Family fleets – a key factor for Airbus customers and operators. All orders for the A318ceo have been met and a full transition to the Neo variants of the other models is nearing completion. Continuing support for the large in-service A320ceo fleet is undiminished as new opportunities arise, including those in the developing passenger-to-freighter conversion market.

Recognising a market requirement for increasing range capability, the A321neo has been developed to incorporate additional flexibility in cabin configuration with optional design weight and fuel capacity enhancements to produce the 7,280km (4,000nm) range capable A321LR. In 2019, Airbus launched the A321XLR, combining single aisle efficiency with widebody range and comfort, and resulting in an unmatched product offering for all operator types in the key mid-range market area.

Since its launch in December 2010, the A320neo Family has received 8,665 firm orders from more than 100 customers, with a total of 2,592 aircraft delivered to the end of 2022. A320neo deliveries commenced in February 2016 followed by the first A321neo in April 2017 and in August 2019 the first A319neo. Overall, the A320neo family retains an approximate 60% market share of the backlog against the Boeing 737 MAX Family.

During 2022, Airbus received 888 gross orders for the A320 Family of aircraft and 770 net orders, with 516 aircraft having been delivered.

Model	Entry-into-service	Typical seating <sup>(1)</sup>	Range (km)	Length (metres)	Wingspan (metres)
A319	1996	110 to 140	6,850	33.8	35.8(2)
A320	1988	140 to 170	6,200	37.6	35.8(2)
A321	1994	170 to 210	5,950	44.5	35.8(2)
A319neo	2019 (ACJ)	120 to 150	6,760	33.8	35.8
A320neo	2016	150 to 180	6,390	37.6	35.8
A321neo	2017	180 to 220	7,400	44.5	35.8
A321XLR		180 to 220	8,700	44.5	35.8

#### A320 FAMILY TECHNICAL FEATURES

(1) Two-class layout.

(2) With sharklets.

**A330 Family.** With 1,774 aircraft sold (of which 288 A330neo) and 1,559 delivered, the A330 Family covers all market segments with one twin-engine aircraft type and is designed to typically carry between 220 and 300 passengers in three-class configurations or over 400 passengers in high-density. The A330 Family offers high levels of passenger comfort as well as large under-floor cargo areas. The A330-200 version is also offered as a military platform and as a cargo variant. A passenger-to-freighter conversion is offered by the ST Engineering / EFW partnership

for both the A330-200 and A330-300, meeting the logistical needs of the rapidly growing e-commerce market.

The competitors of the A330 Family are the Boeing 767, 777 and 787 aircraft series.

The latest evolution of the A330 Family is the A330neo (new engine option), comprising the A330-800 and A330-900 versions. These aircraft incorporate latest generation Rolls-Royce Trent 7000 engines and enhanced aerodynamics for improved

fuel efficiency. The first flight of the A330-900 took place in October 2017 and both Type Certification and first delivery were achieved in 2018, with TAP Air Portugal taking delivery of its first three A330-900s. Certification and first delivery of the A330-800, to Kuwait Airways, took place during 2020. In October 2020

Airbus certified an improved MTOW (Maximum Take-Off Weight) of 251t on the A330-900 bringing a range increase of 1180 km (650 nm). 251t MTOW was also certified for the A330-800 in mid-2022.

#### A330 FAMILY TECHNICAL FEATURES

Model	Entry-into-service	Typical seating or payload <sup>(1)</sup>	Maximum range (km)	Length (metres)	Wingspan (metres)
A330-200	1998	210 to 250	13,450	58.8	60.3
A330-200F	2010	61 tonnes	7,400	58.8	60.3
A330-300	1993	250 to 290	11,750	63.66	60.3
A330-800neo	2020	220 to 260	15,094	58.8	64.0
A330-900neo	2018	260 to 300	13,334	63.7	64.0

(1) Three-class configuration.

**A350 Family.** The A350 is a family of wide-body aircraft, designed to typically accommodate between 300 and 410 passengers. The A350 offers enhanced cabin features, Rolls-Royce Trent XWB engines, advanced aerodynamics and systems technology, with more than 50% composite materials in the fuselage structure. The A350's main competitors are the Boeing 787 and 777 aircraft series. Initial delivery of the A350-900 variant took place in December 2014 to Qatar Airways.

With the Ultra-Long Range (ULR) version of the A350-900 launched in 2015, the A350 demonstrated its versatility by offering the capability to perform flights of up to 19 hours. The first A350-900 ULR was delivered in September 2018 to Singapore Airlines. Highlighting the type flexibility, Airbus delivered the first A350-900 Domestic to Japan Airlines during 2019.

Partnering the A350-900 is the seven metre longer A350-1000, which was delivered to its first customer, also Qatar Airways, in February 2018. Offering additional capacity for both passengers and cargo without compromising on range, the A350-1000 is the ideal replacement for previous generation aircraft in the 350-400 seat capacity market.

In 2021, Airbus launched the A350F freighter offering three tonnes more payload and more range than a competing 777F. With unbeatable efficiency in terms of fuel burn,  $CO_2$  emissions and economics, the A350F is the only freighter capable of meeting the latest ICAO requirements.

At the end of 2022, the total orders for the A350 Family stood at 925 aircraft, including 35 for the A350F. With 521 aircraft having been delivered, including 60 during the year, the backlog stood at 404 aircraft.

#### A350 FAMILY TECHNICAL FEATURES

Model	Entry-into-service	Typical seating or payload <sup>(1)</sup>	Maximum range (km)	Length (metres)	Wingspan (metres)
A350-900	2014	300 to 350	15,000	66.8	64.8
A350-1000	2018	350 to 410	16,100	73.8	64.8
A350F		109 tonnes	8,700	70.8	64.8

(1) Three-class layout.

**A380.** The double-deck A380 is the world's largest commercial aircraft flying today. Its cross-section provides flexible and innovative cabin space, tailored to the needs of each airline. The aircraft is capable of carrying over 500 passengers in a comfortable four-class configuration over a range of 8,000nm / 14,800km.

The final five deliveries of the A380 took place during 2021 but the aircraft is likely to remain in service with its customer airlines well into the next decade.

#### A380 TECHNICAL FEATURES

Model	Entry-into-service	Typical seating <sup>(1)</sup>	Maximum range (km)	Length (metres)	Wingspan (metres)
A380-800	2007	400 to 550	14,800	72.7	79.8

(1) Four-class layout.

#### **Customer Services**

Through its Customer Services activities, Airbus aims to ensure safe, efficient and sustainable aircraft operations thanks to a wide range of customer centric and value-added services.

In 2022, the worldwide economy and air travel industry showed regional recovery disparities with North and Latin America, Europe, Africa and the Middle East leading the number of flight cycles and Asia and China still at lower levels than 2019. 2022 closed with an average of 86% flight cycles compared to 2019.

Together with the growing aircraft operators' appetite for solutions to further optimise, digitalise and decarbonise their operations, Airbus aftermarket saw an improvement in the demand for existing and new products and services.

Here are some examples:

- recovering number of Airbus Flight Hour Services (FHS) and cabin upgrades deals;
- Skywise Digital Alliance materialising the first products via Skywise Predictive Maintenance;
- Airbus Beluga Transport new company was created and the first successful missions for non Airbus commercial internal needs performed;
- Satair's acquisition of VAS for the extension of the multi-fleet Used Serviceable Material (USM) product portfolio;
- Airbus Lifecycle Center development in China with the ground breaking ceremony in July and the start of the site construction with a planned entry into service in 2023.

In 2023, the priority of Customer Services will be to keep accompanying and supporting its customers in the safe and efficient return back to service and ramp-up of their activities. To do so, a range of solutions are available to help reduce customers' operating costs, increase aircraft availability, and enhance the quality of their operations and passenger experience.

With a worldwide network of 6,500 employees (including subsidiaries) made up of hundreds of technical specialists who provide Airbus' customers with advice and assistance 24 hours a day, seven days a week; 250 field service representatives positioned in over 100 cities worldwide for on-site assistance to our operators and system of empowered local teams in Asia, Africa, China the Middle East and the US; Airbus targets to remain at the forefront of the industry.

To succeed in this context, Customer Services will continue working on the transformation plan started before the crisis based on three pillars (customer value, customer experience and sustainability) through optimisation and simplification of our products and further industrialisation of activities to decrease costs and increase efficiency; becoming a relevant contributor to the financial success of Airbus.

#### Aircraft Leasing Trading and Financing

Airbus favours cash sales, and does not envisage customer financing as an area of business development. However, Airbus recognises the commercial need for manufacturers to assist customers in arranging financing of new aircraft purchases, and in certain cases to also participate in the financing, particularly during a time of crisis.

Extension of credit or assumption of exposure is subject to corporate oversight and monitoring, and follows strict standards of discipline and caution. Airbus' dedicated customer finance

team has accumulated decades of expertise in aircraft finance. When Airbus finances a customer, the financed aircraft generally serves as collateral, with the engine manufacturer participating in the financing. These elements assist in reducing the risk borne by Airbus. The difference between the gross exposure resulting from the financing and the collateral value is fully provisioned for (for further information, please refer to the "Notes to the IFRS Consolidated Financial Statements – Note 28: Sales Financing Transactions"). Airbus' customer financing transactions are designed to facilitate subsequent sell-down of the exposure to the financial markets, third-party lenders or lessors.

In 2022, Airbus continued to benefit from market appetite for both aircraft financing and sale and leaseback lessor opportunities, supported by a sustained level of liquidity available in the market. Airbus customer financing exposure remained limited, as it has done throughout the COVID-19 pandemic, and has actually decreased compared to 2019. Airbus will continue to provide direct aircraft financing support as it deems necessary. Management believes, based on its experience, that the level of provisioning protecting Airbus from default costs is adequate and consistent with standards and practice in the aircraft financing industry. See "– Risk Factors – Financial Market Risks – Sales Financing Arrangements".

Trading activity has not changed substantively and it continues to consist mainly in (i) supporting new aircraft sales campaigns through the trading (cradle to grave) and the placement of all types of used aircraft (for cash or lease), (ii) assisting Airbus entities/internal departments in finding/placing aircraft assets on the market (iii) managing and assisting in the remarketing of inventory aircraft and (iv) acting as remarketing agent for an airline/financier to remarket its aircraft. Trading activity also involves the sell down of leases, loans (secured and unsecured) and design of structured lease solutions with customers' credits.

#### Operations

#### Industrial Organisation

Airbus' industrial organisation reflects the end-to-end industrial flow in single aisle and wide-body value streams respectively. Production flows from the supply chain, the newly set up Aerostructures companies in 2022, through constituent and major component (wing, forward and aft fuselage, and nose and centre fuselage) assembly through to final assembly in Toulouse, Hamburg, Tianjin and Mobile. Aircraft are then handed over to programme management for delivery to customers. The industrial flow is secured by Quality and enabled by Procurement as well as four transverse functions responsible to provide the skills, standards and services necessary for (1) smooth industrial planning, logistics and transport, (2) integrated manufacturing engineering, (3) eradication and prevention of non-quality, and (4) highest operational excellence and sound performance management.

The Procurement organisation is responsible for both the contractual and operational relationship with the supplier base. Its aim is to ensure that purchased raw materials, parts and services are delivered at the most competitive conditions, on time, cost and quality. A dedicated Procurement Operations team manages the delivery stream from the supply chain in accordance with the agreed conditions to enable the production flow.

The Quality First initiative launched in the second half of 2019 in Hamburg, with a strong focus on standards and quality gate adherence, was further deployed in 2020 leading to improved quality gate performance along both value streams. The Quality function ensured the granting in 2022 of all necessary EASA certification, POA, DOA, MOA and EN9100 accreditations through compliance to our internal standards and processes and associated audits.

This way of working along end-to-end value streams promotes a strong sense of collaboration in the service of customers, as well as reactivity and agility with the highest safety and quality standards.

In 2022 Airbus served 84 customers with 661 deliveries, an increase of eight percent compared to 2021. The delivery result was less than targeted, due to the complexity of the challenging operating environment including a complex supply chain situation and geopolitical challenges. Airbus continues to ramp-up to deliver its backlog.

As part of that ramp up, Airbus is now enabling a bigger share of A321 delivery capabilities with all of its assembly sites now being A321 capable.

2022 delivery performance and rate evolution:

- A220 family: 53 A220 delivered. We continue to ramp-up and are still on track for rate 14 that we envisage by the middle of the decade;
- A320 family: 516 deliveries achieved. Airbus is progressing towards a monthly production rate of 65 aircraft by the end of 2024 and 75 in 2026;
- A330: 32 deliveries achieved. The A330 monthly production rate increased to around three aircraft as planned and Airbus now targets to reach rate 4 in 2024;
- A350: 60 deliveries achieved. Following a feasibility study with the supply chain, Airbus is now targeting a monthly production rate of 9 A350s at the end of 2025.

#### **Technology & Engineering**

Headed by the Chief Technical Officer, Airbus Technology & Engineering is a global organisation leading and managing Airbus product certification and continued airworthiness, as well as supporting in-series production and in-service modifications, non-conformities and continuous improvements.

The Technology & Engineering organisation has the two-fold mission to:

- develop and deliver new aircraft architecture and design regarding safety, manufacturability, operability, maintainability, eco-efficiency and environmental compliance;
- ensure the competitiveness of Airbus' product and service portfolio in the medium- and long-term, and drive a companywide synergetic approach to technologies, leveraging on Airbus' unique history, DNA and product culture to shape the future of aerospace.

The team operates transnationally, with employees located in France, Germany, the UK, Spain, the US, Canada, India, China and Singapore.

The organisation has a strong delivery focus in support of today's programmes as well as future developments and it is structured as follows. The Centers of Competences (CoC) provide skilled resources to work on tasks, develop methods and tools, and generate solutions on topics related to airframe, aircraft systems,

flight physics, propulsion, cabin and cargo. The architect and integration centre ensures, together with a team of senior aircraft architects and the programme chief engineers, that a consistent and multi-disciplinary approach is applied during aircraft development. The strategy and transversal integration centre ensures consistency between engineering and corporate strategy, acts as the referent for configuration management, process, methods and tools for engineering, and drives the forward looking transformation of the function.

The R&T Programme department applies a lean projectbased approach, tracked and managed using earned value management, technology readiness levels and figures of merit. Technological collaboration with external research communities and partners is encouraged and coordinated through the department with technical and scientific experts. The Company-wide integration of R&T technology and alignment with institutional research partners is achieved through crossportfolio technology planning and roadmapping, giving an exhaustive view of technology targets and investments. In addition, Company-wide engagement for joint funding with public agencies is achieved through a common R&T Funding contract management.

### Airbus Canada, Regional Aircraft, Aerostructures, Seats, Aircraft Conversion

#### Airbus Canada Limited Partnership

Airbus Canada Limited Partnership ("**Airbus Canada**") has been established on 1 July 2018 following the transaction between Airbus, Bombardier and Investment Quebec. In February 2020, Bombardier exited the partnership. At the end of 2022, the Airbus Canada shareholding structure was 75% Airbus and 25% Investment in Quebec.

Airbus Canada has developed a family of all-new design efficient aircraft with two products: the A220-100 and the A220-300. The A220-100 is a solution for opening new routes with urban and challenging operations. The A220-100 has typical seating between 100 and 120 passengers and a range of approximately 6,670km. The A220-300 is well suited to be one of the best network feeders. The A220-300 has typical seating between 120 and 150 passengers and a range of approximately 6,300km. Both aircraft deliver 25% lower fuel burn per seat than previous generation aircraft, half the noise footprint, and decreased emissions. In addition to the airliner versions, in 2020 Airbus Canada launched the ACJ TwoTwenty, creating a new business jet market segment by offering an intercontinental capability of over 12 hours flight duration with unmatched personal space and comfort.

In 2022, Airbus Canada has delivered 53 aircraft (compared to 50 aircraft in 2021) and has a backlog of 527 aircraft as of December 2022. Through the end of December 2022, 246 A220 have been delivered.

*Industrial Footprint.* A220 has two final assembly lines, one in Mirabel and one in Mobile. In 2022, the Mirabel A220 site was expanded with the addition of a sub-assembly area, known as a pre-final assembly line (pre-FAL).

#### ATR

ATR (Avions de Transport Régional) is a world leader in the market for regional aircraft up to 90 seats. Its aircraft has over 200 operators in more than 100 countries. ATR is an equal partnership between Airbus and Leonardo, with Airbus' 50% share managed by Airbus ATR organisation. Headquartered in Toulouse, ATR employs about 1,210 people. Since the start of the programme in 1981, ATR has registered net orders for 1,784 aircraft (516 ATR 42s and 1,268 ATR 72s).

In 2022, following the impact of the coronavirus crisis on ATR customers' markets, ATR delivered 25 new aircraft (compared to 31 in 2021) and recorded net firm orders for 13 new aircraft (compared to 22 in 2021). As of 31 December 2022, ATR had a backlog of 138 aircraft (compared to 167 in 2021).

By the end of 2022, ATR has delivered 1,646 aircraft.

#### **Products and Services**

**ATR 42 and ATR 72.** ATR has developed a family of highwing, twin turboprop aircraft in the 30- to 78-seat market which comprises the ATR 42 and ATR 72, designed for optimal efficiency, operational flexibility and comfort. Like Airbus, the ATR range is based on the family concept, which provides for savings in training, maintenance operations, spare parts supply and cross-crew qualification. The ATR 72-600 is the lowest seat per mile cost aircraft on the 70 seat segment.

In 2020, the ATR72 freighter was developed, since then ATR achieved the delivery of 11 ATR 72-600F to FedEx Express (one in 2020, five in 2021 and five in 2022).

Finally, the Company's aircraft family is being extended with the development of the 42-600S. With the "S" representing Short Take-Off and Landing (STOL), this new version of the ATR 42-600 offers take-off and landing capabilities on runways as short as 800m with 40 passengers on board in standard flight conditions.

*Customer service*. ATR has established a worldwide customer support organisation committed to supporting aircraft over their service life. Service and training centres and spare parts warehouses are located in Toulouse, Paris, Miami, Singapore, Bangalore, Auckland, Sao Paulo and Johannesburg. ATR worldwide presence also includes representative offices in Beijing and Tokyo.

ATR Asset Management addresses the market for second-hand aircraft by assisting in the placement and financing of used and end-of-lease aircraft.

#### Production

The ATR fuselage is produced in Naples, Italy, and ATR wings are manufactured in Merignac near Bordeaux, France. Final assembly takes place in Saint Martin near Toulouse on the Airbus commercial aircraft production site. Flight-testing, certification and deliveries also occur in Toulouse. ATR outsources certain areas of responsibility to Airbus, such as wing design and manufacturing, flight-testing and information technology.

#### Airbus Atlantic

As of 1 January 2022, Airbus Atlantic is a wholly-owned subsidiary of Airbus, gathering resources and means of Airbus Nantes and Montoir-de-Bretagne plants, and STELIA Aerospace sites worldwide.

Counting more than 13,000 employees in five countries and three continents, including 10,000 employees in France and 3,000 worldwide (Canada, Tunisia, Morocco and Portugal), Airbus Atlantic is the new world  $n^{\circ}2$  player in aerostructures market,  $n^{\circ}1$  in pilot seats and ranks in the top 3 for premium passenger seat marketed under the STELIA Aerospace brand.

Positioned at the heart of Airbus industrial system, Airbus Atlantic aims at delivering state-of-the-art quality and operational excellence to Airbus and to aircraft manufacturers such as Dassault Aviation, Bombardier and ATR, as well as to worldwide airlines with its premium passenger seat range.

Airbus Atlantic is an essential part of Airbus's value chain and plays a key-role in the whole aerostructures' supply-chain with more than 500 suppliers on flying products and more than 2,000 on general procurement products.

Relying on its aerostructure, cabin interior and pilot seat divisions:

- Airbus Atlantic has a wide range of metallic and composite aerostructure capabilities, from Build-to-Print to Design & Build solutions;
- Airbus Atlantic is one of the few companies in the world able to deliver complete and fully equipped and tested aircraft sections ("Plug & Fly"), integrating hydraulic and electric systems;
- Airbus Atlantic designs and manufactures luxury First Class and Business Seats for more than 50 airlines in the world including Lufthansa, Singapore Airlines, China Airlines, Air France or Etihad Airways;
- Airbus Atlantic provides pilot seats, and offers support from design to production, including after-sales service;
- Airbus Atlantic's mission is to drive competitiveness with the flexibility, speed, simplicity and agility of an aerostructure Tier-1.

The creation of Airbus Atlantic is a strategic project for Airbus, contributing to its purpose to pioneer sustainable aerospace for a safe and united world.

# Airbus Aerostructures and Premium Aerotec Industry

The two Aerostructures Assembly companies Airbus Aerostructures and Airbus Atlantic are created inside the Airbus industrial system. The Airbus Aerostructures organisation is leveraging the Company's competencies globally, keeping strategic flexibility for resource allocation, building an international company culture. The organisation of Airbus Aerostructures serves the Company's strategy, as set out by the Executive Committee and agreed with its shareholders.

Remaining detailed parts activities are concentrated under Premium AEROTEC Industry inside Premium Aerotec GmbH which became the body for the new holding structure in Germany with two companies, Airbus Operations GmbH and Airbus Aerostructures GmbH. Premium AEROTEC GmbH is planned to be renamed Airbus GmbH in the first half of 2023. There will be a review with regards to the possible legal integration of Premium AEROTEC Industry into Airbus Aerostructures in 2025.

Airbus Aerostructures is a 100 percent owned Airbus subsidiary. Formal governance bodies and regular management meetings between both ensures business coordination. The company is an integrator for the commercial aircraft parts management. Airbus Aerostructures stands for highly efficient and sustainable aircraft production. With around 10,000 employees, Airbus Aerostructures combines technology and innovation leadership to pioneering efficient and sustainable aircraft production and to make zero-emission flight a reality. Airbus Aerostructures includes four production sites in Germany: the headquarters in Hamburg with three other plants in Nordenham, Bremen and Stade where work goes on today on the aerostructures of tomorrow's aircraft.

Premium AEROTEC Industry delivers commercial and military aircraft structures and detail parts and is a partner in the major European international aerospace programmes. Premium AEROTEC Industry counts about 4,000 employees at various sites in Germany and Romania. Premium AEROTEC Industry is represented by its products in all Airbus commercial aircraft programmes. The current military programmes include the Eurofighter "Typhoon" and the military transport aircraft A400M. Premium AEROTEC Industry plays a significant role within new concepts regarding metallic and composite aerostructure activities or 3D-printing of aircraft components made of titanium or aluminium.

#### Elbe Flugzeugwerke GmbH – EFW

EFW combines various aviation and technology activities under a single roof: development and manufacturing of flat fibre-reinforced composite components for structures and interiors, the conversion of passenger aircraft into freighter configuration, maintenance and repair of Airbus commercial aircraft as well as engineering services in the context of certification and approval.

On 17 June 2015, Airbus signed an agreement with Singaporebased ST Aerospace Ltd. (STA) to offer passenger-to-freighter (P2F) conversion solutions for its A320 and A321 aircraft. STA

# 1.1.3 Helicopters

Airbus Helicopters is a global leader in the civil and military rotorcraft market, offering one of the most complete and modern range of helicopters and related services. This product range currently includes intermediate single-engine, light twin-engine, medium and medium-heavy rotorcraft, which are adaptable to all kinds of mission types based on customer needs. See "– 1.1.1 Overview" for an introduction to Airbus Helicopters.

#### Ambition & Strategy

Airbus Helicopters continues to execute its ambition to lead helicopters and pioneer new VTOLs for a sustainable future.

The strategic priorities of Airbus Helicopters are:

 – Customer Loyalty: Airbus Helicopters continues to deliver the best-in-class products and services to grow in the value chain of its customers, continuously improve customer satisfaction acquired an additional 20% of the shares of EFW, Dresden (Germany) by way of a contribution in kind and a capital increase to EFW. The transaction closed on 4 January 2016. Consequently, 45% of the shares of EFW were retained and Airbus effectively lost its control over EFW (previously reported in Airbus).

EFW has been the excellence center for Airbus conversions for more than 25 years and re-delivered 200 converted aircraft of the first Airbus conversion programme (A300/A310) to over 40 customers worldwide, thereof the largest Express carriers in North America and Europe but also renowned General Freight and Combination Carriers.

Based on the latest freighter conversion programmes, the A330P2F, A321P2F and A320P2F, EFW is driving the development of the Airbus freighter family.

By the end of 2022, in total 22 A330P2F have been re-delivered, after a modest start of this programme, the customer demand for conversions of this wide body aircraft increased remarkably during 2021 and over the past year, and has been superseding by end of 2022 the conversion requests concerning the latest single aisle programme of A321P2F & A320P2F which was entering the market back in 2020.

After achieving the STC for the A321P2F in February 2020, the FAA certification in July 2020, the world's first A321P2F aircraft has been delivered in September 2020 to launch customer Vallair entering into service in October of that year and is since than operated by Qantas for Australia Post.

In 2022, nine further A321P2F and the first A320P2F have been re-delivered.

By the end of 2022 EFW had secured well above 90 A321P2F and above 100 A330P2F orders.

EFW is increasing the conversion capacity such that it is possible to induct over 60 aircraft (approximately 30 A330s and A321s) for conversions per year for the Airbus P2F programmes by 2024 meaning to treble capacity compared to 2021.

and speed up digital and technological transformation of service offering;

- Innovation & Sustainability: Airbus Helicopters continues to build a sustainable innovative eco-system, mature technobricks for multiple platforms, develop collaborative innovations for eVTOL and deploy demonstrators and disruptive concepts;
- Defence & Security: Airbus Helicopters continues to act as a global defence & security leader through a robust military strategy product policy, as a preferred partner to home countries, reinforcing military programmes' attractiveness to address new markets and seizing sales campaigns opportunities to continuously grow its military market share.

#### Transformation

The Company remains focused on aviation safety, quality and also on performance with lead time reduction to continuously improve customer satisfaction.

Airbus Helicopters continues to refine and execute its transformation plan in order to be sustainably performant and agile to maintain its competitiveness in the face of market evolutions, inflation and retain its ability to invest in the future.

Airbus Helicopters continues to deploy data governance and accelerate its digital transformation based on standard capabilities to deliver digital continuity for integrated data-driven processes.

#### **Commitment to Innovation**

In 2022, Airbus continued to invest in product development for both the civil and military markets. The H160 entered into service in Japan, Brazil, and in France and with orders from all major mission segments, including the French version of the H160M, the helicopter's complete portfolio of mission capabilities are currently in development. On the military side, the Company has focused on the development of the H175M and expanding the mission capabilities of the H145M, notably in the field of mannedunmanned teaming (MUM-T). This technology allows unmanned platforms to be operated from a piloted helicopter. Airbus has developed a solution for this task and has demonstrated its capabilities with unmanned rotor and fixed wing vehicles of different shapes, sizes, and from different manufacturers. Important goals in the last two years were to reduce the crew's workload (focus on keeping the "original" crew-concept with two members) and assure that the communication with different kinds of datalinks between the helicopter and the UAV can be realised. The technology has reached a level of maturity where it can be offered to military and parapublic customers.

Another major development launch for Airbus Helicopters came with the Tiger MkIII contract signed by France and Spain. The new standard for the attack helicopter will allow the helicopter to be upgraded in order to be connected to the digital battlefield, enabling it to perform manned-unmanned teaming as well as share tactical information in real time. It will also provide an unrivalled range of weapons (turret gun, laser-guided rockets and missiles) and renewed detection and targeting capabilities. The integration of state-of-the art avionics, which will also equip the H160M, will reduce the crew's workload and enable them to be fully focused on mission execution.

In June 2022, Airbus Helicopters was named coordinator of the "EU Next Generation Rotorcraft Technologies Project" (ENGRT) funded by the European Defense Fund (European Defence Fund 2021 Calls for Proposals). ENGRT will pave the way for the next generation of military rotorcraft in Europe. ENGRT is a Research and Technology project, the first phase will focus on the concept of operations with battlefield simulations. Concept studies and pre-design of alternative rotorcraft platforms will also be performed. The contract was officially signed in December 2022 and work kicked off right away. Seven nations are directly involved in the project: France, Germany, Spain, Italy, Greece, Finland and the Netherlands. Other nations are indirectly involved through a participation of their industry: Sweden, Romania and Norway.

Airbus also furthered the development of its own unmanned aerial system (UAS), the VSR700, which began trialling autonomous take-off and landing capabilities at sea. Trials were conducted

using an optionally piloted vehicle (OPV) based on a modified Guimbal Cabri G2 equipped with the autonomous take-off and landing (ATOL) system developed for the VSR700. At the end of the year, the UAS began flight testing over sea, a key step in preparing its upcoming demonstration onboard a French Navy frigate.

Airbus Helicopters continued to make inroads on its decarbonisation roadmap which is based on a threefold approach using SAF, hybridisation, and electrification.

The Company continued to lead a SAF user group for its helicopter operators and industry partners as well as using SAF for its own training and flight tests in France and Germany. It performed the first flight of a helicopter, an H225, powered solely by SAF on both engines in the first half of the year.

At the Airbus Summit, Airbus presented a new demonstrator, the DisruptiveLab, aimed at testing technologies that could reduce  $CO_2$  emissions by as much as 50%. Joining the FlightLab and Racer which performed its power on at the end of the year, the trifecta of demonstrators illustrate Airbus' R&T strategy to take technologies to a higher technology readiness level in order to optimise subsequent development cycles.

The DisruptiveLab will evaluate a new aerodynamic architecture intended to reduce fuel consumption, as well as pursuing the implementation of hybridisation with a fully parallel hybrid propulsion system that enables the battery to be recharged in-flight. The new architecture of the DisruptiveLab features an aerodynamic aluminium and composite fuselage, specifically designed to reduce drag and thus reduce fuel consumption. The blades are integrated into the rotor in a way that allows for a more compact rotor head which reduces drag and therefore improves energy efficiency while lowering the perceived noise level. Its lighter rear fuselage incorporates a streamlined Fenestron tail rotor that also contributes to improved performance.

The DisruptiveLab demonstrator is part of the French Council for Civil Aviation Research Conseil (CORAC)'s roadmap and has been partly financed by the French Civil Aviation Authority ("**DGAC**") in the frame of the French Stimulus plan, which is part of the European Plan, Next Generation EU, and the France 2030 plan.

In 2022, the Company also made significant progress on the development of its fully electric vertical take-off and landing prototype, CityAirbus NextGen. Airbus selected all of its partners for the structural features of the aircraft, joining forces with Spirit Aerosystems to produce CityAirbus NextGen's wings, MagicAll to provide its electrical power distribution units, as well as KLK Motorsport and Gerg GmbH, who will supply the prototype's rear structure. This secures all necessary partners for the prototype. The Company is now preparing the next phase of CityAirbus NextGen's, which will make full use of its brand new advanced air mobility (AAM) dedicated test centre, currently in construction at the site in Donauwoerth.

Beyond the vehicle, Airbus set up the first ever working ecosystem of its kind in Germany, with the Air Mobility Initiative, that gathers more than 30 industrial and institutional partners to look at advanced air mobility through the aircraft, airspace management and infrastructure lenses. By ramping up efforts to create comprehensive ecosystems to support air mobility services, Airbus is making sure that the first feeder cases that are foreseen with CityAirbus NextGen are tailored to meet communities' needs, from essential missions in the medical 01

services sector, to passenger transport shuttles to ecotourism activities. Last year, this expertise was extended to a global level, by partnering with major aircraft and helicopter operators such as Ecocopter, ITA Airways and Hiratagakuen, across Latin America, Asia Pacific and Europe.

#### Focusing on Customers

Airbus Helicopters' top priority from a customer support and service perspective is to ensure its work results in the best customer experience possible, including fleet availability. The addition of ZF Luftfahrttechnik to Airbus Helicopters' portfolio at the end of 2022 is a prime example of how the Company is broadening its range of MRO capabilities, securing additional competences in the area of dynamic systems notably for the H135, H145, and Tiger programmes, and strengthening its service offering for customers including key partners like the German Bundeswehr.

2022 saw the Division continue its work on customer centric solutions that cater to individual customers' needs by launching a new HCare offer designed to provide customers with the best combination of services according to their profile and fleet make-up.

Simplified to just three flexible solutions, HCare is now composed of HCare Initial, HCare In-service, or a combination of the two, HCare Lifetime. For each, customers can opt for one out of three levels of material management performance. Still available for specific fleets will be the HCare First package for Airbus Corporate Helicopters (ACH) aircraft and HCare Classics for the out-of-production legacy fleet (H120, Dauphin, Puma and Gazelle).

HCare Initial is tailored for customers starting operations with a new Airbus helicopter or taking delivery of a new aircraft type in their fleet. It provides the best set of services for a successful entry into service. HCare In-service is for customers already operating an Airbus helicopter type. Matching services to operators' needs, it optimises the aircraft's maintenance, health and usage, and longevity. HCare Lifetime is for operators opting for an endto-end package and long-term collaboration with Airbus, from entry into service up to the aircraft's end of life. This global support contract aims to maximise the aircraft's performance and sustained value over time, while enhancing safety and providing successive, sustained support. Customers receive daily care and accompaniment at all steps of their operations.

For the material management portion of each contract, customers select the commitment level. Guaranteed repair secures R&O Turn-Around-Times by contract to improve maintenance planning with flexible payment conditions. Bythe-hour offers a smooth distribution of expenses and budget anticipation. By-event requires payment at the time of the repair or the overhaul. Part availability commits Airbus Helicopters on parts delivery lead times while giving the operator a precise view of the necessary maintenance budget; for current customers, it resembles the by-the-hour contracts many are familiar with covering scheduled and unscheduled maintenance events. The part availability solution is built upon fixed hourly rate payments to make maintenance expenses predictable. Fleet availability, the third level of commitment, augments part availability with maintenance delegated to Airbus for optimal aircraft availability, based on fixed hourly and monthly rates.

Global support contracts met with continued success in 2022 both on the civil and military markets. On the military side, Airbus signed a Contractor Logistics Support (CLS) contract, the largest helicopter performance-based support contract ever managed by Airbus, with the US Army to provide spare parts, material, and engineering support for the Army's entire UH-72A and UH-72B Lakota fleet of 482 utility and training helicopters. The Company, as part of NHIndustries, also signed an innovative NH90 Operational Support (NOS) contract, which will be performance based, and will see both France and Germany delegating a major part of their logistics and maintenance activity to NHIndustries, enabling them to focus on their operations.

On the civil side, highlights include The Helicopter Company signing for an HCare In-Service contract to cover their fleet of 20 five-bladed H145 helicopters as well as an additional In-Service contract for their six ACH160s.

#### **Aviation Safety**

Airbus Helicopters' chief priority is to enhance aviation safety for the thousands of men and women around the world who are transported in its aircraft every day. Airbus Helicopters' ambition is to further reduce the accident rate by of the Airbus helicopter fleet in service. Airbus Helicopters also aims to be a leader in aviation safety.

In order to achieve these goals, Airbus Helicopters strives to:

- define and develop new safety measures and initiatives to support the operations of its customers;
- continue to mature the company-wide global aviation Safety Management System (SMS).

This commitment to aviation safety is also reflected across all the internal activities related to the lifecycle of a helicopter, with a focus on meeting industry quality and safety standards, and going beyond when applicable. All this is based on continuously enhancing the strong safety culture in the Company.

#### **Market Drivers**

According to market forecasts produced by Airbus Helicopters, around 20,000 civil helicopters and 14,000 military helicopters are expected to be built globally over the next 20 years.

The helicopter market started to recover in 2021 but 2022 brought a year of multiple disruptions, including high inflation and the appreciation of the US dollar, and the war in Ukraine impacted the availability of goods, materials and energy supplies.

Due to its existing mission segment diversity, the helicopter market (both platforms and services activities) is expected to be resilient through the coming decade, but is expected to remain challenging due to persistent economic uncertainties lengthening the sales cycle in particular in parapublic and military (budget allocation postponement or reduction) and delayed growth of emerging markets (especially in Asia).

Helicopters sold in the civil and parapublic sector, where Airbus Helicopters is a leader, provide transport for private owners and corporate executives, offshore oil operations, diverse commercial applications and state agencies, including coast guard, police, medical and fire-fighting services. The civil and parapublic market has seen a good recovery from the COVID-19 pandemic reaching almost at pre-pandemic levels, even though it has not yet completely recovered (584 units and €2.6 billion in

bookings). The market is driven by a private and business aviation ("PBA") increase and a stable Aerial work mission segment. The Energy segment is also showing the first signs of rebound.

Airbus Helicopters expects the civil and parapublic market to remain challenging in the short-term but believes that the demand over the next 20 years will be driven by large replacement needs from advanced economies and by growth from emerging countries (especially in Asia still largely under equipped).

Airbus Helicopters' preliminary market data indicates that in 2022, worldwide deliveries of civil and parapublic turbine helicopters of five seats and above stood at 482 units (486 in 2021).

Demand for military helicopters and related services is mainly driven by budgetary and strategic considerations, and the need to replace ageing fleets. Airbus Helicopters believes that the advanced age of current fleets, the emergence of a new generation of helicopters equipped with integrated systems and the ongoing introduction of combat helicopters into many national armed forces will contribute to increased military helicopter procurement in the medium term. Nevertheless, demand from the military sector has historically been subject to large yearto-year variations due to evolving strategic considerations, and may be limited, due to budgetary constraints on public spending in some regions like Western Europe and Middle East, while other regions like Asia Pacific or Eastern Europe are expected to continue to grow. The military market has shown a rebound in units in 2022, but the increased economic difficulties, the saturation of the Western countries markets, as well as priorities given to operational needs (e.g., spare parts, availability improvement), have resulted again in a low military market in 2022. With 498 units booked (€7.9 billion), the military market continues to experience lower bookings than before the COVID-19 pandemic. According to Airbus Helicopters' market data, worldwide deliveries of military turbine helicopters has reached 492 units in 2022.

#### Competition

Airbus Helicopters' primary competitors in the civil and parapublic sector are Leonardo and Bell.

The civil and parapublic sector has seen more local competitors in recent years (China, India, Japan, South Korea and Turkey). Airbus Helicopters has maintained its leading market share in a less dynamic market, with 55% in units booked in 2022, followed by Bell and Leonardo with respectively 16% and 12%.

Airbus Helicopters' main competitors in the military sector remain Sikorsky, Boeing and (now to a lesser extent) Russian Helicopters, due to large captive markets and strong political support for export, and also Leonardo, especially in terms of value.

The military sector is highly competitive and is characterised by major restrictions on foreign manufacturers' access to the domestic defence bidding process (*i.e.* US, China and Russia). Airbus Helicopters' performance on the Military market was boosted by the Tiger MkIII upgrade bookings in France and Spain reaching a 18% booking share in units. The Division will continue to focus on large military campaigns in 2023.

#### Customers

More than 3,100 operators currently fly Airbus Helicopters' rotorcraft in over 150 countries. Airbus Helicopters' principal military clients are Ministries of Defence ("**MoDs**") in Europe, Asia, the US and Latin America. In the civil and parapublic sector, Airbus Helicopters has a leading market share in Europe, the Americas and Asia-Pacific.

With 52% of the worldwide market share-based on deliveries in 2022, the versatility and reliability of Airbus Helicopters products have made them the preferred choice of the most prominent civil and parapublic customers (turbine helicopters of five seats and above).

#### **Products and Services**

Airbus Helicopters offers a complete range of helicopters that covers nearly the entire civil and military market spectrum, which it continuously improves with leading-edge technologies. This product range includes single-engine, light twin-engine, medium and medium-heavy helicopters, and is based on a series of new-generation platforms designed to be adaptable to both military and civil applications. In addition, products share multiple technical features as part of a family concept approach.

The following table sets forth Airbus Helicopters' existing product line, consisting of optimised products for different mission types:

Helicopter Type	Primary Missions
Single Engine ("Écureuil" family)	
H125 "Écureuil" / H125M "Fennec"	Public Services <sup>(1)</sup> , Military Utility & Armed Reconnaissance, Private & Business Aviation, Commercial Pax Transport & Aerial Work
H130	Commercial Pax Transport & Multipurpose, Emergency Medical, Tourism, Private & Business Aviation
Light Twin Engine	
H135 / H135M	Private & Business Aviation, Military Utility & Armed Reconnaissance, Emergency Medical, Public Services <sup>(1)</sup>
H145 / LUH (UH-72) / H145M	Private & Business Aviation, Military Utility, Emergency Medical, Public Services
Medium and Super Medium	
H160 / H160M	Oil & Gas, Public Services <sup>(1)</sup> , Private & Business Aviation, Emergency Medical, Military Utility & Transport, Special Operations, Naval
H175 / H175M	Oil & Gas, SAR, Public Services <sup>(1)</sup> , Private & Business Aviation, Emergency Medical, Military Utility & Transport, Special Operations
Heavy	
H215 "Super Puma" / H215M "Cougar"	Civil Utility <sup>(2)</sup> , Military Transport / SAR, Oil & Gas
H225 / H225M	SAR, Combat-SAR, Military Transport, Oil & Gas, Private & Business Aviation, Public Services
NH90 (TTH / NFH)	SAR, Military Transport, Naval
Attack	
Tiger	Combat, Armed Reconnaissance / Escort

Public Services includes homeland security, law enforcement, fire-fighting, border patrol, coast guard and public agency emergency medical services.
 (2) Civil Utility includes different kinds of commercial activities such as aerial works, electrical new gathering (ENG), passenger and cargo transport.

#### **Civil Range**

Airbus Helicopters' civil range includes intermediate singleengine, light twin-engine, medium and medium-heavy helicopters, which are adaptable to all mission types based on customer needs. To maintain and strengthen its competitive edge in the civil sector, Airbus Helicopters invests in R&D investments, notably:

- certification of the H160 by EASA in July 2020;
- improvement of the existing range (*i.e.* H145 certified by EASA and FAA in 2020 or the increased H125 performance certified in 2021 by EASA and FAA) in the field of performances and safety in order to meet customer's requirements;
- preparing the future H generation with major upgrades and new products pursuing a fast-paced product range renewal.

#### **Military Range**

Airbus Helicopters' military range comprises platforms derived from its commercial range (such as the H145M and H225M respectively derived from the H145 and H225) as well as purely military platforms developed for armed forces (the NH90 and the Tiger).

Designed for modern multi-mission capabilities and cost effectiveness throughout its lifecycle, the NH90 has been developed as a multi-role helicopter for both tactical transport (TTH) and naval (NFH) applications. The programme, mainly financed by the governments of France, Germany, Italy and the Netherlands, has been jointly developed by Airbus Helicopters, Leonardo of Italy and Fokker Services of the Netherlands as joint partners in NATO Helicopter Industries (NHI) in direct proportion to their countries' expressed procurement commitments. Airbus Helicopters' share of NHI is 62.5%. There were 28 NH90 deliveries in 2022, for a cumulative total of 496 deliveries as of the end of 2022. The NH90 fleet has accumulated ~370,000 flight hours.

On the Combat segment the Mark3 upgrade of the Tiger helicopter will introduce state of the art mission systems, including manned-unmanned teaming, new avionics and next generation of weapons (anti tank / air to ground missile, laser guided rockets) in order to address future requirements of the French and Spanish armies. A cumulative total of 185 Tigers have been delivered by year-end. The Tiger fleet has accumulated more than ~170,000 flight hours.

Airbus is also a major contractor to the US Army, having been chosen to supply the service's UH-72A & UH-72B Lakota helicopter. 13 UH-72B were delivered in 2022, for a cumulative

total of 497 (479 UH-72A & 18 UH-72B) deliveries to the US Department of Defense for operation by US Army and Army National Guard units, the Navy and foreign military sales buyers.

#### **Customer Services**

With more than 3,100 operators in over 150 countries, Airbus Helicopters has a large fleet of more than 12,000 inservice rotorcraft to support. As a result, customer service activities to support this large fleet generated 45% of Airbus Helicopters' revenues for 2022.

Airbus Helicopters' customer service activities consist primarily of maintenance, repairs, spare parts supply, training and technical support. In order to provide efficient worldwide service, Airbus Helicopters has established an international network of subsidiaries, authorised distributors and service centres.

#### **Operations Strategy**

The roll-out of the new industrial model for Operations based on site specialisation, the introduction of an improved industrial architecture and the progressive deployment of flexible lines is almost complete.

The last internal transfer of activity in the context of the site specialisation is ongoing. By concentrating the production sites in specific helicopter sections or technologies, the competitiveness of our operations will be boosted and the overall performance significantly increased, while improving the factories' resilience to market fluctuations through the contribution of each site to the entire product range.

Alongside the site specialisation, the introduction of an improved industrial architecture is deployed, with major subassemblies produced, assembled and tested in parallel, thus shortening the industrial cycle. The reduction of the lead-time, in particular in the final assembly lines, will decrease the inventories and shorten the delivery time to our customers. Also, the ability to adapt quickly to market evolutions is key. The flexibility of the production lines to assemble different products is being developed to adjust the industrial system in a rapid manner to changing market requirements.

A further key element of the Operations strategy is the enhancement of the logistic set-up supporting the new industrial model. 2023 will be marked by the entry into service of the "one log" hub in Albacete, Spain. The hub will enable the rationalisation of the logistic flows, moving from a "point to point" concept with spread flows, to a global logistics approach that will contribute to the competitiveness of operations.

In parallel to the new improved industrial set-up, the Operations organisation is increasing the focus on the quality and the operational performance in key helicopter components through the Centres of Excellence, for example Rotors and Transmissions. The Centres of Excellence will federate all departments in the Helicopters organisation – from Engineering, through Procurement & Supply chain, Quality and Production – to deliver best in class safety, quality and performance.

The global industrial footprint of Airbus Helicopters continues to be developed to improve our product cost in the "make" perimeter and provide opportunities for the rationalisation of our supply base. While keeping more complex activities in the main sites in France, Germany and Spain, simpler work packages are allocated to the Divisions' sites in "best cost countries". In 2023, the facility in Querétaro, Mexico, specialised in aluminum machined parts, will increase their workload. Additionally, the Division's new facility in Gyula, Hungary, inaugurated in 2022 and specialised in hard metals machining, will deliver its first parts in 2023.

Simultaneously to our internal industrial system competitiveness, the Operations strategy keeps a strong focus on the extended enterprise. Since the pandemic, the supply chain monitoring and risk management has been strengthened, increasing the capacity to anticipate and mitigate potential disruptions and secure business continuity. The sourcing strategy is being implemented, reshaping our supply base to secure its current and future industrial performance, competitiveness and maturity, as an essential part of the overall Helicopters industrial ecosystem.

Reducing the environmental footprint of the industrial activities is a paramount axis of the Operations strategy. Numerous projects supported by important investments are being developed in all the sites, focusing on the reduction of our  $CO_2$  and VOC emissions, energy and water consumption and also in the generation of waste.

Finally, the Operations strategy is paying a special attention to preparing the future of the factories, industrial processes and systems. In particular, the ongoing digital transformation programmes will redefine the industrialisation and production of our helicopters, enabling a major reduction of our industrialisation cycles, raising our efficiency, setting a new standard of quality while safeguarding our Cybersecurity.

# 1.1.4 Defence and Space

Airbus Defence and Space is a reliable partner to commercial and governmental customers worldwide, whose products and services ensure mission success across Air, Land, Sea, Space and Cyber domains:

- Military Air Systems<sup>(1)</sup> designs, develops, delivers and supports manned and unmanned military air systems and services. It is the leading fixed-wing military aircraft supplier in Europe, and one of the market leaders for combat, mission, transport and tanker aircraft worldwide. Key products include the Eurofighter Typhoon, the A400M, the A330 Multi Role Tanker Transport ("MRTT"), the C295 and the Eurodrone. Additionally, focusing on the future of air power, Military Air Systems is leading the development of the system of systems environment, of which the Future Combat Air System ("FCAS") is a cornerstone;
- Space Systems covers a broad range of civil and military space offerings. Its satellite solutions for telecommunications, earth observation, navigation and science include spacecraft, ground segments and payloads for institutional and commercial customers. It also manufactures orbital and space exploration systems. Space transportation capabilities (comprising launchers and services) are offered via ArianeGroup, a 50/50 Airbus-Safran joint venture;
- Connected Intelligence elaborates specific solutions for defence, governmental, civil and commercial customers under four main business clusters: Intelligence, Secure Communications, Cyber Security and Secure Land Communications.

#### Strategy

The strategic purpose of Airbus Defence and Space is to support our customers to defend our democracies, prevent crises, protect life and restore damaged communities and ecosystems, providing safety and security and respecting the highest standards of human rights.

To achieve this, the company is applying its strategy across three main segments:

- Military Air Systems: Airbus Defence and Space is leveraging momentum in Franco-German-Spanish cooperation, pursuing new European programme opportunities as it works to deliver its vision for future air power. Key opportunities include FCAS, transport and special mission aircraft, among others. Airbus Defence and Space is also working to shape and address a future secure, upgradeable, and dynamic network along with Command and Control architecture requirements, while continuing to evolve existing platforms and capabilities for long term competitiveness (e.g. Eurofighter Typhoon, A330 MRTT, A400M, C-295, aircraft in service support);
- Space Systems: As one of Europe's space leaders, Airbus Defence and Space will continue to create more competitive products, working with European governments and institutions to ensure the long-term health of the entire European space industrial base. The company will evolve its product portfolio

(*i.e.* equipment, satellites and infrastructure) and take a targeted approach to international expansion, with key successes already achieved in the US and a growing local footprint. In parallel, Airbus Defence and Space is developing end-to-end solutions and accelerating new products and services to strengthen its position across the space value chain. It is also actively working on sustainability solutions, such as climate change monitoring and the removal of debris from the space environment. For the increasing focus on defence in Space, the company is aiming to provide nations with technologies for information superiority and in-space operations;

- Connected Intelligence: Airbus Defence and Space provides its defence and security stakeholders with the trusted and secured information they need to be "always on" and take the right decision, at the right time and the right place. Digitalisation is at the heart of platforms and systems of systems, and therefore a key enabler to unlocking greater value from the company's portfolio while providing new datadriven services and business models. The Division continues to provide satellite imagery, intelligence capabilities, as well as end-to-end secure and cyber resilient connectivity across space, terrestrial and maritime domains.

Globally, Airbus Defence and Space intends to leverage its existing products and services, innovate in new offerings, and strike selected strategic partnerships in order to strengthen its position in the US and other targeted international markets.

The company is firmly committed to conducting its business based on responsible ethical standards, and in compliance with all applicable laws and regulations. This includes the delivery of defence products in accordance with governmental Export Control laws, which are made in full transparency and alignment with authorities and relevant stakeholders. Suppliers must also ensure that their business practices are in compliance with Export Control laws and regulations including the US, EU and any applicable national regulations, as well as compliance with sanctions and embargoes legislation. Furthermore, suppliers shall provide truthful and accurate export control classification and information and obtain export control licences. Human rights aspects are already included in the licensing process of the authorities, as well as in the company's internal approval processes. Additionally, human rights has been prioritised as one of the four commitments of the Airbus sustainability strategy and plays a key role in how Airbus Defence and Space conducts its operations. The company developed a human rights policy and the attention is focused in the first instance on the defence portfolio, where a multi-functional and cross-divisional team is in charge of reviewing the integration of risk-based human rights due diligence through existing processes and tools.

Airbus Defence and Space is not involved in the development, production or support of banned weapons and it has in place detailed policies and procedures to undertake due diligence on the sale of defence products. For further information, see "– 1.2 Non-Financial Information".

<sup>(1)</sup> On 1 April 2022, the Company's Defence and Space Division began the integration of the programme lines Unmanned Aerial Systems and Military Aircraft into a single business line. The name of the new programme line is Military Air Systems. This change will be reflected in the Company's financial reporting from 2023.

## Market

Airbus Defence and Space is active in governmental, institutional and commercial markets. As a general trend, defence budgets are forecasted to grow globally, triggered by geopolitical shifts. heightened security risks, intensity of natural disasters, initiatives supporting strategic autonomy and continuous development of domestic defence industries. Recent examples of these developments in Europe include a fourth round of collaborative Permanent Structured Cooperation ("PESCO") projects, the calls for proposal by the European Defence Fund ("EDF"), the Eurodrone contract signature with OCCAR (Organisation Conjointe de Coopération en Matière d'Armement), and the signature of the FCAS Demonstrator Phase 1B. In addition, European Union Member States have defined a number of projects in the frame of the EU Recovery and Resilience Facility ("RRF") that aim at building and strengthening space capabilities. Together, these initiatives provide sales opportunities in Europe and beyond.

Market access outside the home countries may be subject to restrictions or preconditions such as national content, local industrial participation or the provision of export licences. Nevertheless, Airbus Defence and Space is well-placed to benefit from global growth in defence expenditure.

### **Military Air Systems**

#### Customers

The Military Air Systems programme line with its combat aircraft, military transport mission aircraft and unmanned aerial systems ("**UAS**"), along with related services, mainly supplies the public sector, specifically armed forces.

Customer relationships in this segment are characterised by their long-term, strategic nature and long decision-making cycles. Once a contract is signed, its life span, including the services business, often lasts for decades. Beyond a strong foothold in home countries, the customer base is increasingly global, in particular due to the success of the A330 MRTT and C295 programmes.

The volatile, uncertain, complex and ambiguous geopolitical situation is gradually leading to a greater importance of defence in Europe. A clear signal in this direction was the signature of FCAS Phase 1A in early 2020 by France and Germany, with Spain joining later that year. Over the past three years, FCAS has been progressing with the execution and achievement of the Joint Concept Study and the Demonstrator Phase 1A which lead to the signature of the Common Operational Requirements Document ("**CORD**") by the three Air Forces in September 2021. Most recently, the FCAS Demonstrator Phase 1B was awarded to Airbus and its industrial partners (*i.e.* Dassault Aviation, Indra, Eumet, others), leading to the contract signature on 16 December 2022, and covering the work on the demonstrator and its components for about three and a half years.

Airbus military aircraft such as A400M, MRTT, Eurofighter and other manned and unmanned platforms will play key roles in the FCAS ecosystem.

There is also notable momentum in Europe for cooperation in large UAS programmes as demonstrated by the Eurodrone contract signature between Airbus Defence and Space as industry prime (in partnership with Leonardo and Dassault), and OCCAR on behalf of the nations (Germany, France, Spain and Italy) on 24 February 2022. This will lead to the delivery of 20 Eurodrone systems, along with an initial five-year package of in-service support.

Beyond the Eurodrone, Airbus' unmanned aerial systems help solve challenges for commercial, government and military customers alike. Institutional and government customers are recognising the benefits of UAS for public services. An increasing number of applications require UAS solutions in areas such as law enforcement, fire-fighting, humanitarian assistance and disaster relief, border protection or emergency services. Civil and enterprise customer interest for UAS continues to grow, with the main focus being on smaller and tactical UAS.

Some customers may find a service and leasing model more adapted to their specific needs. UAS services offer further growth potential with different levels of flexibility and customer involvement. The business encompasses the full set of services ranging from logistics, Maintenance, Repair and Overhaul ("**MRO**") and data analytics offers, to traditional leasing into complete aircraft-as-a-service flight operations.

#### Competitors

The market for military aircraft is dominated by large- and medium- sized American and European companies capable of complex system integration. Among the competitive factors are affordability, technical and management capability, and the ability to develop and implement complex integrated system architectures. The required skills for overall systems integration into an aircraft are extensive and the number of players in the world market is rather limited. In particular, dedicated mission aircraft such as the heavy tankers, are derived from existing aircraft platforms. Adapting them requires thorough knowledge of the basic airframe, which generally only the aircraft manufacturer possesses, along with knowledge of systems architecture and integration.

The main competitors in the military transport and mission aircraft market include Boeing, Dassault Aviation, Embraer, Leonardo, Northrop Grumman, Saab, Antonov, and the United Aircraft Corporation.

Heavy military transport has historically been driven by US policy and budget decisions, therefore has been dominated by US manufacturers and split in strategic and tactical aircraft segments.

On Combat, Airbus activities take place through the contribution to the Eurofighter Typhoon, jointly with BAE Systems and Leonardo. The main competitors in the segment include Boeing, Dassault Aviation, Lockheed Martin, Saab and UAC.

With regards to UAS platforms, Israeli and US firms are well established, with European and Chinese companies gaining in relevance. Major competitors include AeroVironment, Baykar Technology, Boeing, Elbit Systems, General Atomics, Israel Aerospace Industries, Leonardo, Northrop Grumman and Turkish Aerospace Industries. The market witnesses the emergence of new, smaller, companies worldwide, addressing specific and/ or national requirements. There is room and need for synergies and partnerships between smaller and larger UAS companies.

#### **Market Trends**

The sale of aircraft is expected to remain stable in the transport and special mission aircraft segments and could grow for the heavy transport segment, where the A400M occupies a unique position. In combat, new collaborative programmes are underway for the development of new sixth-generation fighters.

After-sales services are an important business for Military Air Systems and are continuously growing in line with the deliveries of A400M and A330 MRTT, on top of the existing robust revenue stream associated with Eurofighter and Tornado in-service support.

On the unmanned aerial systems front, while defence will remain the largest sector, civil and institutional markets are growing steadily, especially in the smaller UAS tactical categories. Services verticals will offer increasingly interesting prospects as the market evolves. The governmental market especially for larger and advanced UAS features strong growth with significant opportunities in Europe, the US and Asia Pacific. Small and flexible UAS see wide application among armed forces and other homeland security agencies alike.

### Products and services

**FCAS – Future Combat Air System.** The FCAS will be a system of systems combining a manned New Generation Fighter teaming with unmanned Remote Carriers, collaborating with upgraded existing and new platforms (*e.g.* Eurofighter, A400M, MRTT, Eurodrone, etc.) orchestrated by a Multi-Domain Combat Cloud ("**MDCC**").

It will be an incremental journey to allow air forces and industry to tackle hand in hand the doctrinal and technological challenges lying ahead. As the largest and most ambitious European defence development for decades to come, FCAS will be key to Europe's operational, technological and industrial sovereignty. FCAS will foster development of new technologies such as Artificial Intelligence ("AI"), cyber, cloud, and drones.

It will deliver increasing operational effects by leveraging the collaborative capabilities of all connected platforms across domains (air, land sea, space and cyber) bringing the next level of air power. FCAS will accentuate and unify multiple areas of Airbus Defence and Space portfolio and products.

**A400M – Heavy military transport.** The A400M is the most capable new generation airlifter on the market today, aiming to meet the needs of the armed forces worldwide and potential operators for military, humanitarian and peacekeeping missions in the twenty-first century. The A400M can perform the job of three different types of military transport and tanker aircraft by providing different capabilities: tactical (short to medium range airlifter capability with short, soft and austere field operating performance), strategic transport (longer range missions for outsized loads) and tactical tanker.

A total of 178 aircraft have been ordered so far. This includes the seven launch customer nations, Belgium, France, Germany, Luxembourg, Spain, Turkey, the UK, as well as three export customers, Malaysia, Kazakhstan (two aircraft ordered in 2021) and Indonesia (two aircraft ordered in 2021, with contract enforcement in 2022). Additionally, Indonesia has signed a letter of intent in 2021 with an option for four additional units. Type Certificate and Initial Operating Clearance were achieved in 2013. Since then, 115 units have been delivered to eight nations as of 31 December 2022. The A400M has already been deployed in operations since 2014, accumulating more than 140,000 flight hours in service. In 2019, a contract amendment was signed with launch customers on the Global Rebaselining of the A400M programme, under which all parties agreed to update the production plan and revise the capability roadmap. NSOC 2.0 Type Acceptance by customers was achieved in 2020, followed by NSOC 2.5 Type acceptance in 2021. The programme is now delivering in line with the revised schedule, and moving forward towards SOC3 (final development standard).

The aircraft is designed to disrupt the difference between strategic and tactical transport by offering both capabilities in one. This saves both time and costs as customers can fly a long range strategic aircraft into a tactical zone of operation.

**A330 MRTT – Multi-role tanker transport.** The A330 MRTT, a derivative of the Airbus A330-200 family, offers military strategic air transport as well as air-to-air refuelling capabilities. Its large fuel tank capacity (111t), a benefit of the design of the commercial platform, allows it to dispense fuel in flight to many receiver aircraft without the need for additional fuel tanks. This allows the entire lower deck cargo bay compartment to be available for freight (up to 37t), with the possibility to transport up to 27 standard civil LD3 containers, or up to eight 436L military pallets as well as the capacity to transport up to 300 troops in the upper deck cabin compartment, with the high level of comfort of a civil airliner.

The A330 MRTT is equipped with state of the art refuelling systems, including an Aerial Refuelling Boom System (ARBS) and under-wing refuelling pods and has demonstrated wet contacts with the Automatic Air-To-Air refuelling (A3R) capability, for which certification by the Spanish National Institute for Aerospace Technology (INTA) was achieved in 2022. At the end of 2022, 67 A330 MRTT have been ordered by 14 national operators (more than 94% market share over the past ten years, excluding the US), with 56 platforms already delivered and operating worldwide, accumulating more than 250,000 flight hours in operation.

In 2021, the Company answered a formal Request for Information for the KC-Y programme of the United States Air Force in partnership with Lockheed Martin, aiming at the replacement of the US Air Force tankers.

*Eurofighter combat aircraft.* The Eurofighter multi-role combat aircraft (also referred to as Typhoon) has been designed to enhance fleet efficiency through a single flying weapon system capable of fulfilling both air-to-air and air-to-ground missions.

The Eurofighter Jagdflugzeug GmbH shareholders are Airbus Defence and Space (46%), BAE Systems (33%) and Leonardo (21%). With regards to series production, the respective production work shares of the participating partners within the Eurofighter consortium stand at 43% for Airbus Defence and Space, 37.5% for BAE Systems and 19.5% for Leonardo.

Airbus Defence and Space develops and manufactures the centre fuselage and the right wing and leading edge slats for all aircraft, and is in charge of final assembly of aircraft ordered by the German, Spanish and Austrian air forces.

At the end of 2022, 680 Eurofighter Typhoon aircraft had been ordered by nine customers (UK, Germany, Italy, Spain, Austria, Saudi Arabia, Oman, Kuwait and Qatar). This includes the order of 38 aircraft from Germany in November 2020, and more recently the order of 20 aircraft from Spain in June 2022 to replace the ageing fleet of EF-18A Hornets. By the end of 2022 a total of 584 aircraft were delivered. Export opportunities are being actively developed together with the other shareholders of the Eurofighter consortium.

C295 - Light and Medium military transport/mission aircraft. The C295 is the workhorse of tactical military transport, conducting logistical missions including the transport and delivery of personnel and cargo as well as medical evacuations. The aircraft are deployed in demanding operational environments and have been used for humanitarian missions. The aircraft are also offered as a dedicated mission aircraft with configurations beyond the traditional airlifter version, for example maritime surveillance and anti-submarine warfare, airborne early warning and control, firefighting and Intelligence, Surveillance and Reconnaissance ("ISR"), among other missions. In service for more than 20 years, this family of aircraft has proven to be robust, reliable, high-performing, efficient, flexible, easy to operate in any environment, and with low operating costs. 280 orders have been recorded for the C295 by 39 operators at the end of 2022, including the historical order by the Indian Air Force in 2021 for 56 C295 to replace their legacy fleet.

In the field of UAS platforms, Airbus Defence and Space is active at both product and service level, supplying robust and dependable solutions for customers across military, commercial and institutional markets. Solutions span from tactical UAS to stratospheric solar powered High Altitude Platform Station ("HAPS").

**Eurodrone – Medium Altitude Long Endurance Remotely Piloted Aircraft System** ("**MALE RPAS**") is the first unmanned aerial system designed for flight in non-segregated airspace. It will give Europe its own unparalleled competencies in the field of UAS, offering advanced strategic performance capabilities. The characteristics will include mission modularity for ISR missions, guaranteeing European sovereignty.

As a four-nation project, Eurodrone will strengthen European sovereignty by establishing and expanding an independent technological base in the field of unmanned aviation. The programme between Germany, France, Spain and Italy and under the management of the international armaments agency, OCCAR promotes European cooperation in the field of security and defence and confirms the initiative to increasingly rely on multinational armament projects. Development, procurement and operation will be carried out jointly, which saves costs and increases efficiency.

Eurodrone is designed to become one of the main pillars of any future combat air system, prepared for real integration into civil airspace based on minimal restrictions and easy transportability due to its modular design. The design will offer multi-mission capabilities and significant growth potential, for homeland operations, Intelligence, Surveillance, Target Acquisition, and Reconnaissance ("**ISTAR**") and armed ISTAR, which can be conducted with full operational sovereignty.

**Zephyr – solar-electric stratospheric HAPS** is capable of flying continuously for months at a time, at around 70,000ft, above weather and conventional air traffic. It remains the only fixed-wing HAPS to have demonstrated day/night longevity in the stratosphere. It offers a range of continuous surveillance, communications and monitoring services for both military and civil markets. In January 2023, Airbus HAPS Connectivity Solutions Ltd, the company behind Zephyr, was rebranded as AALTO HAPS Ltd, with the aim to seek external partners. Airbus plans to maintain ownership in AALTO, but will consider outside investment to help accelerate the company's objectives.

**SIRTAP – Sistema RPAS Táctico de Altas Prestaciones** (or High Performance Remotely Manned System) is the next generation tactical fixed-wing UAS designed to meet the operational requirements of armed forces and governmental agencies around the world, providing an extended endurance and flexible payload in a range of capabilities adapted to fulfil ISR missions across military and civil markets. Thanks to its dual-use, it will be capable of carrying missions such as maritime surveillance, search and rescue, natural disaster relief, fire fighting support, as well as target identification, damage evaluation operations, ISTAR missions and convoy protection, among others.

Next generation air superiority programmes such as FCAS will feature strong UAS components, spurring the development of different types of Remote Carriers, and leveraging Manned-Unmanned Teaming ("**MUM-T**") technologies.

*Military Air Systems Services.* Airbus Defence and Space offers and provides various services for and related to military aircraft and UAS. Throughout the life-time of our aircraft, the company offers integrated logistics support, in-service support, maintenance and upgrades, along with training and flight hour services. For example, the A330 MRTT contract with the UK Ministry of Defence through the Air Tanker consortium includes the provision for all necessary infrastructure, training, maintenance, flight management, fleet management and ground services to enable the Royal Air Force to fly air-to-air refuelling and transport missions worldwide.

Services support legacy aircraft beyond those types currently in production at Airbus Defence and Space, conducting upgrade programmes for aircraft such as the Tornado and NATO's Airborne Warning and Control System ("AWACS"). Airbus Defence and Space provides a broad range of training services for pilots, engineers, maintenance and air crews. Covering the complete pilot training path, from initial training through the Airbus Flight Academy of Europe ("AFAE"), to type and conversion training through Airbus Defence and Space's international training centre and training centres located at customers' bases, as well as advanced mission training through GFD (Gesellschaft für Flugzieldarstellung GmbH), AvDef (Aviation Défense Service) and Target Systems & Services. Anticipating significant changes foreseen in the training methods, Airbus Defence and Space continues to develop the training of the future, enabled by digital, collective simulation and live virtual constructive technologies.

Airbus Defence and Space maintains a network of MRO centres strategically located throughout the world for greater proximity to the customer, for example in Seville, Warsaw or Manching in Europe, in Mobile, Alabama in the US, or at subsidiaries in Saudi Arabia or Canada. Supporting more than 1,600 aircraft worldwide, the contribution of Services continues to grow.

Airbus Defence and Space offers UAS services through Airbus DS Airborne Solutions GmbH, supporting German Air Force operations in Mali and FRONTEX for surveillance operations in the Mediterranean Sea. With more than 10 years experience, over 60,000 flight hours and 98% system availability, these services have demonstrated a proven and unmatched success.

#### Space Systems

## Commercial Sector: Telecommunications Satellites, Launch Services

The commercial telecommunications satellite market is highly competitive – with customer decisions primarily based on price, technical expertise and track record. The main competitors for telecommunications satellites are Boeing, Lockheed Martin, MAXAR Technologies and Northrop Grumman in the US, Thales Alenia Space in France and Italy, and the China Aerospace Science and Technology Corporation.

The commercial geostationary ("**GEO**") telecommunications satellite market continues to show signs of recovery. On the commercial Low Earth Orbit ("**LEO**") telecommunications constellations, the demand for small satellites has been lower in 2022 compared to prior years. However, an increasing interest is currently being noted. The business model is challenging due to the high upfront capital expenditure. Airbus is active in this market including its direct involvement in the Airbus OneWeb Satellites joint venture, and has the ambition to play a key role in the new EU Secure Satellite Constellation, known as Infrastructure for Resilience, Interconnection & Security by Satellites ("**IRIS2**").

In 2015, Airbus OneWeb Satellites was created, an equally owned joint-venture between Airbus and OneWeb, which is building a global high-speed internet constellation of satellites for its sole customer, OneWeb. This participation is entrepreneurial in nature and led to a full re-think of satellite design and manufacturing to produce at competitive costs and on relatively short timelines. After a change in ownership in 2020, the company's lead investors are now the Indian Bharti Group, the UK government and Eutelsat. The Ukraine crisis in 2022 had a considerable impact on the constellation deployment as Soyuz launchers ceased to be available for use and one batch of satellites still remains at the Baikonur launch site. Nevertheless, three launches took place in 2022, bringing the constellation coverage to almost 80%, with full global service entry due in 2023. Moreover, OneWeb has clear ambitions to create a second generation constellation.

With the new Bartolomeo Service, Airbus also offers onestop-shop access to flying payloads in Low-Earth Orbit on the outside of the International Space Station ("**ISS**"), which means easy access to Space for both commercial and institutional customers. The first launch is expected in 2023.

The market for commercial launch services continues to evolve with ongoing competitive pressure. Arianespace (a subsidiary of ArianeGroup) provides a complete range of launch services with the Ariane and Vega launchers. Competitors for launch services include SpaceX, United Launch Alliance, Rocket Lab (for smaller payloads) and national space agencies.

Due to the phasing out of Ariane 5, the ongoing investigation into Vega-C following the launch failure in December 2022 and the delay of the first flight of Ariane 6, 2023 will be a transition year due to limited launch capacity. However, the accessible market to Arianespace for commercial launch services for geostationary satellites is expected to be at around 15-20 payloads per year, decreasing both in mass and in number of launchers compared to the equivalent market five-six years ago. The commercial market also sees the rise of large constellations for global connectivity, with the completion of OneWeb first generation, the launch of prototypes for the Kuiper constellation which is expected to commence service delivery in the second part of this decade, and other new projects both in the US and in Europe.

#### Governmental Sector: Satellites, Space Infrastructure, Launchers, Deterrence

In the public market for Earth Observation ("**EO**"), navigation and science satellites, competition in Europe is organised on a national and multinational level, primarily through the European Space Agency ("**ESA**"), the European Commission and national space agencies.

Space Systems remains a major player in the EO segment, involved in the 12 existing and future Copernicus environment missions. The company was awarded a contract by ESA in 2022 for the development of the Earth Explorer FORUM satellite (Farinfrared Outgoing Radiation Understanding and Monitoring).

In November 2022, the ESA Ministerial Council concluded with the announcement of an investment of almost €17 billion, an increase of 17% from the last Council at Ministerial level, a clear recognition of the importance of space, especially in the current economic and geopolitical context. Airbus Defence and Space welcomes this decision and stands ready to support ESA, who remains one of its main customers and partners.

There is also significant export demand for EO systems. At the end of 2022, Airbus signed a contract with Poland for the provision of two very high resolution S950 Optical satellites and access to Pléiades Neo imagery from 2023. The export market is expected to continue growing over the medium-term driven by the demand from new governmental operators on top of the replacement of existing assets.

Airbus Defence and Space is building on its re-established position on the navigation side, as it continues to work in the manufacturing of six Galileo second generation satellites for Europe's navigation system. It also achieved in 2022 a key milestone on the EGNOS V3 navigation overlay system, critical for the aircraft industry.

The space exploration segment comprises scientific missions, with both crewed and uncrewed space systems, mainly used for solar system exploration. Demand for space exploration systems originates solely from publicly funded space agencies, in particular from ESA, NASA, and JAXA (Japan). Such systems are typically built in cooperation with international partners.

The predominant field of activity on this segment is the continuing support to the operations of the ISS, together with vehicle and equipment development programmes and services. Airbus Defence and Space is the prime contractor for the Orion European Service Module ("**ESM**") for NASA's Artemis Moonreturn missions, with six modules under contract. In 2022, the Orion spacecraft successfully completed the first full test mission (Artemis I), with a trip around the moon. As the future exploration plans of the various national space agencies take shape with a growing focus on a sustainable return to the moon and further Mars exploration, Space Systems is taking an important role in providing vehicles, platforms and services to support these ambitious endeavours.

Given the increasing focus on defence in Space since the outset of the Ukraine war, there is growing attention to the militarisation of Space. Airbus Defence and Space will support nations by providing connectivity, information superiority and in-space operations for defence. On the military customer side, observation satellite demand has increased in recent years. There is an increasing demand in the governmental satcom market in France, Germany, Spain and UK, as well as internationally. In addition to the players in the commercial sector, competition includes OHB in Germany, IAI in Israel, Melco in Japan and ISSR and Energia in Russia. Within the European Union, the development of the IRIS2 constellation in 2023 and beyond will present significant opportunities. Airbus took the lead in a related study in 2021 and 2022.

The equipment segment has benefited from a stable European market, with potential growth to come from developing space countries as well as the US.

ArianeGroup is the lead contractor for Europe's Ariane 5 and Ariane 6 launcher families, responsible for designing, manufacturing and marketing of launch services through its subsidiary, Arianespace. It is also responsible for the research, design, development and production of missiles for the French nuclear deterrent force (French Strategic Oceanic Force).

## **Products and Services**

*Human space flight.* Airbus has played an important role in human spaceflight, starting with the Spacelab reusable laboratory flown on the US Space Shuttle, followed by the development of the Columbus module and the Automated Transfer Vehicle (ATV) spacecraft for the ISS, and most recently the addition of the Bartolomeo payload hosting platform, which is company operated as a service. Airbus' expertise is also being applied to the ESM powering Orion. Airbus is the prime contractor to ESA for the development and manufacturing of six ESMs, the first of which flew on NASA's Artemis I mission in November 2022.

**Telecommunication satellites.** Airbus Defence and Space produces telecommunication satellites used for both civil and military applications, such as television and radio broadcasting, fixed and mobile communication services and internet broadband access. Airbus is leading the transformation of the telecommunications market with its revolutionising OneSat reconfigurable satellite that marks a step change, from both a manufacturing and operational point of view. OneSat enables Airbus to offer customers a market-enabling solution at reduced market risk, cost and time to orbit. The company has seven OneSats under contract, three for Inmarsat for the first of their next generation of geostationary Ka-band satellites, one for Optus, an Australian operator, two for Intelsat and one for SkyPerfect JSAT.

Airbus Defence and Space successfully launched in 2022 two satellites based on its new all-electric and customer oriented Eurostar Neo platform for Eutelsat, allowing the operators significant savings by replacing three satellites with two. Airbus is currently building seven satellites based on this platform for major operators and governments such as Thuraya and Arabsat or Eutelsat.

**Observation and scientific / exploration satellites.** Airbus Defence and Space supplies EO satellite systems carrying optical and radar instruments and ground infrastructures for both civil and military applications. Customers can derive significant benefits from the common elements of the company's civil and military observation solutions, which allow the collection of information for various applications, such as cartography, weather forecasting, climate monitoring, mineral, energy and

water resource management, as well as military reconnaissance and surveillance. Satellite imagery also provides targeted information for disaster relief efforts, either through the Disasters Charter or Copernicus Emergency services, to support rescue operations.

Airbus Defence and Space also produces scientific satellites and space infrastructure, which are tailor-made products adapted to the specific requirements of the mostly high-end missions assigned to them. Applications include astronomical observation of radiation sources within the universe and planetary exploration. The company was awarded a contract in 2020 for the Earth Return Orbiter, the spacecraft that will return the first ever samples from Mars under the NASA-ESA Mars Sample Return programme. Airbus Defence and Space is also involved as a prime contractor in the manufacturing of the JUICE spacecraft, ESA's next life-tracker inside the Solar System. JUICE will study Jupiter and its icy moons and is due for launch in 2023.

**Navigation satellites.** Airbus Defence and Space is prime contractor for EGNOS V3, the next generation of the European Satellite Based Augmentation System planned to provide the aviation community with advanced Safety of Life services and new services to maritime and land users. Airbus has also been awarded the manufacturing of six satellites for the second generation of Galileo, embarking on a new and enhanced payload that will open new possibilities for the navigation sector.

**Space products.** Airbus Defence and Space serves the worldwide market with space products through its own Airbus brand as well as the brands Jena-Optronik and TESAT. Space Products offers an unmatched and extensive portfolio of embedded subsystems, equipment and services for all types of space applications: telecommunications, EO, navigation, scientific and space exploration missions, manned spaceflight and launchers.

Commercial launchers. ArianeGroup manufactures launchers and performs research and development for the Ariane programmes. Member States, through ESA, fund the development costs for Ariane launchers and associated technology. Airbus Defence and Space has been the sole prime contractor for the Ariane 5 system since 2004. In December 2014, the Ariane 6 programme was decided by the ESA ministerial conference with an approval of the joint Airbus Defence and Space and Safran concept. In addition, a new industrial set-up was announced with the creation of ArianeGroup between the two main Ariane manufacturers. This vertical integration reduces costs and increases competitiveness. Ariane 6 is now targeted to be launched in the last guarter of 2023. In 2022, ArianeGroup announced the creation of its MaiaSpace affiliate to develop the Maia mini launcher - accelerating the maturation and the in-flight validation of reusable technologies needed to develop the future European family of launchers.

*French deterrence systems.* ArianeGroup as prime contractor holds the contracts with the French State for the submarine-launched deterrence system family.

### **Connected Intelligence**

Connected Intelligence activities cover secure space and terrestrial connectivity, data management and intelligence, as well as cyber security may it be for defence, security institutions or commercial customers. The programme line is divided into five programme units: Intelligence, Secure Communications, Cyber Security, Special Security programmes and Secure Land Communications.

**Intelligence**: provides data-driven systems, services and solutions for trusted information and insights, and is a lead supplier of ISR, air defence and land command and control solutions to France, Germany and NATO. Imagery is derived from Airbus' state-of-the-art satellite constellation. Intelligence provides systems enabling command and control, real-time data fusion and predictive analyses, as well as comprehensive systems based on sovereign cloud infrastructures for the defence segment. It also offers data-driven solutions for various commercial segments, including environmental protection, agriculture and maritime, as well as the delivery of site security services in Germany.

**Secure Communications:** supplies governmental satellite communications, offering multi-domain secure connectivity, satellite connectivity systems and services for armed forces, notably for UK, France, Germany and NATO, providing secure communications at sea, on land and in the air.

*Cyber*: designs, develops, integrates and deploys tailored cyber security products and solutions for defence, governmental and institutional customers, and provides operational support all along the system lifecycle. As the aerospace and defence industries continue to grow in scale, digitalisation and interconnectivity, the platforms and systems become increasingly susceptible to cyber-attacks. With security breaches increasing continuously in volume and sophistication, considerable resources are devoted today to keep these systems safe.

Special Security Programmes: supports border security.

**Secure Land Communications:** supplies secure and resilient communication and collaboration solutions to provide information, intelligence and situational awareness to users. It helps public and private organisations around the world, such as police and special forces, fire brigades, medical and emergency services, oil and gas, energy and utilities, transports, among others, to carry out their public and critical missions.

## **Products and Services**

*Intelligence* is a recognised actor in geospatial data provision and defence intelligence as well as a lead supplier of ISR, Air Defence and Land Command and Control solutions.

Intelligence manages one of the world's largest satellite fleets, comprising a total of 14 satellites, with 3 radar (TerraSAR-X, TanDEM-X and PAZ) and 11 optical (2 Pléiades, 2 Pléiades Neo, SPOT 6, SPOT 7, Vision 1 and 4 DMC). Following the Vega C launch failure in December 2022, the Pléiades Neo constellation only includes 2 instead of 4 satellites. Despite the launch setback, the constellation is already delivering at full scale and the company remains committed to continue delivering high quality earth observation services. All satellite images are available on the OneAtlas digital portal for both archive and tasking. Through Intelligence, Airbus is also part of the transatlantic team developing technical concepts for NATO's Future Surveillance and Control capabilities.

In 2022, Intelligence successfully deployed three Pléiades Neo Direct Receiving Stations in Japan, Czech Republic and in Saudi Arabia and launched WorldDEM Neo, the updated solution providing global digital elevation models at very high resolution. **Secure Communications** is the European leading provider of secure communications services, bringing together the most comprehensive satellite communications services and systems, and best-in-class secure network services and solutions. It provides governments, military forces and international agencies with mission-critical voice and high-speed data communications on land, at sea and in the air. One example is the UK's Skynet 5 programme, where Airbus Defence and Space delivers tailored end-to-end in-theatre and back-to-base communication solutions for voice, data and video services, ranging from a single voice channel to a complete turnkey system incorporating terminals and network management. This contract, pursuant to which Airbus Defence and Space owns and operates the UK military satellite communication infrastructure, allows the UK MoD to place orders and to pay for services as required.

In 2022, Secure Communication acquired new business by signing contracts with some European Ministries of Defence to provide satellite communications for a 15 year period. The Armed Forces will utilise the channels of the Airbus Ultra High Frequency ("**UHF**") military communications hosted payload on-board the EUTELSAT 36D telecommunications satellite scheduled for launch in 2024. With this new payload, Secure Communications will be able to offer a new UHF communications service to the armed forces, particularly those of European countries and NATO allies.

In 2022, Airbus Defence and Space successfully concluded the 19 year delivery of the Skynet 5 Private Finance Initiative in the UK and secured the 18-months Skynet Service Continuity contract. In Germany, Secure Communications continued to secure business in the domain of SATCOM-Bw Stage 2 and started positioning itself for future opportunities in this domain. It also secured new business in France with the ASTEL S5 frame contract.

*Cyber*: the portfolio encompasses broad expertise in cyber project management, including crypto and key management systems, security gateways, network and endpoint protection, aerospace multi-messaging systems, detection and response chain, and cyber attack simulation platforms. Having protected Airbus Defence and Space complex systems and networks for over 30 years, this programme is leveraging the Airbus DNA to develop products and solutions for customers facing similar challenges, based on state-of-the-art trusted technologies.

Cyber security is a very dynamic sector and the company strategy aims at ensuring the group and its ecosystem benefits from the best possible protection. In line with this ambition, Airbus Protect was launched in 2022, bringing together more than 1,200 experts from Airbus CyberSecurity (Airbus Defence and Space subsidiary) and APSYS (Airbus subsidiary), under Airbus commercial control. Cybersecurity activities for defence and space programmes and major customers such as operators of vital importance remain within Airbus Defence and Space. They will continue to provide solutions and lead major integration projects around high-level technologies such as cryptography and cyber defence, in line with the growth ambitions of the years to come.

**Secure Land Communications** ("**SLC**") offers advanced mobile communication and collaboration solutions with the highest standards of security and reliability to Public Safety organisations and enterprises. The Agnet solution is based on the latest 4G/5G broadband technologies and includes voice communication, messaging and multimedia sharing as well as interoperability with Tetra and Tetrapol technologies. SLC provides its customers with networks, terminals, accessories, applications and services, and its portfolio is tailored to the needs of public safety professionals, as well as users in the fields of transport, utility and industry, healthcare, and mobile network operators. It includes infrastructure, networks, devices, applications, software, and services, based on the latest technologies, which enhance situational awareness, improve user experience and safety, and optimise operational efficiency.

In 2022, Secure Land Communications recorded some awards for the renewal and upgrade of its installed base all over the world. In France, Airbus SLC was awarded the Réseau Radio du Futur contract by the French Ministry of the Interior, which pioneers the roll-out of broadband technologies for public safety. In Germany, key milestones were achieved in the mid-life upgrade of the largest Tetra network in the world (Bosnet VTS). In addition to that, several partnerships with mobile network operators have been established with major players in France, Middle East, Latin America and India for the distribution of the Agnet solution. Finally, SLC successfully supported the Winter Olympic and Paralympic Games in Beijing and the FIFA World Cup in Qatar.

## **Operations/Engineering**

Airbus Defence and Space is headquartered in the Munich region. The main engineering and production facilities of the Division are located in France (Paris region and southwest France), Germany (Bavaria, Baden-Württemberg and Bremen), Spain (Madrid region and Andalusia) and the UK (southern England and Wales). In addition, Airbus Defence and Space has affiliates and subsidiaries in approximately 40 countries around the globe.

## MBDA

Airbus Defence and Space holds a 37.5% stake in MBDA (a joint venture with BAE Systems and Leonardo). MBDA offers missile systems capabilities that cover the whole range of solutions for air dominance, ground-based air defence, maritime superiority and battlefield engagement. Beyond its role in European markets, MBDA has an established presence in export markets like Asia, the Gulf region and Latin America.

The broad product portfolio covers all five principal missile system categories: air-to-air, air-to-surface, surface-to-air, anti-ship and surface-to-surface. MBDA's product range also includes a portfolio of airborne countermeasures such as missile warning and decoy systems and other customer support activities.

The most significant programmes currently under development are the next generation of the successful MICA air-to-air missile (*Missile d'interception, de combat et d'autodéfense*), the SPEAR 3 missile (Selected Precision Effects at Range Capability 3), the precision attack Brimstone 3 missile, the CAMM-ER missile (Common Anti-Air Modular Missile Extended Range), the Anglo-French joint initiative for a FC/ASW (Future Cruise / Anti-Ship Weapon), the development of Anti-ship weapons for the two nations, as well as the battlefield engagement MHT missile (*Missile Haute Trame*).

Recent product upgrades also include the Aster Block 1 NT (New Technology), the air and missile defence systems for France and Italy, the Sea Venom / ANL (*Anti-Navire Léger*) missile for the helicopters of the UK and French navies, as well as the Enforcer/ MMP (*Missile Moyenne Portée*) missile for the battlefield.

Further activities include the preparation of hypersonic and direct energy applications/systems for future programmes such as FCAS and Tempest, the production of various aircraft packages for the Eurofighter Typhoon and Rafale existing programmes (including ASRAAM, MICA NT, and Meteor BVRAAM), as well as the production of various packages for frigates and corvettes systems/missiles (including Aster B1, CAMM, VL MICA, Marte ER and Otomat).

## ArianeGroup

Airbus Defence and Space is active in the field of launchers and launch services through its ArianeGroup joint venture, which prior to July 2017 was named Airbus Safran Launchers (ASL).

ArianeGroup is responsible for the coordination and programme management of civil activities of the launcher business and relevant participations that have been transferred. ArianeGroup owns a total 74% stake in Arianespace, 46% of Starsem and 51% of Eurockot, providing a complete range of launch services with the Ariane, Vega and Rockot launchers.

## 1.1.5 Investments

## **Dassault Aviation**

In 2013, the Company entered into an agreement with the French State pursuant to which the Company:

- grants the French State a right of first offer in case of the sale of all or part of its shareholding in Dassault Aviation; and
- commits to consult with the French State prior to making any decision at any shareholders' meeting of Dassault Aviation.

The Company holds 9.90% of Dassault Aviation's share capital.

## 1.1.6 Insurance

The Company's Insurance Risk Management function ("**IRM**") is established to proactively and efficiently respond to risks that can be treated by insurance techniques. IRM is responsible for all corporate insurance activities and related protection for the Company and is empowered to deal directly with the insurance and re-insurance markets *via* the Company's inhouse broker entity. IRM's continuous objective in 2022 was to further implement and improve efficient and appropriate corporate and project-related insurance solutions.

IRM's mission includes the definition and implementation of the Company's strategy for insurance risk management to help ensure that harmonised insurance policies and standards are in place for all insurable risks worldwide for the Company. A systematic review, monitoring and reporting procedure applicable to all Divisions is in place to assess the exposure and protection systems applicable to all the Company's sites. The Company's insurance programmes cover high risk exposures related to its assets and liabilities.

Asset and liability insurance policies underwritten by IRM for the Company cover risks such as property damage, business interruption, cyber, aviation and non-aviation general and product liability. IRM also provides a Group insurance policy for Supervisory and Managing Board Members and certain other employees of the Company. The Company follows a policy of seeking to transfer the insurable risk of the Company to external insurance markets at reasonable conditions, on customised and sufficient terms and limits as provided by the international insurance markets. A difficult global corporate insurance environment remained in 2022 due to economical and geopolitical situations and the corporate insurers have maintained their underwriting strategy for large corporations, however, Airbus' positive outlook and insurance strategy allowed to differentiate the impact on insurance policies.

Airbus is, with other European companies, one of the founding members of the cyber insurance mutual Miris dedicated to cyber risks. Miris will participate in the cyber group insurance policy in 2023.

The insurance industry and some risk factors impact on the Company's risk remain unpredictable and most Group insurance policies are renewed on an annual basis. There may be further demands to change scope of coverage, premiums and deductible amounts. Thus, no assurance can be given that the Company will be able to maintain its current levels of coverage nor that the insurance policies in place are adequate to cover all significant risk exposure of the Company.

## 1.1.7 Legal and Arbitration Proceedings

The Company is involved from time to time in various governmental, legal and arbitration proceedings in the ordinary course of its business, the most significant of which are described below. Other than as described below, there are no material governmental, legal or arbitration proceedings (including any such proceedings which are pending or threatened) which may have or have had in the recent past significant effects on Airbus SE's or the Company's Financial Position or profitability.

Regarding the Company's provisions policy, the Company recognises provisions for litigation and claims when (i) it has a present obligation from legal actions, governmental investigations, proceedings and other claims resulting from past events that are pending or may be instituted or asserted in the future against the Company, (ii) it is probable that an outflow of resources embodying economic benefits will be required to settle such obligation and (iii) a reliable estimate of the amount of such obligation can be made. Although the Company believes that adequate provisions have been made to cover current or contemplated general and specific litigation and regulatory risks, no assurance can be provided that such provisions will be sufficient. For the amount of provisions for litigation and claims, please refer to the "Notes to the IFRS Consolidated Financial Statements - Note 25: Provisions, Contingent Assets and Contingent Liabilities".

If the Company concludes that the disclosures relative to contingent liabilities can be expected to prejudice seriously its position in a dispute with other parties, the Company limits its disclosures to the nature of the dispute.

## Investigation by the UK SFO, France's PNF, US Departments of State and Justice and Related Commercial Litigation

The Company reached final agreements ("the agreements") with the French Parquet National Financier ("**PNF**"), the UK Serious Fraud Office ("**SFO**"), and the US Department of Justice ("**DoJ**") resolving the authorities' investigations into allegations of bribery and corruption, as well as with the US Department of State ("**DoS**") and the DoJ to resolve their investigations into inaccurate and misleading filings made with the DoS pursuant to the US International Traffic in Arms Regulations ("**ITAR**"). The agreements were approved and made public on 31 January 2020.

Under the terms of the agreements, the Company agreed to pay penalties of €3,597,766,766 plus interest and costs to the French, UK and US authorities. This was recognised in the Company's 2019 accounts. The settlements with each authority were as follows: PNF €2,083,137,455, the SFO €983,974,311, the DoJ €526,150,496 and the DoS €9,009,008 of which €4,504,504 May be used for approved remedial compliance measures. All penalties have been paid.

Under the terms of the *Convention judiciaire* d'intérêt public ("**CJIP**") with the PNF, the Company has an obligation to submit its compliance programme to targeted audits carried out by the Agence Française Anticorruption ("**AFA**") over a period of three years. Under the terms of the Deferred Prosecution Agreement ("**DPA**") with the SFO, no independent compliance monitor will be imposed on the Company in light of the continuing monitorship to be conducted by the AFA.

Under the terms of the DPA with the DoJ, no independent compliance monitor will be imposed on Airbus under the agreement with the DoJ, but the Company will periodically report on its continuing compliance enhancement progress during the three year term of the DPA and carry out further reviews as required by the DoJ.

The agreements resulted in the suspension of prosecution for a duration of three years. This deferral period ended on 31 January 2023. The Company awaits the formal determination by the authorities that it has complied with the agreements' terms throughout the period whereupon it expects the closure of the prosecutions in line with the procedural requirements of each country. On 13 February 2023, the SFO gave notice to the Company discontinuing the prosecution. On 17 March 2023, the PNF gave notice of the same with receipt of the *Constat de l'extinction de l'action publique*.

Under the terms of the Consent Agreement with the DoS, the DoS has agreed to settle all civil violations of the ITAR outlined in the Company's voluntary disclosures identified in the Consent Agreement, and the Company has agreed to retain an independent export control compliance officer, who will monitor the effectiveness of the Company's export control systems and its compliance with the ITAR for a duration of three years.

As a result of the Company's decision to redirect export control compliance resources to ensure compliance with export control restrictions and international sanctions announced against Russia, Belarus and certain Russian entities and individuals following Russia's invasion of Ukraine on 24 February 2022, the Company asked the DoS to extend the Consent Agreement by nine months. The DoS has granted the extension. The Company does not expect the Consent Agreement extension to have an impact on the DPAs with the SFO and DoJ, nor on the CJIP with the PNF, nor on the AFA's monitorship, as those are independent of the DoS's civil compliance programme review.

Any breach of the terms of the agreements by the Company could lead to rescission by the authorities of the terms of the agreements and reopening of the prosecutions. Prosecution could result in the imposition of further monetary penalties or other sanctions including additional tax liability and could have a material impact on the Financial Statements, business and operations of the Company.

In addition to any pending investigation in other jurisdictions, the factual disclosures made in the course of reaching the agreements may result in the commencement of additional investigations in other jurisdictions. Such investigations could also result in (i) civil claims or claims by shareholders against the Company, (ii) adverse consequences on the Company's ability to obtain or continue financing for current or future projects, (iii) limitations on the eligibility of group companies for certain public sector contracts, and/or (iv) damage to the Company's business or reputation *via* negative publicity adversely affecting the Company's prospects in the commercial market place.

Airbus will continue to cooperate with the authorities in the future, pursuant to the agreements and to enhance its strong Ethics & Compliance culture within the Company.

Several consultants and other third parties have initiated commercial litigation and arbitration against the Company seeking relief. The agreements reached with authorities may lead to additional commercial litigation and arbitration against the Company and tax liability in the future, which could have a material impact on the Financial Statements, business and operations of the Company.

## **Securities Litigation**

In August 2020, a putative class action lawsuit was filed in US federal court in the state of New Jersey against Airbus SE and members of its current and former management. The Company was served with the complaint in the fourth guarter of 2021. The lawsuit was brought on behalf of alleged shareholders that purchased or otherwise acquired Airbus SE securities in the US between 24 February 2016 and 30 July 2020, and asserted violations of US securities laws. The complaint alleged that defendants made false and misleading statements or omissions concerning, among other things, the Company's agreements approved on 31 January 2020 with the French PNF, the UK SFO, the US DoJ and the US DoS as well as the Company's historic practices regarding the use of third party business partners and anti-corruption compliance. The matter was fully and finally settled on 30 September 2022 in exchange for a payment in the amount of \$5,000,000 USD without any acknowledgement of liability.

In addition, the Company received notification in August 2021 of two separate claims and in March 2022 a third claim, all alleging similar facts as the US class action. Three claims have been filed in the Netherlands purportedly on behalf of Airbus investors.

The first Dutch claim was filed in August 2021 by a special purpose vehicle incorporated under the laws of Guernsey, an assignee purportedly representing numerous private shareholders and institutional investors, seeking a declaratory judgment with damages to be assessed in follow on proceedings. This claim is now pending before the Amsterdam District Court.

The second Dutch claim was filed in December 2021 following a demand letter sent by a foundation incorporated under the laws of the Netherlands, a purported representative of unnamed institutional and retail investors worldwide, starting a class action against the Company before the Dutch courts. This second Dutch claim targets the Company, certain of the Company's current and former directors and officers, and the Company's current and former auditors.

The third Dutch claim was a class action filed in April 2022 against the Company by a foundation incorporated under the laws of the Netherlands. In accordance with Dutch procedural law, the two Dutch class action claims are treated jointly as one case.

The Dutch claims allege that the Company violated its reporting obligations by failing to adequately inform investors and providing false or misleading information about its use of intermediaries and alleged corrupt practices, its related financial exposure, internal investigations and subsequent measures taken by the Company, and related criminal investigations, which allegedly impacted the Company's share price.

The Company cannot exclude the possibility that additional claims are filed related to this subject matter attempting different theories of recovery in the same or different jurisdictions.

The Company believes it has solid grounds to defend itself against the allegations. The consequences of such litigation and the outcome of the proceedings cannot be fully assessed at this stage, but any judgment or decision unfavourable to the Company could have a material adverse impact on the Financial Statements, business and operations of the Company.

## Air France Flight 447 Trial

On 1 June 2009, an A330 operated by Air France flight AF447 from Rio de Janeiro to Paris disappeared over the Atlantic Ocean with 228 persons onboard. The wreckage was located in April 2011 after several search campaigns organised by the Bureau d'Enquêtes et d'Analyses ("BEA"), which published its final investigation report in July 2012. In the wake of the accident, the prosecutor in Paris opened an investigation for involuntary manslaughter and Airbus SAS was charged in March 2011. In September 2019, the investigating magistrates closed the investigation and dismissed all criminal charges after a thorough analysis of the technical and legal elements of the case. However, the Paris Court of Appeal overturned the magistrates' decision and ordered trial for involuntary manslaughter. The Company's appeal to the French Supreme Court has been dismissed. The trial took place in the fourth guarter of 2022. The prosecutor recommended a dismissal of all criminal charges against Air France and Airbus. The judgment of the Paris Criminal Court expected on 17 April 2023, if unfavourable to the Company, could result in damage to its business or reputation.

## **Qatar Airways Commercial Litigation**

Citing surface degradation on some of its A350 fleet and alleging an underlying "design defect", Qatar Airways filed a legal claim against the Company in the London Commercial Court on 17 December 2021. On 1 February 2023, the parties announced they had reached an amicable and mutually agreeable settlement in relation to their legal dispute over A350 surface degradation and the grounding of A350 aircraft. The parties have proceeded to discontinue their legal claims. The settlement agreement is not an admission of liability for either party. The parties have also agreed terms for the delivery of 50 A321 and 23 A350 aircraft.

## Grand Canyon Helicopter Accident

On 10 February 2018, a fatal accident occurred in the Grand Canyon at a site called Quartermaster in Arizona involving an EC130 B4 helicopter operated by Papillon Helicopters impacting the canyon floor and catching fire, leading to five fatalities and two severely injured persons. Following the accident, product liability claims were filed in Nevada state court in the US, including claims by the estate and parents of a deceased passenger and by the injured pilot of the helicopter. The Company intends to vigorously defend itself against the claims, but such claims may generate negative publicity and reputational harm. The trial is scheduled to take place in the first quarter of 2024. Any judgment or decision unfavourable to the Company could have a material adverse impact on the Financial Statements, business and operations of the Company as well as on its reputation.

## **Other Investigations**

The Company cooperated fully with the authorities in relation to three investigations initiated by independent magistrates in France concerning the activities of commercial intermediaries in Libya, Kazakhstan, Kuwait and several Eastern European countries. In recognition of the fulsome nature of the cooperation and upon payment of a penalty of €15.8 million, all three investigations were closed by means of a *Convention judiciaire d'intérêt public* ("**CJIP**") with the PNF on 30 November 2022. This ends all remaining prosecutions in France for similar historical activities.

In 2019, the Company self-reported to German authorities potentially improper advance receipt and communication of confidential customer information by employees of Airbus Defence and Space GmbH. The information concerned relates to future German government procurement projects. The selfdisclosure by the Company followed an internal review with the support of an external law firm. Both the German Ministry of Defence and the Munich public prosecutor opened an investigation into the matter. The investigation could have an impact on Airbus Defence and Space GmbH's and Airbus Secure Land Communications GmbH's ability to participate in future public procurement projects in Germany. In 2021 the Munich prosecution issued a penalty notice against Airbus Defence and Space GmbH for €10 million for negligent violation of supervisory duties in connection with this matter. The Company continues to fully cooperate with relevant authorities.

61

# 1.2 Non-Financial Information

## 1.2.1 The Company's Approach to Sustainability

## I. Purpose

The Company's purpose is to "pioneer sustainable aerospace for a safe and united world". The Company designs, manufactures and delivers aerospace products, services and solutions to customers on a worldwide scale helping to create value and drive growth. The Company is deeply aware of its responsibility to society and future generations, and contributes to a number of UN Sustainable Development Goals ("**SDGs**") through its core business and how it operates.

The Company strives to respect the planet. It aspires to lead the journey towards clean aerospace. The Company pioneers advanced and disruptive technologies while delivering and continuously improving its fuel-efficient products. From exploring new aircraft and propulsion technologies and alternatives to fossil fuels (SAF) to testing new prototype aircraft powered by hydrogen, the Company is committed to reducing the environmental impact of its products. It is also committed to taking environmental responsibility and, for example, to actively reducing emissions through its value chain, cutting on-site waste and increasing the recycling of aircraft at the end of their service life. The Company's products and services, such as its Earthobservation technologies, allow it to play an active role in tackling climate change, providing insights that help make the planet more resilient. The Company is committed to valuing people. Its business is built on a foundation of safety, quality, integrity and compliance, with the highest standards ensured from design to operation. The Company supports the balance of powers and is uniquelypositioned to strengthen global resilience through its products and services. The Company's technology allows its customers to protect lives during a conflict and prevent crises before they escalate. The Company's products help to protect citizens, defend sovereignty and advance global security, mindful that there can be no sustainability without security.

The Company enables prosperity. Its products help to unite cultures, connect economies, and enable global cooperation and partnership. The Company brings together people and organisations across the globe, physically with its commercial aircraft and helicopters, and virtually with its satellites and connectivity solutions. It mobilises the collective positive impact of its workforce, products and services to tackle societal challenges in partnership with local communities. In addition, the Company works collaboratively to maximise its positive impact, playing an active advocacy role, educating the aerospace industry and partnering with other businesses and public sector organisations to develop technology and solutions that will allow the industry to transition towards a sustainable economy. It is committed to being an economically resilient business that has the financial strength to invest in a more sustainable future. The Company believes that a sustainable tomorrow needs the strongest foundations today.

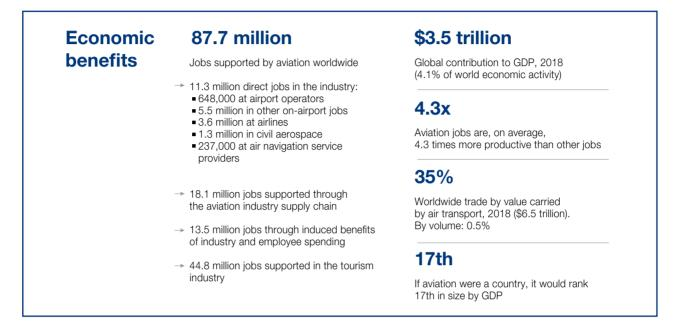
GENERAL	GRI	SDGs	Others		
	102 General Disclosures	4, 5, 8, 9, 12, 13, 16, 17	Vigilance Plan		
Highest governance body(ies) involved	Board of Directors / ECSC Executive Committee supported by topic-focused committees				
Commitments to external frameworks	UN Global Compact, The Ten Principles, Sustainable Development Goals				
Add. resources <sup>1</sup> : this symbol indicates a link to an external website	Sustainability on Airbus.com실, Airbus Tax Strategy실, Innovation contributing to a more sustainable world on Airbus.com실, Earth monitoring and understanding실 (e.g. Climate change monitoring실), Example partnership for innovation: ANITI project실, Toulouse University (ANITI)실, ATAG Benefits Beyond Borders fact sheet실, ASD Fact Sheet 2022실, UN Global Compact실				

In line with its purpose, the progress in its sustainability journey, and the evolution of reporting frameworks, the Company has further evolved its non-financial reporting in 2022, providing additional transparency and striving to better demonstrate its level of commitment and performance, as presented in the following pages.

Airbus / Annual Report – Universal Registration Document 2022

#### II. Indirect Contributions

The Company's contribution to a more prosperous and sustainable society goes beyond what it offers directly through its products and services. For example, as one of the most important players in the aviation industry, the Company contributes significantly to SDG 8 – "Decent Work and Economic Growth" – as highlighted through the 2020 Benefits Beyond Borders – global fact sheet, available on the Air Transport Action Group website (figures reflect pre-COVID 19 situation, a "normal" year for air transport):



As a major European defence manufacturer, the Company also has significant economic impact across Europe. According to the AeroSpace and Defence Industries Association of Europe, the industry supports over 879,000 jobs across the continent, all contributing to Europe's economic prosperity with €238 billion in annual revenue in 2021, €138 billion of which comes from exports.

While the Company contributes to the global economy as a whole, it also contributes to the economic development of the communities where it operates. Full aerospace ecosystems – bringing together academia, research centres and corporations, all with high value-added jobs – often develop around the

Company's sites such as those in Toulouse or Hamburg. This development is accelerated thanks to the Company's innovation ecosystem such as Airbus Scale: an innovation unit that combines corporate innovation, start-up engagement and company-building activities. Airbus Scale identifies and promotes internal corporate innovation opportunities that can be developed into solutions for the external world, bringing them to market and attracting external investments that could result in spin-offs. This generates value not only for the Company but also for the local communities where these new companies will set up, operate and prosper.

### III. Sustainability Commitments

Furthermore, the Company understands that contributing to a sustainable society is achieved not just through *what* it does but also *how* it does it, striving to minimise negative impacts and maximise the positive ones. In order to give direction and focus, in 2020 the Company updated its sustainability strategic

framework around the four sustainability priority commitments listed below that apply across its entire value chain. These commitments are in close connection with the UN SDGs and contribute more specifically to eight of them.

The Company's four commitments	Material topics (see hereafter)	SDGs	Section
#1 Lead the journey towards clean aerospace	Climate change Pollution Materials and circularity Water Biodiversity	9 AGUSTRY ANNALTING AMU HAVASTRICTING ADVIDUATIONALINA ADVIDUATION	1.2.2 1.2.3 1.2.4 1.2.5 1.2.6
#2 Build our business on the foundation of safety and quality	Product safety Cyber security Health and safety	8 BECENT WORK AND KOINAME CRAWTH AD PRODUCTION AD PRODUCTION	1.2.7 1.2.8 1.2.9
#3 Respect human rights and foster inclusion	Human rights Inclusion and diversity Social dialogue People	4 CHARTY 4 COULTERN 5 COURTY 5 COULTERN 8 CONTINUE OF AND 16 PARSE AUSTREE CONTINUE OF AND 16 PARSE AUSTREE AND 16 PARSE AUSTREE	1.2.10 1.2.11 1.2.12 1.2.13
#4 Exemplify business integrity	Business integrity	16 PEAEE JUSTICE AND STRATE INSTITUTIONS	1.2.14

Across each commitment the Company has set key performance indicators ("**KPIs**") and targets enabling the Company to monitor progress towards these ambitions. These can be found in "– 1.2.17 ESG Data Board", which gathers all reported sustainability metrics. They can also be found in the related sections of this chapter, which is structured around each of the four commitments, completed by two sections which cut across all four commitments, "– 1.2.15 Responsible Supply Chain" and "– 1.2.16 Community Impact". Complementing the climate change section, EU Taxonomy regulatory information is disclosed in section 1.2.19.

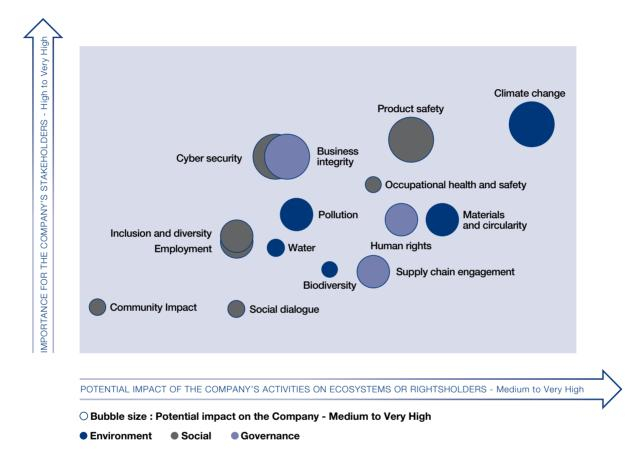
Several sources were essential in deciding on the four commitments, including the 2019 materiality assessment, a benchmark exercise, an analysis of market and regulatory trends, an evaluation of ESG risks in the Company's risk report, a human rights gap analysis and the consideration of the Company's values.

### IV. Materiality Matrix

The Company updated its materiality assessment in 2022 and used stakeholders' inputs to support the ranking, of which ESG issues are most material (and subsequently shall be addressed in the sustainability strategy). The range of ESG topics assessed was defined based on relevant industry and regulatory references, as well as on internal expertise. This materiality matrix is to be fully updated periodically – indicatively every three years – and possibly adjusted in the meantime based on feedback captured from stakeholders in day-to-day business and further methodological improvements. The results of this 2022 update were captured in a materiality matrix (refer to materiality matrix chart below), which is fundamental in confirming the relevance of the Company's four commitments. It is a three-dimensional matrix:

- importance to stakeholders (vertical axis): The Company asked its 12 most important stakeholder groups (see "- Stakeholder engagement" section below) about their view on how important it is for the Company to address a given topic. Scoring was established by capturing the voice of critical stakeholders – including employees, customers, suppliers, investors, social partners – via a survey sent to selected representatives in each category and targeting individuals who are familiar with sustainability matters. Other information was obtained with the support of artificial intelligence (based on analysis of reports, legislation and media sources), capturing the importance of the respective topics in stakeholders' communication. Most information was collected using the Datamaran tool. During the feedback consolidation phase, a greater weight was assigned to critical stakeholders;

- potential impact on rightsholders or ecosystems (horizontal axis): the Company evaluated the potential impact of its activities on people and environment in connection with the Company's activities *e.g.* employees, end users, and local communities. Scoring was established taking into account the scale, scope, remediability and likelihood of risks associated with the topic. This assessment was based on interviews with internal experts in each domain;
- impact on the Company or financial materiality (bubble size): The assessment of the potential impact of ESGrelated topics on the Company's financial performance took into consideration the degree of risk associated with identified ESG-topics topics. Scoring was derived from the Company's enterprise risk management ("ERM") system and complemented by interviews with representatives from the Company's top management.



#### V. Stakeholder Engagement

The Company's approach to sustainability is built on constant engagement with its stakeholders. Key stakeholder groups, in line with International Aerospace Environmental Group recommendation for the sector, include employees, customers, suppliers, industrial partners (including energy providers), social partners, investors, NGOs, authorities / governments / policy makers, industry associations, MRO (maintenance, repair and operations) providers, airports, and the community at large. Dialogue with numerous stakeholders helps the Company progress its sustainability ambition. In addition, it has formalised a number of opportunities to exchange more widely with its stakeholders. For instance, beyond materiality assessment, the Company meets at least twice a year with social partners to review sustainability topics (see "– 1.2.12 Social Dialogue"). Besides, the Company established the Airbus Supplier Sustainability Council in 2022 (see "– 1.2.15 Responsible Supply Chain"). It organised other events where sustainability topics were addressed during the year, such as the Capital Market Day and the Airbus Summit. Additionally, it participated in numerous events such as air shows or conferences, which fostered dialogue on sustainability matters with a large number of external stakeholders including investors, customers, media, NGOs, institutions, policy makers, and other industry or value chain partners.

### VI. Governance

Conscious of the strategic importance of sustainability, the Company has defined governance at the highest level. Oversight has been established at the Board of Directors level with the Ethics, Compliance and Sustainability Committee ("**ECSC**"). For further information about the ECSC, see "– Corporate Governance – 4.1 Management and Control". The ECSC is responsible for assisting the Board of Directors to oversee the Company's:

- Culture and commitment to ethical business, integrity and sustainability;
- Ethics and Compliance programme, organisation and framework for the effective governance of ethics and compliance, including all associated internal policies, procedures and controls; and
- Sustainability strategy and effective governance to ensure that sustainability-related topics are taken into account in the Company's strategy and objectives.

Under the Board Rules, the Board of Directors delegates the day-to-day management of the Company to the CEO, who, supported by the Executive Committee, makes decisions with respect to the management of the Company, including sustainability. The Executive Committee has the responsibility to provide top level expectations and direction, while overseeing and validating the sustainability strategy. This entails validating sustainability targets, including those integrated into the Top Company Objectives.



The Executive Committee is supported by several committees or boards linked to the Company's four sustainability commitments:

- the Environment Executive Steering Committee, the Inclusion & Diversity Advisory Board, the Product Safety Board as well as the Occupational Health and Safety Governance Board (created in 2022; see "– 1.2.9 Health and Safety"), all chaired by Executive Committee members;
- the Steering Committees of the Human Rights and Sustainable Supply Chain Roadmaps, both sponsored by Executive Committee members.

Other sustainability topics such as business integrity are brought directly to the attention of the Executive Committee. Where relevant, additional elements of governance linked to specific topics are explained in the governance sections of this report. **Organisation and policy framework:** The sustainability & environment team put in place in January 2020 at corporate level has continued to develop and expand. Its mission continues to focus on:

- Setting the ambition level regarding the Company's environmental and social commitments;
- Identifying the levers to achieve this ambition;
- Enabling the business to deliver this ambition across the full value chain;
- Engaging employees on sustainability;
- Providing clarity on ambition and progress to internal and external stakeholders;
- Coordinating with relevant functions the performance and reporting on progress with regards to the four commitments.

While the sustainability & environment team has a Company-wide role to provide direction and check regularly on advancements across all sustainability topics, there are for each of those topics (e.g. health and safety, inclusion and diversity, human rights, etc.), related functions, departments or "roadmaps" (multi-functional teams addressing cross-functional sustainability topics) driving their continuous improvement. These teams are for the most part supported by dedicated policies which are referred to in the Company's Code of Conduct – a single reference intended to guide daily behaviour and help employees resolve the most common ethical and compliance issues that they may encounter. The Code of Conduct applies to all of the Company's employees and directors, regardless of their job title, responsibilities, seniority, or location, within every subsidiary or joint venture where the Company has control. **Incentivisation and remuneration:** The Company also believes the integration of sustainability criteria into its reward mechanisms is an important enabler for accelerating its sustainability ambition. A sustainability criterion is integrated into the common collective component of the CEO's variable remuneration, accounting for 20%, see "– Corporate Governance – 4.2.1 Remuneration Policy". This principle also applies to the other members of the Executive Committee who do not serve on the Board of Directors, and to a large extent to executives and "Level IV" managers employed at the Company. Other criteria also apply to all employees as summarised below:

Variable remuneration component	Objective / KPI (s)	Weight (s)	Population
- Collective performance	Health and Safety FR1 Reduction of CO <sub>2</sub> emission	10% 10%	"Level IV" Managers and Executives (around 4,500 employees)
- Success sharing	Health and Safety FR1	c. 5%	Around 115,000 employees
- Individual performance	Ethics & Compliance Functional sustainability objectives	Over 10% Individualised	All employees entitled to an individual bonus (around 50,000 employees)

### VII. Airbus' Way Forward: Vigilance Plan

The Company is determined to conduct its business responsibly and with integrity. It is convinced that promoting responsible business conduct within its value chain is key to sustainable growth. The Company's vigilance plan includes measures to identify risks and prevent serious impacts related to sustainability resulting from the Company's own operations and from its suppliers and other contractors (including subcontractors). As far as its own operations are concerned, the Company has adopted internal policies and management tools to perform the monitoring, assessment, mitigation and reporting of risk and compliance allegations, which are embedded into the Company's culture and processes. For the Company's vigilance plan for its supply chain, see "– 1.2.15 Responsible Supply Chain", which shall be deemed to be incorporated by reference and form part of this plan.

**Enterprise risk management and internal audit:**With regards to risk management, sustainability risks and opportunities are fully embedded in the Company's ERM system. For further information on ERM, see "– Corporate Governance – 4.1.3 Enterprise Risk Management System". For further information on the Company's risks, see "– Risk Factors". Internal audits are also performed regularly across the Company, including on sustainability topics. External audits are performed in line with certification requirements, as detailed in the related material topic sections.

Sustainability competencies and employee engagement: Raising awareness, developing competencies and engaging employees are essential to preventing and mitigating sustainability risks and maximising opportunities. On this matter, the Company offered employees more than 900 online and inperson training opportunities in 2022, ranging from ethics and compliance to export control, health and safety, product safety, cyber security, internal controls, inclusion and diversity, quality and customer centricity, sustainability awareness and more. Training courses linked to sustainability topics were integrated into the 2022 mandatory training list for Company employees. Specific information on training is covered in the related material topic sections. Affiliates: All Company controlled affiliates are expected to deploy similar internal policies by applying the Company's directives. A company-wide single directive defines rules, processes and procedures applicable to the Company's affiliates and their respective boards, directors and officers. Its enforcement is supported by the Directors' training programme which was delivered to 117 people in 2022 over eight full-day digital sessions, as well as on-boarding sessions performed for newly appointed managing directors of controlled affiliates. The single directive assists the Company's affiliates in effectively fulfilling their responsibilities, while assuring the Company's ongoing commitment to high standards of corporate governance. It was built on the basis of Company related internal policies including, but not limited to: the Company's Code of Conduct, International Framework Agreement, Agreement on the European Works Council, Supplier Code of Conduct, Health & Safety Policy, Environmental Policy, the Company's Anti-Corruption Policy and related directives. An online Internal Controls Self Assessment ("ICSA") is completed on an annual basis by the controlled affiliates to self-assess their internal controls, including how they relate to the environment, health and safety, human resources, governance, finance, procurement and compliance requirements in order to identify any gaps and define remedial action plans as required. Controlled affiliates can update the self-assessment on a quarterly basis based on their progression. Following ICSA, internal verifications are carried out by the respective corporate functions to validate answers and, when gaps are identified, develop improvement measures jointly with controlled affiliates to enhance their conformity level. In 2022, 81 controlled affiliates were selected to perform such verifications. Verifications are run every three years at least, and more frequently when ICSAs evidence material gaps. The Company's controlled affiliates are also asked to regularly evaluate risks via the Company's ERM system, and to regularly monitor them as part of their risk assessment process.

	Priority	risk in the scope of
RISK MAPPING	The Company	Suppliers and Contractors
ENVIRONMENT		
Climate change	<b>v</b>	~
HUMAN RIGHTS		
Impacts related to products and services	<ul> <li>✓</li> </ul>	
Impacts related to diverse and inclusive workplaces	<b>v</b>	~
Risk of forced labour		V
Impacts related to sourcing of raw materials		V
HEALTH AND SAFETY		
Exposure to hazardous substances and materials	<b>v</b>	V
Working environment	v	V
In situ contractor health and safety management	V	V
Mental health and wellbeing	V	

Complementing the materiality assessment described further above, the Company reviewed in 2022 the list of its priority sustainability risks as shown above to help prioritise its actions. This process complements, and is fully integrated into, the Company's ERM process. It is based on contributions and inputs consolidated from a wide range of stakeholders and resources. This includes desktop research, interviews with key internal stakeholders and verification with internal and external stakeholders. The human rights risks identified were complemented and cross-analysed with product life cycle assessments – including sectoral inputs – and the Company's top health and safety risks.

**Procedures for regularly assessing the situation of relevant subsidiaries, contractors and suppliers:** The table below summarises effective procedures for regularly assessing the situation of relevant subsidiaries, contractors and suppliers. Specific relevant complementary information can be found in the respective material topic sections.

	The Company				Suppliers ar	nd Contractors
	ICSA (Self assessment)	Internal assessment / audit	External audits (e.g. ISO)	Management system	Self assessment	Company (or <i>via</i> 3 <sup>rd</sup> party) assessment
Environment	~	~	✓ ISO 14001 <sup>(1)</sup>	~	~	~
Health and Safety	~	~	✓ ISO 45001 <sup>(2)</sup>	<b>v</b>	~	~
Human Rights			<b>~</b>		~	<b>~</b>

(1) 88% workforce currently covered.

(2) 25% workforce currently covered.

Prevention and mitigation actions: the table below summarises transversal mitigation / preventive actions.

		The Company				liers and Contractor	S
	Training	Whistleblowing system (see below)	Code of Conduct	Policies / directives	Contractual terms and conditions	Whistleblowing system	Supplier Code of Conduct
Environment	~	~	~	~	~	~	~
Health and Safety	~	~	~	~	~	~	~
Human Rights	~	~	~	~	~	~	~

Alert / grievance and whistleblowing mechanism: The Company is committed to maintaining a "speak up" culture, by promoting an open and trusting dialogue with employees at all levels. All employees are encouraged to express their views, defend their opinions, and point out unacceptable behaviour – especially behaviour that violates the Company's Code of Conduct. Employees can raise concerns with their line manager, their human resources business partner, a legal and compliance representative, or through the Company's "OpenLine" hotline (www.airbusopenline.com). OpenLine is anonymous where legally permissible. It covers all sustainability topics and is also available to external stakeholders including, affiliates and suppliers. The Company endeavours to ensure that the procedures to assess, investigate and manage allegations are well-aligned throughout the Company. For further information, see "– 1.2.14 Business Integrity". Monitoring system: The table below shows an overview of the monitoring system in place. More detailed descriptions, as well as performance measures and analysis, can be found in the respective material topic sections.

	KPIs	Responsible management body	Supervisory committees	Controls	
Environment Operations Use of Products	CO <sub>2</sub> Scope 1, 2, Water, Waste Delivered aircraft CO <sub>2</sub> efficiency metric	S&E Department / Environmental Roadmap		ERM, internal audit	
Health and Safety Lost time injury frequency rate		Health and Safety Department	See	ERM, internal audit	
Human Rights	Nb of social assessments % of findings closed within 18 months	S&E Department / Human Rights Roadmap	governance chart in governance section above	ERM, site social assessments and supply chain assessments	
Supply Chain	% suppliers at risk % action plan launched	Procurement / Sustainable Supply Chain Roadmap		ERM, audits Self questionnaires	

# Lead the Journey Towards Clean Aerospace

## 1.2.2 Climate Change

#### I. Introduction

In line with the Company's purpose, "pioneering sustainable aerospace for a safe and united world", and its aim to lead the transition of the air transport sector towards its net-zero carbon emissions aspirational goal, the Company's foremost ambition as an aircraft manufacturer is to bring the first hydrogenpowered commercial aircraft to the market by the middle of the next decade, and to play a leading role in the decarbonisation of the aviation sector. In parallel, the Company is investing large resources into examining and reducing the impact of its products in operation together with all actors within the aviation sector. Consideration of greenhouse gas ("**GHG**") emissions throughout the value chain, which are predominantly carbon dioxide (**CO**<sub>2</sub>) emissions, is a key focus for the Company's analysis of its contribution to climate change. The non-CO<sub>2</sub> effects of aircraft operations are also being studied in order to determine their potential contribution to the climate (see Transition plan – Product stewardship).

Others

TCFD Vigilance

plan

SDGs

9-12-13-17

Highest governance body(ies) involved	Board of Directors / ECS Executive Committee / E		cutive Steering	Committee		
Related corporate policies	Environmental Policy, Co	de of Conduct				
Management system certifications / labels	EMS – Environmental Ma SBTi-validated emissio		em, ISO 14001	– 88% of work	force covered	
KPIs	Target	2015 baseline	2021	2022	2022 vs. 2021	2022 vs. baseline
CO <sub>2</sub> e <sup>(1)</sup> Scope 1 & 2 (ktons)	<b>2030: -63%</b> in line with 1.5°C pathway, and neutralising residual emissions	1,126	809	762	-5.8%	-32%
Energy from stationary sources <sup>(2)</sup> (GWh)	2030: -20%	3,108	2,717	2,594	-4.5%	-16.5%
CO <sub>2</sub> e Scope 3 intensity Delivered aircraft efficiency intensity (gCO <sub>2</sub> /km.pax)	2035: -46%	88.8	66.3	64.4	-2.9%	-27%
Supply chain CDP engagement	"Maintain at least 75% volume of suppliers invi who have respon	ted to CDP	68%	78%	+10p.p.	
Other key metrics (More metrics a	vailable in the ESG Data B	Board)	2021	2022	2022 vs. 2021	
Scope 3 – Cat 11 – commercial aircraf (CO2e ktons)	t – SAF as per IEA-SDS sce	enario	400,611	425,454	+6.2%	
Scope 3 – Cat 11 – commercial aircraf (CO₂e ktons)	t – "no SAF" scenario		458,738	494,893	+7.9%	
Scope 3 – Cat 11 – other products (inc CO2e ktons)	I. military aircraft and helicc	pters,	9,343	10,703	+14.5%	
Scope 3 – Cat. 1 – Purchased goods a	and services (CO2e ktons)		8,439	N/A	N/A	
CDP Rating			A-	A-	Stable	
Percentage of responding suppliers to	the CDP scoring A or B		53%	66%	+13p.p.	
Remuneration	CO2 performance include Targets (on TCO scope): -					
KPI assumptions	Metrics: see "– 1.2.17 ES <sup>(1)</sup> CO <sub>2</sub> equivalent (" <b>CO<sub>2</sub>e</b> " <sup>(2)</sup> Energy consumption fr	').	0		an".	
Additional resources	Environmental Policy Stai CDP Climate Change Qu 2050 J, IEAG – GHG Rep Clean Sky initiative J, SE together with ISAE-SUPA	estionnaire on A porting Guidance SAR initiative ¥,	arbus.com <b>≌ ar</b> e <b>≌,</b> IEA – Aviati CEDAR Chair "	id on CDP wel on report <b>`≥</b> , IF Chair for Eco-	bsite <b>`⊎</b> , ATAG V PCC AR6 repor Design of Aircr	Vaypoint t <b>`</b> ≌,
Additional resources Climate change is considered financially material topic and is one (see "– Risk Factors - Environment Safety Risks"). Impact materiality w	CDP Climate Change Qu 2050 J, IEAG – GHG Rep Clean Sky initiative J, SE together with ISAE-SUPA by the Company as a of the top Company risk , Human Rights, Health &	estionnaire on A porting Guidance SAR initiative J, VERO J, ATM de a the compr s 2022 in th & validation	arbus.com <b>≌ ar</b> e <b>≌,</b> IEA – Aviati CEDAR Chair "	d on CDP well on report , IF Chair for Eco- potential by Eu pe 1, 2 and 3 of the Compa -Based Targe	bosite ), ATAG V PCC AR6 repor Design of Aircr rocontrol ) B screening co any submitting et initiative ("SI	Vaypoint t ¥, aft" pmpleted targets fo <b>BTi</b> "), usir

SASB

Energy Management
Fuel Economy & Emissions in Use-Phase

**CLIMATE CHANGE** 

GRI

302 Energy 305 Emissions

While Scope 1 & 2 represent less than 0.2% of total emissions each, Scope 3 category 11 – Use of sold products – has been identified as highly material for the Company, representing above 90% of total emissions. The second most material was Category 1 – Purchased goods and services, representing around 2.5% of total emissions (see figures in table below). For those categories, more precise methodological inventories have been developed (see "– 1.2.17 ESG Data Board – Environmental performance").

Scope 3 – Use of sold products – commercial aircraft: >90% Scope 3 – Use of sold products – other products: <3% Scope 3 – Purchased goods and services: <3% Scope 1 & 2: <1% Scope 3 – Total of other categories: <1%

 $CO_2$  emissions from commercial aircraft in operation appear to be the most material category. According to both the Intergovernmental Panel on Climate Change (IPCC) and the International Energy Agency (IEA), air transport represented over 2% of global man-made GHG emissions in 2021. While this makes the decarbonisation of aircraft operations the absolute priority, addressing emissions from upstream industrial operations, including the Company's own, is also seen as an important objective. In this context, the Company's roadmap to decarbonisation is intrinsically linked to the entire sector's. While the Company has a direct and critical role in developing and providing technical solutions, the concomitant development of adapted ecosystems will also be a key success factor, which the Company intends to facilitate and enable.

In addition, in order to better meet stakeholders' expectations and develop its own climate strategy, the Company adheres to the CDP (formerly Carbon Disclosure Project), SBTi and TCFD initiatives. In 2022, the Company's approach to climate change was rated A- by the CDP for the third consecutive year. In addition, the Company has recently set its first near-term science-based targets to reduce emissions on all scopes, in line with a 1.5°C temperature pathway for its Scope 1 & 2 emissions, which were submitted to SBTi in June 2022 and validated in January 2023. The following sections gather information related to the four pillars of the TCFD framework, of which the Company has been a supporter since December 2020.

#### II. Governance

#### **Environmental Policy**

The Airbus Environmental Policy is the top level definition of the guiding principles, vision, mission and associated initiatives for the environment. The policy applies company-wide, including to affiliates where the Company owns more than half of the voting rights or the right to appoint the majority of the board directors (to the extent that the shareholders agreement and/or the level of control in force in each relevant affiliate allows it). The policy also covers the Company's employees and contractors while at the Company's sites or at work under the responsibility of the Company. It takes a holistic approach to measuring and acting upon the Company's environmental performance by assessing the environmental impact of internal operations, as well as providing capabilities to the Company's customers to reduce the

impact of the products in operation. This also means introducing a lifecycle perspective and mitigating the risks and impacts at all stages of the life-cycle: from the procurement of raw materials, through the design and manufacturing of products, to their inservice life until their retirement.

#### **Organisation and Responsibilities**

Two main management structures are relevant for the governance of sustainability matters and climate change: the Board of Directors and the Executive Committee.

As mentioned earlier, the Board of Directors is supported by the ECSC. In practical terms, the ECSC, as a committee of the Board of Directors, oversees strategic decision-making and the execution of the approved sustainability strategy, including areas such as innovation and environmental and climate action.

In 2022, the ECSC reviewed and provided guidance on a wide variety of climate-related topics, including the SBTi targets, SAF, and decarbonisation of the supply chain.

To support the Executive Committee in environmental matters, especially climate-related, an Environment Executive Steering Committee ("**EnC**") was established in 2019. The EnC is composed of members of the Executive Committee and senior executives company-wide responsible for environmental topics. It meets once a month to review progress and take decisions on all matters related to environmental strategy. The EnC reviews climate change related topics, including the progress on meeting objectives to reduce GHG emissions, the decarbonisation strategy and climate-related risks.

Environmental operations are led by the Sustainability & Environment department (described earlier), whose role is to guide the business on environmental matters and to set the policy and deploy, drive and improve the Environmental Management System ("**EMS**") throughout the Company.

The Company's EMS is based on ISO 14001:2015. It was recertified in November 2022, having previously confirmed by certification surveillance audits in 2020 and 2021. The Company's environmental strategy is implemented operationally by dedicated multi-functional teams at corporate and/or divisional level. These cover topics such as industrial and site impact, product operation, supply chain or chemical substances.

#### **Disclosure of Environmental Indicators**

The Company actively monitors its environmental data throughout the organisation in order to measure the environmental impact of its operations, track its performance and communicate information on environmental matters to internal and external stakeholders. Since 2010, environmental data published by the Company has been verified by external auditors. This data is included in the ESG data board at the end of this section.

# Capturing Emerging Regulatory Requirements, Stakeholder's Expectations and Trends

In order to be aware of fast-evolving sustainability regulations, requirements and expectations that could impact its business, a "Sustainability Regulatory Intelligence" team monitors regulatory developments with a view to understanding, evaluating, anticipating and preparing for legal and regulatory requirements that apply to the Company's activities and products. This Sustainability Regulatory Intelligence team covers sustainability-related topics, including: environment, human rights and sustainable finance.

#### III. Risk Management

Environmental risks and opportunities are managed following the Company's ERM system. A specific sustainability and environment ERM plan integrates additional requirements, defined within the ISO 14001:2015 certified EMS, and provides a set of rules applicable company-wide, to ensure a consistent management of environmental risks and opportunities.

Relevant criteria for the evaluation of environmental risks and opportunities include: financial impact, impact on environmental performance, and impact on EMS certification, as well as legal, supply chain and reputational aspects.

Risks and opportunities are reported quarterly to the Executive Committee of the Company and of its Divisions, including climate-related risks. Top risks are consolidated at Company level to be brought to the attention of the Board of Directors and reviewed semi-annually.

#### **Climate-Related Risks and Opportunities**

In accordance with TCFD recommendations, the Company is strengthening its ERM risk identification process for climate-related risks and opportunities, incorporating climate scenario analysis. Climate-related risks (adaptation and mitigation) shall be deemed to be incorporated by reference and form part of the non-financial information. The Company used three temperature climate scenarios: 1.5°C, 2°C and 3°C; and three time horizons: short-term (**\*ST**<sup>\*</sup>, around 2025), medium-term (**\*MT**<sup>\*</sup>, around 2035) and long-term (**\*LT**<sup>\*</sup>, around 2050) in identifying climate-related risks and opportunities. The assessment of risks and opportunities identified by the Company is subject to revision as the methodology and process further mature.

Climate risks and methodology (including description of used scenarios) are described in "– Risk Factors – Environment, Human Rights, Health & Safety Risks". They are complemented by the following opportunities identified:

- energy diversification energy source: Exploring and identifying new business opportunities in the field of renewable and lowcarbon energy (incl. through partnerships and collaboration with stakeholders) in order to position the Company in the energy value chain and contribute to the Paris Agreement temperature goals;
- demand for energy-efficient products market: Demand for more energy-efficient products (driven by increased energy costs, carbon pricing and voluntary climate commitments) or products allowing the use of other energies could lead to an accelerated airline fleet replacement and to new business lines;
- growing market for Earth observation, atmospheric and weather data monitoring services – Products and services: Increased need for Earth observation, atmospheric and weather data services (including but not limited to the following sectors: aviation, agriculture, finance and insurance) could increase market demand for certain products and services of the Company, and lead to the creation of new business opportunities.

The outcome of the Company's qualitative analysis is synthesised in the following table:

Company's climate-related risks and opportunities mapping	Climate scenario / time horizon(s) where risk or opportunity likelihood is considered mediu or high, based on Company's qualitative analysis			
RISKS (see "- Risk Factors" for full description)	1.5°C	2°C	3°C	
Transition – Technology				
Transition – Market				
Physical – Chronic		$\blacktriangleright \blacktriangleright \blacktriangleright$		
Physical – Acute	$\blacktriangleright \blacktriangleright \blacktriangleright$	$\blacktriangleright \blacktriangleright \blacktriangleright$		
OPPORTUNITIES				
Energy source	•••	$\blacktriangleright$		
Market				
Products and services		$\blacktriangleright$		

#### ▶ ▶ : ST - ▶ ▶ : MT - ▶ ▶ : LT

Mitigation actions the Company has engaged, including to address these risks and opportunities are presented in the following "IV. Transition plan" section.

#### **IV. Transition Plan**

Based on identified risks and opportunities, the Company has established a transition plan covering its industrial operations, products and services, supply chain, employees and communities, including relevant targets, against which performance is monitored and reported. Regarding GHG emissions, this plan was based on a scientific approach and is consistent with the aviation sector's decarbonisation longterm aspirational goal of reaching net-zero carbon emissions by 2050. Its success will depend on coordinated collaboration with numerous players in the sector.

The Company strives to have the aviation sector engaged to work towards and contribute to a just transition to a low-carbon economy, whereby air transport's decarbonisation journey is fair and inclusive. According to the International Energy Agency. based on the remaining global carbon budget and the share allocated to air transport, air transport can grow at a certain level and meet the Paris Agreement objectives. This relies in part on technological developments to improve the efficiency of air transport, in which the Company has a critical role to play. This approach also echoes "net zero carbon 2050" ambitions from international sectoral bodies such as the Air Transport Action Group (ATAG), as well as the UN specialised civil aviation body, the International Civil Aviation Organization. This is consistent with the Company's mid-term target setting, covering all three scopes, and with its core product policy that focuses on developing and delivering aircraft with lower carbon emissions while engaging with the energy ecosystem (see section 2. Product stewardship).

The cost of such a transformation of the sector is expected to be substantial. In particular, the carbon price (through taxation, emissions trading and crediting schemes) and the extra cost for SAF and/or higher investments are likely to materially impact business models of operators. However, even if reportedly difficult to predict, according to a study published in 2022 by ATAG named "What will it cost to get to net-zero carbon for global aviation?", these extra costs could be offset to a large extent by more efficient operations, especially where markets are developing. This could mean limited consequences on air fares, with differences across regions. Ultimately, the overall affordability of air travel could remain relatively similar, and so; access to air travel should be preserved for the greatest number of people, according to the report.

The required transformation of the sector also implies the emergence of new technologies and associated ecosystems, with expected impacts on jobs and required skills. Preparing the workforce for such changes will be both a social duty and an important success factor. Conversely, if uncontrolled, the development of these technologies and energies could have undesirable side effects, such as inappropriate land use impacting local communities and human rights. The Company will strive to influence the ecosystem to consider and avoid these impacts, and to engage accordingly with any relevant stakeholders in constant dialogue.

#### 1. Industrial Operations

		Commitments	2022 Progress
CO₂ emissions Scope 1&2 Absolute figures	2030	<b>Target -63%</b> (SBTi-validated) vs. 2015 neutralisation of residual emissions aligned with 1.5°C pathway	-32%
	2022	Target (TCO scope): -5% vs. 2021	2022: -8.5% reported
	2023	Target: 687 ktonsCO2e (-0.9% vs. 2022)	(3.5p.p. overachievement)
Energy consumption Absolute figures	2030	Target -20% vs. 2015 from stationary sources	-16.5%

The Company has defined targets and ambitions for its own operations.

#### CO<sub>2</sub> emissions:

- reduce direct (scope 1) and indirect (scope 2) net GHG emissions by 63% by 2030 compared to 2015 across the whole Company reporting scope. This target is in line with a "1.5°C" pathway and was validated by SBTi in January 2023. As an additional voluntary commitment, the Company has committed to compensating all residual emissions for scopes 1 & 2 from 2023 and gradually switching to using only carbon removals from 2030 and onwards;
- beyond the mid-term plan, the Company's ambition is to pursue reducing emissions aligned with a 1.5°C trajectory towards 2050. In order to do so, it is evaluating the future application of the SBTi Net-Zero standard and removing residual emissions as an additional voluntary commitment;
- interim targets are set in line with the Company's 2030 roadmap. They refer to a material sub-scope of its operations

representing 89% of total reported emissions in 2022, on which the Company can have a more direct control and influence (see below). This target was set in absolute value at 687kt  $CO_2e$  for 2023 (or -0.9% vs. 2022) on a scope extended to another four sites.

For performance monitoring purposes, the Company refers to Scope 1 & 2 market-based proxy – "market-based (locationbased net of REC)", i.e. location based with purchased guarantees of origin deduced. The Company is working towards improving data collection and market-based methodology implementation. Meanwhile, this metric is used by the Company to measure its progress towards its 2030 target, in order to be able to take into account the contribution of its electricity sourcing on its industrial decarbonisation target. This refining of methodology is expected to trigger restatements in the coming years, including that of the 2015 baseline.

#### Energy:

 reduce final energy consumption from stationary sources and electricity by 20% by 2030 compared to 2015 across the whole Company reporting scope. In order to deliver its ambitions, the Company has developed a comprehensive action plan for both stationary (groundfixed assets) and mobile sources (vehicles such as cars, trucks or aircraft). This takes into account both efficiency and decarbonisation measures, complemented by an offset strategy for residual emissions.

This roadmap was further strengthened in 2022, and, together with proof points, can be synthesised as follows:

	Stationary sources ~70% of energy consumption (e.g. heating, cooling, manufacturing processes)	Mobile sources ~30% of energy consumption (e.g. ground vehicles, "Beluga" air transport operations, flight test)
Energy efficiency measures	<ul> <li>Substituting energy-intensive assets by energy-efficient ones and optimising energy consumptions. In order to meet the -20% target by 2030, a portfolio of projects was identified and phased, including low-energy lighting, improved insulation, voltage management, energy-efficient heating and cooling or optimised ventilation system, as well as enabling projects such as extending metering network, and enhancing energy monitoring solutions.</li> <li>In 2022, 17,500 fixed phones were removed across European sites. In France, it represented electricity savings of 920MWh.</li> <li>The installation of a compressed air management system in Donauwörth has saved approximately 150MWh.</li> <li>In Broughton, <i>automatic standby</i> in Paint Shops during weekends and shutdowns has already led to energy saving of 340MWh.</li> <li>In the context of the energy crisis in Europe, the Company undertook a number of actions to contribute to the collective effort as a corporate citizen. This included reducing heating systems temperature by 1°C in its European sites, reducing heating device energy consumption by about 7%, and diverting from the use of gas to other sources of energy where possible in German sites.</li> </ul>	<ul> <li>Switching to lower emission vehicles where possible and avoiding emissions through better planning of flights and logistics.</li> <li>Since 2022, new Beluga jigs and tools have enabled each logistic flight to transport two A350 wings instead of one previously.</li> <li>Deployment of Airseas Seawing (see hereafter "other initiatives") for vessels: the experiment on the "Ville de Bordeaux" transatlantic logistic vessel started in December 2021 continued in 2022.</li> </ul>
Transition to low carbon energy sources	Ambition to secure at least 90% renewable or low-carbon electricity direct supply to all sites in Europe before 2030. This will be achieved with the implementation from 2023 of power purchase agreement (PPA) contracts and a combination of local projects (wind, solar), complemented by electricity generated from nuclear power. The amount of electricity purchased through the PPA contracts will increase progressively. - The renewable power purchase agreement (PPA) project launched in 2020 reached a major milestone in 2022 with the validation of renewable and low-carbon power purchase requirements as well as finalising the selection of suppliers. The Company is making progress on contracting for 2023 and 2024.	Using lower carbon fuels (e.g. SAF). The share of SAF used in the Company's own operations will progressively increase to at least 30% by 2030. The Company set an interim target of 10% in 2023 for its commercial aircraft activities and its Helicopters Division. This will concern flight tests, delivery flights and logistic flights (Belugas). In addition, the Company also started using sustainable fuels for its maritime logistics. - Since 2019, SAF has been used in the
	<ul> <li>All remaining purchased electricity in Europe will be covered by guarantees of origin (GoOs) from 2024. In 2030, this will represent a maximum of 10% of consumed electricity.</li> <li>Since 2019, the share of electricity consumption from industrial operations in Europe which is covered by GoOs has increased annually by 10%, exceeding 40% in 2022.</li> <li>In addition, the Company is investigating similar opportunities in other regions (e.g. USA, China).</li> </ul>	<ul> <li>operation of the Company's Beluga transport aircraft for the purpose of internal logistics.</li> <li>In 2022, flight test activities in both Divisions started using SAF. In total, an estimated 4,823 tons CO<sub>2</sub> were saved during the year when compared to conventional kerosene.</li> </ul>
	<ul> <li>More efficient heating systems energy sources.</li> <li>The installation of a combined heat and power plant (CHP) in Donauwörth led to a further saving of 1,800t of CO<sub>2</sub>.</li> <li>An <i>Enthalpy Recovery</i> project in Illescas and energy consumption by 1,089MWh resulting in about 380t CO<sub>2</sub>e saving.</li> </ul>	

1.2 Non-Financial Information

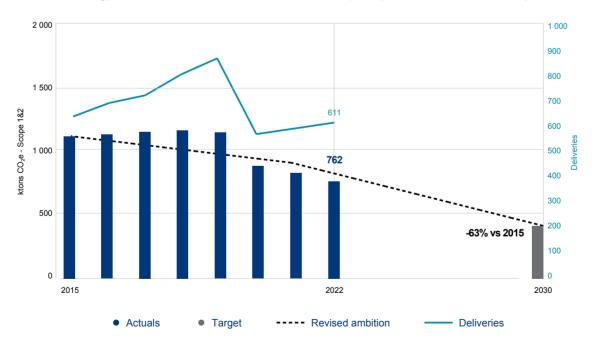
Carbon offset strategy	The Company has committed to remove 100% of its residual emissions by 2030, which will represent around 400kt CO <sub>2</sub> e in 2030. It will start with compensating all remaining emissions from 2023, with a gradual phase-in of carbon removal solutions to cover 100% of residual emissions by 2030. Both nature-based and technology-based solutions are considered, in alignment with the Intergovernmental Panel on Climate Change reports.
	Since 2019, the Company has introduced a mechanism to compensate for its business travel emissions based on the concepts of additionality, real (permanent) reduction, prevention of double counting, prevention of overestimation and no additional harm. As a minimum, the carbon offsets purchased by the Company are certified by the Gold Standard or Verra or Verified Carbon Standard or Climate, Community and Biodiversity Standards and the supplier needs to show proof of how each one of the mentioned criteria was met. In addition, understanding that these carbon offsetting programmes may have gaps in their methodologies, additional proof is requested of how such gaps are managed by the provider. Moreover, societal aspects are considered, such as prevention of child labour, respect of human rights and relations with the communities surrounding the projects.
	<ul> <li>The volume of offsets required in 2022 was around 45ktCO<sub>2</sub>e procured through offset producer South Pole in the form of a cluster of compensation and removal projects: aforestation (VCS), landfill gas and waste gas (GS-VER), forest conservation (VCS-CCBS). This contract with the South Pole has been reviewed to cover the full volume of 2023 residual emissions, estimated to be over 700kt CO<sub>2</sub>e.</li> <li>In addition, the Company plans to secure 2024-2030 volumes well in advance. Terms will meet underlying principles of progressive transition towards 100% removals, as well as a relevant mix of nature-based and technology-based solutions.</li> <li>In 2022, to foster tech-based solutions development, the Company has partnered with 1PointFive, a US company, and has pre-purchased 100,000 tons of carbon removals per year over four years – or 400,000 tons in total – as part of an initial offtake. A portion of these volumes will be allocated to the Company's scope 1 &amp; 2 offset strategy.</li> </ul>

As an enabler for consistent decision making, the Company uses an **internal carbon price** to support investment with positive energy and  $CO_2$  reduction impacts on operations. In 2021, this price was updated from 30  $\in$ /tCO<sub>2</sub> to **150**  $\in$ /tCO<sub>2</sub>,

giving a clear signal to project leaders on the importance of  $CO_2$  footprint reduction and enabling an acceleration of project portfolio implementation.

### Tracking Progress and Performance

In 2022, scope 1 & 2 GHG emissions have decreased by around 5.8% (-8.5% on TCO scope), exceeding the target, primarily due to four factors: the acceleration of energy saving investments and of SAF usage (that reached over 3% of the Company's total aircraft fuel consumption (see above)), the lower-than-planned industrial ramp-up, the deployment of additional energy saving measures in the context of the energy crisis, as well as clement weather conditions especially over the last months of the year.



тсо	Target	2021	2022	YoY Change
CO2e (in ktons)	-5%	741	678	-8.5%

Verified by EY®, based on limited assurance.

The TCO scope is reviewed annually. It covered 89% of total emissions in 2022. Data were updated to reflect change in TCO scope accordingly. Geographical scope: In 2022, **48 sites**. Scope of metrics: Scope 1 & 2 and notably excluding refrigerant leakage, electricity on site from CHP, emissions due to processes, as well as excluding DFO for 12 sites and heating for one site representing less than 4 ktons CO<sub>2</sub>e in total. Scope 2 is location based with purchased guarantees of origin deduced.

Additional performance metrics are disclosed in "- 1.2.17 ESG Data Board - Environmental performance".

#### 2. Product Stewardship

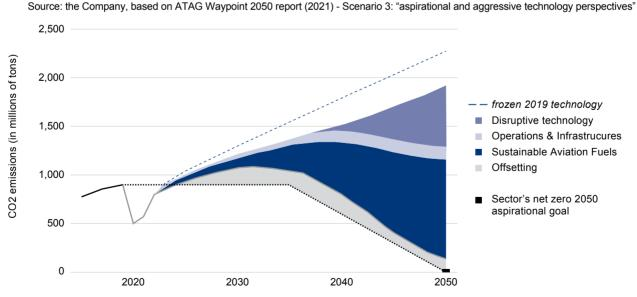
		Commitments	2022 Progress / performance	
<b>CO</b> <sub>2</sub> <b>e Scope 3 intensity</b> Delivered aircraft efficiency (gCO <sub>2</sub> /km.pax)	2035	<b>Target -46%</b> vs. 2015 SBTi-validated	<b>-27%</b>	
	2050	Support sector's "net zero CO2 ambition"	60% achieved-to-target	

In 2022, the Company defined a target for its Scope 3 category 11 (use of sold products) for commercial aircraft products, covering over 90% of its total emissions:

- CO<sub>2</sub>: reduce scope 3 (category 11 use of sold product) for commercial aircraft by 46% in terms of CO<sub>2</sub> per passengerkilometre. This target, alongside the Company's scope 1 & 2 target, was validated by SBTi in January 2023, showing the Company's GHG reduction targets are aligned with the goals of the Paris Agreement adopted at COP21 in December 2015. It was set based on the carbon budget allocated to aviation by the International Energy Agency in its Sustainable Development Scenario (SDS);
- this is a physical intensity target, in line with the SBTi recommendations, and highlighting the importance of technology and aircraft carbon efficiency for the

decarbonisation of the sector. The metric is based on the Company's corresponding scope 3 Use of Sold Product for commercial aircraft. In alignment with SBTi methodology, it now includes emissions from upstream fuel production and predicted average SAF usage over the aircraft lifetime as per IEA SDS (ETP 2020) scenario. See "– 1.2.17 ESG Data Board – Environmental performance" for detailed methodology.

The Company is committed to contributing to meeting the Paris Agreement targets and to taking a leading role in the decarbonisation of the aviation sector in cooperation with all stakeholders. Consequently, the Company is developing a multifaceted climate-impact programme for commercial aircraft. This includes a focus on new aircraft technology development, SAF, hydrogen, air traffic management (ATM) solutions, and carbon removal solutions.



## The aviation industry's roadmap towards carbon neutral emissions by 2050

#### **Aviation Industry Targets**

The efforts of the aviation sector to reduce its environmental footprint started decades ago, with significant achievements to report. Since the 1990s, the sector has improved significantly the fuel and CO<sub>2</sub> efficiency of subsequent generations of aircraft, thereby reducing CO<sub>2</sub> emissions per revenue passenger kilometre by more than 50% (according to ATAG). In 2009, the aviation sector was the first to agree at sectoral level on ambitious CO<sub>2</sub> emission reduction goals through ATAG by committing to an aspirational goal of reducing net emissions from aviation by 50% by 2050 compared to 2005 levels. In September 2021, ATAG updated its ambition and commitment with the 2021 edition of the "ATAG Waypoint 2050" report to reflect the industry's increased ambition to achieve "net-zero carbon emissions" by 2050 and contribute to the Paris Agreement goals. Along with the revised ambition, ATAG provided several scenarios with ranges of improvement for each mitigation option (technology and design improvements, operational and ATM enhancements, SAF (drop in) and hydrogen (non drop-in) solutions, and market-based measures including ICAO's Carbon Offsetting and Reduction

Scheme). In the most ambitious scenario, a reduction of up to 40% of CO<sub>2</sub> emissions can be achieved through technological developments, as illustrated by the graph.

In Europe, the EU Green Deal creates conditions and opportunities for the Company and the European aviation industry to accelerate the transition. The Company supports the ambition to reach a net-zero carbon aviation ecosystem in Europe by 2050, and will contribute to the EU's "2030 Climate Target Plan". At the international level, in October 2022, ICAO member states adopted a long-term aspirational goal (LTAG) that sets the objective of net zero carbon emissions in 2050 for international civil aviation operations. This paves the way for the transformation of the aviation sector on a level playing field and will accelerate the development of mitigation measures such as fleet renewal, aircraft and engine technologies, alternative energy sources such as SAF or green hydrogen, and the optimisation of the operational practices and air traffic management enhancements. The Company fully supports this international achievement.

#### The Company's roadmap to reducing emissions

In this context and as a core axis of its strategy, the Company aims to accelerate the development of lower emission technologies in order to market lower carbon aircraft such as hydrogen-powered aircraft. Fostering the ecosystem readiness including associated infrastructure and the dynamic deployment of SAF will be another priority, in order to achieve the ambition while minimising the recourse to offsetting, as presented below.

#### Strategic pathway 1 Re

#### Renew current fleets with best-in-class aircraft

Around 75% of the global commercial aircraft fleet is still made up of older generation aircraft, while **latest generation aircraft are up to 25% more efficient** than the previous generation. Renewing the fleet therefore offers immediate huge potential for aviation decarbonisation.

- The Company's commercial aircraft portfolio includes the most efficient aircraft:
  A350 and A330neo offer 25% reduction in fuel burn and significantly reduced noise footprint versus the previous generation of aircraft;
- the A320neo family brings a 20% reduction in fuel burn, and nearly half the noise footprint compared to previous generation of aircraft;
- A220 offers 25% reduction in CO<sub>2</sub> emissions per seat versus previous generation of small single aisle aircraft, 50% reduction in noise footprint and 50% fewer NO<sub>x</sub> emissions than the standards.

The Company is continuously improving its products through new aerostructures designs and technologies, advanced materials, upgraded systems and more fuel-efficient engines aiming to achieve  $CO_2$ ,  $NO_x$  and noise emissions reductions in operations.

- In 2022, 99% of the delivered commercial aircraft corresponded to latest generation aircraft (2021: 95%).
- Continuous improvement commitment is also reflected by the Company's contribution to Europe's CleanSky2 programme: a military aircraft C295 from the Company has been used as an in-flight technology demonstrator, Flight Test Bed.

#### Strategic pathway 2

#### Developing and deploying SAF, with all aircraft types 100% SAF compatible before 2030

In order to accelerate its action plan, the Company strengthened its governance on this matter by creating a dedicated project team, responsible for the end-to-end SAF roadmap strategy and deployment.

#### Deliver technical capability

Although they currently represent a small share of aviation's fuel use, SAF are key for the air transport sector decarbonisation strategy. All the Company's commercial aircraft are already certified to fly with a fuel blend of up to 50% SAF. SAF produced by using most advanced pathways can provide  $CO_2$  emission reductions of up to 80% throughout their life cycle. This means that already today, the emissions from aircraft currently offered by the Company could be reduced by ~40% if their full blending capability was used.

# Looking ahead, the Company's ambition is to have **all its aircraft** platforms, including helicopters, **capable of being operated with 100% SAF before the end of the decade**.

The 50% limit is set today to ensure the blended SAF fits within the JetA specification, and thus can be used on aircraft with no modification. Going beyond this limit implies either modifying the aircraft, and surrounding infrastructure, to adapt to what would be a new fuel, "non-drop in", or working on a purely synthetic fuel that would fit within the JetA specification, "drop in" solution.

The Company is involved in two main research projects: VOLCAN (A319 with CFM engines) and ECLIF3 (A350 with Rolls Royce engines), conducted in partnership with important actors of the industry. Both projects aim at assessing the impact of 100% SAF (non-drop in) on engine and fuel systems while measuring the positive impact on aircraft's emissions and fuel efficiency. Both projects will pave the way for going beyond current maximum blending levels for SAF (currently 50%). They will allow the Company to collect information and enable further research activities and technical work in order to reach the goal of gaining 100% SAF coefficient of commercial flights.

- > Since 2008, the Company has acted as an important catalyst in the certification process, demonstration flights, partnerships and policy advocacy of sustainable jet fuel.
- Since 2011, over 460,000 commercial flights have used SAF and more than 1 million flights with SAF are expected by 2025 (source: IATA, flynetzero, 2021).
- Besides ECLIF and VOLCAN projects, flight test campaigns started with the A380, with the A320 powered by P&W, and with the H225 helicopter (with both engines).
- Flight tests using blended SAF were also performed on the A400M and C295 military aircraft. The Company, the Organisation for Joint Armament Cooperation (OCCAR) and the A400M customer nations are engaged in initial discussions to develop the roadmap towards the certification and operational use of 100% SAF in military aircraft.
- In addition, the Company and other industry partners have carried out in 2022 the world's first 100% SAF flight using an in-service military aircraft.

#### "Prime the pump"

In addition, as an aircraft operator through its flight tests and internal logistics, the Company strives to "prime the pump" by demonstrating market demand (see industrial operations).

In the context of the developing regulatory frameworks fostering SAF market growth, the Company supports policies that would incentivise SAF production and usage at affordable costs. In particular, the Company is supporting and sharing industry best practices, looking at production levels assessment, life cycle analysis methodology and sustainability criteria and standards harmonisation.

#### Foster SAF ecosystem readiness and partnerships

The Company believes a coordinated action of all actors could foster a 10% SAF penetration at the global level by 2030.

Today, SAF production is very limited. The price and global production capacity remain the main constraints for operators, preventing largescale incorporation of these types of fuels. A rapid ramp-up is necessary to enable the aviation sector's ambitions and to decrease the emissions of the Company's product in use. Matching SAF production and demand is essential to achieve the establishment of the SAF market.

The Company supports decarbonisation scenarios which include an ambitious rollout of SAF using all possible pathways (HEFA, alcohol-to-jet, Fischer Tropsch, power-to-liquid, etc.).

Actions need to be global and associated with regulatory frameworks and incentivisation schemes. It is necessary to create market emergence conditions:

- give visibility and confidence to producers, be capable to attract investors;
- give access for end users (airlines) to enough volumes at a fair price, and maintain a level playing field for aviation.

Positive momentum is seen in the European Union and in the US. A similar pace for creating a favourable ecosystem is needed worldwide. Creating favourable conditions for the SAF market to develop can be achieved if stakeholders gather together in collaborative platforms such as Commercial Aviation Alternative Fuels Initiative (CAAFI) in the US.

As of 2022, 38 countries have implemented SAF policies to support the industry's ambition, according to IATA.

- While the aviation sector contemplates an objective of 10% SAF globally by 2030, today's pipeline of demand hardly exceeds 20 Mtons, suggesting necessity for further acceleration.
- > The USA Sustainable Skies Act targets 3 billion gallons annually by 2030.
- The EU's current "ReFuelEU" legislative proposal targets a 5% SAF mandate for 2030 growing to 63% by 2050 (including >28% synthetic e-fuels).
- The Company estimates that products delivered in 2022 will see their life-time emissions reduced by around 14% thanks to the gradual introduction of SAF during their operational life (compared to a "no SAF" scenario). This considers a SAF penetration scenario aligned with the IEA SDS (ETP2020), and with the Company's scope 3 disclosure and SBTIvalidated target.
- The Company is engaged in many initiatives and partnerships promoting the development of SAF production and use, participating for instance in the World Economic Forum, including its "First Movers Coalition" and "Clean Skies for Tomorrow" coalition, and in the Coalition for the Energies of the Future.

This also includes partnerships with producers such as the agreement signed in 2022 with Neste, aiming to accelerate the aviation sector's transition to SAF.

- As a member of ICCAIA (through ASD), the Company has actively supported the activities of ICAO defining the 2050 net zero carbon long-term aspirational goal for civil aviation and continuously contributes to the Committee on Aviation Environmental Protection (CAEP) on SAF.
- > The Company contributed to the 2019 study from which the French SAF roadmap was developed.
- > In the UK, the Company is a member of the Jet Zero Council under which a SAF delivery group has been put in place.

Regarding SAF production, the Company supports CORSIA's standard emphasising the necessity to respect land rights and land use rights including indigenous and/or customary rights. The Company is committed to complying with local regulations and CORSIA's standard for its own usage.

#### >> Strategic pathway 3 Investing in technologies to reduce product emissions

#### Disruptive engines and airframe to further reduce emissions

On the engine side, the Company is closely following innovations coming from the engine manufacturers, and supporting them to adapt their latest innovation to aircraft needs.

The wings are often referred to as the second main lever to reduce aircraft emissions. Several technologies are being studied such as:

- the Company's transnational research & technology programme, "wing of tomorrow", has successfully delivered a first full-size wing prototype or "demonstrator" that will help mature next-generation wing technologies;
- the completion of the first of three fully composite wing demonstrators marks the integration of more than 100 different component and manufacturing technologies that include an all-new industrial assembly system, and which have helped validate key automation targets;
- wing of tomorrow is particularly efficient thanks to the incorporation of lighter composite components and of a folding wing tip.

#### Hydrogen-powered commercial aircraft ambition by 2035

The Company believes hydrogen is one of the most promising technologies for reducing aviation's climate impact. If produced from low carbon electricity through electrolysis, it allows a significant reduction in overall emissions.

Aviation will be an end use application of hydrogen. The Company sees two primary uses for hydrogen:

- hydrogen can be used to directly power the aircraft by being combusted through modified gas-turbine engines or converted into electric power via fuel cells. The combination of both would create an efficient hybrid electric propulsion chain powered entirely by hydrogen;
- hydrogen can be used to create eFuels (power-to-liquid or powerbiomass-to-liquid synthetic fuels in combination with carbon from biomass or enhanced carbon sink sources).

From hydrogen propulsion to hydrogen-based synthetic SAF, from pod configuration to blended-wing aircraft, the Company is evaluating, maturing and validating radical technological breakthroughs.

➤ In July 2022, the Company partnered with CFM to test flight the "open fan" technology. The open fan architecture is a key component of the engine maker's "revolutionary innovation for sustainable engines" (RISE) technology development programme – aims to demonstrate and mature a range of new technologies for future engines that could enter service by the mid-2030s.

The open fan engine will be tested on an A380 in the second half of this decade.

- The "eXtra performance wing project", launched in September 2021, improves wing aerodynamics and performance that is intended to be compatible with any future aircraft configuration and propulsion system to reduce  $CO_2$  emissions.
- In April 2022, The Company completed wind-tunnel testing of its eXtra performance wing demonstrator.
- ➤ In 2020 the Company revealed three different hydrogenpowered "ZEROe" concept aircraft. They illustrate the research that the Company is investing in with the objective to bring a hydrogen-powered commercial aircraft to market in 2035.
- > Progress was made in key areas in 2022:
  - the launch of the hydrogen combustion engine A380based demonstrator, in partnership with CFM;
  - the iron pod of a first fuel cell powered engine is ready to be tested in the EAS test house, and the launch of its associated demonstrator, also based on a modified A380;
- > the launch of the Blue Condor demonstrator to study and assess the impact of non-CO<sub>2</sub> emissions induced by hydrogen combustion;
- > the launch of "Zero-Emission Development Centres" around Europe (France, Germany, Spain in 2021; UK in 2022), and the first prototype of cryogenic tanks -and coldbox- tested with nitrogen and then hydrogen.

#### Foster hydrogen ecosystem readiness

The Company goes beyond technology maturation by collaborating with the wider ecosystem, and focusing primarily on the evolution of market needs and how they can be answered with low-carbon hydrogen. It has engaged in many partnerships, as well as collaborations and alliances with airports, airlines, and energy providers. Hydrogen can only become a substantial decarbonisation lever with the support of all stakeholders.

- > In 2019, the Company signed a memorandum of understanding with airlines such as SAS Scandinavian Airlines and easyJet to jointly research a hydrogen-powered aircraft ecosystem and its infrastructure requirements.
- > It has joined several major hydrogen alliances, such as the Hydrogen Council, Hydrogen Europe, and European Clean Hydrogen Alliance. It has launched in 2020 a joint-venture with ElringKlinger in order to benefit from the huge cross-industry experience of other industries, and accelerate its ambition.
- > It also participates in The Fuel Cells and Hydrogen Joint Undertaking, European Clean Hydrogen Alliance, France Hydrogène, French Conseil National de l'Hydrogène, and the German Wasserstoffrat.

#### The ecosystem challenge (Multi-Parties Strategic Partnerships)



The Company promotes the "H2 Hub at airport" concept in which partners will join forces to adapt the infrastructure to the use of hydrogen by aircraft, and more. In this context, it has signed partnerships with Delta, Wizz Air, Linde, Air Liquide, Changi Airport / Caas, Korean Air, Incheon Airport, Kawasaki Heavy Industries, Kansai Airport, Plug Power, Fortescue Future Industries, ANA, Air New Zealand, Vinci, Engie, AREC, group ADP, Bristol Airport, Hynamics, Hydrogen South West, SAVE SNAM and Milan Airport.

#### Electric flight

The Company's work in electric flight has laid the foundations for the future concept of lower carbon commercial aircraft. Since 2014, the Company has been exploring how recent technology advancements – from battery capacity and autonomy to electric propulsion – can help drive the development of new kinds of aerial vehicles with the potential for significantly reduced impact.

**EcoPulse.** The Company has partnered with Daher and Safran to develop a distributed hybrid-propulsion aircraft demonstrator with the support of France's CORAC and DGAC and for which it is providing battery technology and overseeing aerodynamic modelling.

Urban air mobility ambition. The idea for a compact "flying taxi" first came from the Company's desire to take city commuting into the air in a sustainable way. The Company has learned a lot from the test campaigns with two demonstrators, CityAirbus and Vahana. Beyond the vehicle, the Company is working with partners, cities; and city inhabitants in order to create the ecosystem that is essential for this new operating environment to deliver a sustainable service to society.

- In 2022, the Company partnered with Renault Group to advance research on electrification and mature technologies associated with next-generation battery systems. Engineering teams will focus on energy storage, which remains one of the main roadblocks for the development of long-range electric vehicles. This includes technology bricks related to energy management optimisation and battery weight improvement, and looking for the best pathways to move from current cell chemistries (advanced lithium-ion) to all solid-state designs which could double the energy density of batteries in the 2030 timeframe.
- The Company is also investing in the required facilities to test these new technologies. Inaugurated in 2019, the more than 3,000m<sup>2</sup> E-Aircraft System House ("EAS") is the largest test house dedicated exclusively to alternative propulsion systems and fuels in Europe. This means the Company can now test the latest electric motors and hybrid-electric engines directly on its own premises, and develop its own low-emission alternative propulsion units.
- > In May 2018, the Company created the Urban Mobility entity to take its exploration into cutting-edge commercial urban air mobility solutions and services to the next level.
- The CityAirbus NextGen revealed in September 2021 strikes a balance between hover and forward flight. This product vision is intended to target the first markets/use cases and support the creation and maturation of the technology, business and industry.

Strategic pathway 4

#### Investing in smart air traffic management (ATM) solutions and optimised operations

Improving the efficiency of air transport operations and infrastructure could reduce emissions by up to 10% (source: ATAG). Coordinated by the Company in the Single European Sky ATM Research programme (SESAR), ALBATROSS

The Company therefore supports initiatives aimed at reducing ATM inefficiencies such as the Single European Sky Air Traffic Management Research programme ("SESAR"), while working on disruptive practices like formation flying. The Company also focuses on developing fuel saving procedures for airports and ground operations to minimise the use of engine power and auxiliary power units ("APU") while the aircraft is on the ground.

The Company organises face-to-face forums and webinars every year with airlines to exchange knowledge on how to improve ground and in-flight operational efficiency and using latest technological solutions. Namely, a "fuel efficiency network" has been developed with representatives of the ecosystem including airlines, ATM, engine manufacturers, airports and suppliers.

In November 2019, the Company launched the fello'fly project which aims to demonstrate the technical, operational and commercial viability of two aircraft flying closer together for long-haul flights. Through fello'fly, the follower aircraft will retrieve the energy lost by the wake of a leader aircraft by flying in the smooth updraft of the air it creates. This provides lift to the follower aircraft, allowing it to decrease engine thrust and therefore reduce fuel consumption in the range of 5-10% per trip.

Through its subsidiary Navblue, the Company provides services helping its customers to minimise fuel consumption with best operational practices, innovative services and training.

Through its subsidiary Metron, the Company provides solutions to airports, authorities and airlines to optimise air traffic management taking into account live congestion and weather condition data, hence reducing engines' running time and fuel burnt. In 2022, flights in the airspace of nine countries could benefit from it.

- Coordinated by the Company in the Single European Sky ATM Research programme (SESAR), ALBATROSS launched in 2021, is an initiative of major European aviation stakeholders to demonstrate how the technical and operational innovations the Company delivered in the past years can be combined and used all together to further reduce the environmental footprint of aviation on the short term. It includes technologies such as continuous climb and descent operations, flight trajectory optimisation with real-time transmission of four-dimensional trajectory data and hybrid "taxibot" assistance on ground operations.
- By end 2020, the Company's fello'fly demonstrator project had signed agreements with two airline customers, Frenchbee and SAS Scandinavian Airlines, as well as with three Air Navigation Service Providers (ANSP) – France's DSNA (*Direction des Services de la Navigation Aérienne*), the UK's NATS (National Air Traffic Services) and European Eurocontrol – to demonstrate its operational feasibility. In November 2021, two A350 test aircraft conducted the first-ever transatlantic fello'fly flight confirming the potential for fuel savings of more than 5% during long-haul flights.
- In 2022, Metron's ATM optimisation solution deployment was further extended to Qatar and expanded in Singapore. It is estimated that some 2Mt CO<sub>2</sub> were avoided in 2022 by the global fleet thanks to this innovation.

#### Strategic pathway 5

#### Encouraging temporary CO<sub>2</sub> emission compensation schemes

Finally,  $CO_2$  emission compensation will be instrumental to stabilising aviation emissions in the medium term until disruptive solutions reach market maturity. For that reason, the Company supports ICAO's CORSIA scheme as the only global market-based measure for international civil aviation.

The Company believes that direct air carbon capture and storage (DACCS) is a high-potential technology that could turn out to be meaningful in carbon schemes applicable to aviation at some point. It involves capturing CO<sub>2</sub> emissions directly from the air using high powered fans. Once removed from the air, the CO<sub>2</sub> can be used to produce power-to-liquid SAF that is drop-in compatible with today's aircraft. As the aviation industry cannot capture CO<sub>2</sub> emissions released into the atmosphere at source, captured atmospheric CO<sub>2</sub> can also be safely and permanently stored in reservoirs within rock formations. This latter carbon removal solution would allow the sector to extract the equivalent amount of emissions from its operations directly from the air, thereby removing residual emissions.

#### Non-CO<sub>2</sub> Effect Impacts

Aircraft engines produce emissions linked to the fuel combustion and indirect emissions formed in its wake. Those emissions, which have an impact on climate when flying in high altitudes, include CO<sub>2</sub>, nitrogen oxides (NO<sub>x</sub>), water vapour (H<sub>2</sub>O), nvPM (non-volatile particulate matter of black-carbon or soot), sulphur oxides (SO<sub>x</sub>) and condensation trails. Depending upon prevailing weather conditions, altitude and geographical location, non-CO<sub>2</sub> emissions can change the chemical composition of the atmosphere and the cloudiness, which in turn affect the climate. CO<sub>2</sub> emissions contribute to increased atmospheric CO<sub>2</sub> concentrations, which induce a low and positive radiative forcing, but with cumulative effects due to the long lifetime of this greenhouse gas in the atmosphere. Non-CO<sub>2</sub> emissions do not have the same cumulative effect as CO<sub>2</sub>. Non-CO<sub>2</sub> forcers

- In 2021, the Company and a number of major airlines – Air Canada, Air France-KLM, easyJet, International Airlines Group, LATAM Airlines Group, Lufthansa Group and Virgin Atlantic – have signed Letters of Intent (LoI) to explore opportunities for a future supply of carbon removal credits from direct air carbon capture technology.
- ➤ In 2022, the Company partnered with 1PointFive and pre-purchased 400,000 tons of carbon removals (see Offset Strategy above). It also invested in Carbon Engineering Ltd., a Canadian-based climate solutions company, operating the largest Direct Air Carbon Capture (DACC) Research & Development facility in the world.

such as contrail-cirrus and NO<sub>x</sub> are short-lived components that have stronger, but time-limited effects. Uncertainties are still high on the exact impact of non-CO<sub>2</sub> emissions of aviation. Lee et al. 2020, states that uncertainties around the contribution of non-CO<sub>2</sub> emissions on aviation's net effective radiative forcing (ERF) are ~8 times higher than those of CO<sub>2</sub>.

Non-CO<sub>2</sub> emissions can have both positive and negative radiative impacts. In particular, contrail-cirrus can have large cooling or warming effects depending on several factors such as their location and time of generation, spatial coverage, lifetime, or optical properties (ice crystals size, shape, density), though the effect at night is exclusively warming.

The Company is actively working on a large portfolio of projects focused on increasing the understanding of  $non-CO_2$  emissions generation, their evolution and their climate effects, but also to evaluate and develop solutions covering several promising mitigation options impacting three well-identified domains: through the use of new energies such as SAF or hydrogen, enhanced engine technology and flight operations (implementation of operational/ATM measures). These include:

- on SAF, the ECLIF and VOLCAN projects included a DLR's Falcon aircraft, flying within 100m behind the Company test aircraft fuelled with 100% SAF, to capture and analyse in-flight data. The preliminary observations show a positive impact of SAF on aircraft emissions, and the tests will continue in 2023;
- on hydrogen, the Company launched Blue Condor in 2022, a demonstrator taking a modified glider up to 33,000 feet to analyse hydrogen combustion's impact on contrail properties. The result of this analysis will provide critical information on aviation's non-CO<sub>2</sub> emissions, including contrails and NO<sub>x</sub>, in advance of the ZEROe demonstrator flight testing;
- on operational measures, the Company announced in 2022 its participation in the Contrail Impact Task Force, a crosssector cooperation led by the RMI (Rocky Mountain Institute) to explore opportunities to address the warming impact of certain contrails. It also submitted a project proposal in the frame of SESAR 3. If selected – expected early 2023, as expected, the Company's project (due to start in 2023) will run for three years with the objectives of improving weather forecasting capabilities, improving climate impact assessment, defining a climate-optimised concept of operations and trialling system solutions at aircraft and ATC level. The project will bring together experts and partners from climate science, meteorological institutions, airlines, manufacturers and air traffic control. to focus on effective and operationally viable solutions to aviation non-CO<sub>2</sub> emissions.

# Products and Services Supporting Climate Monitoring and Adaptation

Climate change-related disasters are set to become more intense and frequent. This will require immediate action from rescue teams for whom the Company's products play an important role. For instance, the Company's helicopters are used by public authorities around the world in missions linked to disaster risk management, including medical evacuation, search and rescue or firefighting operations. In 2022, around 20% of delivered helicopters were equipped for such missions.

Military aircraft platforms can play a crucial role in the protection of populations from natural disasters, such as for example during the aftermath of hurricane "Irma" in 2017 when several European nations used their A400M and C295 aircraft to transport first aid and humanitarian equipment to several impacted Caribbean islands. In July 2022, a removable firefighting demonstrator kit was successfully tested on the A400M airlifter during a flight test campaign in Spain. Due to its low-level flight capability and manoeuvrability at low speeds, the A400M can accurately drop payloads of water at very low heights, down to 150ft. The Company's space products also play an important role in the understanding of climate phenomenon and monitoring of their evolution. Today, 20 of the Company's satellites are involved in climate change monitoring and an additional 20 are in development. As climate adaptation entails preparing for natural disasters, this critical geospatial data enables the Company to deliver data that helps governments and humanitarian agencies predict and manage disasters. Earthobservation satellites allow the monitoring of deforestation, rising sea levels and GHG emissions in the atmosphere. The Company is involved in all major environment-monitoring satellite programmes in Europe and plays a key role in all 12 of the Copernicus missions, the EU's Earth Observation Programme. For instance, the Sentinel-5 Precursor satellite is fitted with an array of measuring equipment used for air quality, ozone and ultra-violet radiation, and climate monitoring and forecasting. Sentinel-5P takes up to 40 million observations per day and provides a much finer view of emissions than previous satellites or detectors on the ground.

In 2022, the Company has progressed on the development and testing of new technologies that will be featured on biomass, the first ever satellite that will report how much CO<sub>2</sub> is captured by the world's forests. The spacecraft will deliver accurate maps of tropical, temperate and boreal forest biomass and changes in the biomass stock that are not obtainable by ground measurement techniques. In arid areas of the planet, it will see through to the underlying bedrock, enabling mapping of the rock structure and search for subterranean reservoirs of water.

Upcoming missions also include EarthCARE, monitoring the impact of clouds and tiny atmospheric particles (aerosols) on atmospheric radiation; Merlin, studying GHG and global warming; and Microcarb, measuring CO<sub>2</sub> levels.

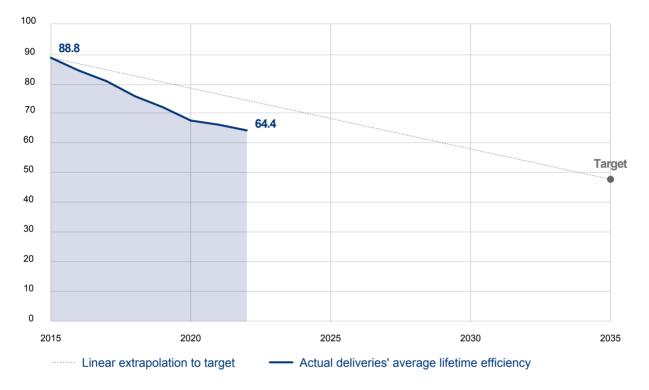
The Company's satellite-based services help support a more sustainable agriculture. They provide insights enabling reduction in the use of nitrates, and play a significant role in helping agro-industrial companies like Ferrero or Nestlé monitor adherence to their non-deforestation commitments. The Company's Pléiades Neo constellation delivers precision insights to help farmers cultivate their fields more sustainably in the context of a changing climate. Pléiades Neo's Red Edge band makes it possible to accurately predict and pinpoint subtle stress situations in crops long before the problem can be detected with conventional vegetation indices or even the human eye. This information will allow farmers to assess the root cause of the problem and take remedial action before the ailment spreads or crops are lost, enabling more effective climate adaptation.

#### Investing in the Future

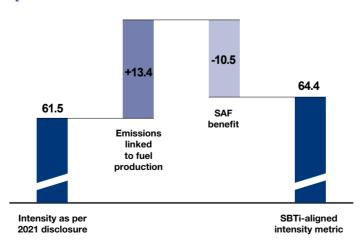
The Company is investing in and accelerating its efforts on five complementary strategic pathways to reduce its environmental footprint, in support of the overall sector ambition, as highlighted above. Overall, a major portion of the Company capital expenditures (CapEx), R&T, and R&D expenses is linked to its commercial aircraft activities and the realisation of these five decarbonisation pathways. In 2022, the total R&D spend of the Company amounted to  $\in$  3.1 billion (2021:  $\in$  2.7 billion).

#### **Progress and Performance**

In 2022, the Company delivered 661 commercial aircraft. Of note, the emissions of five A330-200 aircraft destined to A330 MRTT production are excluded from the commercial aircraft perimeter and included in the military aircraft perimeter as part of the "other products" category. Based on an average life-time in service of around 22 years (average life-times specific to each aircraft type were used in the calculation), and SAF uptake assumptions as per IEA-SDS scenario 2020, the total CO<sub>2</sub> emissions for these products over their anticipated life-time is estimated at around 425MtCO<sub>2</sub>e, which translates to an average efficiency of 64.4gCO<sub>2</sub>e per passenger-kilometre. In 2021, the Company delivered 611 aircraft with resulting estimated life-time emissions of around 400MtCO<sub>2</sub>e and average efficiency of 66.3gCO<sub>2</sub>e per passenger-kilometre.



#### Intensity metric bridge (gCO,e/RPK - 2022 datapoint)



In 2022, in order to align with SBTi-validated target methodology, the Company established a new efficiency metric that will be used for performance measurement. Namely, the difference in the two efficiency metrics can be explained by differences in the following two key assumptions: the integration of emissions related to the upstream fuel production and the consideration of the likely usage of SAF over the product lifetime, as per the IEA-SDS assumptions, as illustrated on the chart for the year 2022. The Company estimates that products delivered in 2022 will see their life-time emissions reduced by around 14% thanks to the gradual introduction of SAF during their operational life. For all reported Scope 3 figures and performance metrics, see "– 1.2.17 ESG Data Board".

Efficiency metric (SBTi-validated target) – Since 2015, aircraft efficiency measured through this metric has improved by 27%, largely supported by significant investments into new aircraft technology and designs, as well as by projected SAF uptake impact to a lower extent. Given the variable time horizons of each of the five decarbonisation pathways presented above, it is expected that the increase of SAF used by airlines in the coming decades will have a decisive impact for achieving this -46% target by 2035. The Company intends to develop means to monitor the actual availability of SAF and the resulting impact on aircraft emissions.

#### 3. Supply Chain Engagement

	Target	2022 Performance
CDP Engagement	Maintain at least 75%	78%
Suppliers responding to CDP questionnaire	of sourcing volume (based on year-1 turnover)	+3p.p. vs. target

While the greatest contribution from the Company's supply chain to decarbonisation will be the capacity of its suppliers to accompany the development and delivery of technical solutions, getting its whole supply chain operations engaged into the transition towards a low carbon economy also remains a priority.

#### Scope 3 Purchased Goods and Services

In 2021, the Company published a first evaluation of the GHG emissions arising from the goods and services it purchases (Scope 3 – Purchased goods and service) based on its 2020 spend that amounted to 11.3 MtCO<sub>2</sub>e. In the course of 2022, the calculation methodology has been refined which resulted in a reduction of 12.5% of reported emissions to 9.9MtCO<sub>2</sub>e. Following similar assumptions, emissions based on 2021 spent were estimated at about 8.4MtCO<sub>2</sub>e. 2022 estimates will be computed in early 2023 as spent data consolidation is completed.

These evaluations were performed using a dedicated tool developed by the International Aerospace Environmental Group (IAEG) and are expected to be further refined in the coming years as *mass-based* information can be used. See methodology details in "– 1.2.17 ESG Data Board – Environmental performance". While this method includes a certain degree of uncertainty – considered high by the IAEG on a certain number of emissions factors used – it provides a relevant view of the sources of GHG emissions in the Company's supply chain and enables comparison of the Company's various scopes throughout its supply chain.

Notably, this evaluation helped prioritise the engagement with the highest contributing suppliers, through the CDP (see hereafter) or the Airbus Supplier Code of Conduct (see "– 1.2.15 Responsible Supply Chain").

#### CDP (formerly Carbon Disclosure Project)

In addition, the Company considers a CDP score as a relevant indicator for assessing the maturity of its suppliers to address climate change, and requests its main suppliers to respond to the CDP Supply Chain programme on an annual basis. In 2022, it continued engaging with suppliers representing 82% of the Company's total sourcing volume, following which suppliers representing 78% of the Company's sourcing volume have completed the CDP questionnaire. In 2022, suppliers representing 66% of the sourcing volume received an A or B score. Sending feedback letters to all suppliers after the 2021 campaign has allowed the Company to raise the awareness of suppliers and propose areas of improvement. From the 2022 campaign results, the Company is going to request multi-year action plans from suppliers that got a C or D score in order to foster improvement in the management of their carbon footprint. These action plans will be followed up by the procurement organisation.

#### 4. Employee engagement

## Contribution of Company Culture and Employee Engagement to Climate Objectives

Success can only be collective and the engagement of each and every employee is necessary. Environmental targets and objectives, including the ones related to climate, are internally promoted under the label high5+. Periodic communication campaigns are led using different communication channels, such as posters and the intranet. In addition, climate-related objectives are part of the Company Top Company Objectives ("TCO"). In the process of being cascaded to functions and teams, TCO's trigger discussions where teams reflect on how and to what extent they can contribute and set meaningful objectives. Furthermore, a dedicated section in the Company's intranet provides information about the Company's commitment towards climate, and related action plans are available for employees to expand their awareness. On the training platform, e-learnings in relation to climate, such as "climate crisis", "climate science", or "climate change economics", are freely available to employees while one environment-related e-learning has been included since 2022 in the Company mandatory yearly training plan, applicable to all employees. From October 2021 to September 2022, some 73,457 employees were trained in environmental awareness.

Since 2021, the Company has established a global sustainability ambassadors network now comprising 448 ambassadors from across 18 functions and 18 countries. Ambassadors help to foster sustainability culture and awareness, engage their local teams in various initiatives, and support the adoption and integration of sustainability objectives into the business, including climate and communities. In addition, in 2022, through the Company's "+impact" digital platform (launched across the Company in November), employees had the chance to participate in several climate change-related challenges inspired by international days such as World Water Day and UN Earth Day, recording over 1,700 individual actions (see "– 1.2.16 Community Impact").

85

#### Incentivised Remuneration

In order to better embed this ambition into the Company's performance management, CO<sub>2</sub> performance targets have been included in variable remuneration schemes since 2021 (See "- 1.2.1 The Company's Approach to Sustainability -Governance"). Such short-term incentivisation enables to accelerate the transformation of the Company and cultural shift. The Executive Committee agreed in 2021 to include a reduction target for 2022 (compared to 2021) of -5% for CO<sub>2</sub> Scopes 1 & 2 (TCO scope, see above), part of the Top Company Objectives. The 2022 target was overachieved with an actual performance of -8.5%. This target was set in absolute value at 687kt CO2e for 2023 (or -0.9% vs. 2022). In addition, when relevant, the transposition of TCOs into individual or team objectives may impact the variable remuneration of concerned employees, such as engineers working on decarbonisationrelated projects, or employees working on the Company's industrial decarbonisation roadmap.

#### **Competence Management and Employability**

The Company's transition plan largely relies on technology and innovation. Anticipating, developing and securing required competencies will be decisive, both for the Company to be able to deliver on its commitment and for employees' skills to be adapted to a changing world. Due to the significant impact of lower-carbon aviation and eco-design (product) on its business, the Company estimates that at least 50% of engineering profiles will have to be upskilled by 2030. "Clean and Sustainable Aerospace" is identified as one critical skill group in the Company's competence strategy. Specifically, identified skills requiring priority action are: hybrid propulsion, hydrogen, electrical high voltage, cryogenics - directly related to decarbonisation innovation - as well as supply chain environmental impact analysis or eco-design. Dedicated learning paths are being developed and deployed under the leadership of academies in the Company functions. In addition, when needed, targeted external recruitments will enable the Company to align its workforce skills with its business challenge.

#### 5. Engaging the Ecosystem

# Cooperating with the Scientific Community and Universities

Climate change is a critical challenge for humanity, and the Company believes innovation and technology can bring some pieces of the solution. Achieving this common goal will require all forces from the scientific community to be joined. Hence the Company participates in a number of research programmes worldwide; it is committed to sharing acquired knowledge that could help accelerate the progress of science. For instance, the Company is collaborating with the DLR in Germany, Manchester Metropolitan University in the UK, with the ONERA or the Montpellier Business School in France, the Denmark Technical University in Denmark, the Massachusetts Institute of Technology (MIT) in the USA, the Tsinghua University in China or the European Joint Research Centre. The Company also created the CEDAR "Chair for Eco-Design of Aircraft" together with ISAE-SUPAERO (French aerospace engineering school) in 2013. This five-year chair aimed to define disruptive concepts in air transport by introducing, from the start of the design, innovative technologies. In 2019, the partnership was renewed and adopted the main learnings of prior years all while integrating a more comprehensive environmental engineering approach. The CEDAR Chair is composed of

international scholarships, interdisciplinary programme of student projects derived from concrete industrial cases in the field of "Future Aircraft Design", and environmental engineering certificate with focus on the issues of sustainable development, offering an approach to design aircraft over the entire product life cycle, addresses eco-mobility and the economics of air transport. It also provides a research component that focuses on technological developments that will improve the implementation of air transport solutions, making it possible to reduce the global ecological footprint.

#### **Engaging with Policy Makers**

Leveraging on the Company's unique understanding of aerospace industry specificities, the Company is engaged in a constant dialogue with policy makers, directly or through trade associations. Such engagements are performed in compliance with the Ethical business conduct principles described in section "– 1.2.14 Business Integrity", the Company's Code of Conduct and the Company's Responsible Lobbying Charter.

In 2022, as a member of the industry association ICCAIA through the ASD, the Company actively participated in the International Civil Aviation Organization's (ICAO) work to define guidance, standards and recommended practices aimed at minimising emissions from aircraft and engines, as well as defining policies with regards to local air quality, climate change, and noise. Specifically, in 2022 the Company has been an active member supporting the adoption of a climate "Long Term Ambitious Goal" to the ICAO 41st assembly in October. At European level, the Company has engaged with the European Commission on climate change policies discussions such as the "ReFuel Aviation" initiative as part of the "Fit for 55" regulatory package. At national level, the Company has engaged with France, Spain, UK and Germany in order to exchange on federal policies on climate change. In particular in France, the Company has cooperated with the CORAC (Conseil pour la Recherche Aeronautique Civile) on research for technology and fuels. As well, in 2022 the Company has directly discussed with the European Commission supporting the development of a carbon removal framework with high environmental integrity in Europe. The Company's positions on climate-related topics are consistent with the principles and axis of the transformation described in its transition plan, where it considers that emerging regulatory frameworks could be a decisive enabler.

#### **Other Initiatives**

The Company is also engaged in a number of initiatives addressing its "less material" carbon footprints where relevant. When impactful and connected to its know-how, the Company engages in various projects with local communities or partners, and develops projects beyond its immediate core business that could generate meaningful  $CO_2$  savings.

**Scope 3 commuting –** In 2022, in partnership with Toulouse Métropole, Tisséo (the local transport authority) and Sopra-Steria, a smartphone application called Ecomode was developed to incentivise the shift to collective commuting (*e.g.* public transport and car sharing) or low-carbon individual mobility modes (*e.g.* bicycles). This has been deployed amongst employees in Toulouse and is of potential benefit to the citizens of all 37 municipalities of the Toulouse Métropole. Such an initiative benefits both the Company and the whole local community. At site level, cycling to work is encouraged by improved infrastructures, cycling paths made safer in

Airbus / Annual Report – Universal Registration Document 2022

collaboration with local authorities, and periodic "cycle to work" events organised. Car parks are being equipped with charging devices to encourage the use of electric cars, and Company car policy has evolved in order to incentivise the selection of low-carbon vehicles by collaborators.

**Airseas –** Through its Airseas joint-venture, the Company is co-developing kite solutions for sea vessels as complementary carbon-free propulsion, with a potential to ultimately equip a significant part of the global maritime fleet and generate up to 20% emission savings.

**Climate adaptation, supporting local communities** – Through its Community Impact Policy – including corporate activities and its non-profit arm the Airbus Foundation – the Company is committed to support vulnerable communities through disaster response at a time when climate-related catastrophes are getting more intense and frequent. The Company works in

## 1.2.3 Pollution

#### I. Introduction

Linked to the industrial nature of its operations, the Company's activities may cause adverse impacts on the natural environment. The Company strives to reduce this impact in compliance with applicable standards, laws and regulations. As covered in this section, pollution includes air pollution (except GHG, see "- 1.2.2 Climate Change"), soil pollution, water pollution (surface and groundwater) and noise pollution caused by the Company's activities and value chain. Pollution linked to the emission of volatile organic compounds (VOCs) is a primary focus of the Company, as it arises from aircraft painting and cleaning activities. Light pollution has been deemed to be nonmaterial to the Company's value chain. Pollution may impact the Company primarily through the potential consequences of business disruption arising from constraints on activities in the Company's value chain in case of local pollution peaks, for instance. Eventually, unmanaged pollution risks could disrupt the Company's ability to operate, e.g. deliver its products to customers or imply depolluting costs.

Pollution is regulated around the world. Overall, the Company's compliance with applicable standards, laws and regulations is part of the operating licences granted by local authorities.

collaboration with local knowledgeable associations, as well as with partners that have a global reach. Support can take the form of fund-raising, the coordination of humanitarian flights using Company products or logistic aircraft, and providing satellite imagery for partners to properly assess a disaster's scope and adapt their response plans. For instance, in 2022 the Airbus Foundation organised humanitarian missions, including providing free-of-cost chartering of air transport, in response to Cyclone Batsirai in Madagascar, Cyclone Rai in the Philippines and also following the flooding in Pakistan. A mission was also organised to deliver medical supplies to populations in Somalia impacted by severe famine. Over 43 satellite image requests were made on the dedicated portal platform, with partners conducting monitoring including flooding and weather impacts. For more detailed information see "– 1.2.16 Community Impact".

In this regard, the Company is reportedly subject to multiple regulatory provisions, including those of the EU Industrial Emissions Directive (IED). The IED notably applies to the management of the Company's industrial activities in France, Germany and Spain. This Directive requests operators of certain installations to establish the state of soil and surface and groundwater contamination at the start of operations, apply for a permit that includes conditions to prevent soil pollution through application of the best available techniques, and take necessary action upon definitive cessation to return the site to its initial status. Beyond this directive, the law on soil management is covered under several national texts which may differ from one country to another, as well as in the permits issued for the Company's industrial activities. Specific regulations cover the topic of chemical substances, with the main regulations covering the Company's activities and products being Registration, Evaluation, Authorisation and restriction of chemicals (REACH); Restriction of Hazardous Substances (RoHS); Persistent Organic Pollutants (POP); and Biocidal Products.

Pollution	GRI	SA	SB	S	DGs	Others
	305 – Emissions			9-	12-13-17	
Highest governance body(ies) involved	Board of Directors / ECS Executive Committee / E	-	ive Steering Co	ommittee		
Related corporate policies	Environmental Policy, Co	de of Conduct				
Management system Relevant certifications	EMS – Environmental Ma ISO 14001 – 88% of work					
KPIs Air emissions:	2030 Target	2015 Baseline	2021	2022	2022 vs. 2021	2022 vs. Baseline
VOC (tons)	0% increase	1481	1,042	1,120	+7.5%	-24%
Other key metrics			2021	2022	2022 vs. 2021	
NO <sub>x</sub> (tons)			226	207	-8.5%	
SO <sub>x</sub> (tons)			14	16	+14%	
KPI assumptions	2022 VOC emissions data is estimated. 2022 actuals will be consolidated in April 2023.					
Additional resources	Environmental Policy Stat	tement <b>`</b> , Sustaina	bility on Airbus	.com 🖌		

#### II. Governance

The Airbus Environmental Policy and overall governance, as described in "– 1.2.2 Climate Change" applies to the pollution topic.

#### III. Risk Management

Environmental risk and opportunities are managed following the Company's ERM system, see "– 1.2.2 Climate Change". Substance-related risks are included in the Company's top risks, as reported in "– Risk Factors".

In addition, the Company's ISO 14001 certified EMS notably applies the standard recommendations for pollution control audits, training, risk assessment and identification, implementation of risk prevention procedures (emergency plans, simulation exercises). For example, sites shall conduct an analysis of environmental aspects and impacts at least every three years, as well as each time a material change in operations occurs, also in connection with the Company's ERM process. While the EMS sets requirements, actual deployment, concrete means and measures are managed at site level and adapted to the nature of a site's industrial activities and to applicable regulations. For instance, in Toulouse and linked to flight test activities, concerned employees systematically follow dedicated training sessions, including on instructions for fuel handling or on procedures to follow in case of an incident. Also, each year, more than five spill-related emergency situations (e.g. a kerozen leak or a fire-fighting water spill) are conducted to test defined emergency plans. At least one emergency situation is performed in coordination with local authorities.

#### **IV. Implementation/Activities**

#### **Air Emissions**

Air emissions – primarily referring to VOC emissions related to surface treatment – are mostly impacted by the number of deliveries. Substance substitution may also lead to the use of new chemicals with more VOC emissions which need to be monitored. Overall, in 2022, emitted VOCs increased 7.5% year-on-year, reflecting the increase in aircraft production rate compared to 2021.

#### **Chemical Substances**

Many chemicals used in the global aerospace industry to achieve high levels of product quality and meet stringent technical performance, airworthiness and reliability requirements are subject to strict regulations. These regulations impact key processes and products, such as surface treatments, paints and fire protection.

The Company remains committed to replacing such substances in products and processes. To help achieve this, it has put in place a portfolio of activities and projects, working with suppliers to identify, develop, qualify and deploy new technologies and solutions that avoid the use of substances classified as posing a risk to human health or the environment, while still satisfying airworthiness, certification and performance requirements.

The Company also engages with suppliers to promote the adoption of a similar approach through regular communication and, more widely, by working together with the aerospace industry to promote worldwide harmonisation of regulations and ways of working, taking into account the sector's safety and lifecycle specificities.

Using information obtained from its own design and suppliers, the Company tracks, records, assesses and declares regulated chemicals and materials. Since 2011, the Company has analysed the impact of over 1,100 substances, and qualified and deployed substitutes for over 100 substances in 300 products.

The Company invests substantial time and resources in research and development for technologies that use alternatives to regulated substances. When it can be demonstrated that these technologies meet the strict safety and reliability criteria required for aviation, the Company seeks to implement them in its aircraft design and manufacturing. For example, the Company is, in cooperation with its suppliers, developing, qualifying and progressively deploying on all its new aircraft, chromate-free corrosion protection and paint systems for aluminium structures. Another example is the halon replacement project that researches alternatives to halon, a highly regulated ozone depleting substances family, used in the fire extinguishing systems in engines and cargo areas. Several fire extinguishing technical solutions are now being tested on aircraft in flight conditions, with an objective to roll them out into production from 2027.

#### Noise

Noise around the Company's sites can also be an important topic for neighbouring communities. The Company is actively engaged with local authorities and the affected populations to minimise its impact, by adapting operating times and actively seeking to reduce the noise at the source. In Toulouse, the Company has launched the Median initiative, regrouping actors in charge of flight activities around the airport to find the most effective solution to reduce noise levels.

### 1.2.4 Materials and Circularity

#### I. Introduction

The Company recognises the challenges associated with depleting natural sources. This section covers its approach towards optimising the use of materials end-to-end – including product life cycle, eco-design, circularity, and end-of-life considerations – with a focus on waste when it comes to its own industrial operations. The Company identified three materials for which this approach is especially meaningful as they are essential to aircraft manufacturing: aluminium, titanium, and carbon fibre-reinforced plastics ("**CFRP**").

While aerospace represents a small fraction of the global volumes for most materials – e.g. the Company's aluminium consumption is estimated to be about 0.1% of the global market – it can figure among the main users for some highly specialised materials such as titanium or CFRP. The use of these materials, and the impacts associated with their production or end-of-life, are justified by their contribution to the efficiency of the end product, as they enable lighter structures and more efficient design. As around 97% of a typical aircraft's life cycle impact comes from its operational use phase, using lighter materials (which are sometimes more impactful in their production processes) is particularly effective in regards to achieving significant reductions in energy consumption and emissions overall. Product weight optimisation is largely linked to product performance in terms of range and fuel consumption, and therefore has a benefit for customers' expectations and the Company's order book. Optimising the use of such high-value materials is directly linked to the Company's competitiveness, while securing their supply, as they become scarcer, is necessary to ensure business continuity.

Nevertheless, these materials can pose unique challenges in terms of supply, application and recycling. Addressing this topic requires an engagement and coordination with the end-to-end value chain, from the extraction stages to the eventual disposal or recycling. Of note, the human rights aspects that may be linked to the sourcing of materials, including conflict minerals, as well as the potential environmental impact linked to their extraction and processing are covered in sections "– 1.2.10 Human Rights" and "– 1.2.15 Responsible Supply Chain". A number of related regulations apply to the Company globally, regionally and locally, such as the Basel Convention on the Control of Transboundary Movements of Hazardous Wastes and their Disposal, or the EU Waste Framework Directive.

Finally, all considerations for optimising material use shall under no circumstance be detrimental to product safety and shall meet all technical requirements from stringent certification standards.

MATERIALS AND CIRCULARITY	GRI SASB			SDGs	Others		
	301 – Materials	Hazardous Waste Management			9-12-13-17		
Highest governance body(ies) involved		oard of Directors / ECSC xecutive Committee / Environment Executive Steering Committee					
Related corporate policies	Environmental Polic	cy, Code of Conduct					
Management system Relevant certifications		tal Management Sys of workforce covered					
KPIs	2030 Target	2015 Baseline	2021	2022	2022 vs. 2021	2022 vs. Baseline	
Waste produced	-20%	107,986	71,152	73,751	+3.7%	-31.7%	
excluding exceptional waste (tons)	with no landfill or incineration without energy recovery						
Other key metrics (More metrics and assumptions, see	e "– 1.2.17 ESG data	board")	2021	2022	2022 vs. 2021		
% Material recovery rate			55%	60%	+5p.p.		
% Energy recovery rate			20%	16%	-4p.p.		
Additional resources	Environmental Polic	cy Statement <b>`</b> , Sust	ainability on Airk	ous.com א, ז	armac Aerosave		

#### II. Governance

The Airbus Environmental Policy and overall governance, as described in "– 1.2.2 Climate Change" apply to this topic. At the operational level, a multi-functional team leads this activity. Additionally, this was complemented at the end of 2021 for the Company's commercial aircraft activities by a specific cross programme forum that reviews, prioritises, and budgets waste or inventory-related initiatives.

#### III. Risk Management

Environmental risk and opportunities are managed through the Company's ERM system. See "– 1.2.2 Climate Change" III.

#### **IV.** Implementation/Activities

The Company's aircraft products make efficient use of these materials by being designed to operate for several decades with high utilisation rates, being highly serviceable and repairable, and ultimately allowing for around 90% of their constituents by mass to be recovered, including recycling. The Company promotes the development of a circular economy model, and it is proactive in seeking ways to recover, reuse and recycle materials beyond their initial life. Overall, in order to minimise the impact of its activities, the Company's strategy relies on the approach: avoid; reduce, reuse-recycle-repair, supported by a number of enablers such as measuring, Life Cycle Analysis ("LCA") and eco-design, or digitalisation.

Metallic waste accounts for more than 30% of the Company's site-generated waste. Considering the risk of resource depletion *versus* growing demand, the Company has kicked off in 2022 a dedicated transformation project related to the circularity of critical raw materials, especially non-ferrous metals, with a focus on the most material perimeter, its commercial aircraft activity.

#### Avoid – Material Use Optimisation

Weight reduction through material use optimisation has always been a priority in aerospace, as this is directly linked to aircraft performance. Lately, the development of new technologies such as additive layer manufacturing (ALM or "3D printing"), including for metallic components, enabled the redesign of parts, resulting in significant improvements by limiting material consumption to what structure and resistance require. For example, 3D printing technologies such as direct energy deposition (DED) can reduce the titanium raw material consumption by up to 70%. More optimised design and manufacturing processes for metallic and composite components can improve the buy-to-fly ratios, as well as reduce weight, material consumption, energy consumption and production costs. For instance, forming technology has led to an aluminium material reduction of 80% for some parts compared to machining from a plate.

#### Reduce

#### Industrial Waste

The Company also focuses on the waste generated by its operations throughout the manufacturing process and has set an objective of reducing overall waste amounts by 20% by 2030 (from a 2015 baseline), with 0% landfilling and 0% incineration without energy recovery.

A dedicated multi-functional team with skills from across the organisation such as engineering, information management, procurement, industrial operations and facility management is actively working on a waste roadmap. Over the past years, the

Company has focused on metering and on data robustness and accuracy for measuring waste, with a focus made on standardising the practices towards waste collectors and in line with regulatory requirements for greater traceability. The objective is to enhance data monitoring, reporting, and forecasting capabilities. This includes a harmonisation of definitions, processes and assumptions. Priority has been given to commercial aircraft activities due to the industrial ramp-up.

In 2022, non-exceptional waste increased by 3.7%, largely explained by the commercial aircraft production ramp up context and people returning to the workplace after the COVID-19 period, impacting general waste. The proportion landfilled or incinerated without energy recovery amounted to an estimate of 23%.

#### Hazardous Waste

In the Company's European operations, the main sources of hazardous waste are contaminated packaging and chemical waste, especially waste from surface treatment activities, oil, fuel and various chemicals. While chemical waste reduction remains a priority, this is a topic also driven by chemical regulations, the evolution of which may impact the roadmap's ambition for reducing waste as well as its timing (see Chemical Substances section in "– 1.2.3 Pollution").

#### Increase the Lifespan of Components

The Company's components are designed to last over the average aircraft service lifetime, which can exceed 20 years. Some components, called life-limited parts ("**LLPs**"), have a shorter lifetime, but still maximised considering physical resistance, airworthiness and safety requirements.

#### **Repairability – Reuse – Second Life**

With regards to LLPs, easy replacement and availability of parts over the whole programme lifetime are a priority. The Company's products are designed to be repaired when damaged by a number of maintenance, repair and operations (MROs) companies worldwide and spare parts providers. The Company's after-sale activities include the sale of spare parts and the provision of maintenance, repair and overhaul services. LLPs can be overhauled to serve other operators, routes or missions. In particular, passenger-to-freighter conversions are frequently considered to extend the lifetime of aircraft.

#### Recycling

Waste generated by the Company's industrial processes often includes high-value materials, so optimising their circularity responds to both environmental and economic objectives. The Company sends over half of its waste to be recycled. It is currently working on specific initiatives to further increase this rate, such as specific loop creation for titanium in order to reintegrate chips or end-of-life parts into raw material manufacturing processes.

In addition, the Company sources material volumes of recycled materials that are used for the manufacturing of aircraft. As an order of magnitude, in 2022, 20% to 50% of aluminium products delivered to the Company (highest volume of material in an aircraft) came from recycled raw materials.

Finally, more than 90% of an aircraft's weight can be recovered at end-of-life (including material and energy recovery) through a selective dismantling process. For example, TARMAC Aerosave joint venture, provides such reverse manufacturing services, including dismantling, sorting, packaging for reuse or sending to relevant waste collectors while ensuring parts traceability, in various locations in France and Spain. A memorandum of understanding between the Company and the city of Chengdu was signed in 2022 for the launch of an aircraft life cycle management service in China. Overall, TARMAC has recycled over 300 aircraft since 2007.

#### Life Cycle Thinking and Conscious Design

The Company invests in LCAs for environmental impact accounting associated with a specific product, in accordance with the requirements specified in the ISO 14040 standard. Detailed LCA studies have been finalised for the A220-100, A220-300, A320neo and A350-900, covering over 95% of the Company's deliveries of commercial aircraft products in 2022. The Company is currently working together with the European Union Aviation Safety Agency (EASA) in the frame of the Product Environmental Footprint initiative on the framework, to enable the publication of verified and standardised data in the future.

In addition, the Company is deploying frameworks enabling environmentally-conscious design choices to reduce the footprint of projects and optimise aspects such as product end-of-life management and critical raw materials usage. For instance, in 2022 environmental assessments have complemented research & technology decision-making processes related to commercial aircraft activities. Besides, as an example and part of its Eco-design initiative, the Defence and Space Division used LCA for the development of the Sentinel satellites that are built for the ESA. The Company's Defence and Space Division is engaged in a strategic transformation process which will focus on increasing the circularity of its products, and expanding its product environmental impact assessment capabilities to include topics such as hybrid propulsion. These assessments would be performed in addition to the regular LCA assessments for satellites.

#### Digitalisation, Traceability and Criticality Mapping

The Company leverages digitalisation as an enabler to optimise and reduce its environmental footprint. For example, some applications seek to improve design and material utilisation, or to optimise usage of critical resources. At the same time, traceability of parts is essential to facilitate recycling. The Company reports on marking parts to facilitate the ability to reuse, recycle, and repair, while complying with legal provisions applicable to the sector. In addition, the Company has launched a dedicated traceability project to increase data availability and transparency from the aircraft "Bill of Materials" and leveraging on digital capabilities in collaboration with its supply chain.

As recommended by the EU Critical Raw Material ("CRM") framework, the Company has created and is maintaining a dedicated Company framework – CRM. It is an internal methodology to assess that criticality of raw materials has been developed on the axis of supply risk, environmental and ethical impacts. Based on this, a regularly updated watchlist of the most critical raw materials for the Company has been defined to influence design choices. The mapping of CRM in Company's products is currently ongoing, based on available bill of materials, in the frame of an internal project. Additionally, the methodology is currently being reviewed and improved by an external party, prior to being delivered in 2023.

#### **Competence Management**

Circularity is a part of the Company's sustainability and environment competency strategy. Accordingly, related training modules have been identified and are in the process of being integrated in the Company's training catalogue.

### 1.2.5 Water

#### I. Introduction

The Company's water usage is mostly linked to non-industrial uses, including sanitary, heating, ventilation and air conditioning, canteens and fire extinguishing. Around 15% of the water purchased/withdrawn is used for industrial uses such as surface treatment, machining, non-destructive testing and painting. This section covers both withdrawal and discharge.

Water consideration is included in the Company's LCA approach. Procuring the required water does not currently represent a material cost for the Company as overall withdrawn volumes are relatively limited, especially for its industrial operations. However, securing water availability to operate the industrial processes requiring water is critical for the Company and its supply chain to ensure business continuity. The Company analyses current and projected local water stress levels to understand where the Company's activities have the greatest impact on water resources and prioritise actions in these areas (*e.g.* south of Spain, northern China). This analysis is based on the World Resources Institute's Aqueduct Water Risk Atlas tool. Of note, the Company has also identified water as a relevant topic in its supply-chain roadmap and is currently assessing water-related impacts and risks in the supply chain. Due diligence aspects with regards to the potential environmental impact on water resources in the Company supply chain are described in section "– 1.2.15 Responsible Supply Chain".

Water discharge quality is managed by each site directly to ensure compliance with applicable local regulatory requirements.

WATER	GRI		SASB		SDGs	Others	
	303 – Water and Effluents				9-12-13-17		
Highest governance body(ies) involved	Board of Directors / Executive Committe		ecutive Steering (	Committee			
Related corporate policies	Environmental Policy	, Code of Conduct					
Management system Relevant certifications	EMS – Environmenta ISO 14001 – 88% of						
KPIs	Target 2030	Baseline 2015	2021	2022	2022 vs. 2021	2022 vs. Baseline	
Water:							
Water purchased (m <sup>3</sup> )	-50%	3,323,228	2,631,363	2,889,557	+9.8%	-13%	
Water withdrawal (m <sup>3</sup> )	0% increase	3,766,153	3,345,261	3,672,217	+9.8%	-2.5%	
Other key metrics (More metrics available in "– 1.	2.17 ESG Data Board")		2021	2022	2022 vs. 2021		
Percentage of water withdrawal from all areas with high water stress <sup>(1)</sup>		34%	30%	-4p.p.			
Metrics assumptions		<sup>(1)</sup> Areas identified with high or extremely high water stress. Water stress level as defined per the Aqueduct Water Risk Atlas in medium scenario for 2030.					
Additional resources	Environmental Policy	∕ Statement <b>`⊎</b> , Sust	ainability on Airbi	us.com 🖌			

#### II. Governance

The Airbus Environmental Policy and overall governance, as described in "- 1.2.2 Climate Change" are applicable to water.

#### III. Risk Management

Environmental risk and opportunities, including the ones related to water, are managed following the Company's ERM system, as described in the section "– 1.2.2 Climate Change". In addition, water has been identified as relevant to climate change physical risks: work is ongoing to update the above-mentioned risks in line with the TCFD.

#### **IV. Implementation/Activities**

In order to better monitor its approach with regards to water management, the Company has set the following 2030 targets (*vs.* 2015 baseline):

- -50% reduction in purchased water;
- 0% increase in water withdrawal.

The Company's water usage is mostly linked to sanitation and general uses (around 85%), while the rest is used in productionrelated processes. The underlying approach is to reduce the use of potable water for uses where it is not necessary, while ensuring that the overall withdrawal does not increase. While all concerned sites are working towards these targets to ensure advanced water management practices are implemented, a keen focus is put on areas with current or future high water stress levels. For example, local water stress levels are used as a criterion for prioritising the funding of projects (OpEx and CapEx) and for selecting sites for the launch of pilot projects (*e.g.* proof of concept launched in Illescas (Spain) on digitised and automated water consumption real-time monitoring). The strategy is based on the following eight pillars:

Key pillars	Description and rationale	Examples of projects
Measure/Metre	Measuring as a prerequisite to identify water flows and manage consumption.	Installation of smart water metres with automated and digital data transfer, high frequency and increased granularity (e.g. commercial aircraft sites and Airbus Defence and Space Division sites in Europe).
Monitor	Track consumption, identify biggest consumers to focus priorities; detect deviations.	Smart metering on site/building/asset level, connection to digital platforms, creation of KPIs and regular reports, alert systems.
Avoid waste	Identify and fix leakages, reconsider processes.	Leakage detection campaigns at Blagnac (France) and Mirabel (Canada) sites.
Reduce	Increase efficiency; equipment retrofit.	Implementation of latest technical solutions for cooling at Illescas site (Spain), air conditioning, boilers and sanitary equipment retrofit at Puerto Real site (Spain), replacement of water chiller with air-cooled systems in Portsmouth (UK), reduction of irrigation at Miami (US) and Tianjin (China) sites.
Reuse	Create (closed) loops; use the same volume several times.	Reuse for non-drinking purposes (e.g. toilets, gardening), industrial process water loops for surface treatment and air conditioning.
Replace	Use rainwater, surface water, groundwater.	River/lake water treatment and reuse at Hamburg and Friedrichshafen sites (Germany), rainwater harvesting at Toulouse site (France), groundwater use at Donauwörth site (Germany).
New Building Design	Ensure high water efficiency standards from the design phase.	Certified building standards, e.g. LEED (Silver certification, Mobile site, US).
Communication	Inform and engage employees.	Employee awareness campaigns (e.g. World Water Day communication on internal portal).

In 2022, water withdrawal volumes increased by about 10% compared to 2021, mainly as a result of people returning to the workplace after the COVID-19 period. When compared to 2015 baseline, water withdrawal reduced by 2.5% while purchased

water dropped by 13%. In 2022, leaks were identified and fixed in Blagnac (France) and Mirabel (Canada), with an estimated impact of less than 2% on total water withdrawal.

# 1.2.6 Biodiversity

#### I. Introduction

The Company recognises the considerable pressure planet Earth is facing as a result of loss of biodiversity. The latest <u>2019 report</u> of the Intergovernmental Science-Policy Platform on Biodiversity and Ecosystem Services ("IPBES") demonstrates that the health of ecosystems is deteriorating more rapidly than ever and the 2021 IPBES-IPCC co-sponsored workshop shows the clear interdependencies between climate action and biodiversity protection. In this context, the Company intends to improve its understanding of the impacts its activities and biodiversity may have on each other alongside the interdependencies of this subject with the Company's ongoing climate actions.

Moreover, the Company aims to contribute to the updated and new goals and objectives for biodiversity. These include the ones for 2030 and 2050 agreed at the 15<sup>th</sup> Conference of the Parties of the UN Convention on Biological Diversity in December 2022, in Montreal, according to which all signatory countries should update their National Biodiversity Strategies and Action Plans as well as National Biodiversity Finance Strategies. Key goals are also ones set by the European Union in the EU Green Deal and the EU Biodiversity Strategy of 2020 that place the European Union at the forefront of this transformation.

#### II. Governance

The Airbus Environmental Policy and overall governance, as described in "– 1.2.2 Climate Change" applies to the biodiversity topic.

#### III. Risk Management

Environmental risk and opportunities are managed following the Company's ERM system, as described in the section "– 1.2.2 Climate Change".

#### **IV. Implementation/Activities**

In order to progress its understanding of the impact of its activities on biodiversity, the Company has identified the IPBES report as a relevant framework to follow. In 2022, the Company launched a project to compile an inventory of potential impacts across the five drivers of biodiversity loss: changing use of sea and lands, direct exploitation of organisms, climate change, pollution and invasive non-native species. Meanwhile, the Company presumes that the most material biodiversity loss impact is linked to the impact of its commercial aircraft activities on climate change and, as such, efforts are prioritised alongside the existing climaterelated initiatives. See "– 1.2.2 Climate Change". In addition, a number of mitigation actions have been started in relation to the other drivers.

Pollution: see "- 1.2.3 Pollution".

0 F

#### **Changing Use of Land**

Overall, the ground footprint of the aviation industry, as a global means of transportation, is limited to local sites; mostly airports and related activities. As for the Company, its operations are located at a number of industrial sites. When building a new site or extending an existing one, the Company engages with local partners on conservation and remediation projects to preserve flora and fauna that were impacted by the Company's industrial activities. This is done in line with applicable legal requirements. In France, for instance, during and after construction works, the Company strives to apply the *Avoid*, *Reduce, Compensate* mitigation hierarchy, as well as establish a budget for compensation measures that goes beyond the duration of the project (for maintenance for example). This requires identifying areas rich in biodiversity (in particular protected species), identifying the potential impacts on biodiversity, and carrying

out, if required, the necessary biodiversity inventories and the applicable deadlines in the timeline of each project.

#### **Restoring Biodiversity**

The Company's space products, and more especially Earth-observation satellites, play an instrumental role in the understanding of biodiversity evolution. See "– 1.2.2 Climate Change" / Transition plan / Products and services supporting climate monitoring and adaptation.

In addition, the Company through its corporate community work and its Airbus Foundation has supported a number of biodiversity projects that aim to help preserve wildlife and natural ecosystems at a community level, such as contributing to the International Union for Conservation of Nature (IUCN) forest restoration project. See "– 1.2.16 Community Impact".

# Build Our Business on the Foundation of Safety and Quality

### 1.2.7 Aviation and Product Safety

#### I. Introduction

The Company believes that everyone in the aerospace industry has a role to play to further enhance the safety of the air transport system. Flying today is safer than ever before, and collective efforts continue to ensure that it will be even safer by anticipating and responding to risks, threats and challenges. While the foundations of the air transport system are built on regulatory compliance, the safety culture at the Company goes beyond compliance with certification and continued airworthiness requirements to also focus on safety enhancement activities in products and services. This also extends to the products and services of the Company's Defence and Space Division that offer communication, collaboration and intelligence knowledge solutions to assist government authorities, emergency service providers and healthcare providers. For further information, see "– Information on the Company's Activities – 1.1.4 Defence and Space".

Aviation / Product Safety	GRI		SASB	SDGs	Others		
	416 – Customer Health and Safety		Product Safety	12			
Highest governance body(ies) involved		Product Safety Board (PSB), involving several Executive Committee members Board of Directors					
Related corporate policies	Airbus Produ	uct Safety Company Policy	(A67)				
Management system Relevant certifications	Corporate Safety Management System SMS EASA regulation (Parts 21/145/147/M/ORA), EU 996/2010, EU 376/2014 Products (for Commercial Aircraft products), ECSS-Q ST-40-C (for Space Products) and Def-Stan 00-56 (for Defence Products) EN9100, EN9001, EN9110, AQAP 2110, AQAP 2210 and AQAP 2310						
KPIs		Target	Horizon	2021	2022		
% SMS officers nominated		100%	permanent	100%	100%		
% SMS officers trained		100%	permanent	100%	100%		
Other key metrics				2021	2022		
Fatal accident rate Industry wide(1)				0.03 (Gen4)	0.05 (Gen4)		
Metrics assumptions	(1) 10 year mo	oving average fatal accident	t rate (per million flights) pe	r aircraft generation			
Additional resources		Code of Conduct실, Product Safety on Airbus.com실, Safety in Operations on Airbus.com실, Safety investigation on Airbus.com실, Health Onboard실, Accident Statistics website실					

#### II. Governance

A dedicated safety organisation within the Company acts as an independent voice of safety. The Chief Product Safety Officer for the commercial aircraft activities of the Company reports directly to the CEO and is the Chairman of the Product Safety Board (PSB). Several Executive Committee members and senior executives are part of the PSB. This ensures proactive safety decision-making is based on multidisciplinary assessments at the highest decision level of the Company. The PSB makes decisions regarding technical aspects, safety governance and strategy. Regular reviews with the Board of Directors are also performed.

#### The Company's Safety Management System

Consistent with ICAO Annex 19, the Company's Corporate Safety Management System ("**SMS**") is based on the four ICAO pillars: safety policy and objectives, safety risk management, safety assurance, and safety promotion. The Company's Corporate SMS principles also integrate the end-to-end approach to safety with the Company's suppliers and operators. This is facilitated by an appointed corporate SMS Officer and SMS Officers per function with support from a network of nominated SMS representatives throughout the Company.

#### The Company's Safety Strategy

To support the Company vision for safety – "we constantly strive to enhance safety together in our quest to reach zero accident" – the Company's product safety strategy is to:

- implement programmes to continuously enhance the safety culture to ensure each employee has a personal and collective engagement consistent with the Company's safety values;
- provide means so that any employee can report safety concerns;
- ensure product safety is a priority in decision making; and
- share lessons learned and best practices with internal and external stakeholders, and take action as appropriate also based on identified top safety threats or opportunities.

#### **Regulatory Compliance**

Product certifications are provided by the competent aviation authorities including the main civil aviation authorities and specific military authorities. Within each Division, and according to their respective functions, the Company works to ensure compliance through design and certification of products under EASA Part 21 Design Organisation Approvals (DOA); ECSS-Q ST-40-C (for space products) and Def-Stan 00-56 (for defence products); manufacturing under Production Organisation Approvals (POA); monitoring of in-service safety through approved EASA Part-M Continuing Airworthiness Management Organisations (CAMO); aircraft maintenance and retrofit operations conducted in line with civil and military EASA Part 145 regulations; and training provided to flight crews, cabin crews and maintenance crews through EASA Part 147 Approved Training Organisations (ATO).

The certified organisations within the Company where specific approvals are granted by the aviation authorities, are audited and monitored by these authorities to ensure compliance with regulatory requirements. Additional audits are conducted by third parties as part of the quality certifications appropriate to each Division, including EN9100, EN9001, EN9110, AQAP 2110, AQAP 2210 and AQAP 2310.

#### **Commitment to Just and Fair Culture**

This commitment ensures that the appropriate reporting channels are available and known to all employees to report product safety and quality-related matters in an atmosphere of trust and empowerment. It is documented and endorsed with the signature of the CEO, Executive Committee members and top management.

#### III. Risk Management

Applying proactive risk management principles has contributed to significant improvements to the safety of flight in recent decades. This risk management approach drives the Company's corporate safety process, which has been in place for more than 15 years. It supports the principles of the Company's safety enhancement culture, going beyond compliance with certification and airworthiness duties.

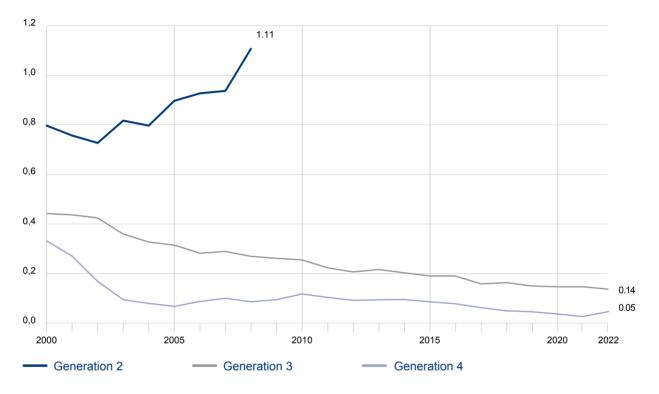
#### **IV.** Implementation/Activities

Consistent with its end-to-end approach and as part of its safety strategy, the Company has several collaborative initiatives that contribute to reinforcing resilience capabilities in the air transport system and enhancing the safety level of its products with all key actors.

For example, the Company is working with its supply chain to extend its safety enhancement principles with its suppliers. This includes specific SMS forums and initiatives with its suppliers, which reinforce the collaborative approach for optimising responses to in-service feedback and reports. To ensure the safety and quality of parts used in aircraft and spacecraft manufacturing guarantees that the final product will meet safety and quality standards, the Company cascades related requirements to all its direct suppliers through contractual terms and the Supplier Code of Conduct. These go beyond ISO EN9100 quality standards, with the requirement for suppliers to continuously train their employees on quality assurance and ensure they are appropriately skilled. The Company leads an annual audit campaign to verify all quality requirements are met, including performance and compliance. Priorities are defined based on risk ranking criteria that consider parts criticality, operational maturity and production capacity.

Sharing safety information is a key contributor to increasing the level of safety. There have been 26 flight safety conferences with the Company's customers since the first was held in 1994. Another means of sharing information is through "Safety first", the Company's safety magazine contributing to the enhancement of safety for aircraft operations by increasing knowledge and communication on safety-related topics. It reaches over 1,500 aviation professionals daily *via* the website safetyfirst.airbus.com and the Safety-first app. D10X (short for Air Transport Safety, Destination 10X Together) is another collaborative initiative with airlines. The aim of D10X is to propose and share pragmatic solutions together with operators of Company's aircraft for the key safety issues identified within this network.

In addition to these external safety promotion initiatives, the Company invests in internal safety promotion with the objective of continuously reinforcing the safety culture of all employees. This is supported by different means including communication campaigns, training, safety awareness sessions, and development of a safety promotion centre. SMS officers are nominated and trained in all key business functions to ensure implementation, and operation of the SMS within the Company, including safety promotion. Since February 2021, all SMS officers have been nominated and trained. The abovementioned commitment to a just and fair reporting culture is another example of an initiative that promotes the Company's safety culture. These elements are integrated in the Company's SMS action plan. The Company also continues to innovate to benefit from technological evolutions to further enhance both operations and safety. All these initiatives lead to continuous improvement of the safety record. This is illustrated in statistics (below) showing that the latest fourth-generation jets are the safest. All Airbus' fly-by-wire family aircraft (including A320, A330/A340, A380, A350, A220 fleets) are the latest fourth-generation aircraft.



#### 10 year moving average fatal accident rate (per million flights) per aircraft generation

Fig. 10 year moving average fatal accident rate (per million flights) per aircraft generation.

Source of data: official accident reports, ICAO, Cirium, and Company databases. Flight cycle data provided by Cirium.

## 1.2.8 Cyber Security

#### I. Introduction

Cyber security risks have the potential to impact all business operations, employees, plus products and services if incorrectly managed – either in confidentiality, availability or integrity. As such, the Company undertakes a continual process of cyber security risk identification and remediation, supplemented with significant cyber security capabilities for the anticipation, prevention, detection and response to cyber threats and events. Cyber security risk management is a core element of modern organisations, thus the Company has developed state-of-theart cyber capabilities for the defence, detection and response to emerging cyber threats. The cyber security paradigm adopts a compliance, regulatory and risk-based approach embedded across four asset bodies: IM, industrial, products and services, and people and workplace domains.

Developing cyber security as a function of the business, with the relevant capabilities and stakeholders, ensures an evolutionary approach for continued protection against emerging threats and to support the business in securely enabling its digital transformation.

1.2 Non-Financial Information

Cyber Security	GRI	SASB SE	)Gs C	)thers
		Data Security 9,	12	
Highest governance body(ies) involved	Corporate Securit	y Council; Digital Security Team (Cyber Security Validation Body)		
	Airbus Company	Security Policy		
	Security Requiren	nents for Company Information & Data Classification and Protectio	n	
	Security Requiren	nents for Information Systems Management		
Related corporate	Security Requiren	nents for Affiliates		
policies and directives	Security Requiren	nents for Industrial Automation and Control Systems		
	Requirements for	Product Security		
	Requirements on	Information Security for Suppliers		
	Specific Requirem	nents on Information Security for IT Service Providers		
	Manage Airbus Co	ompany Security – aligned to ISO 27001 standard		
Management system	Monitor, Identify 8	Report Company Asset vulnerabilities		
	Assess & Treat Co	ompany Asset Security Risk		
Key metrics			2021	2022
Number of data breache	es reported to data a	uthorities	1	0
Percentage involving co	nfidential information		100%	N/A
Cyber security awarenes	s training e-learning p	articipation (started 1 Jan. 2020, reporting period 1 Oct30 Sep.)	67,475	107,808

Corporate and IM Cyber Security headcount

#### II. Governance

The Company has undertaken a cyber security transformation since 2019 with the establishment of a federated model of digital security encompassing accountable leaders in respective organisational structures such as IT, engineering and operations. A dedicated team for security governance was established, reporting to the Company Chief Security Officer (CSO), responsible for the definition and audit of cyber security directives and methods aligned to major industry standards such as ISO 27001 or IEC62443. The Company Chief Information Security Officer reports to the CSO with a direct reporting line to the CEO. Such an approach ensures localised accountability and reactivity to cyber risks with centralised governance, reporting, technical standards, and processes. Cyber security governance encompasses both Divisions and global operations plus affiliates.

#### **Corporate Security Council**

The Company has established a Corporate Security Council, chaired by the Chief Security Officer, for the coordination of security governance and to ensure consolidated security risk reporting from each of the four asset clusters: IT, industrial, product and services, and people and workplace domains.

#### **Security Governance Directives**

Security directives are published and audited to ensure the Company business follows the same standards for data protection and systems security. Key cyber security directives include the ones listed in the table above (Related Corporate Policies and Directives).

#### III. Risk Management

Confidentiality, integrity and availability are known to define cyber security objectives when thinking about systems risks. Corporate Security is accountable for security risk management and is in charge of defining cyber security risks taxonomy and managing the lifecycle in ERM, including strategy, organisation, roadmap and initiatives at company-wide level.

290

437

In terms of cyber security, risk management is the aggregation of continual risk reporting, cyber security validation processes embedded within security by design principles for projects, applications and infrastructures – in addition to the implementation of digital security controls aligned to the Company's enterprise security architecture standards.

Risk mitigation measures follow the principle of people, process, and technology controls to reduce the likelihood and/or impact of cyber incidents. The Company incorporates mandatory cyber security training and awareness for all employees with additional engagements for employees in higher risk categories or where additional regulatory stipulations apply. Security processes are fixed through security governance directives, business management processes (*e.g.* MC.AS.01 Vulnerability Management), and operating models. Technical security controls are implemented and measured in accordance with ISO 27001 and other industry standard information security management standards.

The Company implements a number of key technical security controls in the reduction of cyber incident likelihood including the rollout of endpoint protection and data loss prevention tools, the implementation of multi-factor authentication, and the adoption of enterprise security architecture approaches. To reduce impact from cyber events, it operates in-house security operations centres covering both commercial and national activities; plus a Computer Emergency Response team ("**CERT**") analysing cyber security threat intelligence and rapidly investigating and containing cyber security incidents. Cyber security risk management is under regular internal and external audit, confirming processes and implementation to both the Company's and industry standards. Technical audits are also conducted regularly on applications, systems and infrastructures in the form of cyber security penetration testing.

Technical red-team (offensive) cyber exercises are conducted minimally once per year for the evaluation of detection and response planning. These are in addition to annual cyber security crisis simulations for evaluation of business continuity and reactivity. See "– Risk Factors – Business-Related Risks – Cyber Security Risks'."

#### **IV. Implementation/Activities**

Building upon the enhancements of 2021, a number of key initiative were undertaken in 2022 to improve the cyber security position, reduce associated risks and decrease the likelihood of successful cyber attacks, including:

- maintaining full coverage of core divisional company-issued laptops deployed with Endpoint Detection & Response (EDR) tools;
- further enhancing data encryption mechanisms, especially for cloud based security;
- maintaining compliance with existing and evolving cyber security regulations, and anticipating future national, international, and sector-specific cyber security laws;

# 1.2.9 Health and Safety

#### I. Introduction

The Company continues to pursue its zero-harm aspiration. The safety of its employees and others is its top priority. The Company aims to improve the health and well-being of its employees and everyone else who works within the Company perimeter. Health and safety primarily addresses risk identification, and its elimination or prevention, to promote safer and healthier conditions in the workplace.

Aligned with its ERM process, the Company has identified the following priority topics to manage: mental health and wellbeing, hazardous substances and materials, working environment, and

- conducting an in-house full red-team cyber exercise for continual process improvement and controls maturity. In addition to a crisis management anticipation exercise around a ransomware scenario;
- certified Airbus cyber security diploma launched in France, in order to reinforce and future-proof existing cyber security competency, in addition to building an appropriate pipeline for future skills and needs. This diploma was validated by the French administration in charge of delivering professional certifications;
- such activities have continued to reduce the overall cyber security risk, specifically around the increasing threat from ransomware.

#### V. Outlook

There are no signs globally that the threats of cyber attack will decrease; therefore, the Company maintains an advanced cyber security posture and anticipates future threats. Specific focus is placed on:

- ensuring continued compliance to international, national, and industry specific cyber security regulations;
- company resilience; ensuring prevention and recovery from cyber skirmishes, and destructive ransomware attacks;
- extended enterprise and supply chain cyber security collaborations.

on-site contractors health and safety management. Associated mitigation plans are defined jointly by the health and safety and operational organisations.

The Company is applying the principles of the ISO 45001 for its management systems. The Company risk mitigation plans follow the recognised health and safety hierarchy of control, which is hazards elimination, substitution, engineering control, administrative controls and, as a final measure, personal protective equipment. The Company shall comply with a wide range of local and international health and safety regulations. It measures its performance using company-wide indicators, such as the lost time injuries frequency rate, as summarised in the table below:

Health and safety		GRI	SASE	3	SDGs	Others
		403 Occupational Health and Safe	ty		8, 12	Vigilance Plan
Highest governance b	oody(ies) involved	Board of Directors / Ethics, Compliar Occupational Health and Safety G				
Related corporate pol	icies	Occupational Health and Safety Polic	y A41, Airbus Code o	f Conduct		
Management system Relevant certifications	3	Formal Health and Safety Manageme ISO 45001 certified sites cover ~25%				
Key metrics (More in "– 1.2.17 ES	G Data Board")		2021 Published	2021 Adjusted	New	2022 Perimeter
Lost-Time Injury Frequ	uency Rate <sup>(1)(2)(3)</sup>		3.21	2.28		1.60
Lost-Time Injury Frequ	uency Rate – com	mercial aircraft business <sup>(2)(3)</sup>	4.31	3.26		2.25
Lost Time Injury Seve	rity Rate – FISH pe	erimeter <sup>(3)</sup>	-	-		0.046
Near-miss – commercial aircraft business <sup>(1)</sup>		SS <sup>(1)</sup>	19,305	-		28,925
Total health and safety training hours delivered		elivered	128,795			286,815
Number of employees	who received he	alth and safety training <sup>(4)</sup>	28,144			90,490
Number of employees	having attended	"EH&S Certificate" modules 1 & 2(4)	1,309			2,214
Core entities with ISO	45001 or similar	certification	~one third			~one third
% of the Company wo	orkforce covered		25%			25%
Remuneration	Lost Time Injury	rariable pay for executives and "Level I" Frequency rate target and Lost Time Ir ccess share payment made to employ	njury Frequency rate p			
KPI assumptions	and Airbus De entities. 2. The 2021 Airb Atlantic and A aircraft sites). 3. The FISH KPI	blished" company frequency rate inclusion of the creation of A bus commercial aircraft "Adjusted" figure irbus Aerostructures entities (formerly perimeter was adjusted in 2022, see so iod for training-related metrics is from	Airbus Atlantic and Air re excludes sites trans Stelia and Premium A ection IV. Implementa	bus Aerostructu sferred to the ne erotec and part tion/activities be	wly created of Airbus co	Airbus
Additional resources	People Safety or	n Airbus.com א, Code of Conduct – inc	I. Health and Safety c	commitment 🖢		

NB: in 2022, the company rolling FR1 (excluding Airbus Atlantic and Airbus Aerostructures) decreased from 2.28 to 1.60 however if this perimeter included Aerostructures and Airbus Atlantic, the FR1 decreased from 3.29 to 2.23.

#### II. Governance

In 2022 the Company strengthened its governance of health and safety by creating a Company Occupational Health and Safety (OHS) Governance Board. The first meeting in July 2022 was attended by executive representatives of the Company, its Divisions and regions, and was chaired by the Company's Chief Human Resources and Workplace Officer. The mission of the Company OHS Governance Board is to stimulate continuous improvement by reinforcing the compliance and performance oversight required by ISO 45001, and driving the ambition to improve strategic and operational safety, health and wellbeing, while considering the needs of interested parties and the business's sustainability.

A public Airbus Occupational Health and Safety Policy Statement was signed by the Company's CEO in 2021. It enhances and reinforces the company-wide Occupational Health and Safety Policy priorities, principles and key initiatives including:

 the continued identification and management of risks to people and the business that could arise from work activities;

- the application of the principles of the International Standard, ISO 45001, for the Company management system; and
- the development of a culture in which employees take responsibility for their own health and safety and that of others.

Approximately one third of the Company's core entities in home countries are certified to the ISO 45001 Standard for health and safety management systems. The Airbus Defence and Space Division sites have renewed their ISO 45001 accreditation in 2022. Company-wide, this means that about 25% of employees work on sites where the health and safety management system is certified to ISO 45001. Other sites operate to the standards required by the Company Policy and have formal management systems, even though they may not yet be formally certified.

#### III. Risk management

Occupational health and safety risks are managed using the framework provided in the Company methods for "Health and Safety Risk Management" and "Incident Management". Those risks that are considered to have a high potential impact, including in the Company's affiliates, are reported in the Company's ERM system.

The method for risk assessment and control consists of a sequence of logical steps to identify significant hazards, evaluate the risks, and prevent, eliminate or mitigate them. This is done following the hierarchy of control principles: elimination, substitution, engineering control, administrative controls and, as a final measure, personal protective equipment.

The health and safety priority topics identified within the Company and forming part of the Company Vigilance Plan are:

- hazardous substances and materials;
- working environment;
- on-site contractors health and safety management;
- mental health and wellbeing.

The Company has deployed prevention measures and mitigation plans around these topics.

The mitigation of the risk of exposure to hazardous substances and materials requires the Company to adhere to risk control measures when suitable alternatives are not available and subject to appropriate authorisations. The mitigation plan includes the application of relevant Company methods of substances and materials management, the development of surveillance programmes, and the recording and analysis of all prevention and protective activity. Late 2022 saw the closure of a five-year project called REACH-IT, and similar initiatives in the Divisions, aiming at ensuring the compliance of the Company sites with the stringent environment, health and safety conditions described in the European Union's REACH Chromates Authorisations. The project has given the means to local management for maintaining a high level of protection of employees and the environment where chromates are concerned, covering the whole Authorisation period.

Working environment risks include slip, trip and fall, site roads and infrastructure, and work at height. These are key areas of focus for the Company: in particular, working at height considering the potential outcomes. As part of its risk mitigation activities, the Company focuses on immediate containment actions while defining permanent solutions and putting in place robust monitoring, including at top management level.

On-site health and safety contractor management is another priority topic. Due to its activities, the Company has various contractors working on its sites for which the interaction and coordination of activities may generate risks of worker injury or damage to products or infrastructure. As part of the mitigation activities, a company-wide method for supplier and contractor health and safety management (M1243) has been issued. This method sets a standardised health and safety framework for the selection, approval and management of suppliers and contractors who perform work for the Company on its work sites. This method is under deployment locally, considering already existing procedures and in line with local regulatory requirements. Mental health and wellbeing are also topics of attention for the Company, especially given the increasingly challenging personal and environmental factors. A management strategy and mitigation plan have been defined, which include a network of "Wellbeing Focal Points" and relevant training. Further related mitigating activities are detailed in section IV. Implementation/ activities below.

The Company's affiliates report on their health and safety management status through the ICSA exercise or similar system in the Airbus Helicopters Division. Their annual report on key health and safety management system requirements forms part of the ERM process.

#### IV. Implementation/Activities

The Company's goal is to enable an environment that's safe and healthy for all. Risk prevention and promotion of safer and healthier conditions in the workplace are also key wellbeing enablers.

#### Safety

Key risk mitigation activities were pursued in 2022 including the continued promotion of the health and safety culture:

- campaigns to support a safe return to work after a long break such as summer holidays;
- "Safety Awards" at site level to motivate and engage employees;
- safety mobilisation days such as the "Winter Road" campaign, the "Mental Health Day" and "Safety Weeks", supported by "Level IV" managers;
- widespread "Safety Lab" sessions that prompted proactive discussions;
- "Safety Box" training held in dedicated spaces raising awareness about risk prevention. For some years this has been a successful initiative, allowing employees to express and engage on relevant safety topics;
- transparent sharing of safety related information, such as frequency rates and "Flash Alerts".

The Company also refreshed some existing activities and developed new initiatives, such as:

- mandatory environment, health and safety training in particular at managers level;
- extending the "Safety Ambassadors" network;
- deploying multi-functional safety workshops;
- broadcasting videos to encourage employees to be actors of their own safety and to declare safety situations using the FISH tool;
- introducing new topics such as mental health and well-being in the refreshed version of the "Safety Boxes" for the sites where all employees have completed the original "Safety Box".

Projects such as "People Safety@Work" (PS@W) for the Company's commercial aircraft activities, the "We Care" initiative in the Airbus Defence and Space Division extended to nonoperational areas, and the "Safe Together" initiative in the Airbus Helicopters Division, continue the pursuit of positive cultural and behavioural change. New harmonised training courses have been, and are being, developed to support culture change and risk prevention, including:

- health and safety fundamentals A digital course providing a high-level overview of occupational health and safety, the regulatory framework and the management system approach in securing a safer and healthier work environment;
- induction training to guide managers in how to deliver an effective workplace health and safety induction for new team members, also demonstrating the Company's commitment to health, safety and wellbeing;

Over 286,815 hours of dedicated health and safety training were delivered to 90,490 individual employees between October 2021 and September 2022.

Since their creation, around 4,000 employees have attended modules 1 and 2 of the "Airbus Environment and Health & Safety (EHS) Leadership Certificate". Between October 2021 and September 2022, 2,214 employees attended these modules. Modules 3 and 4 have been made available from end 2022. Successful completion of all four modules will result in an externally validated certificate in health and safety competence.

Leadership involvement is key in stimulating continual improvement. More than 180 executives and "Level IV" managers completed the "Leadership Masterclass on Environment and Health & Safety" between October 2021 to September 2022. In addition, the majority of executives and "Level IV" managers have now attended the practical "Back to the Floor" health and safety training.

#### **Occupational Health and Wellbeing**

Psychological health and wellbeing are priorities for the Company. Whilst the causes of psychological issues tend to be multifactorial, this does not alleviate the ethical and commercial reasons for supporting employees in pursuit of a state of wellbeing – which is more than just the absence of ill-health.

Mental health consultations are offered to employees on site and remotely, providing opportunities for them to anonymously express concerns about personal or professional aspects in their life. In addition, health and wellbeing support material is made available on the Company's intranet pages.

Initiatives such as "Wellbeing seminars", "Mental Health days" and "Therapy dogs" visiting sites have helped to raise awareness and open discussion on these sensitive topics. The role of "Wellbeing Ambassador" has been created and will be deployed in 2023.

In 2022, the mandatory training list for managers included:

 "Mental Health Awareness", exploring ways to recognise and address mental health concerns and supporting managers in promoting good mental health;  "Health and Safety Conscience of a Leader", reinforcing the accident prevention role of leaders and the importance of developing a positive health and safety culture.

Finally, the occupational health teams have continued to robustly support the fight against COVID-19 and its consequences, by providing advice and support for individual employees and the business as a whole.

#### **Reporting and Indicators**

The Company's employees are required to report accidents, near misses and hazards to their manager, who is consequently required to investigate. The incident and investigation details are recorded and this data is analysed to identify opportunities for risk mitigation and overall performance reporting. Lost time injuries are reviewed and assessed where appropriate by the relevant bodies, including safety committees. The Frequency rate performance is also periodically shared with relevant work councils, including the SE-WC.

Company-wide data collection and analysis is performed on FISH (Federated Information for Environment, Safety and Health), a global environment, health and safety platform, including an incident management module. Around 80% of the Company's employees including the active workforce, apprentices and temporary employees, are estimated to be covered under the FISH platform. The FISH perimeter continues to be progressively extended. The deployment of the incident management module is ongoing at sites in North America and the Asia Pacific region. Complimentary data are monitored by the operational health and safety teams. The harmonisation of data management and thus more powerful analysis remains a goal.

One of the indicators used by the Company to measure its performance is the lost time injury (LTI) frequency rate (the "FR1"). This indicator is a company-wide standard designed to enable geographical and organisational comparisons and it may differ from the formulae used by other companies. This indicator considers the work-related lost time injuries in relation to the working hours, on a rolling year basis. In the company incident management method, lost time injuries are defined as those that require medical attention and which cause the employee to be absent from their normal work activity for 24 hours or more, not counting the day of the accident but including weekends and holidays. This produces a figure of the number of injuries per one million (1,000,000) worked hours. The 2022 end-of-year figure of the rolling frequency rate amounts to 1.60 Company-wide and 2.25 for the Company's commercial aircraft perimeter.

#### 4 3 2.18 2.06 2.01 1.92 1.85 1 78 73 1 64 2 1 62 1 60 1 0 F М T J s 0 D .1 Μ Δ Δ Ν 2022 AIRBUS

#### The Company rolling 12 months employee lost time injury frequency rate

The Company perimeter of the FR1 covers:

- all main sites in France, Germany and Spain for the Company's commercial aircraft perimeter and the Company Divisions;
- all main sites in UK for the Company's commercial aircraft perimeter and the Airbus Defence and Space Division;
- the Company's commercial aircraft plants in Mobile, US and in Tianjin, China;
- the Airbus Defence and Space Division site in Poland;
- in 2022 includes the consolidated data from the Airbus Helicopter Division's Asia Pacific and Latin America affiliates;
- not included are the newly created Airbus Atlantic and Airbus Aerostructures entities (and the French and German sites transferred to such entities in 2022).

In the case of the Airbus commercial aircraft business FR1 perimeter, all main sites in France, Germany, Spain and UK, and the commercial aircraft plants in Mobile, USA and in Tianjin, China are included (for the avoidance of doubt, the Airbus Helicopters and Airbus Defence and Space Divisions, and the French and German sites transferred to the newly created Airbus Atlantic and Airbus Aerostructures entities are not included).

Company-wide, the Company experienced an improvement of more than 29% in the adjusted perimeter in frequency rate in 2022. The frequency rate figures are reviewed monthly by the CEO and the Executive Committee and the data shared with all executives and senior leaders in a monthly webinar.

In addition for 2022, the Company is publishing an injury severity rate indicator. This indicator measures severity of an injury by the number of lost workdays caused by the injury, enabling another view of key risk areas. The severity rate perimeter is limited to the FISH coverage and amounts to 0.046.

A total of 28,925 near misses have been declared on FISH in the commercial aircraft perimeter. The Company pursues investigation of near misses to identify cause agents and mitigation actions that support accident prevention measures.

#### V. Outlook

As part of the health, safety and operational environment "2030 Flightpath" vision, the Company aims to reduce the risk of workrelated injury and ill-health even further, by continually improving management system elements, monitoring and data analysis. To enhance this approach, a company-wide health and safety incident review panel is being put in place to provide oversight of incident management and data quality. This oversight will include the work of the current local level review panels. which determine accident classification. For 2023 onwards the ambition is to also audit FR1 at divisional / business level. The Company will also continue to pursue its geographical deployment of the FISH platform and tools supporting the prevention and measurement of physical and ill-health risk. Leadership competence will be further enhanced by the deployment of the final modules of the "Airbus Environment and Health & Safety (EHS) Leadership Certificate", which will provide managers with an externally validated certificate in health and safety management.

# Respect Human Rights and Foster Inclusion

# 1.2.10 Human Rights

#### I. Introduction

#### A Commitment to Respect Human Rights

As a signatory to the United Nations Global Compact since 2003, the Company is committed to upholding international human rights principles and standards, including the International Bill of Human Rights, the International Labour Organization's ("**ILO**") Declaration on Fundamental Principles and Rights at Work and its Core Labour Standards. In doing so, the Company aims to implement policies and processes that respect applicable law in the countries in which the Company operates and take into account the UN Guiding Principles for Business and Human Rights, and the Organisation for Economic Co-operation and Development's ("**OECD**") Guidelines for Multinational Enterprises.

"Respect for human rights" was prioritised by the Company as one of the four sustainability commitments agreed by the Executive Committee and the ECSC at Board level during 2020. In addition, in reflection of the growing importance it places on this topic, the Company endorsed including "respect human rights" as part of its 2023 Top Company Objectives in the *"in all we do, we"* section which aims to anchor good governance practices and values into the business.

The Company's actions to progress its ambition to "embed and advance respect for human rights throughout its business, operations and supply chain related to activities under its full, direct control" follow recommendations identified through a human rights impact and gap analysis conducted by a specialist external human rights consultancy in 2019. This analysis considered current and upcoming regulatory requirements and international best practice as well as international principles and standards, including the UN Guiding Principles for Business and Human Rights. Details of these actions follow.

4

28

Human Rights	GRI	SASB	SDGs	Others	Others		
	3-3 Management of material topics 408 Child Labour 409 Forced or Compulsory Labour		4,5,8,16		Vigilance Plan		
Highest governance body(ies) involved	Board of Directors / ECSC Executive Committee						
Related corporate policies and reference documents	Code of Conduct; International Framewor Airbus Human Rights Policy	Code of Conduct; International Framework Agreement; Airbus Supplier Code of Conduct; Airbus Human Rights Policy					
Commitments to take into account external standards and frameworks	International Bill of Human Rights, ILO's Declaration on Fundamental Principles and Rights at Work and its Core Labour Standards, OECD Guidelines for Multinational Enterprises, United Nations Guiding Principles						

KPIs	Target	Target year	2021	2022	2022 vs. 2021
% of investigations completed or in progress <sup>(1)</sup>	100%	Permanent	100%	100%	-
% of sites having undertaken a social assessment <sup>(2)</sup>	100%	2026	10%(6)	29%	+19pp
% of findings closed within 18-months <sup>(3)</sup>	100%	Permanent	100%(7)	100%(7)	_
Other key metrics			2021	2022	2022 vs. 2021
Number of participants to human rights trainings – cumulative, reporting period: 1 Oct30 Sep <sup>(4)</sup>				6955	+1166

Number of alerts of human rights concerns<sup>(5)</sup>

#### KPI and metrics assumptions:

<sup>(1)</sup> Following reports of concerns linked to forced and child labour and other labour rights.

<sup>(2)</sup> % of the Company's sites with over 100 employees, cumulative since 2020, undergoing a social assessment including human and labour rights (based on number of in scope sites at 2020).

<sup>(3)</sup> Following social assessments including human and labour rights, carried out on the Company's sites.

<sup>(4)</sup> Cumulative number of participants who have completed e-learning modules on human rights and modern slavery since 2018.

<sup>(5)</sup> Including forced labour and labour rights (received via OpenLine and other means) through the Company's supply chain.

(6) Cumulative since 2020. Due to a change in calculation methodology, this number has been reduced based on the 2021 report.

<sup>(7)</sup> Number of site findings closed within 18 months 100%. Closure of identified findings related to corporate management systems

pending release of the Company's Sustainability Due Diligence and Human Rights Directive.

Additional resources	Code of Conduct뇔, Supplier Code of Conduct뇔, Modern Slavery Statement뇔, Human Rights on Airbus.com님,
	OECD Guidelines for Multinational Enterprises뇤, Due Diligence Guidance for Responsible Business Conduct뇤, ILO Declaration on Fundamental Principles and Rights at Work뇤

#### II. Governance

The Executive Vice-President Communication and Corporate Affairs has top level accountability for human rights at Executive Committee level. During 2022, following formalisation of the Company's governance arrangements for human rights in 2020, the Company held a number of meetings and presentations to support and advance respect for human rights. These included:

Governance	Number of meetings in 2022	Key responsibilities
Human Rights Core Team, chaired by the Head of Human Rights Roadmap	Target 6 (achieved)	Ensuring the development and delivery of the human rights roadmap, including actions against agreed targets and support for awareness raising and capacity building.
Human Rights Steering Committee, chaired by the Head of Sustainability and Environment	Target 3 (achieved)	Providing strategic guidance to support decision making and prioritisation, as well as providing guidance and support on progress.
Presentation on human rights to the <b>Executive Committee</b>	Target 2 (achieved)	Agree and guide the strategic direction of the Company's human rights ambition, agree and guide the prioritisation of initiatives and resource allocation for implementation and review the status and effectiveness of actions in progress (including roadmap/targets/KPIs).
Presentation on human rights Target 1 at the ECSC (achieved)		Make and support decisions on identified salient issues and emerging significant risks, make and support decisions on key trends/legislation and provide feedback and steering as required.

During 2022, the Company reviewed its governance on human rights to reflect its transition from policy-setting into business integration. Part of this review included a review of the role of the Human Rights Multi-Functional Team (MFT) which has now transitioned into a Human Rights Core Team. The Core Team is made up of multi-divisional and multi-functional representatives from within the Company with key actions aligned to delivery of the Human Rights Roadmap. In addition, the mandate of key internal networks, including the Sustainability Ambassadors' network and the Ethics and Compliance network were extended to cover the topic of human rights. Work will continue to embed human rights into these networks and ensure they have the right competencies to adequately support the Human Rights Roadmap.

#### **Human Rights Policy**

Building on the human rights commitments and expectations that have existed in various key documents for many years (including within the Airbus International Framework Agreement signed in 2005, the Company's Code of Conduct and Supplier Code of Conduct), a key focus for 2022 included efforts to consolidate commitments to human rights standards and principles as well as expectations in this respect (aligned to international human rights standards and principles including the United Nations Guiding Principles for Business and Human Rights, the ILO Core Conventions on Labour Standards and the OECD Guidelines for Multinational Enterprises), into a specific internal Human Rights Policy which was formally approved in 2022 and endorsed by members of the Executive Committee.

A number of internal and external stakeholders supported the creation of the policy including divisional and functional representatives of the Human Rights Core Team and Steering Committee and members of the Legal & Compliance team. Externally the policy was reviewed by representatives from specialist expert human rights organisations, academics and civil society. The policy was also presented and discussed at the Airbus Global Forum which brings together social partner representatives from the Company's sites around the world and the *Societas Europaea* Works Council (**"SE-WC**") which represents the Company's European social partners (see "– 1.2.12 Social Dialogue"). An external Human Rights Policy Statement by the Company's CEO, Guillaume Faury, was published on the Company's website and provides a top level summary of the Company's Human Rights Policy commitments.

The commitments contained within the Human Rights Policy will be integrated into the Company through the deployment of a dedicated internal Directive. This Directive brings together external requirements such as legal requirements and international standards and principles, as well as existing internal commitments relating to human rights including through the Airbus Code of Conduct, Airbus Supplier Code of Conduct, the International Framework Agreement and the Airbus Human Rights Policy. A key focus of 2022 included raising awareness of the Directive and respective requirements with a view to prepare the integration of the requirements into the Company's internal management system and processes. This work will continue to be a focus during 2023.

#### III. Risk Management

The Company's identified salient human rights issues are embedded into the Company's risk portfolio in the frame of the Company's ERM system and associated response plans developed to address identified impacts. Actions are reviewed regularly by the Human Rights Core Team and any salient human rights issues requiring particular focus are escalated to the Human Rights Steering Committee as well as the Executive Committee and ECSC as required. An update of actions related to the Company's salient human rights issues follows, with further actions progressing throughout 2023. Taking into account that salient human rights issues may change over time due to internal and external influences, the Company is committed to reviewing them regularly and at least once per year.

#### **Salient Human Rights Issues**

The Company's initial salient human rights issues were identified through a human rights impact and gap analysis carried out in 2019. This identification was based on desktop research, a benchmark of industry peers and companies in similar industries and an analysis of stakeholder expectations, including consideration from a rightsholder perspective. These issues were reviewed, updated and validated during 2020 through the Human Rights MFT and engagement with a number of key external stakeholders, including human rights NGOs, academics/ researchers and industry groups. The identified salient human rights issues (with impacted rightsholders in parentheses) and actions undertaken during 2022 follows:

- impact of products and services (passengers and citizens): Overseen by the Company's Executive Committee, the Company continued to review how to integrate human rights due diligence through existing processes and tools with a view to mitigating the risk of misuse of its defence products. For further details of actions related to this salient issue, please see the Due Diligence section below;
- forced and child labour and other labour rights (contractors and supply chain): Key activities to mitigate the risk of forced and child labour and other labour rights in the Company's supply chain included the continued roll out of the Company's revised Supplier Code of Conduct, with strengthened expectations on forced and child labour as well as other human and labour rights and a requirement for suppliers to formally confirm adherence to the Supplier Code of Conduct and to cascade the principles throughout their supply chain. In addition, the Company took actions to include human rights in the supplier onboarding process and to strengthen its supply chain due diligence including updated risk mapping (country and activity) and a review of its risk identification and alert management process. For further information, see the Due Diligence section below and "- 1.2.15 Responsible Supply Chain";
- inclusion and diversity: During 2022, actions to progress this salient issue included a continued focus on the "25 by 25" gender diversity ambition to increase female representation at executive levels of the Company, creating a robust pipeline including specific leadership programmes for women, such as "MyWay" where the Company increased the numbers of cohorts by 100% versus 2021 and to support inclusive leadership. Furthermore, a mandatory inclusion and diversity training module was rolled out for all employees achieving more than 95% by the end of 2022. For further information, see "- 1.2.11 Inclusion and Diversity";
- the transition to decarbonisation (supply chain): 2022 was dedicated to identifying the key areas of risk that the Company's transition to decarbonisation may create, affecting in particular human rights. The identified areas include the potential impact on communities due to the production of SAF, carbon offset initiatives and specific minerals required in the development and manufacturing of new technology. The Company is already engaged in various coalitions (*e.g.* the Roundtable for Sustainable Biomaterials and the International Sustainability and Carbon Certification) to ensure that human rights dimensions are considered in these areas. For further information see "- 1.2.2 Climate Change" and "- 1.2.15 Responsible Supply Chain";
- data privacy: During 2022, the data privacy team continued to implement and improve the data privacy programme throughout the Company. For further information see Privacy section in "- 1.2.14 Business Integrity".

#### Review of salient human rights issues

#### **Salient Human Rights Issues**

- Impacts related to products and services (passengers and citizens)
- Impacts related to diverse and inclusive workplaces (own workforce)
- Risk of forced labour (workers in supply chain)
- Impacts related to sourcing of raw materials (workers in supply chain)

During 2022, the Company undertook a full review of its salient human rights issues. This review followed a similar process of identification as that undertaken in 2019 (*via* comprehensive document review, interviews with key internal stakeholders and verification including with internal and external stakeholders) and prioritisation and weighting based on severity (assessed from scale, scope and remediability criteria) and likelihood. During this review, stakeholder feedback was taken into account which led to the identification and prioritisation of "underlying issues" to support more effective action plans. The review also included an analysis of the Company's ability to use its leverage to influence mitigation of the risk (*e.g.*, whether it is directly linked to the risk), or whether the Company has caused or contributed to the risk. Actions to progress response plans will continue through 2023.

In addition, in order to strengthen the management of the action plans, a governance framework has been established such that the Company's salient human rights issues (and identified underlying issues) are sponsored by relevant members of the Company's Executive Committee who will provide oversight of the action plans within the frame of the Company's risk portfolio. In addition, a process for the regular review of the Company's salient human rights issues is currently being developed which will include ensuring a risk review is performed at least once per year, with a more in-depth review every three years. For full details of the Company's priority risks, see "– 1.2.1 – VII. Airbus' way forward: vigilance plan".

#### **Due Diligence on Human Rights**

During 2022, the Company continued to strengthen its riskbased human rights due diligence taking into account the OECD Due Diligence Guidance for Responsible Business Conduct. This focus, which will continue throughout 2023, included:

- due diligence within the Company's own operations;
- supply chain due diligence;
- product and service due diligence (focused on the Company's defence portfolio).

This due diligence is intended to support identification, prevention or mitigation and remediation of human rights risks across the Company's value chain, including risks related to forced and child labour, working time and wages, freedom of association and discrimination and harassment in both the Company's supply chain and own operations as well as risks in relation to the Company's products and services. Key activities conducted during 2022 under each due diligence workstream includes:

#### Supply Chain Due Diligence

Through the Sustainable Supply Chain Roadmap, the Company undertook a full review of the way it conducts due diligence, including related to human rights, within its supply chain. For full details, see "– 1.2.15 Responsible Supply Chain".

#### Due Diligence Related to Own Operations

Through the HR team, the Company started to develop due diligence in order to identify ways to manage risk related to human rights within its own operations. This included:

- development of a due diligence framework taking into account the OECD Due Diligence Guidance for Responsible Business Conduct;
- formalisation of governance for progressing actions related to this framework, including the nomination of a project lead to support and progress actions;
- prioritisation of actions linked to the Company's salient human rights issues, which includes plans to conduct a risk-based impact and gap analysis to understand the potential risk of forced labour on the Company's sites as well as review of relevant policies and processes.

Further actions will continue during 2023.

#### Product and Service Due Diligence (Focused on the Company's defence portfolio)

Overseen by the Company's Executive Committee, the Company continued to review how to integrate human rights due diligence through existing processes and tools with a view to mitigating the risk of misuse of its defence products. Analysis to date has focused on the Company's products with plans to review integration of the provision of services to follow. Actions during 2022 follow:

- recognising that human rights considerations already exist in the stringent export compliance process, an assessment of the potential integration of actions, upstream of the export control process, to assess the level of risk of potential misuse. This assessment will support a decision to progress to the export control stage;
- the current proposal includes a due diligence process that takes into account the potential risk of Company products being used in violation of human rights using criteria including country risk and intended product use;
- this draft process received approval to move to a pilot phase during 2023 before further evaluation.

Further actions will continue during 2023.

# Social Assessments (Focused on Human and Labour Rights) Conducted on the Company's Own Sites

During 2022, the Company continued to conduct on-site social assessments focused on human and labour rights covering its own sites. These assessments were carried out using an independent third-party social assurance provider consistent with the assessments carried out in the Company's supply chain.

Nineteen onsite social assessments (from a target of 18) were conducted in 2022 in countries including: China, Finland, France, Germany, Malaysia, Morocco, Romania, Saudi Arabia, Singapore, the UAE and the UK. The sites were selected based on an analysis of country risk using publicly available indices (including child labour, forced labour and labour rights), the type of activity (prioritising production facilities) and the number of employees. In addition, any alerts relating to human rights coming from other sources, including the ICSA process. Relevant legislation was also taken into account.

During these assessments, findings were identified across 11 sites, including through *in situ* subcontractors. The Company aims to close all site findings without undue delay and within a maximum of 18 months.

In order to strengthen its due diligence process, the Company has set a target to ensure that 100% of its sites with over 100 employees are assessed for human and labour rights risks by the end of 2026. Since 2020, 29% of the Company's sites with 100+ employees have been assessed.

#### **Grievance and Remediation**

During 2022, the Company continued to promote its SpeakUp and ListenUp culture related to human rights concerns, including reinforcement of the use of its OpenLine confidential reporting system, within its revised Supplier Code of Conduct (see "– 1.2.15 Responsible Supply Chain").

In 2022, the Company undertook a gap analysis of its OpenLine policies and processes against upcoming legal requirements and international standards and principles related to human rights, in particular the UN Guiding Principles. Overall, the Company's existing policies and procedures align with benchmark recommendations. Recommended additional actions included a review of the languages OpenLine is available in, and having the link to OpenLine available on the Contact Us' page of the Company's website. These and other identified actions will be reviewed and progressively rolled out during 2023.

If an allegation of human rights breach received from within the Company or through its supply chain or other third-party business relationships is found to be substantiated, remedy would be sought through a variety of mechanisms. If an alert is received *via* its OpenLine reporting system, the Company commits to acknowledge receipt of the report as soon as possible. The Company has a global network of internal investigators, tasked with investigating allegations, including those relating to human rights such as forced or child labour, or labour rights and working conditions.

During 2022, 28 alerts of concern were raised related to human rights or labour rights from within the Company's supply chain. This increase (from four disclosed in 2021) reflects the progressing maturity of the Company's due diligence efforts as well as increasing awareness on human rights topics. The alerts were raised through either the supplier screening process, external reports (media/NGO reports) or the Company's OpenLine. Following analysis, 24 of the alerts were closed with no required actions; four remain open pending completion of required actions. The Company will continue to investigate any new alerts during 2023.

#### **IV. Implementation/Activities**

#### **Awareness Raising and Training**

During 2022, the Company continued to raise awareness of human rights, including through the promotion of its dedicated training on human rights and modern slavery, which is available to all employees in four languages. This training was updated during 2022 to take into account the publication of the Human Rights Policy. During the period 1 October to 31 September 2022, 1,166 participants undertook this training (6,955 in total since its launch), which included information on how to identify the signs of human rights abuse and what to do if anybody has concerns. This training will be part of the compulsory training for all employees of the Company during 2023.

Also during 2022, the Company created a dedicated eLearning module on human rights targeting "Level IV" managers, including the heads of its subsidiaries and controlled affiliates. This eLearning formed part of the compulsory training for the Company's Executives during 2022 and will remain on the list during 2023. Since its launch up to 31 September 2022, 489 participants have completed this training.

Furthermore, during 2022 the Company introduced a pilot programme of in-depth training aimed at buyers and supply chain quality managers focused on human rights and in particular identifying forced labour. This programme aims to provide interactive small group virtual training to ensure deeper understanding and engagement. The aim is that this training will be rolled out further during 2023.

Additional topic-based training relating to human rights is also available to all employees of the Company, a number of which are mandatory, including inclusion and diversity topics such as unconscious bias.

The Company also published a number of articles on human rights internally *via* its Hub Portal and Airbus TV during 2022. This communication was aimed at demystifying human rights as well as focusing on topics such as forced labour and wellbeing, and included interviews as well as opportunities to provide comments and feedback. Communication will continue throughout 2023.

#### **Stakeholder Engagement and Collaboration**

During 2022, the Company continued its membership of the Global Business Initiative on Business and Human Rights (GBI), a specialist peer learning group focused on advancing respect for human rights throughout the world. As part of its membership, the Company also took part in three dedicated workstreams: downstream due diligence, environment and human rights and tracking and measurement, the progress of which were shared with other GBI members.

The Company is also a member of a number of industry trade associations which during 2022 held focused discussions on progressing human rights within the aerospace and defence industry. These include ASD (the Aerospace and Defence Industries Association of Europe), GIFAS (French Aerospace Industries Association), BDSV (German Industry Association for Security and Defence), ADS (UK Industry Association for Aerospace, Defence, Security and Space) and TechUK (the UK's technology trade association).

The Company also engaged with a number of external stakeholders on human rights in order to advance the topic through external collaboration. These included academics, researchers, civil society organisations, officials and peers. A number of discussions with the Company's investors on the topic of human rights also took place during 2022, including on the topic human rights due diligence related to defence sales.

In addition, an update of the Human Rights Roadmap was also presented to key internal stakeholder groups including the SE-WC comprising social partners from across the Company's European sites.

#### **Regulatory Compliance**

During 2022, the Company undertook an analysis of current and upcoming legislation related to human rights including Germany's new Supply Chain Due Diligence Act. Actions to fill any identified gaps will be undertaken throughout 2023.

During 2022, in accordance with the UK Modern Slavery Act and the Australian Commonwealth Modern Slavery Act, the Company published a Modern Slavery Statement outlining the actions it had undertaken to mitigate modern slavery risks in its global business, operations or supply chain. This Statement was published on the UK Government and Australian Government websites as well as the Company's website. In addition the Company completed the UK Ministry of Defence (MoD) Modern Slavery Assessment Tool.

#### V. Outlook

During 2023, the Company will continue its focus on embedding and advancing its commitment to respect human rights throughout its business, operations and supply chain. Specific ongoing actions include:

- progressing actions identified as part of the Company's human rights roadmap;
- progressing response plans related to its identified salient human rights issues;
- progressing social assessments focused on human and labour rights throughout the Company's sites;
- capacity building with key teams including development of training, communication and awareness raising;
- ensuring alignment of actions with current and upcoming legislation.

# 1.2.11 Inclusion and Diversity

#### I. Introduction

"Respect human rights and foster inclusion" is one of the four sustainability commitments. This priority reflects the focus the Company puts on inclusion & diversity ("**I&D**") and is illustrated by the 147 nations that its employees represent. An I&D position statement outlines the Company's commitments to creating a safe and inclusive culture, including zero tolerance to discrimination and harassment, while the Company's Code of Conduct and Supplier Code of Conduct express the expectations towards both employees and suppliers in this respect.

In line with the Company's values, a comprehensive I&D strategy drives the Company's approach to embedding I&D focusing on intergenerational, ethnic, social and cultural diversity as well as gender equality, LGBTQ+, neurodiversity and disability-friendly

policies and hiring practices. The I&D strategy aims to ensure that the Company:

- creates a safe environment and inclusive culture where collaboration, empowerment, continuous learning and accountability are promoted and valued. The Company has zero tolerance for harassment or discrimination of any kind;
- attracts, recruits, develops and retains a large and diverse pool of talents. This talent is a reflection of the Company's customer and supplier base as well as the communities around;
- develops a thriving work environment supported by its values system, leadership model as well as a Code of Conduct understood and lived by all;
- is committed to have a positive long-term sustainable impact not only in the aviation sector but also in the communities the Company works in by being signatories to the SDGs.

Inclusion & Diversity			GRI	SDGs	Others
		405 Diversity and Equal Op 406 Non-disc		4, 5, 8, 16 Vi	gilance Plar
Highest governance body(ies) involved		Board of	Directors / EC Iı	SC; Executive	
Related corporate policies and documents				Airbus Code	of Conduc
External standards or frameworks taken into account		Universal Declaration of Huma OECD Guidelines for Multinational Ent			
KPIs	Target	Target horizon	2021	2022	2022 vs. 2021
% of external hires to be female (active workforce)	33%	Yearly	22%	27%	+5p.p
% women in Board of Directors	33%	2022	25%	33%	+8p.p
% women in senior management – Executives	18%	2022	14%	16%	+2p.p
Number of men in senior management – Executives				821	
Number of women in senior management – Executives				157	
Other key metrics (More in "– 1.2.17 ESG Data Board")			2021	2022	2022 vs. 2021
% women in active workforce			19%	20%	+1p.p
% women in Executive Committee			25%	25%	+0p.p
% women in "Level IV" managers			16%	17%	+1p.p

Additional resources Additional Framework Agreement – incl. Equal Opportunities commitment UN Women's Empowerment Principles – CEO statement, AD CEO statement, LGBT+ Charter with L'Autre Cercle Association for an inclusive work environment, France Gender Pay Gap Statement 2021, UK Gender Pay Gap Report, Airbus UK I&D Agreement, Women in Aviation and Aerospace Charter J, Women in Defence Charter J, Partnerships supporting people with disabilities: Atouts pour tous J, Handisup J, Handi Proconseil J

#### II. Governance

The I&D team is part of the "DEVELOP Centre of Expertise" within the Human Resources function and represents Airbus and its Divisions, with regional I&D focal points supporting the implementation of the I&D strategy globally.

An I&D Advisory Board, chaired by the Chief Human Resource Officer with representatives from the Executive Committee and other Divisional and regional executives, meets quarterly and provides top level oversight and input into the I&D strategy, as well as reviews risks or issues raised, providing support on new initiatives, processes or changes to policy and makes appropriate recommendations to the Executive Committee.

In addition, local I&D steering committees, championed by "Level IV" managers and executives in the regions, provide additional support to embed and advance the I&D strategy, locally and provide valuable input to the I&D team and advisory board. The steering committees are supported by a network of diversity business champions embedded in the business, who advocate for an inclusive working environment.

#### III. Risk Management

Any identified risks related to I&D are recorded in the Company's ERM and appropriate action plans agreed. Progress is reviewed quarterly. In addition, any alerts related to I&D raised *via* the Company's SpeakUp culture, including its OpenLine reporting system, are investigated in accordance with the Company's investigation process.

#### **IV. Implementation/Activities**

#### **Gender Diversity**

The Company supports various national and international initiatives such as International Women's Day, and since 2018 the Company has committed to the UN Women's Empowerment Principles aimed at empowering women to participate fully in economic life. The Company has also led the "Women in Aviation and Aerospace Charter" and has been instrumental in the development of the "Women in Defence Charter" which demonstrates the commitment of a growing number of organisations across the industry to build a more balanced and fairer industry for women.

In order to actively follow the four sustainability commitments, dedicated training courses on I&D related matters are permanently available to all employees and promoted within the learning catalogue and are as well included in the compulsory learning plan. With a special focus on leaders, the Company launched a "Management Basics & Leadership Foundations Programme" to ensure that inclusive leadership becomes the norm at all levels in 2020. In 2022, the MyWay Women leadership programme, dedicated to women leaders of tomorrow, registered 100 women, twice as many as the previous year. To date, this programme has trained over 220 women, including the current cohort. The Company's leadership development programme attendances are balanced in terms of gender representation.

Further dedicated role model sessions called Women@Airbus, digital recruitment events to encourage more women to apply for jobs, have been carried out online with over 400 women participating. During 2022, the Company disclosed its gender pay gap as required by both French and UK legislation, and continues to put measures in place to ensure gender pay parity worldwide.

# Gender Diversity in Senior Management – Executives

The Company strives to accelerate female representation in leadership roles. Accordingly, it has set targets for gender diversity in Executives management positions, associated with a dedicated action plan. It includes slots in dedicated leadership programmes, aimed at development of leaders selected from across various geographies and functions. In 2022, performance stood at 16% against a 18% target, which is a 2p.p. increase year-on-year. The company is committed to pursuing efforts, focusing on leadership programmes, mentorship, sponsorship, targeted recruitment and strengthening promotions pipeline to enhance female representation on executives positions.

#### **Other Diversity Dimensions**

The Company is also accelerating change through its employeeled Employee Resource Group "Balance for Business" network, which has around 10,000 volunteer members worldwide. Initiatives run through this network include roadshows promoting employee-led initiatives such as peer-to-peer mentoring, confidence building and encouraging employees to challenge stereotypes and build their careers. The network also supports some outreach initiatives.

Other employee-led networks such as WIN Together, the Airbus Africa Network, Spectrum (Racial diversity and inclusion), Pride@ Airbus (LGBTQ+), Generation-A (Millennials), Seniors Talent and (Dis)Ability ambassadors networks are key to raising awareness of I&D, promoting inclusion, equal rights and increasing visibility. Initiatives include mentoring, leadership development of under-represented groups as well as conferences and discussions open to all employees.

The annual Ability Weeks campaign aims to raise awareness on disability across the Company and worldwide. This includes a series of workshops and awareness sessions on topics such as: digital accessibility, workplace adaptations, mental health care. During 2022's campaign, more than 3000 employees participated in live workshops, and over 30 events were organised worldwide. These events are also an opportunity for the Company to share some of the initiatives set up internally, such as Airbus Humanity Lab showcasing prosthetic blades made from recycled carbon from a production line.

Highlighting that being unique is valued and that difference is welcome, the Company ran an awareness campaign during 2022 to promote awareness of the importance of digital accessibility for employees with disabilities as a means for inclusion.

During 2022, the Company also engaged in various social diversity programmes in partnership with a number of different associations to promote quality education and mentorship for young people from underprivileged areas. For example, the Company participated in the French government's initiative *"La France, une chance. Les entreprises s'engagent!"* to encourage companies to help everyone find their place in society by taking actions such as recruiting from underprivileged areas, promoting education learning and committing to responsible purchasing (inclusive supply chain).

#### V. Outlook

In 2023, the Company will pursue its I&D ambition, aiming at embedding I&D in everything it does. Priorities for 2023 include continuing the Company's focus on gender parity, while simultaneously strengthening focus on other aspects of the I&D strategy such as disability, internationality and cognitive diversity. Upcoming actions on I&D include:

- eliminating systemic barriers during talent recruitment, development and management;
- agreeing on targets for external recruitment of women, external recruitment from non-EU countries and external recruitment of people with disabilities;
- extending leadership development programmes to include a focus on I&D and in particular on gender diversity;

# 1.2.12 Social Dialogue

#### I. Introduction

In 2022, the Company continued its numerous discussions, consultations and negotiations with its social partners, sometimes on a daily basis in order to discuss Company transformation projects, the evolution of Company agreements, measures to support production ramp-up, or cope with the evolution of the economic environment.

 leveraging and reinforcing business ownership and accountability through the Company's network of diversity champions;

- increasing awareness and training on inclusive leadership and

unconscious bias:

 continued support to encourage STEM studies for young women in schools and universities through mentorship, tutorship, directly or through the associations sponsored by the Company.

These various transformations were carried out in line with the common principles and standards of the ILO convention, the OECD Guidelines for Multinational Enterprises and the principles laid down by the UN Global Compact.

Employee relations are underpinned by the Company commitments made in the Company's Code of Conduct and the Airbus International Framework Agreement, signed in 2005.

Labour Relations	GRI	SASB	SDGs C	)thers
	402 Labor / Management Relations		8, 16, 17	
Highest governance body(ies) involved	Executive Committee			
Related corporate ref documents	Airbus Code of Conduct, International Framew	ork Agreement, SE-W	C agreement (updated 2	018)
Airbus commitments to take into account external standards and frameworks	ILO's Declaration on Fundamental Principles a Guidelines for Multinational Enterprises	nd Rights at Work and	its Core Labour Standar	rds, OECD
			2021	2022
Key metrics				
Key metrics Number of meetings with SE-V (agreement says four per year)			12	7
Number of meetings with SE-V			12 ca 80%	7 ca 80%

#### II. Governance

In the International Framework Agreement ("**IFA**"), the Company reaffirms it strives to respect the regulation regarding fundamental human rights, equal opportunities, free choice of employment, as well as prohibition of child labour and respect and ensuring the conditions for social dialogue.

The Company intends, *via* its agreements, to respect the disposition of the following ILO conventions: numbers 111 (discrimination – employee and occupation), 100 (equal remuneration), 135 (workers' representatives), 29 (forced labour), 105 (abolition of forced labour), 182 (child labour), 138 (minimum age), 87 (freedom of association and protection of the right to organise) and 98 (right to organise and collective bargaining).

The head of each business is responsible for ensuring compliance with these principles. The provisions of the IFA define the Company's standards to be applied wherever the Company operates provided they are not in contravention of local law, insofar as more favourable conditions do not exist already. Dedicated processes ensure that the provisions of this agreement are not breached wherever the Company operates.

Labour relations and social dialogue are fully part of the Company's DNA and, therefore, their continuous evolution and improvement are embedded in the Company's Human Resources strategy supporting the Company's business challenges and the sustainability roadmap. It includes discussions about the identification and mitigation of risks inherent to Company's activities and those of its suppliers with regards to human rights, environment and health & safety. In cases of restructuring, the Company strives to limit as much as possible the negative impacts on its workforce and considers employment as a priority. As an illustration, the last restructuring plan implying significant workforce reduction was completed in 2021: the COVID-19 adaptation plan resulted in the signature of various collective agreements by the main unions and provided for a range of social measures including: trainings, internal mobilities, working time adaptations, voluntary departure schemes, early retirement and the opportunity to pursue personal or professional opportunities outside of the Company, such as business creation as well as dedicated partial unemployment schemes.

Regular social dialogue is ensured at global, European and local levels as per ILO requirements, local legislation and Company agreements about social dialogue, for instance thanks to the Company's European SE-WC agreement which was updated in 2018. Sites outside Europe are also covered by the Company's IFA framing the social dialogue and social culture in line with local labour legislation, culture and practices of respective countries.

In line with the Company's global social dialogue strategy and since 2019, the discussions with the social partners have not only been assured at local or European level but have also happened at global level with the creation of the Airbus Global Forum ("**AGF**"). In line with the Company's commitments in terms of Sustainability, the AGF is a clear illustration of the Company's engagement for a responsible social dialogue. The seat allocation for employee representatives is based upon Company's headcount distribution across the globe and conditional to existing legal employee representation as per applicable regulations and practices in the relevant countries.

In addition, the Company is an active member of the Global Deal for Decent Work and Inclusive Growth initiative ("Global Deal") that was developed in cooperation with the ILO and OECD. The Global Deal is a multi-stakeholder partnership between governments, business and employers' organisations, trade unions, civil society and other organisations that seeks to make economic growth work for all against a backdrop of rapid changes in the world of work. Furthermore, the Company has regular discussions with some national and international trade union federations.

#### III. Risk management

The European labour relations' management of the four home countries of the Company (France, Germany, UK, Spain) is also part of the Company risk management processes and these risks are reviewed internally on a quarterly basis. For example, during 2022, employee relations continued to focus on ensuring legal compliance regarding national labour laws and investing in training the Company's HR professionals about labour law. The Company's approach to risk management is also reinforced by the OpenLine reporting system, which allows employees to report concerns anonymously (where legally permitted).

#### **IV. Implementation/Activities**

During 2022, the Company continued activities aimed at strengthening collaborative and partnership approaches with unions in various countries. The main focus has been on preserving global social dialogue, addressing Company transformation projects as well as informing and consulting about employment, working conditions and sustainability.

#### Preserving a Global Social Dialogue

In Europe, seven European committees have taken place at Company level in 2022, including discussions about the Company's commercial aircraft activities. The composition of the SE-WC was renewed in accordance with the Company agreement and its rules of procedure. At the Company's Airbus Helicopters Division, four European committees have taken place. The main topics have been the follow up of the Division's performance and strategy, the deployment of the site specialisation strategy and more globally the Company transformation, focusing in particular on competitiveness, digitalisation and environmental roadmap. At the Company's Airbus Defence and Space Division, eight European committees have taken place. The main topics have been the strategy and performance of the Division with a focus on sustainable transformation, including the AD 4.1 and the AD Digital reorganisations.

With a global reach, the third AGF took place early July 2022 in a digital format and has proven again to be an effective exchange platform between the Company's top leaders in the regions and its employee representatives from the Company's home countries as well as Poland, Romania, Morocco, Tunisia, Brazil, New Zealand, Australia, North America and China. The AGF agenda triggered insightful discussions around business and human resources including actions about sustainability, human rights, safety and wellbeing. It also served as an opportunity to enhance the perspective of the Company's social partners on local and regional practices with regards to social matters, especially out of the European home countries.

#### **Supporting Company Transformation**

Numerous discussions with the Company's social partners have taken place to support the creation of global business services in Portugal, Airbus Protect in France, Germany and the UK as well as the creation of Airbus Aerostructures GmbH in Germany, on top of the social impacts in relation to the ramp-up. In Spain, the discussions started in 2021 about the consolidation of the industrial activities and the maintenance of workload in the Province of Cádiz in the CBC work centre were continued and concluded successfully. Also, during 2022, the space activities in Getafe were successfully integrated.

#### **Supporting Employees**

In 2022, the Company carried out constructive dialogue with its social partners to negotiate salary increase policies where relevant with its employee representatives committees or in the frame of collective bargaining negotiations. After having listened to the members of the SE-WC on 15 September 2022, and then having discussed further with the employee representatives who signed wage agreements, the Company decided to pay an exceptional premium to its employees (see "– 1.2.13 People"), independently of current or future salary negotiations. Furthermore, the Company is committed to preparing for the future of employment and working conditions together with social partners:

In Spain, the Company continued with the social dialogue in order to carry out the commitments included in the VI CBA (Spanish Collective Bargaining Agreement) and to put in place relevant agreements, such us a new remote working policy or in order to share with social partners the strategic direction set out in the 2030 vision.

In France, thanks to a fruitful and established long-term social dialogue with employee representatives, the Company continued the major transformation project called Reload which started in 2021, aiming at simplifying, modernising and harmonising Company agreements related to compensation, benefits, grading, working time duration, health, safety and working conditions to make them more readable for its people and adapted to the Company's challenges. This project also aims at integrating the evolution of the Metallurgic Branch Agreement which was signed in 2022. In particular an agreement about healthcare, death and disability was concluded with the signature of all unions.

In Germany, social dialogue mainly focussed on supporting the ramp-up activities, the works council elections and concluding the collective bargaining round, which was conducted by the

### 1.2.13 People

#### I. Introduction

The Company's people draw on each other's expertise and experience and put all their passion and determination to pioneering sustainable aerospace. Human Resources is at the heart of the Company.

The current priorities of the Company's Human Resources ("**HR**") function within its People Strategy are:

- engaging, inclusive and high performing leadership;
- skilled workforce and an agile learning organisation;
- inclusive workplace and simplified ways of working.

As of 31 December 2022, the Company's workforce amounted to 134,267 employees (compared to 126,495 employees in 2021), 96% of which consisted of full-time employees. These statistics take into account consolidation effects and perimeter changes throughout 2022. Depending on country and hierarchy level, the average contractual working time is between 35 and 40 hours per week.

2022 confirmed the strong aerospace industry recovery, enabling the Company to accomplish its recruitment plan with a particular focus on new skills, diversity and generational renewal. As part of this, the Company launched a new programme to welcome university graduates, the Airbus Global Graduate employers' associations of the metal and electrical industry in which the Company is a member.

In the UK, the Company reached an agreement with Unite for collective bargaining rights for employees in the "Advanced Professional" and "Level V" grades for the Company's commercial aircraft activities. This was supported in a ballot of all employees in these grades.

#### **Enabling for Sustainability Plans**

In 2022, in line with its sustainability ambition, the Company reached an agreement with its social partners about the inclusion of the accident frequency rate and  $CO_2$  in the remuneration of "Level IV" managers from the year 2022.

#### V. Outlook

In 2023, the Company aims to continue its dialogue with social partners, sharing its strategy, its organisational changes and preparing for its evolving ways of working, as was done in 2022. Other key areas will be the continued ramp-up of its activities and the transformation projects which will be essential to the Company's future success. Furthermore, it aims to continue discussions and cooperation with some national and international trade union federations.

Program. The faster-than-expected recovery of commercial aircraft activity and strategic programmes development in the two Divisions, resulted in the Company's workforce increasing by more than 6% (8% commercial perimeter, 5% in Airbus Defense and Space Division and 3% in Airbus Helicopters Division). Following the workforce adaptations carried out in 2020/2021, the number of leavers seen in 2022 is returning to pre COVID-19 levels, with an attrition rate of 5.0%.

The Company's workforce is 88.6% based in Europe, across more than 100 sites. Concerning the nationality of its employees, 35.0% are from France, 30.7% from Germany, 7.4% from the UK and 10.7% from Spain. The evolution of the Company's global presence is seen in the increase of the workforce located outside Europe (11.4% in 2022 vs. 10.9% in 2021) and the increase of nationals from outside the Company's home country nationals to 16.2% (vs. 15.1% in 2021), coming from 143 other countries.

#### Workforce by Business Segment, Geographical Areas

The breakdown of the Company's employees by business segment and geographical areas, including the percentage of part-time employees, is available in "– 1.2.17 ESG Data Board".

1.2 Non-Financial Information

People	GRI	SASB	SDGs Others
	401 Employment 404 Training and Education		4, 5, 8, 12
Highest governance body(ies) involved	Executive Committee	e	
Related corporate policies	Human Resources A	Airbus Company Policy	
<b>Key metrics</b> (More in "– 1.2.17 ESG Data Board")	2021	2022	
Total number of employees <sup>(1)</sup>	126,495	134,267	
Number of Classroom Training <sup>(2)</sup>	78,984	116,363	
Number of Digital Training <sup>(2)</sup>	967,495	1,645,816	Breakdown applies to Total Number of Employees
Total training hours <sup>(2)</sup>	1,164,243	1,786,274	
Average training hours per employee <sup>(2)</sup>	10.8	15	

<sup>(1)</sup> The Company's headcount reporting includes all consolidated companies worldwide. Figures are based on the active workforce, *i.e.* the number of permanent and short-term employees, irrespective of their individual working times, and having worked in the last 30 days. The headcount is calculated according to the consolidation quota of the respective companies. The scope for HR structure reporting covers 100% of the Company's total active workforce from consolidated companies.

<sup>(2)</sup> Reporting period: from 1 Oct. to 30 Sep.

Additional resources	Code of Conduct뇔, Airbus Global Workforce Forecast Book뇔, Working at Airbus Airbus International Framework Agreement뇔, European Commission – Pact for Skills뇔, Employer awards 2022뇔: Universum뇔, Glassdoor뇔, Top Employer Institute뇔, Forbes뇔
----------------------	--

#### II. Governance

The Company's workforce is managed by the HR function, guided by a set of HR policies and a strong labour structure. HR policies are discussed and agreed with social partners through continuous and regular meetings at global and local levels. The overarching HR policy is applicable to all employees and provides them with the description of the core values, mission, vision and top level initiatives for HR management, in accordance with Company's Mid-Term Strategic Plan, and external requirements and is also aligned with the Company's commitment to the IFA.

The Chief Human Resource Officer is a member of the Executive Committee. HR teams work together across Divisions and geographical boundaries to support regional activities and adapt to business needs.

#### III. Risk Management

Any identified risks related to the workforce and its skills and development are recorded in the Company's ERM and appropriate action plans agreed.

In addition, every two years the Company measures the perception of its employees on where the Company stands in terms of company culture and engagement through the "My Working Environment" survey. The participation rate for the last two surveys has been above 60%; the last survey was conducted in September 2021. Employees' feedback provides valuable input to define an action plan on Company level, leveraging the Company's cultural strengths to build on and directly address the concrete pain points to be improved. The company culture and engagement are regularly measured to keep track of the progress and adjust actions.

#### **IV. Implementation/Activities**

#### **Strategic Workforce Planning**

The Company's strategic workforce planning, a multi-year workforce outlook, is performed annually within the various business functions in order to manage workforce related risks and opportunities in the context of the execution of the business strategy. There are two steps that enable strategic workforce planning:

- a quantitative 2-5 year outlook based on workload scenarios;
- qualitative business discussions performed as part of the resource review.

The qualitative part of the strategic workforce planning generates a set of actions related to the business strategy, competence strategy, demographic changes, employment strategy, knowledge management and global footprint. In addition to the management of workforce risks and opportunities, the strategic workforce planning results support discussions with social partners and external workforce suppliers.

# People Development and Competence Assessment

The development of all employees is essential to deliver business success. The Company strives to provide an environment that offers opportunities and the means for continuous growth and development in line with its strategy.

A yearly process derives a short, mid- and long-term competence strategy out of the Company's business strategy by:

- anticipating the supply and demand of competencies;
- identifying, securing and developing key competencies;
- creating added value through synergies, networking and best practices.

Investments in training and learning are prioritised in relation to this competence strategy.

In addition, emerging long-term competence needs are analysed in order to identify any measures to be taken. For example, some non-existing competencies today might require the Company to partner with universities to ensure the supply of these in the future. In that respect, the Company currently collaborates with more than 200 universities and 15 strategic partners. In addition, the Company is actively participating in external forums on competence evolution, such as the World Economic Forum and European Commission (Pact for Skills – see section "Training and Mobility").

In order to ensure quality time is dedicated to discuss employees' development, the Company has, as part of its annual talent management cycle, implemented the systematic development talk for all employees (with their line managers). This talk is an exchange between the manager and employee that can take place as often as needed and at least once a year, with the intention to discuss the individual development plan of the employee and to align personal aspirations with the Company needs and expectations.

The Company provides employees with a portfolio of selfawareness solutions and feedback tools that can be used to prepare for such a development talk and development plan. All agreed development items are formalised in the annual development plan by the employee which is then validated by the manager. These actions may consist of:

- learning experiences projects, missions or career mobility;
- social learning peer-to-peer development, coaching and mentoring;
- formal training courses, certifications and diplomas.

The competency assessment is a means to identify potential gaps in the expected skills and knowledge of employees linked to their current position, and can be used to identify the employee's development needs. The assessment can be performed whenever necessary. It must be completed at least once every two years, or within the first month after a career mobility or a significant change to an existing job.

#### **Training and Mobility**

Accelerated during COVID-19 crisis, the digital learning strategy has allowed employees to remain active in their development during periods of remote working throughout 2022.

In addition, in 2022, to support the skills foundations and Top Company Objectives, the Company has defined and assigned compulsory learning plans directly to its employees, covering Ethics & Compliance, Export Control, Health and Safety, Product Safety, Cyber Security, Internal Controls, Diversity and Inclusion, Quality and Customer Centricity, Sustainability Awareness. This approach allows the Company to ensure that employees are well informed, trained and aware about those key topics related to major Company priorities. In 2022, 103,482 employees completed this compulsory learning plan.

From October 2021 to September 2022, the Company provided more than 1.7 million training hours to employees. In addition to the physical classroom and digital training, more than 53,600 employees benefited from other leadership development and transformation solutions proposed by the Airbus Leadership University. The Leadership University continues to strengthen the Company's approach to leadership, offering opportunities for all managers to drive their development, while accelerating the culture evolution and human transformation of the Company. It offers a range of leadership programmes which focus on developing self-awareness, leadership mindset, purposeful leadership and people leadership capabilities. One such programme that is currently offered is "Management Basics & Leadership Foundations (MBLF)" which is a refresher training available to all managers, allowing them to revisit and explore the most essential elements of managing and leading people in challenging times. As one of the main objectives is to drive collaboration and engagement in the context of a properly managed performance cycle, the aim is to increase team efficiency and effectiveness. Between 1 October 2021 and 30 September 2022, 1,819 managers completed the MBLF training.

In addition to learning solutions and managerial opportunities for development, the Company has established career and development paths enabling employees to develop specific skills, competence and jobs, such as project & programme manager, architects & integrator and expert career paths.

The Company is also involved in the "Pact for Skills" initiative launched by the European Commission to address the up-skilling and reskilling challenge in Europe. It is working together with aerospace and defence industrial companies, public authorities, and education and training providers, to build common upskilling and reskilling programmes and explore ways of working together in skills partnerships.

Mobility of employees within the Company provides overall benefit and value. Mobility helps employees develop new skills and competences and serves the business by bringing new ideas and broader perspectives to teams, while ensuring the Company has the right skills in the right place to secure the future. In 2022, more than 11,400 employees have changed jobs through internal mobility.

#### Remuneration

The Company's overall remuneration policy is in line with local practices and provides employees with a competitive overall compensation package. It is also an enabler to attract new talents and retain talented employees contributing to the Company's business success. The Company strives to compensate its own employees with, at a minimum, a living wage covering their basic needs calculated in-line with best practice. A dedicated action was launched in 2022 to assess current alignment status.

For employees below manager level, collective labour agreements are applied in the Company's home countries (France, Germany, UK and Spain). This includes wage levels and increases, supplementary grants and gratifications (*e.g.*, end of year gratification). Starting at manager level, compensation of employees can contain a variable part. The percentage of such variable pay in total compensation increases at higher hierarchical levels.

In order to help face the energy crisis and inflation, the Company has decided to pay in 2022 an exceptional premium to its employees, including apprentices and temporary workers. Around 150,000 workers received this exceptional premium at the end of 2022. Support for health care, unemployment insurance, national and Company pension systems as well as social security contributions are implemented, at least in compliance with national regulations.

Some benefits or specific worldwide schemes are implemented such as sharing the financial and operational success of the Company with the employees (international success sharing scheme deployed for around 115,000 employees in 2022) or developing the Company share ownership culture (Employee Share Ownership Plan – "**ESOP**").

#### **Employee Share Ownership Plan**

The ESOP allows employees to participate in the success of the Company and to become shareholders of the Company every year. This plan is an investment opportunity to acquire a certain number of Company' shares, which is open to the employees in more than 40 countries. Introduced in 2011, the ESOP scheme is a "share matching plan" in which the Company matches the number of shares bought by the employee according to set criteria. An eligible employee in the frame of ESOP 2022 is part of an entity which is at least 50% owned by the Company, and has been an employee between 31 December 2021 and 17 March 2022. In 2022, more than 61,000 eligible employees seized the opportunity to subscribe. 2.12 million shares were distributed to employees through the plan ESOP 2022.

#### **Other Benefits**

Employees in the vast majority of countries all over Airbus can benefit from several measures allowing a better work-life balance, such as remote or hybrid (from home or else) working when this is compatible with the job position.

The Company has also set up "family friendly" measures such as childcare facilities accessible to employees in some sites or alternative subventioned kindergartens, in countries like France, Spain, Germany, Canada, Brazil, Chile and India. Parental leaves are granted at least in line with regulatory requirements. More than 60% of Company employees located in more than 20 countries can benefit from maternity or paternity leaves that exceed local applicable regulations, in terms of period of leave and/or in terms of level of salary compensation during such leave.

#### V. Outlook

The Company created the People Strategy in 2020 to ensure "Our People," the Company's most valuable asset, are prepared to carry out the business strategy.

The three pillars of the People Strategy – *Engaging Leadership, Agile Upskilling of our Workforce* and an *Inclusive Workplace* – have guided the Company people-related activities over the course of 2022 and will remain paramount as the Company continues to attract, recruit and retain the key competencies and skills needed to support business ramp up and key programme launches.

Over the next two years the Company expects to pursue significant external hiring. Several thousand positions shall be filled in different functional and geographical areas of the Company to support the ramp up in commercial aviation and to prepare for the development of future programmes. A fifth of these recruitments will target the skills needed for the development of new programmes and new technologies.

In the meantime, the Company will continuously focus on people development to close the gap on critical skills needed and will invest into emerging skills development. The Company continues its journey towards becoming an agile learning organisation. Reskilling is a major part of the learning culture aimed at supporting critical ramp-up projects in the short term, and in the long term sustaining the acceleration of skills shift.

The employee experience is brought back to the centre of the Company priorities. For the coming years, the Better Workplace programme is empowering the Company's employees to address and act upon the changes they aspire in every dimension of their workplace. In uncertain times and with tremendous challenges ahead, the Company aims at remaining one of the best places to work. Through its Better Workplace programme, the Company is working toward giving every employee the workplace they need, the tools they deserve and a culture they can celebrate.

In the challenging employment market, the Company will continue to invest in global attraction campaigns and to strengthen collaboration with the business to deliver on staffing needs.

# **Exemplify Business Integrity**

# 1.2.14 Business Integrity

#### I. Introduction

The Company's Ethics & Compliance programme seeks to ensure that the Company's business practices conform to applicable laws, regulations and ethical business principles, as well as reinforcing a culture of integrity and speak-up. In 2022, Ethics & Compliance continued to be a top priority for the Company. In its list of priorities for the year, the Company set the objective to Speak Up, Listen Up and act with integrity and respect.

The Company has worked over the past several years to develop an Ethics & Compliance programme that is structured around the following key risk areas: Business Ethics / Anti-Corruption Compliance, Export Compliance and Privacy. Each of these areas is, in turn, supported by dedicated compliance policies and a team responsible for their implementation, together with the identification and proposal of new measures to adapt to a constantly evolving regulatory landscape.

Improving the Ethics & Compliance programme remains a constant and ongoing process, in cooperation with other functions within the Company, in order to sustain and capitalise on its values.

Business Integrity	GRI	SASB	SDGs	Others
	205 Anti Corruption	Business Ethics	16	
Highest governance body(ies) involved	Board of Directors / EC Executive Committee	CSC		
Related corporate policies and reference documents	1 27	Responsible Lobbying Charter section III. Risk Management olier Code of Conduct		
External standards taken into account	IFBEC's Global Princip	les of Business Ethics, FX Global Code		
Key metrics			2021	2022
Number of employees per app	ointed Ethics & Complia	nce Representatives	372	360
Number of employees per app	ointed Export Control P	oint of Contact		236
% of employees who complete	ed the E&C training object	ctive (Reporting period: from 1 Jan. to 31 Dec.)	90%	96%
Number of E&C e-learning ses	sions taken by employee	es (Reporting period: from 1 Oct. to 30 Sep.)	284,774	290,178
Of which Export Control e-learn	ning sessions delivered to	o employees (Reporting period: from 1 Oct. to 30 Sep.)		149,426
Number of privacy e-learning s	sessions delivered to em	ployees (Reporting period: from 1 Oct. to 30 Sep.)	9,327	3,181
Additional resources	Responsible Lobbying	iance webpage, including CEO statement , Airbus Value Charter , Airbus' commitment on the protection of Pers	onal Data ٵ,	on Policy <b>꾀</b> ,

-----

Responsible Lobbying Charter , Airbus' commitment on the protection of Personal Data, Code of Conduct, Supplier Code of Conduct, OpenLine, Compliance at Airbus IFBEC website, Global Foreign Exchange Committee website

#### II. Governance

The Ethics & Compliance organisation is part of the Legal Department under the ultimate responsibility of the Company's General Counsel. The aim is to provide strong governance throughout the Company with the global presence of qualified Compliance officers who ensure the Ethics & Compliance programme is implemented consistently in the different functional and operational areas.

The Company's Chief Ethics & Compliance Officer, who reports to both the General Counsel and the ECSC of the Board of Directors, leads a dedicated team of Compliance professionals who are responsible for supporting and advising across the Company on compliance related topics, supporting the day-today business, performing risk assessments, drafting policies, conducting third party due diligence, investigating compliance allegations, implementing tools and controls and delivering compliance training.

The ECSC also plays a key role in the oversight and continued development of the Company's Ethics & Compliance programme, organisation and framework for the effective governance of Ethics & Compliance.

In addition to the dedicated Compliance professionals, the Company is coordinating a network of part-time Ethics & Compliance Representatives ("**ECRs**"), spanning all Divisions, functions, and regions. The number of ECRs slightly increased in 2022, with a total of 373 ECRs at the end of 2022 (compared to 340 at the end of 2021). Although the ECR network members are not compliance experts, they play an important role in promoting the Ethics & Compliance programme and culture and serve as points of contact for any employee who has questions about the Ethics & Compliance programme or wishes to raise an Ethics & Compliance concern, including but not limited to bribery or corruption. The Ethics & Compliance team animates the ECR network, providing continuous training and information to the ECRs.

In February 2022, the Company launched the Export Control Points of Contact ("**EPoCs**") network, spanning all Divisions, functions, and regions. Similar to ECRs, EPoCs are not export control experts but serve as "first line of defence" and the "go-to" individuals for export control matters. On the occasion of the launch, the Chief Ethics & Compliance Officer stated that "by raising awareness among employees and acting as local focal points for queries on Export Controlrelated topics in their respective functions, EPoCs will be key contributors to the Company's common objective: embed an export control compliance system and culture throughout Company's businesses." By the end of 2022, the network was established and active within the business, with a total of 570 EPOCs.

Likewise, the Personal Data Protection Officer ("**DPO**") relies on a team of privacy experts to guide, train and advise the business with respect to privacy requirements, and a network of Privacy Focal Points in the business functions and affiliates, to support the Airbus privacy programme.

#### III. Risk Management

The Company is required to comply with numerous laws and regulations in jurisdictions around the world where it conducts business. This includes countries perceived as presenting an increased risk of corruption.

Accordingly, the Company conducts a thorough bribery and corruption risk assessment across its two Divisions and different businesses annually. The results of this risk assessment are embedded and monitored within the Company's ERM framework and highlight, among others, the risk of improper payments being made to or *via* third parties such as sales intermediaries, lobbyists and special advisors, suppliers, distributors and joint venture or offset partners. Further corruption risks include the use of sponsorships, donations, or political contributions to improperly benefit decision-makers, or the provision of excessive or overly frequent gifts and hospitality by Company employees.

In order to ensure its compliance with Export Control regulations and laws in the European Union, US and internationally, the Company continues to strengthen its Export Control compliance programme to ensure it is fit for purpose. Where risks are identified, they are embedded and monitored in the Company's ERM. Identified risks include potential unauthorised access to export-controlled data and hardware by third parties and non-compliance with the ITAR.

Regarding privacy, the Company undertakes privacy impact assessments depending on the nature of the personal data processed or scale of the processing. In addition, risks relating to the protection of personal data are also assessed in the context of the ERM and kept updated. Specific directives have been adopted to address the Company's key compliance risk areas. These include among others:

- Requirements for the Prevention of Corruption in the Engagement of Sales Intermediaries;
- Requirements for the Prevention of Corruption in the Engagement of Lobbyists & Special Advisors;
- Requirements for Gifts & Hospitality;
- Requirements for Sponsorships, Donations and Corporate Memberships;
- Requirements for Supplier Compliance Review;
- Requirements for Preventing and Declaring Conflicts of Interest;
- Requirements for the Prevention of Corruption related to Mergers & Acquisitions, Joint Ventures, Partnerships and similar Transactions;
- Method for the Prevention of Corruption in the Context of International Cooperation & Offset Activities;
- Requirements for Anti-Money Laundering / Know your Customer;
- Guidelines for Competitive Intelligence Gathering Activities
- Requirements for Export Control Sanctions, Embargoes and Screening;
- Requirements for Export Control Framework;
- Requirements for Export Control Escalation and Voluntary Disclosure;
- Requirements for Export Control Brokering;
- Requirements for Export Control Classification;
- Requirements for Export Control Licences and Agreements;
- Requirements for ITAR Part 130 Reporting;
- Personal Data Protection Directive, Method and Binding Corporate Rules.

The Ethics & Compliance organisation is charged with oversight and monitoring of these directives to ensure that they are being implemented effectively. Periodic controls on key processes are performed and reports provided to the Company's Executive Committee and the ECSC, including recommendations to strengthen the Ethics & Compliance programme where necessary.

In addition, the Corporate Audit & Forensic Department conducts periodic, independent audits of the Company's compliance processes to assess the effectiveness of internal controls and procedures and allow the Company to develop action plans for strengthening such controls.

#### **IV.** Implementation/Activities

#### **Awareness and Training**

As part of their annual goals & objectives, all Company employees are required to undergo a minimum amount of compliance training *via* e-learning. Additionally, depending on the function, the country and the level of risk implied by their role, certain employees are selected to attend live classroom training as well, including on Anti Bribery & Corruption and Export Control. Attendance in such cases is mandatory, and managers have a responsibility to ensure that their team members do so. Exposed employees are also required to complete regular training refreshers.

From 1 October 2021 to 30 September 2022, the Company's employees followed 290,178 Ethics & Compliance e-learning sessions, including on bribery, corruption and export control. Furthermore, 4,699 employees attended live classroom training

on different Ethics & Compliance topics over the period, the majority of which were delivered in virtual classroom settings due to the pandemic.

Likewise, the Company also delivered anti-bribery and corruption training towards higher risk third parties, including sales intermediaries, lobbyists and special advisors. In 2022, 100% of higher risk third parties were trained on Ethics & Compliance requirements and expectations.

The Company continued the roll out of the privacy e-learning as part of the Ethics & Compliance compulsory training catalogue. 3,181 privacy training sessions were performed in 2022 (reporting period from 1 October 2021 to 30 September 2022).

#### Speak-Up Channel: OpenLine

The Company recognises that the Code of Conduct cannot address every challenging situations that may arise, and therefore encourages its employees to speak-up through various channels, including through OpenLine (available at https://www. airbusopenline.com). The OpenLine enables users to submit an alert securely and confidentially, and also to ask questions related to Ethics & Compliance.

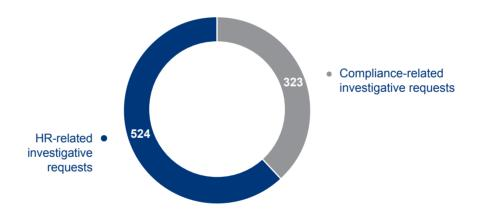
The Company protects those who speak up and raise concerns appropriately and in good faith. The Company does not retaliate against anyone who raises a concern, or against those who assist in investigations of suspected violations.

847 investigative requests received in 2022

In addition, the dataprotection@airbus.com mailbox is systematically published in the Company's privacy policies and information notices specific to the various applications, to ensure that data subjects can exercise their rights and/or lodge complaints.

To further increase awareness about Speak-Up, in 2022, the Ethics & Compliance team conducted an analysis of the results from the Company's internal survey "My Working Environment" to identify opportunities to continuously foster a Speak Up culture. This analysis led to the launch of additional initiatives throughout the Company to promote Speak-Up culture, including the development of a Speak-Up team talk in January 2022, which was shared with all managers to help them raise the importance of speaking-up with their teams. A simplified version of this "team talk" was designed and deployed within the shop floor community.

In 2022, the Company received a total of 847 investigative requests of which 524 were HR related. Cases requiring investigation are managed by dedicated members of the Ethics & Compliance team in accordance with an internal method for the conduct of Investigations. The Ethics & Compliance team provides regular updates to the pool of internal investigators, on internal policies, recent developments in the regulatory framework, and recurring reminders on investigation best practices to ensure the consistent deployment of compliance investigations across the entire Company.



In some instances, the Company may engage outside counsel for support, depending on the nature of the investigation.

The Ethics, Compliance & Sustainability Committee and other relevant stakeholders (including relevant authorities, if applicable, and Company's local management teams) are briefed regarding the progress and outcome of internal investigations on a regular basis.

#### **Policies and Procedures**

In 2022, the Company continued to improve its policies and procedures framework, by issuing a guidance on third parties categorisation, for example, and translating the Code of Conduct into seven additional languages to maximise the reach of this foundational document. All policies and guidelines are made available to employees on the Intranet, and classroom training

is delivered to employees who are particularly exposed to the underlying risks as described above.

On the Export Control side, the Company has cascaded its Export Control requirements through nine Directives and Methods throughout the Company. The cascading triggered an update of the relevant business processes and was completed in Summer 2022.

In 2021 and 2022, as required under the Consent Agreement, two audits of the Company's ITAR compliance programme were undertaken by external counsels. Please refer to "Notes to the IFRS Consolidated Financial Statements – Note 39: Litigation and Claims" (Investigation by the SFO, PNF, DoJ, DoS, Related Commercial Litigation).

#### **Responsible Lobbying Charter**

The Company is committed to ensuring that any lobbying activity is undertaken in compliance with all applicable laws and its anti-corruption programme. In 2021, the Company launched a Responsible Lobbying Charter aimed at anybody who engages with public officials in any capacity, including third party representatives retained by the Company. The Charter outlines the Company's core principles for responsible lobbying and brings together the Company's key codes and directives relevant to this topic. The principles are also reinforced by a training module available to all employees.

#### V. Outlook

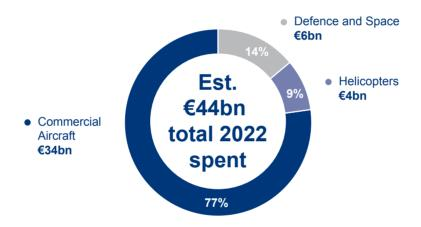
An effective Ethics & Compliance programme is one that, by definition, continuously adapts to changes and improves over time. Going forward, the Company will continue to assess its risks and monitor and test the implementation of mitigation measures at all levels: corporate level, Divisions, regions and local entities.

When misconduct reveals a gap in compliance policies, procedures or tools, the Company undertakes revisions to its Ethics & Compliance programme commensurate with the wrongdoing and in light of lessons learned. While compliance at the Company will therefore always be a work in progress, the Company is committed to this endeavour, as it aims to make its Ethics & Compliance programme sustainable over time.

### 1.2.15 Responsible Supply Chain

#### I. Introduction

At the end of 2022, approximately 18,000 suppliers from more than 90 countries supply parts, components, systems and services to the Company.



In 2022, the Company's external sourcing volume was estimated around  $\in$ 44 billion and shared between Divisions with 77% for the Company's commercial aircraft business, 14% for the Airbus Defence and Space Division and 9% for the Airbus Helicopters Division.

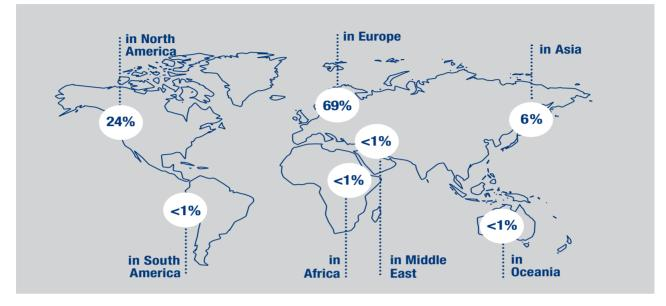
Of note, these figures may marginally change, as the data consolidation process was not finalised at the date of publication.

RESPONSIBLE SUPPLY CHAIN	GRI		SASB	SDGs	Others
	102-9 Supply Chain 204 Procurement Practices 308 Supplier Environmental Assessment 408 Child Labor 409 Forced or Compulsory Labor 414 Supplier Social Assessment		Materials Sourcing	4, 5, 8, 9, 12, Vigilance p 13, 16, 17	
Highest governance body(ies)	Board of Directors / ECSC Sustainable Supply Chain Roadmap Steering Committee				
Related corporate policies	Responsible Mineral Policy, Environmental Policy, Health and Safety Policy				
Certifications	ISO 14001 As Company's commercial aircraft business and its two Divisions are certified, control and influence of the supply chain is concerned.				e certified,
Company's commitments to external standards and frameworks	Reference to certain international organisations standards or principles, in particular ILO have been included into the Airbus Supplier Code of Conduct				_O have been

KPIs	2022 Target	2021	2022	2022 vs 2021
Percentage of sourcing volume of suppliers invited to CDP who have responded	75%	68%(1)	78% <sup>(6)</sup>	+9p.p.
Percentage of identified high risk suppliers <sup>(2)</sup> , who have undergone a sustainability assessment	100%(5)	95%	99.5%	+4.5p.p.
Percentage of sourcing volume covered by supplier commitment to the Supplier Code of Conduct <sup>(4)</sup>	85%	79% <sup>(3)</sup>	86%(6)	+7p.p.
Digitalisation of supplier substance data collection – supplier sites	290(7)	-	298	-
Other key metrics		2021	2022	
Sustainability assessment: percentage of assessed suppliers not meeting the Company's sustainability expectations (=red flags)		13%	16%	
Percentage of action plans defined for suppliers not meeting the Company's sustainability expectations		15%	31%	
Percentage of responding suppliers to the CDP scoring A or B		53%(8)	66%(6)	
Number of sustainability alerts		12	44	
(1) Based on 2019 turnover.				

	(2) Based on 2019 risky suppliers (see details further in § Risk Management/1. Supply base risk mapping).19 suppliers have since 2019 been removed from the scope (see details below).				
A	(3) Based on 2020 turnover.				
Assumptions	(4) Subsidiaries excluded from the scope.				
	(5) 2021 target.				
	(6) Based on 2021 turnover for the Divisions and the entity in Canada				
	(7) Target defined for the Company's commercial aircraft business. (8) Based on number of suppliers.				
Additional resources	Supplier Code of Conduct , Environmental Policy Statement, Responsible Mineral Policy statement, Be an Airbus supplier on Airbus.com, Human Rights Policy, IFBEC, Responsible Minerals initiative, OECD Due Diligence Guidelines for Responsible Business Conduct				

In 2022, the Company sourced 89% of its total purchased volume from countries in which it has significant operations, including France 34%, USA 23%, Germany 16%, United Kingdom 9%, Spain 4%, Canada 2% and China 1%.



Company's 2022 total spent regional split

While the Company's products and services are sold all over the world, the majority of its supply chain is based in Europe and OECD countries. However, in the past few years, the supply chain has become concentrated and more international. In addition, and due to increasing consolidation within the aerospace and defence sector, larger work packages are being placed with a smaller number of lead suppliers.

The Company's global sourcing footprint is represented as follows based on Tier one suppliers only.

To promote further globalisation of its sourcing footprint, the Company has established regional procurement offices in North America (Herndon, VA), India (Bangalore), Asia Pacific (Singapore) and China (Beijing). The regional procurement offices represent the Procurement function in the respective regions. They are responsible for strategic sourcing, general procurement and supplier development (procurement operations) while supporting the application of the Company's procurement process and policy and digital solutions. As the Company's commercial aircraft business and its two Divisions are certified ISO 14001, the Procurement function acts in adherence with ISO 14001 requirements.

#### II. Governance

The Company's sustainable supply chain ambition is built on four pillars: "lead the journey towards clean aerospace, respect human rights and foster inclusion, build our business on the foundation of safety and quality, exemplify business integrity".

Derived from this ambition, the Company's Sustainable Supply Chain Roadmap is based on a three-step approach; supplier commitment, supplier assessment, supplier engagement & development.

The Company strives to make environmental and social responsibility a core element of its procurement strategy. This includes managing the relationships with suppliers throughout the sourcing strategy, supplier selection, contract management and supplier monitoring and development. The Company's suppliers must comply with all applicable laws and regulations. In addition, all business shall be conducted by suppliers in compliance with the principles of the Company's Supplier Code of Conduct, which is the document of reference for the Company's responsible supplier management. This Supplier Code of Conduct integrates the group-wide values and principles in line with internationally recognised standards and conventions (such as OECD and ILO).

In order to drive the Sustainable Supply Chain Roadmap ("SSCR"), a monthly Steering Committee chaired by the Head of Sustainability & Environment, and the Head of Procurement Governance & Strategy and the representative of the Chief Procurement Officer of the Company is implemented. The Steering Committee includes Chief Procurement Officers of Airbus Helicopters and of Airbus Defence and Space, as well as the Head of Health & Safety, the Head of Product Safety and the Head of Ethics & Compliance, or their nominated representatives. The EVP Communication and Corporate Affairs and the Chief Procurement Officer of the Company act as sponsors of the SSCR. In addition, the Head of Procurement Governance and Strategy is part of the Procurement Leadership Team and is responsible for facilitating the communication on sustainability activities between the SSCR and the Procurement Leadership Team on a regular basis.

In 2022 the SSCR Steering Committee validated the annual planning and quarterly reviewed the progress of its SSCR implementation notably regarding the assessment of suppliers' sustainability practices as well as the reinforcement of the engagement with suppliers. On top of those forums, the Chief Procurement Officer of the Company also reports to the ECSC on the progress of the Company's responsible sourcing strategy implementation.

Concrete sustainability targets have been included in the 2022 objectives of the Company's Chief Procurement Officer ("**CPO**") and are directly linked to the CPO's variable pay and cascaded through the Company's Procurement organisations:

- commitment by suppliers to Airbus Supplier Code of Conduct for 85% of the 2021 sourcing volume;
- supplier sustainability assessments completed for 50% of the 2021 sourcing volume;
- response of suppliers to CDP assessment for 75% of the 2021 sourcing volume.

All sustainability activities in the supply chain are based on the following key elements and principles of due diligence following the OECD Due Diligence Guidance for Responsible Business Conduct:

- supply base risk mapping;
- supplier engagement and contractual requirements;
- supplier assessment/audits and development plans;
- policies, tools and reporting.

For any anti-corruption topics in the supply chain, the Procurement function cooperates closely with the Legal & Compliance department. The Company has also engaged into a plan to further develop its due diligence mechanisms (see IV. Due Diligence in the supply chain).

Those priorities are consistent with the most material topics identified in the Company's supply chain.

#### III. Risk Management

The Company's procurement-related risks and opportunities are embedded into the Company's ERM process. Risks and opportunities related to the deployment of the sustainability roadmap in the supply chain are managed according to the Procurement ERM plan and detailed hereafter.

#### 1. Impact on the Company's Reputation

Any industrial accident or other serious incident in the supply chain, or any problems of the supplier to fulfil its operational or product compliance may have a significant adverse effect on the reputation of the Company and its products and services. The Company's reputation may also be affected by the public perception of social and/or environmental impacts of its supply chain's industrial operations on local environments, communities, biodiversity and the general public's health.

#### 2. Impact on the Local Environment

From the extraction of raw materials to the manufacturing of parts delivered to the Company, a supplier's industrial operations may have significant adverse environmental impacts on the local environment where the activity is performed, with possible impacts on air, water, soil, biodiversity, workers' occupational health and safety, on the health of the general public, on the land rights of the local or indigenous communities and on forced and child labour (see salient risks in section "– 1.2.10 Human Rights").

#### 3. Business Disruption Risk

In the event of a supplier failing to comply with environmental, human/labour rights, health and safety laws and regulations, even if caused by factors beyond its control, that failure may result in the levying of civil or criminal penalties and fines against the supplier. Regulatory authorities may require them to conduct investigations and undertake remedial activities, curtail operations or close installations or facilities temporarily to prevent imminent risks.

#### 4. Risk of Product Non-Compliance

The various products manufactured and sold by suppliers must comply with applicable environmental, human/labour rights, health and safety laws and regulations, for example those covering substances and product composition. Even if a supplier seeks to ensure that its products meet the highest quality standards, increasingly stringent and complex laws and regulations, new scientific discoveries, delivery of defective products or the obligation to notify or provide regulatory authorities or others with required information (such as under the REACH regulation) may force it to adapt, redesign, redevelop, recertify and/or remove its products from the market. Seizures of defective products may be pronounced and could prevent delivery to the Company. In response, a Procurement Task Force has been established to ensure group-wide governance for supplier management and assessment of chemical regulations and obsolescence impact. This task force also coordinates communication to suppliers on substance issues and on substitution solutions gualified by the Company.

In this frame, the Company provided to its supply chain a dedicated Tool Kit on "REACH Substances – Certain Requirements & Substitution programmes". This tool kit reminds the main principles of the REACH regulation as Authorisation, Restrictions and Substitutions programmes in order to raise the attention of the supply chain on these challenges.

In response to the above 1. to 4., the Company deploys responsible sourcing activities and specific supplier due diligence actions in the frame of the SSCR.

#### IV. Supply Chain Vigilance Plan

#### 1. Due Diligence in the Supply Chain

In 2022 the Company launched a project aimed at reinforcing due diligence in its supply chain. The outcomes of the project will be rolled out in 2023. Activities under this project cover primarily the Company's own suppliers; nonetheless, if an alert raised is linked to an upstream supplier, the Company will act on it as appropriate.

#### Alert and Grievance Mechanism

From 2019, the Company's OpenLine has been accessible to external stakeholders, such as suppliers and their employees. For further information on OpenLine, see "– 1.2.14 Business Integrity". Access to OpenLine has been reiterated in the revised Supplier Code of Conduct.

In addition to OpenLine, the Company's sustainable supply chain team may receive alerts from other sources including through the supplier onboarding process, media or directly from employees. During 2022, the sustainable supply chain roadmap received alerts on 44 potential allegations relating to environmental and human rights concerns in its supply chain. The number of alerts increased in 2022, following the inclusion in a more systematic manner of sustainability criteria into the screening (including human rights, environment, health and safety). Analysis and/ or investigations of those alerts are either complete or still in progress, according to best practice developed by the Legal and Compliance team as detailed below:

- initial review to determine if an investigation is needed;
- detailed analysis of the allegation including collection of evidence;
- assessment of information and documentation collected during the investigation, preparation of an investigation report which summarises the findings and proposes remedial actions necessary to reasonably respond to and prevent the recurrence of the conduct, if any;
- closing the investigation and reporting;
- monitoring of the implementation of remedial actions.

#### Supplier Risk Mapping

The supplier risk mapping is based on the alerts and grievance mechanisms detailed above, as well as the inherent risk mapping described below. It covers primarily tier-one suppliers; nonetheless if an alert raised is linked to a sub-tier supplier, the Company will include it in its risk mapping and act on it as appropriate.

Since 2018, the Procurement team has carried out annual proactive sustainability inherent risk mapping in line with international guidance, internal commodity expertise and externally available country indices. In 2021 and 2022, with the support of external advisors, the Company upgraded its inherent risk mapping methodology building on risk indexes considering the location and the type of activity performed by the suppliers. This allowed the delivery of an up-to-date suppliers' sustainability risk assessment and to identify suppliers most at risk regarding human rights, environment and health and safety (e.g. association freedom, decent wages, pollution).

In 2022, the Company updated its inherent risk mapping to rank its active suppliers according to this methodology. The riskiest suppliers will be invited to undertake an evidence-based desktop sustainability assessment according to the programme developed in 2022 with IAEG (see the section Engagement and awareness hereafter). Based on this assessment, a supplier not satisfying the Company's sustainability expectations, which means not meeting a defined level of maturity for each category, will be classified as "red flag", and will be requested to develop an improvement action plan.

#### Assessment - Evidence-based Desktop Assessments

The Company conducts two types of evidence-based desktop assessments: sustainability and carbon maturity. Since 2019, the Company has worked with external expert companies to conduct evidence-based desktop sustainability assessments and specific on-site assessments covering human rights, labour practices, health and safety and environment. At the end of 2022, 99.5% of the suppliers identified as high risk according to the Company's 2019 risk mapping methodology (in 2022, 19 suppliers were removed from the list for reasons such as not doing business with the Company anymore, or being a distributor) completed an evidence-based desktop assessment compared to a target of 100%. In addition to suppliers identified as high risk, the Company extended the coverage of the assessment to additional suppliers in order to progressively cover a more representative portion of its supply chain. At the end of the year 2022, 73% of the sourcing volume was covered. Out of the suppliers completing an assessment, 16% (118) have at least one red flag (mainly linked to the environmental criteria). Those red flags are mainly linked to the environmental category for which the Company is requesting details on processes in place at the suppliers for capturing and satisfying regulatory changes, as well as for a certified environmental management systems addressing, notably, management of chemicals and GHG emissions.

Since 2020, the Company has engaged in the supply chain programme of the CDP in order to promote transparency about climate actions in the Company's supply chain. See section 5. " $CO_2$  emissions".

#### Assessment - On-site Assessments

A particular situation triggered by a result of an evidence based desktop assessment, or by any sustainability alert, may lead the Company to request an on-site assessment at a particular supplier site. In 2022, the Company performed seven on-site assessments. The Company engaged with suppliers on findings in order to improve the situation, when relevant.

#### **Engagement & Mitigation Measures**

The Company engages directly with suppliers in a number of different circumstances:

- if sustainability alerts have been reported linked to those suppliers;
- if a supplier has been identified as risky in the frame of the risk mapping methodology;
- if a supplier's assessment results have raised concerns on one or more sustainability aspects.

The results of the completed assessments (including a sustainability or CDP assessment) are communicated during events with suppliers and engagement takes place with all suppliers presenting findings. In addition, the Company reviews its relationship with suppliers who refuse to participate in its assessment programme.

On top of the above-described engagement linked to due diligence and findings, the Company is also engaging with its supply chain as described in section 3. "Engagement and awareness" below.

#### 2. Traceability

#### Substances

See section III. "Risk management".

End of 2021, the Company launched a project to digitise the way for the suppliers to provide substance in products information. The main objective is to improve traceability and transparency on substances in products from the supply chain related to regulatory requirements. It also aims at replacing the current process and allowing an automated way of sharing this information. The solution for supplier substance data collection project started in 2022, with a target for the Company's commercial aircraft business of 290 suppliers' sites to be deployed in the digital solution by year-end. At the end of 2022 this target was achieved.

#### **Responsible Mineral Sourcing**

The Company places great importance on the responsible sourcing of materials used in manufacturing. Some minerals including 3TG (tin, tungsten, tantalum and gold) are necessary for the proper functioning of components within its products. The Company largely does not directly import minerals, but these minerals are found in certain products the Company procures. In that context, the Company requires all suppliers to comply with applicable laws and regulations on conflict minerals, including any 3TG conflict minerals. In 2019, the Company released a Responsible Mineral Policy, which details its engagement to improve safety and human rights conditions in the mineral supply chains. As described in the section *Work with External Stakeholders* hereafter, the Company benefits from the Responsible Mineral Initiative ("**RMI**") experience and available audits, tools and standardised ways of working.

For the small portion of direct procurement of parts containing minerals in the Company's Defence and Space Division, a dedicated Conflict Mineral Management System has been established. For this small portion of direct import, the Defence and Space Division is proactively asking suppliers to disclose proof of responsible sourcing and is cross-checking this data with third parties' audits available through the RMI trade association. In 2022, the Company's Defence and Space Division imported articles made of tungsten of the relevant Taric code above regulatory binding threshold; those articles are used as counterweight for aircraft. The Company's Defence and Space Division forecasted this import and performed relevant due diligence for the unique supplier supplying the material involved. The supplier was informed that the Company's Defence and Space Division is expecting responsible sourcing for the tungsten purchased under this contract. The supplier demonstrated that this material was exclusively originating from responsible sources

This claim of responsible sourcing is based on third party audits of the smelters involved to deliver the products. The Company reviewed this claim and recognised that the audits were part of the RMI scheme and that smelters involved in the supply chain of the tungsten concerned metals conformed to RMI standards.

The Company is also monitoring developments from the European Commission on critical raw materials (CRM) and is investigating the possibilities to take a deeper look at its related supply chain, through direct involvement and/or trade associations. The Supplier Code of Conduct formally requires suppliers to establish a policy and a management system to ensure that critical raw materials are sourced responsibly.

#### 3. Engagement and Awareness

#### **Contractual Requirements**

The Company's standard procurement contract templates have evolved over the last few years to reinforce clauses relating to sustainability and environment which require suppliers to:

- comply with all applicable laws and regulations dealing with labour and employment, health and safety, environment, anticorruption and bribery and personal data protection in relation to production, products and services;
- provide information on substances used in manufacturing processes and contained in the product itself (covering both hazardous substances and conflict minerals);
- provide information on environmental, health and safety matters such as safe usage and management of products across its lifecycle (including waste management);

- implement an Environmental Management System based on ISO 14001 or equivalent;
- comply with the Company's anti-corruption and bribery requirements;
- commit to apply and cascade in its supply chain the principles of the Company's Supplier Code of Conduct, including with regard to environment, human rights, labour practices, responsible sourcing of minerals and anti-corruption;
- comply with the Company's sustainability requirements such as maturity assessment by an external expert company and completion of a questionnaire during the call-for-tender phase.

The Company's contractual requirements enable assessment of levels of suppliers' compliance.

#### Processes

In 2021, the SSCR Steering Committee agreed to anchor sustainability requirements into procurement processes of the Company. In 2022, the Company introduced sustainability in its supplier selection process. Sustainability is now one of the selection criteria in a call for tender. Suppliers are requested to fill in a sustainability questionnaire based on their governance and on the specific performance of the product or service the Company intends to source. The questionnaire notably requests information on certifications (*e.g.* environment, health and safety) and processes, as well as on resources used and on the impact of processes related to product manufacturing or service delivery.

This also includes the agreement from suppliers to regularly fulfil the evidence-based assessment on sustainability (see section *Assessment* above) and for the most important suppliers – based in part on annual spend with the Company – to be transparent on their climate change strategies (see section 5. "CO<sub>2</sub> emissions" below). This will ultimately require suppliers to cooperate when a sustainability risk is identified, including with further analysis into the supplier's supply chain (see paragraph *Contractual requirements* above).

#### Supplier Award and Dialogue

The Company is fostering suppliers' engagement through direct dialogue and values the commitment, contribution and efforts of its supply chain to improve on sustainability topics.

In 2022, the Company launched the first Airbus Supplier Sustainability Council establishing a framework to step-up collaboration within its supply chain on sustainability and fostering a new model of engagement with suppliers. The target is to launch concrete improvement initiatives co-led by representatives of the Company and of members of the council. The council will focus on areas such as decarbonisation, transparency and engagement acting as key enablers to accelerate specific initiatives from industry bodies such as IAEG and to share best practices across the full supply base.

Sustainability is a standard agenda item in regular reviews or conferences with suppliers, including the Annual Supplier Conference for the Company's commercial aircraft business, the Defence and Space Division supplier conference or the Suppliers' councils. During these events, workshops take place to enable exchange on best practices and future collaboration.

The Company continues to give awards to its suppliers contributing positively to sustainability. In 2022, SABCA was awarded by the Company's commercial aircraft business for its 5-year plan to cut  $CO_2$  emissions at its site by installing wind turbines, solar panels and optimising transportation of

its employees and logistic flows. For the second time, Hexcel Composite was also presented with an award for its sustainability efforts and its innovation in composite recycling during the Defence and Space Division Supplier Awards.

#### **Training & Awareness**

#### **Trainings & Competences**

The Company's Procurement Academy defines jobs, competences, skills, and associated training to ensure procurement employees in all Divisions are ready to face current and future challenges. In 2022:

- the Sustainability Fundamentals competence was added to all procurement jobs to ensure generic understanding of sustainability principles;
- a new job "Procurement Sustainability Officer" was created for people in the organisation who are dedicated to sustainability in the supply chain;
- a new competence "Sustainability Concern Management" was defined to develop the ability to identify situations where sustainability is at stake in all its dimensions (e.g. Human Rights, Environment, Health & Safety), as well as to define measures to comply with Company's Supplier Code of Conduct. This competence is part of the Procurement Sustainability Officer job and will be added to buyer and Supply Chain Quality Management (SCQM) jobs when relevant.

To support people upskilling, on top of existing Company training courses on sustainability, the Company's Procurement organisation developed an awareness of the contractual environmental clause with pilots in 2022, as well as a specific training on human rights with pilots in 2022. This awareness and human rights training will be deployed from 2023, giving priority to buyers and quality and supply chain managers in charge of risky suppliers.

Additionally, sustainability modules are embedded in Procurement's newcomer induction path and Procurement Manager Development Programme (development programme for future leaders in the Procurement function).

#### Communication

During 2022, the Company has continued to implement its communication plan to raise awareness on the different pillars of its sustainability ambition amongst its employees, suppliers, and customers. In particular:

- awareness sessions have been carried out in relation to the initiatives of the supply chain roadmap: for instance accompanying the deployment of the new sustainability questionnaire in calls for tender, or developing the ability of procurement operation teams to identify sustainability issues when visiting suppliers on-site;
- communication activities in 2022 spread the key messages about the importance of sustainability. Internally, for instance, there was a presentation of the SSCR progress during the procurement annual roadshow, and a SSCR "marketplace" during the annual sustainability town hall. Externally, the Company's CPO participated in the IAEG sponsor meeting about supplier assessment and development, as well as the Bundesverband für Materialwirtschaft, Einkaufe & Logistik ("BME") conference in Berlin;
- the toolkit presenting sustainability in the supply chain, deployed in 2021, targeting internal and external population, is regularly updated;

 different additional communication means are being used such as: posters, kakemonos, a dedicated intranet website, participation in internal events promoting sustainability initiatives.

#### Gemba walk

In 2019, the Company introduced Supplier Factory Visits called "the Gemba Walk" pocketbook, applicable to commercial aircraft activities, which is a practical and visual guide for the Company's employees when visiting the shop floor of a supplier, supporting the identification and reporting of risks or improvement opportunities observed during factory visits.

#### Work With External Stakeholders

The Company is a founding member of IAEG, which is working on common aerospace industry standards and tools to manage environmental obligations. More specifically, for the supply chain, IAEG has developed:

- a supply chain environmental survey, which the Company implemented in 2019 and which will be used as environmental assessment module, as mentioned in the section "Assessment" above;
- an EMS implementation guideline to encourage a wider uptake of EMSs as appropriate for each supplier in a phased approach and cost effective, consistent and supportive manner;
- the definition of an Environmental Qualification Program to assess and develop the environmental maturity of suppliers.

Under Company's leadership, the IAEG (initially focused on environment) extended its scope of actions to environmental, social and governance topics. In 2022, and co-led by the Company, a contract has been established between IAEG and the selected service provider to build a sectoral approach for supplier engagement and 2023 will be the year of deployment.

As a co-founder of the International Forum on Business Ethical Conduct ("IFBEC"), the Company is supporting the application of global standards for business ethics and compliance. IFBEC members have established a Model Supplier Code of Conduct which expresses the minimum ethical standards to be applied by suppliers throughout the aerospace and defence industries. It also encourages suppliers to go beyond legal compliance, drawing upon internationally recognised standards in order to advance in social and environmental responsibility and business ethics.

All suppliers are now being asked to sign a confirmation of compliance with the principles of the latest version of the Supplier Code of Conduct (or to confirm their own practices are aligned with the principles set out in this Code), and to cascade these principles throughout their own supply chains. The Company is committed to support suppliers, where necessary, to improve their own human rights due diligence.

In 2019, the Company joined the Responsible Business Alliance's RMI, in order to further enforce activities of responsible sourcing while applying industry standards for supplier due diligence and data management in accordance with the OECD framework. In 2022, it decided to extend its membership to the whole Responsible Business Alliance ("RBA") initiative.

#### 4. Other Initiatives

#### **Promoting Disability-Friendly Companies**

Since 2011, the Company has been promoting employment of disabled people by its suppliers starting with a particular focus on France. Disability-friendly companies often take part in the call for tender process either through direct offer or partnership. The procurement volume with disability-friendly companies has been multiplied by five over the decade going along with the development of the disability-friendly companies' ecosystem.

In 2020 and 2021, the Company's global volume of business was drastically reduced by the pandemic impacts. It has also resulted in a significant reduction of the volume with disability-friendly companies. In 2022, the volume with disability-friendly companies is back to pre-pandemic levels: more than €50 million of annual turnover which represents a 20% increase compared to 2021. Around 60 disability-friendly companies are working with the Company to date.

The Company's ambition is now to reach €100 million annual turnover with disability-friendly companies in 2025. The Company will continue to develop business with the disability-friendly companies through direct contracting or partnerships, primarily in France and also in Spain and Germany. In addition, the Company is actively developing inclusion awareness. For instance, in October 2022, the Company organised a (Dis) Ability forum in Toulouse with 45 disability friendly companies and 250 participants. The Company also decided in 2021 to be the sponsor of the Digital Consortium, created by the UNEA (Union Nationale des Entreprises Adaptées) and composed of 80 French disability-friendly companies. The first contracts with this consortium were about to be signed at the time of publication of this report.

#### **Plastic-Free Supply Chain**

Based on the UN SDGs, specifically SDG 12 (responsible consumption and production), a plastic-free supply chain project was launched in 2019 within the Company's Defence and Space Division with the aim of reducing, reusing and recycling single-use plastic waste and packaging in the Division's scope of involvement by 2025. The Division achieved a single-use plastic reduction of 24.5% in the logistics area at all sites in 2022 *versus* a 2020 baseline. This achievement has been possible through different actions: implementation of plastic-free packaging alternatives, improved plastic-reduced processes, introduction of the packaging clause in the Airbus Supplier Code of Conduct

and in the Division's contractual Environmental Annex, and an increased awareness on plastic consumption and waste among employees. The target is to progressively move to a more circular approach to the use of plastic.

**5.** CO<sub>2</sub> emissions –see "– 1.2.2 Climate Change" / IV. Transition plan / Supplier engagement, "– 1.2.17 ESG Data Board".

#### V. Outlook

The SSCR is constantly evolving to actively endeavour to mitigate sustainability risks in the supply chain, adapt to progressing sustainability requirements and support the Company's ambition to be more sustainable.

The SSCR is building up on its installed initiatives to deploy them. The SSCR is as well continuously enlarging its impact. In 2023, notably this includes:

- reinforcing the risk identification and risk assessment of the Company's supply chain due diligence plan with enlarged targets;
- continuing to ensure the adherence of the Company's Supplier Code of Conduct principles throughout the Company's supply base;
- extending the scope of supplier sustainability assessments by requesting new suppliers to perform such an assessment and by extending to existing contracts in order to reach 80% of the spend volume in 2025;
- engaging with suppliers based on the assessment outcomes and developing action plans when required;
- becoming a member of the RBA;
- for the calculation of the Scope 3 Purchased goods and services category, the Company has engaged in some work to launch a transition from a spend based methodology to a hybrid (*i.e.* spend based mixed with mass based) methodology. The target is to be able to start reporting on hybrid approach in 2024 on 2023 data; and
- developing the collaboration within the supply chain in the frame of the Airbus Supplier Sustainability Council through concrete activities notably on decarbonisation and transparency ambitions and roadmaps.

To support people upskilling, on top of existing Company trainings on sustainability, the Company's Procurement is developing an awareness on the contractual Environmental Clause with pilots in 2022 for a 2023 deployment, and a specific training on Human Rights with pilots in 2022 for a 2023 deployment.

## 1.2.16 Community Impact

#### I. Introduction

The Company takes global collective action to support communities with a focus on the most vulnerable, the environment, and young people throughout the world where the Company operates. Products, services and employees are mobilised with focus on equitable and measurable solutions, in line with the Company Purpose.

Community Impact	GRI	SDGs		
	413 Local communities	All 17 SDGs with a focus on 1,2,3,4,5	,13, 14, 15 a	and 17
Highest governance body(ies) involved	Board of Directors / ECSC Airbus Foundation Board of Dir Airbus Foundation Endowment			
Related Corporate Reference Documents		os, Corporate Donations & Corporate Membership orate Foundation and the Airbus Foundation Endowment f	Fund	
Key metrics		20	21	2022

Number of Sustainability Ambassadors207448% of employees onboarded to the +impact platform04%Additional resourcesCommunity impact on Airbus.com J, Airbus Foundation on Airbus.com, including its annual reports J

#### II. Governance

The Sustainability – Develop & Engage department manages the global strategy and framework for community impact in the Company and supports the operations of the Airbus Foundation. A global network of community impact focal points representing the major markets where the Company operates has been established, as well as a committee of specific topic experts who provide guidance, assessment and recommendations according to the Community impact priority themes.

Community Impact has been integrated into the business at policy, directive and operational levels with a formalised assessment and decision process now in place for corporate donation requests submitted by business lines. Awareness and adoption of the policy is supported by the Sustainability Networks, including the Sustainability Ambassador network which grew by 116% in 2022. In addition, there are standard reporting lines to the Sustainability & Environment organisation with top level oversight provided by the ECSC at the Company's Board of Director level.

The Airbus Foundation and Airbus Foundation Endowment Funds are registered as non-profit entities of general interest under French law, with specific Articles of Association that define their respective mission and remit. Their strategy and operations are led by the managing director and each entity has formal governance with its own board of directors comprised of membership from across the founding companies, employee representatives and external experts. The Airbus Foundation and Airbus Foundation Endowment Fund annual reports and accounts are submitted annually to the French authorities.

#### III. Implementation/Activities

2022 focused on strengthening the Company's collective approach to community impact, bringing together the various business, non-profit, and employee engagement channels under a collective mission with integrated processes and tools to support the deployment across the business. Having a consolidated, focused strategy proved vital during a year which saw a compound of societal challenges – communities continued to cope with or recover from the COVID-19 pandemic; climate related disasters; and conflict. All of which not only generated an immediate emergency response need, but also the longer-term impact on the global economy.

During 2022, as part of the development of the Airbus Community Impact policy, the Community Impact network implemented 22 pilot projects across 15 countries to test the new strategy and inform the future impact measurement methodology. In November, the Company in cooperation with the Airbus Foundation, also launched the +impact digital platform globally across the Company, providing employees with a dedicated online space to learn about the new policy and partnerships, create and coordinate volunteering opportunities, fundraise, donate and take positive action on sustainability topics.

#### **Supporting Vulnerable Communities**

During 2022, the Company continued to focus on supporting vulnerable communities through disaster response, innovation or fundraising to tackle topics such as poverty, hunger and access to essential services.

In addition to the COVID-19 and Ukraine response, partnerships were developed in several regions to support vulnerable community needs. In Asia Pacific, the Company partnered with the Manila Water Foundation to install a clean water station in a school located in a remote province in the Philippines that previously lacked access to a safe water supply. In Latin America, the Company partnered with TECHO, a non-profit organisation that mobilises youth volunteers to fight extreme poverty, to construct transitional housing and implement social inclusion programmes. This partnership resulted in the construction of four homes for four vulnerable families in Santiago de Chile, Mexico City and Sao Paulo, with the participation of Company employees. These homes were built following full consultation

with the families and wider communities as well as assessment of the broader ecosystem to ensure that a network of support exists for the longer term.

Company employees also worked together to show their support for vulnerable communities. In the US, employees from all divisions participated in the Make a Difference fundraising initiative in aid of World Central Kitchen. In Spain, a group of volunteers prepared humanitarian kits for the Spanish Red Cross; and across our sites, employees rallied to fundraise and collect goods for organisations supporting the immediate needs of Ukrainian refugees. For the second year running, the Airbus Foundation also participated in the Action Against Hunger global wellbeing challenge, Connected Against Hunger, with nearly 1,800 Company employees participants.

The Airbus Foundation continued to support its partners in disaster response by coordinating relief and goodwill flights carrying more than 138 tons of aid to Madagascar, Moldova, Poland, Pakistan, and Ethiopia. Aid transported included emergency shelter, medical and hygiene supplies, food and kitchen equipment. Additionally, 209 helicopter flight hours were chartered to Kenya, Madagascar, Philippines and the Democratic Republic of Congo to respond to flooding, malnutrition and displacement of populations. The Foundation also responded to 75 satellite imagery requests from partners representing around 21,700km<sup>2</sup> for disaster assessment and response plans, to monitor displacement and flooding, and plan medical activities in Yemen, Chad, Iraq and Sudan amongst others.

In Kenya, the ongoing project to install innovative water units in under-served locations reached a new level of maturity with the upgrade of four existing units and installation of three new units. To date, 8,350 students have been given access to safe water and educated on good hygiene practices. The communities around these seven schools in Mukuru are also benefiting from the safe drinking water.

In addition, bespoke satellite imagery training was provided to several humanitarian partners to increase their capacity in satellite imagery analysis and interpretation, as well as leadership training *via* the Airbus Leadership University. *Via* its partner, the French Foundation of the Academy of Medicine, the Foundation helped deliver Helicopter Emergency Medical Services (HEMS). A total of 300 medical personnel in Thailand and Mexico were upskilled in emergency and disaster medicine techniques.

#### **Supporting the Future Generation**

It is crucial that the Company inspires and engages young people, particularly by playing an active role in fostering inclusion, diversity and community values at an early age. Across its Community Impact channels, the Company collectively reached over 23,000 young people directly through mentorship, education initiatives and workshops during 2022.

Corporate partnerships and STEM outreach programmes focused on using the expertise and knowledge of Company employees to inspire interest in science, technology, engineering and mathematics (STEM) and engaged more than 8,700 young people from underserved communities to develop their awareness and confidence to make decisions about their future education and career choices.

In the Asia Pacific region, five youth projects were developed in collaboration with partners including local and national ministries, non-profit organisations, and public sector structures. For

example, in Indonesia, the Company worked with the Ministry of Education to reach 120 students from rural schools to run workshops with Company volunteers on STEM and STEM careers. In the Philippines, the Company partnered with MoveEd, an organisation which provides early childhood care and development programmes for children aged 3-6 years, to increase access to formal and informal education opportunities, also working with the families to raise awareness about the long-term value of education. In China, the FUTURE by the Company project partnered with the Civil Aviation Museum in Beijing to boost quality education access. Following a series of workshops hosted by Company's volunteers, the Company and the museum established an education base in the museum for future cooperation.

The Airbus Foundation enriched its Airbus Foundation Discovery Space content with 19 new videos and booklets to practice experiments at home or in the classroom. The content explains some of the science behind aerospace, including sustainability and girls in science topics. The Foundation's partnerships for its youth programmes span 17 locations in Europe, Africa. the Middle East, Asia, and the Americas. Working with local partners, each programme was built on specific local needs. During 2022, over 250 Company volunteers participated, and the programmes directly reached around 9,000 young students, with a specific attention given to gender balance and underserved communities, also including a pilot project for children living in a refugee camp. The fourth edition of the Moon Camp Challenge built on the success of prior years with 2,597 projects submitted from 53 countries by over 5,600 students supported by nearly 600 teachers.

#### **Protecting the Future of Our Planet**

During 2022, the community impact pilot projects focused primarily on employee awareness and action to preserve and restore local biodiversity. For example, in the UK and India, the Company partnered with local non-profit organisations to restore three water bodies which had fallen into disrepair and neglect. In India, educational sessions were also carried out with surrounding communities to increase awareness about the ecological importance of the water bodies, avoiding using them to dispose of waste, and engaging the communities in the longer-term maintenance and protection.

Through an innovation project driven by employee volunteers, the Company cooperated with two universities (Toulouse and Colombia) and a local non-profit organisation to bring renewable energy to off-grid households in Peru and Colombia. Situated in the highlands of Peru, one of the affected communities includes 40 households, nine of which lack access to electricity. The Company supported the placement of two students who dedicated their first month to build two domestic wind turbines and install them for two households plus complete the associated knowledge transfer to enable the families to maintain them. One of the families makes and sells bread to surrounding communities - thanks to the wind turbine, they are able to increase their production as well as reduce their expenditure on expensive batteries and generator fuel. In Colombia, a third wind turbine was installed for a rural school with around 30 children. The school now has a stable and clean source of electricity and has been connected to the internet which is enabling access to quality education materials as well as refrigeration to store food for the children.

The Airbus Foundation continued to develop its environment partnerships, focusing on climate change mitigation and monitoring, climate change adaptation and disaster prevention and protecting biodiversity. This included continuing the collaboration with Connected Conservation Foundation to support the preservation of wildlife and natural ecosystems in South Africa and Kenya through the use of satellite imagery. The Airbus Foundation also completed the first phase of its three-year project with IUCN, providing technical data, satellite images and project management to contribute to the validation of IUCN's forest restoration barometer. Project objectives are to assess tree canopy changes over a temporal range, characterisation of tree canopy changes and assessment of the sufficiency of restoration activity.

#### IV. Outlook

In addition to enhancing the methods to capture and measure impact, the Company intends to study and progress on opportunities for integrating community impact into business operations. One example is social procurement where companies can use their purchasing power to create sustainable social value through procuring from social benefit suppliers.

The Airbus Foundation is currently reviewing its global portfolio of activities for improvement and development. Near-term plans involve developing the product portfolio to be offered to partners, initiating Youth programmes in 10 additional locations, including Tunisia and Morocco, and formalising a new environmental partnership.

## 1.2.17 ESG Data Board

### **Environmental Performance**

	GRI	KPI	Unit	2022	2021	2020	2019	2018
		Total energy consumption (excl. electricity generated by CHP on site for own use)	GWh	3,717	3,762	3,815	4,624	4,679
		Energy intensity (per Total Revenues) 🗹	GWh/bEUR	62.4	71.2	75.8	64.3	-
		Energy consumption from stationary sources and electricity 🗹	GWh	2,594	2,717	2,672	2,987	3,062
		Energy consumption from stationary sources 🛙	GWh	1,190	1,351	1,274	1,391	1,403
		natural gas	GWh	1,108	1,307	1,235	1,347	1,366
		of which bio-methane	GWh	23	11	0	0	0
		heat generated from biomass	GWh	37	25	24	27	17
		other fuels	GWh	44	19	16	17	20
		Energy consumption from electricity, heat and steam 🗹	GWh	1,404	1,366	1,397	1,595	1,659
		purchased electricity (incl. renewable or low carbon sources from grid)	GWh	1,280	1,232	1,274	1,460	1,472
	EN3	of which purchased electricity with REC/GoO*	GWh	534	416	251	163	0
Energy	EN4	purchased electricity from renewable sources PPA*	GWh	0.1	0.0	0.0	0.0	0.0
		self-generated electricity from renewable sources	GWh	1.2	0.8	0.9	0.2	0.2
		percentage renewable electricity	%	41.8%	33.8%	19.8%	11.2%	0.0%
		heat and steam	GWh	123	133	123	135	187
		Energy consumption from mobile sources 🗹	GWh	1,123	1,045	1,144	1,638	1,617
		kerosene	GWh	711	681	711	1,061	1,068
		of which sustainable aviation fuel	GWh	22	4	1	0	0
		of which used in Beluga Transport	GWh	330	298	290	421	413
		of which used in flight test	GWh	381	382	421	640	654
		road & maritime fuel used in Oversize Surface Transportation	GWh	365	335	405	540	509
		Energy consumption from renewable or low-carbon sources 🗹	GWh	619	456	277	191	18
		Percentage energy from renewable or low-carbon sources	%	16.6%	12.1%	7.3%	4.1%	0.4%

2022 data verified by EY®, based on limited assurance.

01

	GRI	KPI	Unit	2022	2021	2020	2019	2018
Air emissions		Total Scope 1 + Scope 2 CO₂ emissions (location based) <b>☑</b>	ktons CO2e	857	889	935	1,139	1,163
		Total Scope 1 + Scope 2 CO <sub>2</sub> emissions "market-based" (location based net of REC)*	ktons CO <sub>2</sub> e	e 762	2 809	) 880	) 1,104	1,162
	EN15	Scope 1&2 GHG intensity (per Total Revenues) 🗹	gCO₂e/EUR	14.4	16.8	18.6	15.8	
Scope 1 & 2	EN16	Total Scope 1 GHG emissions (1)	ktons CO2e	555	570	585	744	739
	EN18	of which from flight test	ktons CO2e	98	99	108	165	169
		Total Scope 2 GHG emissions – location based 🛙	ktons CO2e	302	319	350	395	424
		Total Scope 2 GHG emissions – "market- based" (location based net of REC) 🗹	ktons CO2e	207	240	295	360	424
		Indirect GHG emissions – Category 11 – Use of Sold Products:*						
		Commercial aircraft IEA-SDS SAF uptake* 🗹	ktons CO2e	425,454	400,611	383,266	650,366	623,215
		GHG efficiency for delivered commercial aircraft (as per SBTi-validated target)*	gCO₂/pax. km	64.4	66.3	67.7	72.2	75.9
Scope 3	EN17	Commercial aircraft – ("no SAF" scenario)* <b>⊠</b>	ktons CO₂e	494,893	458,738	432,245	723,110	683,774
	EN18	GHG efficiency for delivered commercial aircraft ("no SAF" scenario)* 🛛	gCO₂/pax. km	74.9	75.9	76.4	80.3	83.0
		Other products*	ktons CO2e	10,703	9,343	NA	NA	N
		Indirect GHG emissions – Category 1 – Purchased Goods and Services* 🛙	ktons CO2e	NA	8,439	9,940	NA	NA
		Indirect GHG emissions – Category 6 – Business Travel* ☑	ktons CO2e	47	17	22	109	11:
VOC	EN20	Total VOC emissions* 🗹	tons	1,120	1,042	1,048	1,462	1,518
SOx		Total SO <sub>x</sub> emissions	tons	16	14	13	14	1:
NOx		Total NO <sub>x</sub> emissions	tons	207	226	210	234	21
Other		Internal Carbon Pricing	EUR/ton	150	150	30	30	
Information		CDP Rating (based on previous year disclosure)	Score	A-	A-	A-	В	
		Total water withdrawal (note: formerly reported as "consumption")	m <sup>3</sup>	3,672,217	3,345,261	3,681,009	4,529,665	4,186,55
		of which percentage purchased	%	79%	79%	78%	80%	79%
Water	EN8	of which percentage from surface water sources and collected rainwater	%	4%	5%	5%	4%	5%
		of which percentage from ground water sources	%	16%	16%	17%	15%	169
		of which percentage from all areas with high water stress*	%	30%	34%	34%	35%	339
	EN22	Total water discharge	m <sup>3</sup>	2,956,333	2,887,442	3,097,733	3,728,505	3,335,21
		Total waste production, excluding exceptional waste 🛛	tons	73,751	71,152	74,898	99,042	100,389
	EN23	of which percentage hazardous waste*	%	25%	26%	29%	27%	28%
Waste		Material recovery rate*	%	60%	55%	51%	54%	57%
		Energy recovery rate	%	16%	20%	21%	21%	20%
		Landfill and incineration without energy recovery rate	%	23%	25%	28%	25%	23%
EMS		Percentage of operations with ISO 14001 / EMAS certification (in % workforce)	%	88%	88%	88%	87%	
certification		Percentage of operations covered by reporting (in % workforce)	%	92%	92%	92%	92%	

☑: 2022 data verified by EY®, based on limited assurance.

Scope of reporting: Reported data covers 84 sites. Company's environmental reporting guidelines include sites worldwide with a workforce on-site higher or equal to 100 employees. Note that only 100% consolidated entities are taken into account with the exception of ATR and Tianjin operations. 2018-2021 figures were refined to rectify actuals for some entities.

2021 restatements: some 2021 figures were restated to reflect changes in reporting perimeter and to integrate information received post-closing 2021.

Methodology and assumptions:

Energy - Purchased electricity from renewable sources: Power Purchase Agreements ("PPA") - it is a contract under which a legal entity agrees to purchase renewable electricity directly from an electricity producer. For the Company this means purchase of electricity from predefined renewable production facilities and/or purchase of electricity from renewable electricity generation facilities that can be built near to a Company site and that is connected to the site via and the direct wire.

Energy - Purchased electricity from renewable sources REC/ GoO: Renewable Electricity Certificates ("REC") or Guarantees of Origin ("GoO") – is an energy certificate representing 1MWh which has the sole function of providing evidence to a final customer that a given share or quantity of energy was produced from renewable sources. For the Company, this represents the electricity bought from the grid with energy certificates evidencing that a given share or quantity of energy was produced from renewable sources.

Air Emissions - Scope 1 & 2 - SAF emissions were computed according to the formula set by the ICAO.

Air Emissions - Scope 1 & 2 - "market-based" (location based net of REC): location based with purchased guarantees of origin deduced. The Company is working towards improving data collection and market-based methodology implementation. Meanwhile, this metric is used by the Company to measure its progress towards its 2030 target, in order to be able to take into account the contribution of its electricity sourcing on its industrial decarbonisation target. However, this refining of methodology is expected to trigger restatements in the coming years, including of the 2015 baseline.

Air Emissions - Scope 3 - Use of sold products. The main contribution of the Company's value chain on climate change comes from the use of sold products, especially related to its commercial aircraft activities. In order to provide the level of transparency, the Company reports in-use emissions of the products it delivers (Scope 3 - Use of sold products). This started in 2020 with the disclosure of emissions from commercial aircraft products, and was extended to other products in 2021, namely civil helicopters initially and further complemented by military aircraft and helicopters in 2022. The Company will continue to progressively extend the scope of reporting to other families of products, for which the calculation methodologies are still under development. Nevertheless, current results and advanced estimations have shown that the vast majority (over 90%) of the Scope 3 - Use of Sold Product impact of the Company's products is due to the commercial aircraft family of products, and that this situation is unlikely to change once all the product families will have been assessed.

Additional methodology information:

- the Company's emission calculation methodology was developed by a team consisting of key personnel from the engineering and environment departments and is aligned with the guidance provided by the Greenhouse Gas Protocol. The external auditor performed a review of the calculation methodology applied by the Company and assessed the reasonableness of the supporting assumptions;
- the Company has used a number of assumptions based on internal and external information including assumptions based on publicly-available data.
  - For all products:
    - the estimation includes CO<sub>2</sub> emissions only. Emissions related to CH4 and N2O were excluded given the very low levels produced by modern aircraft engines. Emissions related to NO<sub>x</sub> were estimated and excluded given the uncertainty related to the NO<sub>x</sub> emission factors and the relatively low contribution of this emission stream,
    - -CO<sub>2</sub> emission factors for kerosene are the ICAO internationally recognised lifecycle emission factor to be used for baseline fossil jet fuels (3.846kg CO<sub>2</sub>e per kg of fuel for fossil Jet-A / Jet-A1). This factor represents a "well to wake" life cycle analysis to assess the overall GHG impacts of a fuel including each stage of its production and use.
- For commercial aircraft: assumptions include the aircraft load factor, aircraft operational usage and average in-service lifetime. Primary data collected within the Company was also used, such as aircraft performance and configuration parameters. Emissions related to commercial aircraft engine start and taxing have been included, however, emissions from the APU and ground handling equipment have been excluded. For the purpose of this calculation, the Company integrated into commercial aircraft Scope 3 the likely usage of SAF over the product lifetime, as per the IEA-SDS assumptions. Other operating conditions of the aircraft were considered to be static over the whole service life. In addition, the Company reports for reference an indicative figure based on a zero SAF usage. A330-200 deliveries destined to A330-MRTT conversion were excluded from the commercial aircraft perimeter and included in the military aircraft perimeter as part of the "other products" category. - For other products:
- -Helicopters: assumptions include activity data from Company's customer services of helicopter operations such as flight hours per year and region where the helicopter is operated. Direct emissions and indirect emissions from jet fuel production are included over the product's entire service life. Impact of SAF is not considered,
- -Military aircraft: flight hours and mission profiles vary significantly depending on conflicts and humanitarian crises. The estimation assumes the largest number of flight hours each aircraft has been designed for in its lifetime. Impact of SAF is not considered.

Air Emissions - Scope 3 GHG efficiency for delivered commercial aircraft (as per SBTi-validated target). In 2022, the Company updated the definition and methodology of its efficiency metrics in order to align with the SBTi methodology and leading to a restatement of past years. Namely, the evolution can be explained by changes in the following two assumptions: the integration in the emissions related to the upstream fuel production and the consideration of the likely usage of SAF over the product lifetime, as per the IEA-SDS assumption.

Air Emissions - Scope 3 Purchased Goods and Services. This evaluation was performed using a dedicated tool developed by the International Aerospace Environmental Group (IAEG) offering a choice between two approaches: a "spend based" approach, allocating emissions to each amount spent in specific commodities and a "mass based" approach, allocating emissions to quantities of materials purchased. For this first evaluation, the Company has used the "spend based" approach. While this method embeds a certain degree of uncertainty, considered high by the IAEG on a certain number of emissions factors used in the methodology, it provides a relevant view of the sources of GHG emissions in the Company's supply chain and enables comparison of the various Company's scopes throughout its value chain. The calculation will be refined in future years as better quality data becomes available. In 2022, the Company improved the accuracy of some spent-based assumptions leading to a restatement of 2020 figures. In addition, the use average emission factors decreased from 6% of spent in 2020 to 2.5% in 2021 thanks to refined data allocation. Adjustments can be expected in future disclosures as the Company intends to further refine its computation, especially integrating mass-based information as data becomes available.

Air Emissions – Scope 3 Indirect GHG emissions Business Travel: Worldwide air travels of Europe-based employees. **Air Emissions – VOC:** 2022 VOC emissions data is estimated. 2022 actuals will be consolidated in April 2023.

Water – Areas with high water stress: areas identified with high or extremely high water stress. Water stress level as defined per the Aqueduct Water

Risk Atlas (medium scenario for 2030).

Waste – Hazardous waste: waste displays one or more of the hazardous properties listed: "Explosive"; "Oxidising"; "Highly flammable"; "Flammable"; "Irritant"; "Harmful"; "Toxic"; "Carcinogenic"; "Corrosive"; "Infectious"; "Toxic for reproduction"; "Mutagenic"; "Sensitizing"; "Ecotoxic", "Pressurised gas".

**Waste – Material recovery:** any operation wherein products, components of products, or materials that have become waste are prepared to fulfil a purpose in place of new products, components, or materials that would otherwise have been used for that purpose. 2022 material and energy recovery rates will be refined when final waste treatment information of year-end waste – representing about 9.5% of total – will be provided by waste collector companies. Meanwhile, unavailable information was estimated using 2022 actual breakdown ratios of the 90.5% available data.

### Social Performance

#### WORKFORCE

	2022	2021	2020	2019
Total number of employees 🗹	134,267	126,495	131,349	134,931
By business segment 🗹				
Commercial aircraft activities	79,134	73,560	78,487	80,985
Airbus Helicopters	20,803	20,126	20,026	20,024
Airbus Defence and Space	34,330	32,809	32,836	33,922
% Part time employees	3.99%	4.34	4.36	4.43
By contract type				
Unlimited	131,307	122,950	128,151	130,591
Limited contract > 3 months	2,960	3,156	3,198	4,340
By geographic area 🗹				
France	48,238	45,931	48,231	49,143
Germany	44,898	42,972	45,568	45,638
Spain	12,899	11,881	11,828	12,637
UK	9,858	9,368	9,846	11,109
US	3,751	3,150	2,980	3,151
Canada	4,287	3,788	3,634	3,668
China	762	698	613	653
Other countries	9,574	8,707	8,649	8,932
% of active workforce employees located in Europe	88.6%	89.1		
By nationality in %*				
French	35.0%	35.4		
German	30.7%	31.5		
Spanish	10.7%	10.3		
British	7.4%	7.7		
From other countries	16.2%	15.1		
Total number of nationalities	147	138		
By age 🗹				
< 30 years old	13,171	11,120	12,135	13,862
30-50 years old	83,964	79,985	81,709	82,552
> 50 years old	37,132	35,390	37,505	38,517
Newcomers	13,946	5,655	5,463	11,270
Core Divisions	8,231	2,817	2,413	6,643
Subsidiaries	5,715	2,838	3,050	4,627
Leavers (incl. partial retirement)	6,428	9,394	7,796	5,842
Core Divisions	3,365	5,632	4,675	2,902
Subsidiaries	3,063	3,762	3,121	2,940
Attrition Rate				
Core Divisions	3.8%	5.9%	4.6%	2.9%
Subsidiaries	7.8%	12.2%	9.4%	8.4%
Total	5.0%	7.4%	5.8%	4.3%

☑: 2022 data verified by EY<sup>®</sup>, based on limited assurance.

#### GENDER DIVERSITY

	2022	2021	2020
% Women in total active workforce 🗹	20%	19%	18%
Per category			
Board of Directors	33%	25%	25%
Executive Committee	25%	25%	16%
Senior mgmt – Executives	16%	14%	13%
"Level IV" managers	17%	16%	14%
Newcomers	27%	22%	26%
By geographic area			
France	21.4%	21.2%	20.5%
Germany	16.2%	16.4%	15.3%
Spain	24.0%	22.7%	22.3%
UK	14.0%	12.9%	13.5%
US	22.5%	22.4%	22.4%
Other countries	22.4%	21.0%	20.9%

☑: 2022 data verified by EY®, based on limited assurance.

#### PEOPLE DEVELOPMENT

	2224	
2022	2021	2020
116,363	78,984	78,443
1645816	967,495	752,702
1.7mn	1.2mn	1million
15	11	11
14	9	8
16	11	10
19	15	14
14	10	8
11,460	>10,400	>7,000
	1645816 1.7mn 15 14 16 19 14	116,363       78,984         1645816       967,495         1.7mn       1.2mn         15       11         14       9         16       11         19       15         14       10

☑: 2022 data verified by EY®, based on limited assurance.

#### LABOUR RELATIONS

	2022	2021	2020
Number of meetings with SE-WC	7	12	8
Workforce covered by collective			
bargaining agreements	~80%	~ 80%	

Note: figures are based on the active workforce, *i.e.* the number of permanent and short-term employees, irrespective of their individual working times, and having worked in the last 30 days. The headcount is calculated according to the consolidation quota of the respective companies. The scope for HR structure reporting covers 100% of the Company's total active workforce from consolidated companies. Workforce and breakdowns metrics are figures at year-end. Other metrics cover civil year periods, except for training related metrics with reporting periods going from 1 October to 30 September.

01

#### **1. Information on the Company's Activities /** 1.2 Non-Financial Information

#### PRODUCT SAFETY

	2022	2021	2020	2019
Fatal accident rate industry-wide Gen4	0.05	0.03	0.04	0.05
% SMS officers nominated 🗹	100%	100%	100%	-
% SMS officers trained 🗹	100%	100%	92%	-

☑: 2022 data verified by EY®, based on limited assurance.

#### CYBER SECURITY

	2022	2021	2020	2019
Number of data breaches reported to data authorities	0	1	1	-
Percentage involving confidential information	-	100%	100%	-
Cyber security awareness training e-learning participation	107,808	67,475	10,328	-
Corporate & IM Cyber Security headcount	437	290	216.5	-

#### HEALTH & SAFETY

	2022	2021	2020	2019
Lost Time Injury Frequency Rate – excl. Airbus Atlantic and Airbus Aerostructures entities	1.60	3.21	3.81	5.58
Lost Time Injury Frequency Rate – incl. Airbus Atlantic and Airbus Aerostructures entities 🛛	2.23	3.29		
Lost Time Injury Frequency Rate – commercial aircraft business	2.25	4.31	5.12	-
Near-miss – commercial aircraft business	28,925	19,305	-	-
Severity rate (FISH scope)	0.046	-	-	-
Health & Safety training hours delivered 🗹	286,815	128,795	103,070	148,000
Number of employees who received Health & Safety training	90,490	28,144	37,599	20,900
Number of employees having attended "EH&S Certificate" modules 1 & 2	2,214	1,309	418	-
Core entities with ISO 45001 or similar certification	~one third	~one third	_	-
% of the company-wide workforce covered	25%	25%	-	-

For definitions, see "- 1.2.9 Health and safety".

☑: 2022 data verified by EY®, based on limited assurance.

#### HUMAN RIGHTS

	2022	2021	2020	2019
% of investigations completed or in progress – following reports of concerns linked to human rights, including forced and child labour and other labour rights.	100%	100%	100%	-
% of sites having undertaken a social assessment – % of the Company's with over 100 employees, cumulative since 2020, undergoing a social assessment including human and labour rights.	29	10	6	_
% of findings closed within 18-months ( <i>following social assessments including human and labour rights, carried out on the Company's sites</i> )	100%	100%	100%	-
Number of participants to human rights trainings (Cumulative number of participants who have completed e-learning modules on human rights and modern slavery; reporting period: 1 Oct30 Sep.)	6,955	5,789	4,943	
Number of alerts of human rights concerns (including forced labour and labour rights (received <i>via</i> OpenLine and other means) from internal sources or through the Company's supply chain)	28	4	5	

☑: 2022 data verified by EY®, based on limited assurance.

#### **BUSINESS INTEGRITY**

	2022	2021	2020	2019
Number of employees per appointed Ethics & Compliance Representatives	360	372	390	-
Number of employees per appointed Export Control Point of Contact	236	_	-	_
% of employees (non-Exec) who have completed the E&C training objective	96%	90%	80%	_
Number of E&C e-learning sessions delivered to employees	290,178	284,774	309,682	-
Number of privacy e-learning sessions delivered to employees (Reporting period: from 1 Oct. to 30 Sep.)	3,181	9,327	35,073	_
Investigative requests received during the year	847	-	-	-
of which Compliance-related investigative requests	323	-	-	-
of which HR-related investigative requests	524	-	-	-

☑: 2022 data verified by EY<sup>®</sup>, based on limited assurance.

#### SUPPLY CHAIN

	2022	2021	2020	2019
Sourcing volume (in € million)	~44,000	37,906	40,712	53,400
Number of suppliers	18,000	18,000	21,000	23,000
Split by Division (in %)				
Commercial aircraft activities	77%	77%	76%	84%
Airbus Helicopters	9%	8%	8%	6%
Airbus Defence and Space	14%	15%	15%	10%
Split by region				
European Union	69%	74%	74%	59%
North America	24%	19%	19%	27%
Asia pacific	6%	6%	6%	8%
Other regions	<1%	<1%	<1%	6%
Number of countries	90	90	88	>100
Percentage of sourcing volume covered by supplier commitment to the Supplier Code of Conduct	86%	79%	NA	-
Percentage of sourcing volume of suppliers invited to CDP who have responded	78%	68%	56%	-
Percentage of responding suppliers to the CDP scoring A or B	66%	53%	56%	-
Percentage of identified high risk suppliers, who have undergone a sustainability assessment <b>2</b>	99.5%	95%	63%	-
Percentage of assessed suppliers not meeting Company's sustainability expectations	16%	13%	12%	-
Percentage of action plans defined for suppliers not meeting Company's sustainability expectations	31%	15%	NA	-
Number of sustainability alerts	44	12	5	-
Number of suppliers registered into Digitalisation of Supplier Substance data collection tool	298	-	_	-

Note: Metrics cover civil year periods, except for training related metrics with reporting periods going from 1 October to 30 September.

COMMUNITY IMPACT

	2022	2021	2020
Number of Sustainability Ambassadors	448	207	-
% of employees onboarded to the +impact platform	4%		

### Governance

#### BOARD OF DIRECTORS

	2022	2021	2020	2019
Number of independent directors	11	11	11	11
Number of Executive Directors	1	1	1	1
Number of women	4	3	3	3
Number of men	8	9	9	9
Average age	60	60	59	59
Number of nationalities	7	7	7	7
Average tenure	4.9	4.5	3.5	4
Number of Board meetings	13	7	13	11
% average attendance	96%	98%	97%	91%
Number of Audit Committee	5	5	5	7
Number of RNGC	5	5	4	7
Number of ECC/ECSC	4	6	4	6

#### EXECUTIVE COMMITTEE

	2022	2021	2020	2019
Number of women	3	3	2	2
Number of men	9	-	-	_
Executive Committee meetings	4	4	4	4

#### SHAREHOLDING

	2022	2021	2020	2019
Free Float	74.06%	74.01%	73.97%	73.94%
GZBV (German State)	10.87%	10.90%	10.93%	10.94%
SEPI (Spanish State)	4.10%	4.11%	4.12%	4.13%
SOGEPA (French State)	10.89%	10.92%	10.95%	10.96%

#### SUSTAINABILITY-LINKED REMUNERATION

	2022	2021	2020
CEO and Executives variable remuneration – common collect	ive component, paid following the	end of financial year	
R&S KPI 1	LTIFR1	LTIFR1	LTIFR1
Weight	10%	10%	20%
R&S KPI 2	CO <sub>2</sub>	CO2	-
Weight	10%	10%	_

## 1.2.18 TCFD Correspondence Table

	See Company's report sections	See CDP Climate Change Questionnaire <sup>(1)</sup> items
Governance		
Describe the board's oversight of climate-related risks and opportunities.	– 1.2.1 the Company's approach to sustainability	C1.1a, C1.1k
Describe management's role in assessing and managing climate-related risks and opportunities	– 1.2.2 Climate change	C1.2, C1.2
Strategy		
Describe the climate-related risks and opportunities the organisation has identified over the short, medium, and long term	– Risk Factors – Environment, Human Rights,	C2.3, C2.3a, C2.4, C2.4
Describe the impact of climate-related risks and opportunities on the organisation's businesses, strategy, and financial planning.	Health & Safety Risks – 1.2.2 Climate Change – see the "Notes to the	C2.3a, C2.4a, C3.1, C3.3 C3.4
Describe the resilience of the organisation's strategy, taking into consideration different climate-related scenarios, including a 2°C or lower scenario	IFRS Consolidated Financial Statements" (Note 7: Climate impacts)	C3.2, C3.2a, C3.2b
Risk management		
Describe the organisation's processes for identifying and assessing climate-related risks.	– 4.1.3 Enterprise Risk	C2.1, C2.1a, C2.1b, C2.2 C2.2a
Describe the organisation's processes for managing climate-related risks.	Management System – 1.2.1 the Company's	C2.1, C2.2
Describe how processes for identifying, assessing, and managing climate-related risks are integrated into the organisation's overall risk management.	approach to sustainability – 1.2.2 Climate change	C2.1, C2; 1b, C2.2
Netrics & targets		
Disclosure of the metrics used by the organisation to assess climate-related risks and opportunities in line with its strategy and risk management process.		C1.3, C1.3a, C4.2, C9. <sup>-</sup>
Disclose Scope 1, Scope 2, and if appropriate, Scope 3 GHG emissions, and the related risks.	<ul> <li>– 1.2.2 Climate change</li> <li>– 1.2.17 ESG data board, section Environmental performance / Emissions</li> </ul>	C5, C5.1, C5.1a, C5.1b C5.1c, C5.2, C5.3, C6.1 C6.2, C6.3, C6.4, C6.5 C6.5a, C6.10, C7.1, C7.1a C7.2, C7.3, C7.3a, C7.5 C7.6, C7.6
Describe the targets used by the organisation to manage climate-related risks and opportunities and performance against targets.		C4.1, C4.1a, C4.1b, C4.2

(1) CDP Climate Change Questionnaire is available on Airbus website 🖄 and CDP website 🖄

## 1.2.19 EU Taxonomy

The EU Taxonomy is a classification system establishing a list of environmentally sustainable economic activities defined by the EU Taxonomy Regulation <sup>(1)</sup>. The EU Taxonomy Regulation focuses on six environmental objectives and defines overarching conditions that an economic activity must meet to be considered environmentally sustainable. The EU Taxonomy aims to direct investments towards sustainable projects and activities in order to meet the EU's climate and energy targets for 2030 and reach the objectives of the European Green Deal.

As the Company is obligated to report on non-financial information pursuant to the Non-Financial Reporting Directive, the EU Taxonomy Regulation is also applicable to the Company, and therefore we must disclose information on the extent to which our activities can be considered environmentally sustainable economic activities within the meaning of the EU Taxonomy.

Technical screening criteria for two of the six environmental objectives have been laid down in the Climate Delegated Act <sup>(2)</sup> which entered into force on 1 January 2022 and the Complementary Climate Delegated Act (3) which entered into force on 1 January 2023. Recommended criteria for the four remaining environmental objectives were published in March 2022 (Annex to the Platform on Sustainable Finance's report with recommendations on technical screening criteria for the four remaining environmental objectives of the EU Taxonomy) and complemented with additional criteria in November 2022 (Platform on Sustainable Finance's report with supplementary advice on methodology and technical screening criteria for the climate and environmental objectives of the EU Taxonomy) ("Draft Recommendations"). Aviation related activities have not been included in the Climate Delegated Act and the Complementary Climate Delegated Act, but, based on the Draft Recommendations, aviation is proposed to be included as a transition activity in the EU Taxonomy, which acknowledges its potential transition to a climate-neutral economy consistent with a pathway to limit the temperature increase to 1.5°C above pre-industrial level.

For the reporting period FY 2021, only qualitative information and information on the proportion of Taxonomy-eligible activities in relation to total activities set out in the Delegated Act had to be disclosed. For the reporting over FY 2022, the Delegated Act applies fully, meaning that the Company has to disclose its alignment to the EU Taxonomy as well. In order to be aligned with the EU Taxonomy, an eligible activity has to i) comply with the Technical Screening criteria (TSC); ii) the Do No Significant Harm (DNSH) criteria; and the company has to fulfil Minimum Safeguards.

### EU Taxonomy Assessment Over FY 2022

The Company performed an analysis of its exposure to taxonomy-eligible activities referenced in the Climate Delegated Act and the Complementary Climate Delegated Act and has conducted an assessment of compliance with the relevant TSC, the DNSH-criteria and the Minimum Safeguards. The results of this assessment have been included in the following sections (EU Taxonomy KPIs and EU Taxonomy KPIs accompanying information). The Company has performed these calculations based on consolidated information while it is still working on further improving financial data tagging to enable improved reporting in upcoming disclosures. The Company's assessment will be refined as additional official guidance on EU taxonomy implementation and interpretation becomes available. The main activities carried out by the Company are not yet covered by the EU Taxonomy delegated acts.

 Regulation (EU) 2020/852 of the European Parliament and of the council of 18 June 2020 on the establishment of a framework to facilitate sustainable investment and amending Regulation (EU) 2019/2088.

(2) Commission Delegated Regulation (EU) 2021/2139 of 4 June 2021 supplementing Regulation (EU) 2020/852 of the European Parliament and of the Council by establishing the technical screening criteria for determining the conditions under which an economic activity qualifies as contributing substantially to climate change mitigation or climate change adaptation and for determining whether that economic activity causes no significant harm to any of the other environmental objectives.

(3) Commission Delegated Regulation (EU) 2022/1214 of 9 March 2022 amending Delegated Regulation (EU) 2021/2139 as regards economic activities in certain energy sectors and Delegated Regulation (EU) 2021/2178 as regards specific public disclosures for those economic activities.

## EU TAXONOMY KPIS PROPORTION OF TURNOVER FROM PRODUCTS OR SERVICES ASSOCIATED WITH TAXONOMY-ALIGNED ECONOMIC ACTIVITIES – DISCLOSURE COVERING YEAR 2022

				Sul	ostai		con eria	tribu	ution	("		Not	crite Signi rm")		tly					
(1)	(2)	(3)	(4)	(5)	(6)	(7)	(8)	(9)	(10)	(11)	(12)	(13)	(14)	(15)	(16)	(17)	(18)	(19)	(20)	(21)
Economic			Proportion of turnover	SC5	SC6	SC7	SC8	SC9	SC10	DN11	DN12	DN13	DN14	DN15	DN16	MS17	%Aligned 18	%Aligned prev. year 19	Cat20	Cat21
activities	Code(s)	In m€	%	%	%	%	%	%	%	Y/N	Y/N	Y/N	Y/N	Y/N	Y/N	Y/N	Percent	Percent	E	Т
A. TAXONOMY-E	LIGIBLE	ACTIVITIE	ES %																	
A.1. Environmentally sustainable activities (Taxonomy- aligned)																		N/A		
Turnover of environmentally sustainable activities (Taxonomy- aligned) (A.1)		0	0%														0%	N/A		
A.2 Taxonomy- Eligible but not environmentally sustainable activities (not Taxonomy-aligne activities)	d																	N/A		
Turnover of Taxonomy- eligible but not environmentally sustainable activities (not Taxonomy-aligne activities) (A.2)	d	0	0%															N/A		
Total (A.1 + A.2)		0	0%														0%	N/A		
B. TAXONOMY-N	ION-ELIC	GIBLE AC	TIVITIES	SC	5 – C			ange		DN			chan	ge		MS	17 – Minim	num safegi	uards	
Turnover of Taxonomy-non- eligible		58,763	100%	SC	6 – C	nitiga Iimat dapta	te cha	ange		DN <sup>-</sup>	12 – C	itigati limate daptat	chan	ge		prop %A	oortion of ligned pre	v. year 19	- Taxo	
activities (B)		50.700	1000/	SC	7 – V re	Vater esour		marir	ne	DN <sup>-</sup>		ater a	nd ma es	arine		aligi		rtion of tu		-
Total (A + B)		58,763	100%	SC	8 – C			onon	ny	DN <sup>-</sup>	14 – C	ircular	econ	omy			,	lory (enabli	ng acti	vity or)
					9 – P 10 –	Biodi			าร				rsity a	nd		Cat	21 – Cateo "(tran	gory sitional ac	tivity)"	

Column 21 should be filled in for transitional activities contributing to the climate change mitigation. For activities listed under A2, columns 5 to 17 May be filled in on a voluntary basis by non-financial undertakings

## **EU TAXONOMY KPIS** PROPORTION OF **CAPEX** FROM PRODUCTS OR SERVICES ASSOCIATED WITH TAXONOMY-ALIGNED ECONOMIC ACTIVITIES – DISCLOSURE COVERING YEAR 2022

				Sul	bsta		con teria	tribu	ition	("D		Not	crite Signi rm")		ntly					
(1)	(2)	(3)	(4)	(5)	(6)	(7)	(8)	(9)	(10)	(11)	(12)	(13)	(14)	(15)	(16)	(17)	(18)	(19)	(20)	(21)
Economic		Absolute CapEx	Proportion of CapEx	SC5	SC6	SC7	SC8	SC9	SC10	DN11	DN12	DN13	DN14	DN15	DN16	MS17	%Aligned 18	%Aligned prev. year 19	Cat20	Cat21
activities	Code(s)	In m€	%	%	%	%	%	%	%	Y/N	Y/N	Y/N	Y/N	Y/N	Y/N	Y/N	Percent	Percent	Е	Т
A. TAXONOMY-ELIGI	BLE ACT	IVITIES																		
A.1. Environmentally sustainable activities (Taxonomy-aligned)																		N/A		
CapEx of environmentally sustainable activities (Taxonomy-aligned) (A.1)		0	0%														0%	N/A		
A.2 Taxonomy- Eligible but not environmentally sustainable activities (not Taxonomy- aligned activities)																		N/A		
4.24 Production of heat/cool from bioenergy	D35.30	14	0.6%																	
7.3 Installation, maintenance and repair of energy efficiency equipment	F42, F43, M71, C16, C17, C22, C23, C25, C27, C28, S95.21, S95.22, C33.12	17	0.7%																	
8.1 Data processing, hosting and related activities	J63.11	21	0.8%																	
CapEx of Taxonomy- eligible but not environmentally sustainable activities (not Taxonomy-aligned activities) (A.2)		52	2.1%															N/A		
Total (A.1 + A.2)		52	2.1%														0%	N/A		
B. TAXONOMY-NON-I	ELIGIBL	E ACTIVI	TIES	SC			e cha	nge		DN.			e chan	ige		MS	17 – Minim	um safegu	ards	
CapEx of Taxonomy- non-eligible activities (B)		2412	97.9%	SC	6 – C	nitigat Iimate dapta	e cha	nge		DN.	12 – C	iitigati Iimate dapta	e chan	ige		prop	portion of (	Taxonomy Capex ⁄. year 19 –	0	
Total (A + B)		2464	100%	SC		/ater a	and m	narine	)	DN <sup>-</sup>		later a	and m	arine			ned propo	rtion of Ca		
				SC	8 – C 9 – P 10 – I	ircula ollutic Biodiv	ir eco	/ and		DN <sup>-</sup>	14 – C 15 – P 16 – B	ircula ollutic	r ecor on ersity a			Cat	20 – Categ 21 – Categ	jory (enabl jory sitional acti	-	vity or)

For activities listed under A2, columns 5 to 17 May be filled in on a voluntary basis by non-financial undertakings.

## **EU TAXONOMY KPIS** PROPORTION OF **OPEX** FROM PRODUCTS OR SERVICES ASSOCIATED WITH TAXONOMY-ALIGNED ECONOMIC ACTIVITIES – DISCLOSURE COVERING YEAR 2022

				Sub	ostar	tial crite		ribu	tion	I	DNSF			"Doe tly Ha						
(1)	(2)	(3)	(4)	(5)	(6)	(7)	(8)	(9)	(10)	(11)	(12)	(13)	(14)	(15)	(16)	(17)	(18)	(19)	(20)	(21)
Economic	Code	Absolute OpEx	Proportion of OpEx														%Aligned 18	19		
activities	(s)	In m€	%	%	%	%	%	%	%	Y/N	Y/N	Y/N	Y/N	Y/N	Y/N	Y/N	Percent	Percent	E	Т
A. TAXONOMY- ELIGIBLE ACTIVITIES																				
A.1. Environmentally sustainable activities (Taxonomy- aligned)																		N/A		
OpEx of environmentally sustainable activities (Taxonomy- aligned) (A.1)		0	0%														0%	N/A		
A.2 Taxonomy- Eligible but not environmentally sustainable activities (not Taxonomy-aligned activities)																		N/A		
OpEx of Taxonomy- eligible but not environmentally sustainable activities (not Taxonomy-aligned activities) (A.2)		0	0%															N/A		
Total (A.1 + A.2)		0	0%														0%	N/A		
B. TAXONOMY-NO	ON-ELI	GIBLE AC	TIVITIES	SC	5 – Cl			nge		DN	11 – C			ge		MS	17 – Minim	ium safegi	uards	
OpEx of Taxonomy-non- eligible activities (B)		3,079	100%		5 – Cl	lapta	e cha ition	0	е		12 – C	dapta	e chan tion			prop %Al	ligned18 – portion of ligned pre ned propo	Opex v. year 19	- Taxo	
Total (A + B)		3,079	100%			sour						esouro				1 .	vious year			4 X
					3 – Ci 9 – Po			nom	y		14 – C 15 – P			iomy			20 – Categ 21 – Categ		ng activ	nty or)
					10 – E	Biodiv			b		16 – B		ersity a	and		Ual		sitional ac	tivity)"	

(1) Activity 1 is Taxonomy-eligible in its entirety. However, only a proportion of it is Taxonomy-aligned. Therefore, Activity 1 May be reported under both A1 and A2. However, only the proportion reported under A1 May be counted as Taxonomy-aligned in the OpEx KPI of the non-financial undertaking. For activities listed under A2, columns 5 to 17 May be filled in on a voluntary basis by non-financial undertakings.

# EU Taxonomy KPIs Accompanying Information

#### 1. Accounting Policy

The Company's EU Taxonomy disclosure covers the following scope: EU Taxonomy-compliant share of turnover, capital expenditure ("CapEx") aligned with the EU Taxonomy and operational expenditure ("OpEx") aligned with the EU Taxonomy of the Company consolidated that, for the purpose of EU Taxonomy disclosure, are split per economic activity according to the Climate Delegated Act and the Complementary Climate Delegated Act of the EU Taxonomy. Please refer to the "Notes to the IFRS Consolidated Financial Statements – Note 4: Significant Accounting Policies".

In the context of EU Taxonomy disclosure, the Company assessed any economic activity that in aggregate exceeds 1% of the total turnover, CapEx or OpEx. The materiality threshold has been set at 1%, as the Company expects economic activities that in aggregate do not exceed 1% of the total turnover, CapEx or OpEx to have no material influence on the reporting. However, should there be availability of data, the Company may choose to disclose such activities.

Turnover, CapEx and OpEx were determined and allocated to the numerator by performing a mapping between the description of activities in the EU Taxonomy and the Company's portfolio of sources of revenues, investments and expenses.

As the EU Taxonomy KPIs are published for the first time in the reporting over FY 2022, prior-year figures are not provided. No material changes to the CapEx plan have occurred in FY 2022. The capital expenditures disclosed under the CapEx KPI are not part of a CapEx Plan meeting the conditions specified under the EU taxonomy regulation.

#### 2. Assessment of Compliance with EU Taxonomy Regulation

## Information on Assessment of Compliance with the EU Taxonomy Regulation

The assessment of compliance with the EU Taxonomy Regulation has been carried out in four steps:

- Determination of EU Taxonomy eligibility: screening of the Company's turnover, CapEx and OpEx versus the activities described in the currently adopted Climate Delegated Act and Complementary Climate Delegated Act and allocation on the basis of the activity description, resulting in a list of eligible activities.
- Determination of EU Taxonomy alignment with technical screening criteria: for the eligible activities which exceed the materiality threshold of 1%, applicable substantial contribution and do no significant harm criteria have been identified and analysed, gathering the available and relevant information and evidence.
- Determination of EU Taxonomy alignment with the minimum safeguards: following the guidance provided by the Platform on Sustainable Finance in its "Final Report on Minimum Safeguards" published in October 2022<sup>(1)</sup>, and more specifically by analysing the non-compliance criteria proposed in the aforementioned report concerning human rights, taxation, fair competition and corruption & bribery areas at Company level.

This exercise has been conducted by a dedicated team involving experts from different functions and Divisions through a number of interviews and working sessions during the year.

In 2022, Taxonomy eligible activities related to "4.24 Production of heat/cool from bioenergy" and "7.3 Installation, maintenance and repair of energy efficiency equipment", were related to projects aiming to improve energy efficiency and reduce CO<sub>2</sub> emissions that could make a substantial contribution to the *climate change mitigation* objective while eligible activities related to "8.1 Data processing, hosting and related activities" also met activity description. They have been allocated to one taxonomy activity and one environmental objective, avoiding the risk of double counting.

In 2022, the results of the self-assessment of Minimum Safeguards criteria was positive taking into account the noncompliance criteria recommended in the Final Report on Minimum Safeguards.

#### **Contribution to Multiple Objectives**

Due to the nature of the projects linked to Taxonomy eligible activities in 2022, substantial contribution has been assessed against the *climate change mitigation* objective only and its relevant criteria.

#### **Disaggregation of KPIs**

In 2022, the preparation and disclosure of figures as per Taxonomy requirements did not require any disaggregation.

#### 3. Contextual Information

#### **Contextual Information About Turnover KPI**

Turnover KPI has been assessed as not material and therefore reported as 0%.

#### **Contextual Information About CapEx KPI**

All CapEx identified as eligible were added to property, plant and equipment during the year 2022. In 2022, Taxonomy eligible activities were related to projects aiming to improve energy efficiency and reduce  $CO_2$  emissions that could make a substantial contribution to the climate change mitigation objective, while data processing related CapEx (e.g. data centres) met activity description.

In light of the complexity and granularity of the applicable criteria, the investments could not be assessed as aligned by the Company in 2022. The Company took a cautious approach to assessing Appendix C criteria and compliance could not be confirmed in 2022.

In addition, some of the CapEx contributing to the Company's decarbonisation plan as presented in section "– 1.2.2 Climate Change" could not be assessed as eligible.

The capital expenditures disclosed under the CapEx KPI are not part of a CapEx Plan meeting the conditions specified under the EU taxonomy Regulation.

(1) Platform on Sustainable Finance - Final report on Minimum Safeguards, October 2022.

#### **Contextual Information About the OpEx KPI**

The Company's OpEx definition differs from the EU Taxonomy OpEx definition. For the purpose of the EU Taxonomy disclosure, only research and development costs are considered.

#### **Future Developments**

In the coming years, the Company will continue to report under the EU Taxonomy with regard to its Taxonomy-eligible economic activities as well as its Taxonomy-aligned economic activities. This entails a further and continuous review of our economic activities. Future guidance on the EU Taxonomy could result in updated definitions and other decision-making in meeting reporting obligations that may come into force. The Company expects that its reporting will evolve over time as more insights will be gained on how best to comply with the EU Taxonomy. If the delegated act related to the manufacturing of aircraft is adopted under the EU Taxonomy Regulation, the turnover generated by sales of commercial aircraft may then become eligible.

Estimated eligibility and alignment if aviation-related technical screening criteria were to be adopted as per draft recommendation: Pursuant to the Draft Recommendations, aviation-related activities are included in the EU Taxonomy by means of delegated act(s) to be adopted in 2023. The Company's commercial aircraft activity corresponding to NACE code 30.3 is described under section 7.2 Manufacturing of aircraft of the Draft Recommendations<sup>(1)</sup>. According to the Draft Recommendations, a majority of the Company's 2022 turnover would be eligible, mainly including the turnover generated by sales of commercial aircraft. Based on the same information, the Company estimates that a significant portion of this eligible turnover could be Taxonomy-aligned, subject to Do-No-Significant-Harm criteria and minimum safeguards criteria assessment. As per the technical screening criteria of section 7.2 of the Draft Recommendations. the alignment would correspond to the proportion of new aircraft sold that will replace less efficient older generation aircraft, and therefore contributing to reducing the overall carbon footprint of aviation - as described in section "- 1.2.2 Climate change" / IV. Transition plan / 2. Product stewardship. Activities from the Company's two Divisions may be covered to some extent in future developments of the EU Taxonomy, while current level of information available does not enable the Company to provide an estimate. Accordingly, "best-in-class" aircraft programme related CapEx, and R&D (Operating Expenses) should be respectively eligible and aligned at least in proportions similar to turnover ones

(1) Platform on Sustainable Finance: Technical Working Group / Part B - Annex: Full list of Technical Screening Criteria March 2022.

## 1.2.20 GRI Index

This table, whose aspects are material for the Company and its stakeholders, follows the GRI Standards Guidelines, in accordance with the "core" option. When links target a Non-Financial Statement section, additional resource links can be found in the table displayed in the sub-section I. Introduction.

GRI	Disclosure	Related content
GRI 2: Gen	eral Disclosures	
GRI 3: Mate	erial Topics	
The Organ	isation and its reporting practices	
2-1	Orgaisational details	
	Name of the organisation	Airbus SE
	Location of headquarters	Leiden, the Netherlands
	Location of operations	Airbus global presence 🛛, Airbus Helicopters global presence 🖄
	Ownership and legal form	See – 3.1.2 Legal Form
2-2	Entities included in the consolidated financial statements	See Consolidation Scope 2022
2-3	Reporting period, frequency and contact point	
	Reporting period	From 1 <sup>st</sup> of January to 31 of December
	Reporting cycle	Annual
	Contact point for questions regarding the report	See sustainability on airbus.com
2-4	Restatements of information	See data per sustainability topics in the respective sub sections of 1.2 Non-Financial Information, – 1.2.17 ESG Data Board
		Please refer to the IFRS Consolidated Financial Statements, notes 24, 37.7
2-5	External assurance	Find the full independent Assurance Report from Ernst&Young $ arrow$
Activities a	and workers	
2-6	Activities, value chain and other business relationships	
	Activities, brands, products, and services	Get to know Airbus
	Activities, brands, products, and services	See – 1.1 Presentation of the Company
	Markets served	See what-we-do on airbus.com 🖢
	Markets served	See – 1.1 Presentation of the Company
		See – 1.2.13 People, – 1.2.17 ESG Data Board (Social Performance)
	Scale of the organisation	- 2.1 Operating and Financial Review
		Commercial orders & deliveries ), Helicopters orders & deliveries )
	Supply chain	See – 1.2.15 Responsible supply chain, 1.2.17 ESG Data Board (Social Performance)
	Significant changes to the organisation and its supply chain	See – 1.1.2 Airbus (Commercial Aircraft) sections "Airbus Atlantic" and "Premium AEROTEC", – 1.2.12 Social dialogue, – 1.2.15 Responsible supply chain, – 2.1.5 Changes in Total Equity
2-7	Employees	See – 1.2.13 People, – 1.2.10 Human rights, – 1.2.17 ESG Data Board (Social Performance)
2-8	Workers who are not employees	See – 1.2.13 People, – 1.2.10 Human rights, – 1.2.15 Responsible supply chain, – 1.2.17 ESG Data Board (Social Performance)

01	

	Disclosure	Related content	
Governance			
		See – 4 Corporate Governance	
2-9	Governance structure and composition	Airbus' Corporate Governance on airbus.com	
Strategy, po	licies and practices		
2-22	Statement on sustainable development strategy	See Airbus engagement for sustainability on airbus.com , see CEO statement on airbus.com , see CEO's commitme to sustainability in the UNGC engagement letter 2022	
2-23	Policy commitments	See – 1.2.10 Human rights, – 1.2.14 Business integrity, – 1.2 Responsible supply chain, – 1.2.16 Community impact	
2-28	Membership associations	ATAG실, IAEG실, The Conference Board실, GIFAS실, World Economic Forum실, Advanced Robotics for Manufacturing실, Initiative Chefsache실, BDLI실	
Stakeholder	Engagement		
2-29	Approach to stakeholder engagement	See – 1.2.1 The Company's approach to sustainability,	
2-30	Collective bargaining agreements	<ul> <li>– 1.2.12 Social dialogue, – 1.2.17 ESG Data board (Social performance)</li> </ul>	
Disclosure o	on material topics		
3-1	Process to determine material topics		
3-2	List of material topics	See – 1.2.1 The Company's approach to sustainability	
3-3	Management of material topics		
	Precautionary principle or approach	See Enterprise Risk Management on airbus.com See – 4.1.3 Enterprise Risk Management System, – 1.2.1.VII Airbus' way forward: Vigilance Plan, – 1.2.1.VII Vigilance Plan (Devoir de Vigilance)	
Lead the jo	ourney towards clean aerospace		
Climate cha			
•	nge		
3-3	nge Management of material topics	See – 1.2.1 The Company's Approach to Sustainability, – 1.2.2 Climate Change	
3-3			
3-3 302-1	Management of material topics	<ul> <li>– 1.2.2 Climate Change</li> <li>See – 1.2.2 Climate Change, – 1.2.17 ESG Data Board</li> </ul>	
3-3 302-1 302-4	Management of material topics Energy consumption within the Organisation	– 1.2.2 Climate Change	
3-3 302-1 302-4	Management of material topics Energy consumption within the Organisation Reduction of energy consumption Reduction in energy requirements of products and	- 1.2.2 Climate Change See - 1.2.2 Climate Change, - 1.2.17 ESG Data Board	
3-3 302-1 302-4 302-5 305-1	Management of material topics Energy consumption within the Organisation Reduction of energy consumption Reduction in energy requirements of products and services	- 1.2.2 Climate Change See - 1.2.2 Climate Change, - 1.2.17 ESG Data Board	
3-3 302-1 302-4 302-5 305-1 305-2	Management of material topics         Energy consumption within the Organisation         Reduction of energy consumption         Reduction in energy requirements of products and services         Direct (Scope 1) GHG emissions         Energy indirect (Scope 2) GHG emissions	<ul> <li>- 1.2.2 Climate Change</li> <li>See - 1.2.2 Climate Change, - 1.2.17 ESG Data Board</li> <li>(Environmental performance)</li> <li>See - 1.2.2 Climate Change, - 1.2.17 ESG Data Board</li> </ul>	
3-3 302-1 302-4 302-5 305-1 305-2 305-3	Management of material topics         Energy consumption within the Organisation         Reduction of energy consumption         Reduction in energy requirements of products and services         Direct (Scope 1) GHG emissions	<ul> <li>– 1.2.2 Climate Change</li> <li>See – 1.2.2 Climate Change, – 1.2.17 ESG Data Board</li> <li>(Environmental performance)</li> </ul>	
3-3 302-1 302-4 302-5 305-1 305-2 305-3 305-4	Management of material topics         Energy consumption within the Organisation         Reduction of energy consumption         Reduction in energy requirements of products and services         Direct (Scope 1) GHG emissions         Energy indirect (Scope 2) GHG emissions         Other indirect (Scope 3) GHG emissions	<ul> <li>- 1.2.2 Climate Change</li> <li>See - 1.2.2 Climate Change, - 1.2.17 ESG Data Board</li> <li>(Environmental performance)</li> <li>See - 1.2.2 Climate Change, - 1.2.17 ESG Data Board</li> </ul>	
3-3 302-1 302-4 302-5 305-1 305-2 305-3 305-4 305-5	Management of material topics         Energy consumption within the Organisation         Reduction of energy consumption         Reduction in energy requirements of products and services         Direct (Scope 1) GHG emissions         Energy indirect (Scope 2) GHG emissions         Other indirect (Scope 3) GHG emissions         GHG emissions intensity	<ul> <li>- 1.2.2 Climate Change</li> <li>See - 1.2.2 Climate Change, - 1.2.17 ESG Data Board</li> <li>(Environmental performance)</li> <li>See - 1.2.2 Climate Change, - 1.2.17 ESG Data Board</li> </ul>	
3-3 302-1 302-4 302-5 305-1 305-2 305-3 305-3 305-4 305-5 <b>Pollution</b>	Management of material topics         Energy consumption within the Organisation         Reduction of energy consumption         Reduction in energy requirements of products and services         Direct (Scope 1) GHG emissions         Energy indirect (Scope 2) GHG emissions         Other indirect (Scope 3) GHG emissions         GHG emissions intensity	<ul> <li>- 1.2.2 Climate Change</li> <li>See – 1.2.2 Climate Change, – 1.2.17 ESG Data Board (Environmental performance)</li> <li>See – 1.2.2 Climate Change, – 1.2.17 ESG Data Board (Environmental performance)</li> <li>See – 1.2.1 The Company's Approach to Sustainability,</li> </ul>	
3-3 302-1 302-4 302-5	Management of material topics         Energy consumption within the Organisation         Reduction of energy consumption         Reduction in energy requirements of products and services         Direct (Scope 1) GHG emissions         Energy indirect (Scope 2) GHG emissions         Other indirect (Scope 3) GHG emissions         GHG emissions intensity         Reduction of GHG emissions	<ul> <li>- 1.2.2 Climate Change</li> <li>See - 1.2.2 Climate Change, - 1.2.17 ESG Data Board (Environmental performance)</li> <li>See - 1.2.2 Climate Change, - 1.2.17 ESG Data Board (Environmental performance)</li> </ul>	
3-3 302-1 302-4 302-5 305-1 305-2 305-3 305-3 305-4 305-5 <b>Pollution</b> 3-3 305-7	Management of material topics         Energy consumption within the Organisation         Reduction of energy consumption         Reduction in energy requirements of products and services         Direct (Scope 1) GHG emissions         Energy indirect (Scope 2) GHG emissions         Other indirect (Scope 3) GHG emissions         GHG emissions intensity         Reduction of GHG emissions         Management of material topics         Nitrogen oxides (NOx), sulphur oxides (SOx), and	<ul> <li>- 1.2.2 Climate Change</li> <li>See – 1.2.2 Climate Change, – 1.2.17 ESG Data Board</li> <li>(Environmental performance)</li> <li>See – 1.2.2 Climate Change, – 1.2.17 ESG Data Board (Environmental performance)</li> <li>See – 1.2.1 The Company's Approach to Sustainability, – 1.2.3 Pollution</li> <li>See – 1.2.3 Pollution, – 1.2.17 ESG Data Board (Environmental</li> </ul>	

306-1

306-2

GRI	Disclosure	Related content	
Water			
3-3	Management of material topics	See – 1.2.1 The Company's Approach to Sustainability, – 1.2.5 Water	
303-3	Water withdrawal	See – 1.2.5 Water, – 1.2.17 ESG Data Board (Environmental	
303-4	Water discharge	performance)	
Biodiversity	/		
3-3	Management of material topics	See – 1.2.1 The Company's Approach to Sustainability, – 1.2.6 Biodiversity	
304-2	Significant impacts of activities, products and services on biodiversity	See – 1.2.6 Biodiversity	
Build our b	ousiness on the foundation of safety and quality		
Aviation an	d Product Safety		
3-3	Management of material topics	See – 1.2.1 The Company's approach to sustainability, – 1.2.7 Aviation and product safety -1.2.8 Cyber security	
416-1	Assessment of the health and safety impacts of product and service categories	See – 1.2.1 The Company's approach to sustainability, – 1.2.7 Aviation and product safety	
Health & Sa	fety		
3-3	Management of material topics	See – 1.2.1 The Company's approach to sustainability, – 1.2.7 Aviation and product safety, – 1.2.9 Health and safety – 1.2.15 Responsible supply chain, – 1.2.1.VII Vigilance plan	
403-1	Occupational H&S management system		
403-2	Hazard identification, risk assessment, and incident investigation	_	
403-3	Occupational health services		
403-4	Worker participation, consultation, and communication on occupational H&S	<ul> <li>See – 1.2.9 Health and safety, – 1.2.15 Responsible supply chain, – 1.2.17 ESG Data Board (Social performance),</li> <li>– 1.2.1.VII Vigilance plan</li> </ul>	
403-5	Worker training on occupational H&S	_	
403-7	Prevention and mitigation of occupational H&S impacts directly linked by business relationships	_	
403-9	Work-related injuries		
Respect h	uman rights and foster inclusion		
Inclusion a	nd diversity		
3-3	Management of material topics	See – 1.2.1 The Company's approach to sustainability, – 1.2.11 Inclusion and diversity, – 1.2.15 Responsible supply chain, – 1.2.1.VII Vigilance Plan	
	Diversity of governance bodies and employees	See – 1.2.11 Inclusion and diversity, – 1.2.15 Responsible supply chain, – 1.2.17 ESG Data Board (Social performance	
405-1		See – 4.1.1.1 Board of Directors, 4.1.1.3 The Executive Committee	
		Board of Directors composition <b>≥</b> and Executive Committee composition on Airbus.com <b>≥</b>	
Workforce,	human rights and social dialogue		
3-3	Management of material topics	See – 1.2.1 The Company's approach to sustainability, – 1.2.10 Human rights – 1.2.11 Inclusion and diversity, – 1.2.12 Social Dialogue, – 1.2.13 People, – 1.2.15 Responsible supply chain, – 1.2.1.VII Vigilance Plan	
401-1	New employee hires and employee turnover	See – 1.2.13 People, – 1.2.17 ESG Data Board (Social performance)	
401-2	Benefits provided to full-time employees	See – 1.2.13 People	

GRI	Disclosure	Related content	
404-1	Average hours of training per year per employee		
404-2	Programmes for upgrading employee skills and transition assistance programmes	See – 1.2.13 People, – 1.2.17 ESG Data Board (Social performance)	
404-3	Percentage of employees receiving regular performance and career development reviews		
201-3	Defined benefit plan obligations and other retirement plans	See – Risk Factors 1. Financial Market Risks (Pension Commitments), – 2.1.6.1 Cash Flows (Contribution to Plan Assets of Pension Schemes) – 4.2.1.3 Implementation of th Remuneration Policy in 2021: CEO (h. Retirement)	
407-1	Freedom of association and collective bargain	See – 1.2.10 Human rights, – 1.2.12 Social dialogue, – 1.2.15 Responsible supply chain, – 1.2.17 ESG Data Boar (Social performance)	
Exemplify	business integrity		
Business ir	ntegrity		
3-3	Management of material topics	See – 1.2.1 The Company's approach to sustainability, – 1.2.14 Business integrity, – 1.2.1./II Vigilance Plan	
205-1	Operations assessed for risks related to corruption	See – 1.2.14 Business Integrity, – 1.2.17 ESG Data Board (Social performance), – 1.2.1.VII Vigilance Plan	
205-2	Communication and training about anti-corruption policies and procedures	See – 1.2.14 Business integrity, – 1.2.17 ESG Data Board (Social performance), – 1.2.1.VII Vigilance Plan	
205-3	Confirmed incidents of corruption and actions taken	See – 1.2.14 Business integrity, – 1.2.17 ESG Data Board (Social performance), – 1.1.7 Legal and Arbitration Proceedings	
Responsib	le supply chains		
3-3	Management of material topics	See – 1.2.1 The Company's approach to sustainability, – 1.2.15 Responsible supply chain, – 1.2.1.VII Vigilance Plan	
308-1	New suppliers screened using environmental criteria	<ul> <li>See – 1.2.15 Responsible supply chain, – 1.2.17 ESG Data Board (Social performance), – 1.2.1.VII Vigilance Plan</li> </ul>	
308-2	Negative environmental impacts in the supply chain		

Communi	ty impact		
204-1	Proportion of spending on local suppliers	See – 1.2.15 Responsible supply chain, – 1.2.17 ESG Data Board (Social performance), – 1.2.1.VII Vigilance Plan	
409-1	Operations and suppliers at significant risk for incidents of forced or compulsory labor		
408-1	Operations and suppliers at significant risk for incidents of child labor	<ul> <li>See – 1.2.10 Human rights – 1.2.15 Responsible supply ch</li> <li>– 1.2.17 ESG Data Board (Social performance),</li> <li>– 1.2.1.VII Vigilance Plan</li> </ul>	
414-2	Negative social impacts in the supply chain and actions taken		
308-2	and actions taken	Board (Social performance), - 1.2.1.VII Vigilance Plan	

3-3	Management of material topics	See – 1.2.1 The Company's approach to sustainability, – 1.2.16 Community impact
203-1 203-2	Infrastructure investments and services supported Significant indirect economic impacts	See – 1.2.1 The Company's approach to sustainability, – 1.2.16 Community impact
201-1	Direct economic value generated and distributed	See 1.2.1 The Company's approach to sustainability, – 1.2.15 Responsible supply chain, – 1.2.17 ESG Data Board (Social performance)

## 1.2.21 SASB Correspondence Table

Sustainability Disclosure Topics & Accounting Metrics		
Energy Management - Total energy consumed, percentage grid electricity, percentage renewable	RT-AE-130a.1	See 1.2.2 "Lead the journey towards clean aerospace" See 1.2.17 ESG Data Board, section Environmental Performance / Energy
<ul> <li>Hazardous Waste Mgmt</li> <li>Amount of hazardous waste generated, percentage of hazardous waste recycled</li> <li>Number and aggregate quantity of reportable spills, quantity recovered from reportable spills</li> </ul>	RT-AE-150a.1 RT-AE-150a.2	See 1.2.2 "Lead the journey towards clean aerospace" See 1.2.17 ESG Data Board, section Environmental Performance / Waste
<ul> <li>Data Security</li> <li>Number of data breaches, percentage involving confidential information</li> <li>Description of approach to identifying and addressing data security risks in Company operations and products</li> </ul>	RT-AE-230a.1 RT-AE-230a.2	See 1.2.8 "Cyber security" See 1.2.17 "ESG Data Board, section Social Performance / Cybersecurity"
<ul> <li>Product Safety</li> <li>Number of recalls issued, total units recalled</li> <li>Number of counterfeit parts detected, percentage avoided</li> <li>Number of Airworthiness Directives received, total units affected</li> <li>Total amount of monetary losses as a result of legal proceedings associated with product safety</li> </ul>	RT-AE-250a.1 RT-AE-250a.2 RT-AE-250a.3 RT-AE-250a.4	See 1.2.7 "Aviation and product safety"
<ul> <li>Fuel Economy &amp; Emissions in Use-Phase</li> <li>Revenue from alternative energy-related products</li> <li>Description of approach and discussion of strategy to address fuel economy and strategy to address fuel economy and greenhouse gas (GHG) emissions of products</li> </ul>	RT-AE-410a.1 RT-AE-410a.2	See EU Taxonomy estimates disclosure in 1.2.19 EU Taxonomy See 1.2.2 "Lead the journey towards clean aerospace"
<ul> <li>Materials Sourcing</li> <li>Description of the management of risks associated with the use of critical materials</li> </ul>	RT-AE-440a.1	See 1.2.15 "Responsible supply chain"
<ul> <li>Business Ethics</li> <li>Total amount of monetary losses as a result of legal proceedings associated with incidents of corruption, bribery, and/or illicit international trade</li> <li>Revenue from countries ranked in the "E" or "F" Band of Transparency International's Government Defence Anti-Corruption Index</li> <li>Discussion of processes to manage business ethics risks throughout the value chain</li> </ul>	RT-AE-510a.1 RT-AE-510a.2 RT-AE-510a.3	See 1.2.14 "Business integrity"
<ul> <li>Activity metrics</li> <li>Production by reportable segment: Production should be disclosed as the number of units produced by product category, where relevant product categories include ground vehicles, aircraft, marine vehicles, vehicle and aircraft components, and space and weapons systems.</li> <li>Number of employees</li> </ul>	RT-AE-000.A RT-AE-000.B	See 2.1.4 "Results of Operations" (2.1.4.1 Revenues) See 1.2.17 ESG Data Board

# 1.3 Other Corporate Activities

## Digital and Information Management at Airbus: Overview

Digital and Information Management has been a core discipline for Airbus over a number of years. 2022 saw the continuation of the previously initiated digital transformation, together with new developments and further rationalisations.

Digital continued to answer company challenges and to enable Airbus to be a sustainable aerospace and defence leader. This included:

- A more efficient and simplified digital ecosystem to increase capacity to invest for the future. This was possible with the single aisle family production ramp up assistance via the PLM upgrades, data quality improvements, reworking of the resources planning for Operations and technical debt eradication.
- New digital design, manufacturing and services deployments. These are now running for Eurodrone and the A350 Freighter, establishing a solid groundwork for future programmes to

enable the kick start of aerospace industry decarbonation transformation

- An initiation of seamless digital user experience to better engage with our employees and customers with innovation and acceleration over the digital journey.
- People career development paths creation, including the opening of the Airbus Digital School and its first cybersecurity diploma class to make our Company attractive worldwide for digital talents acquisition.

2022 showed once again the uncertainty and complexity of the world we operate in. In response to this, Digital aims to make Airbus both robust and flexible. This was implemented with high industrial grade cybersecurity capabilities and technology shifts like modern devices management. This resilience also went beyond compliance to include export control and more generally quality requirements.

## **Digitally Enabled End-to-End Processes**

### Digital Design, Manufacturing and Services ("DDMS")

DDMS is a group-wide transformation programme aimed at creating a digital environment where our future generation aerospace products and their industrial and support / services systems will be virtually designed and qualified in a connected way for greater speed, efficiency and quality.

It is enabled by the definition of collaborative development processes, digital continuity and digital twins across the entire programme lifecycle. It also relies on the use of model-based system engineering and the application of a flexible and modular architecture approach to the co-development of our products, industrial and support / services systems.

The mandate is to be launch-ready for the next aircraft programme, while securing early benefits by progressively deploying the developed processes and capabilities on early adopter programmes in all the Divisions.

The major achievements in 2022 were:

#### - People: transformation & competences

One more step was taken into the overall DDMS transformation with a steep ramp-up of change management and upskilling plans implementation. A special focus was put on Single Aisle and Eurodrone with the deployment of the Lean product life cycle management capabilities, Systems Engineering / Model Based Systems Engineering (MBSE). More than 20,000 people have started their upskilling journey either through digital or classroom training sessions.

- New co-development processes, digital continuity and digital twin technologies progressive deployment on key programmes across the Divisions and the aerostructure assembly companies:

Single Aisle: Major achievements include increased availability of 3D-configured Digital Mock Up (DMU), a sharp reduction in the lead-time of the heads of version design and improved guality thanks to the implementation of a digital continuity on the associated processes from offer to services. The new information system upgrade for the single aisle programme (so called Lean PLM) has been deployed as planned. The savings provided by the DDMS capabilities materialised. Lastly, key contributions have been made to secure the solution development of the A321 XLR programme.

A350 Freighter: Key contributions have been made with the deployment of new ways of working and digital solutions for airframe sizing, system design, virtual testing, and industrial assembly design and simulation. Further digital solutions ensuring full digital continuity between design and shop floor execution are being deployed for the new main deck cargo door and the fuselage assembly at the major component and final assembly line level.

Eurodrone and FCAS: The common working environment with integrated digital solutions was deployed from the beginning for the Eurodrone development. More than 2,000 users have been upskilled and onboarded in this digital way of working.

The FCAS Phase 1B development will rely on the same platform enhanced with additional capabilities under development.

Airbus / Annual Report - Universal Registration Document 2022

H175, H225 and LH (Light Helicopter) programmes: The deployment of new digital continuity solutions between the design and the shop floor execution for the new gear box assembly facility have resulted in higher quality and speed of execution.

The developed and validated model based system engineering capabilities have been deployed on Tiger Mk3, H160 & NH90 (50 system engineers trained).

In addition, the development of capabilities for end-to-end maintenance engineering has been initiated.

#### - New Digital Development Tools:

We improved and continued the implementation of system of systems (SOS) trade capabilities to support business model convergence and multi scenarios for business context. The MBSE based on mission operation function logical (MOFL) modelling methodology was implemented, enabling for example a clearer definition of dihydrogen (H2) storage system development.

Ecodesign capabilities enabled by digital have been developed and LCA models have been created to support assessment of our future products.

We also made good progress on the validation and implementation of processes, methods and tools supporting the new co-development logic for the early programme development phase, reducing risks for late changes and development costs. Our existing disconnected product functional and physical architecture design tools started being connected through our developed model based system engineering framework. New industrial system static and dynamic modelling capabilities were developed and started showing improvements in our ability to predict our future industrial system and supply chain ramp up readiness.

#### - Digital continuity with a network of platforms:

In 2022, we have started to define and experiment the new concepts of "network of platforms". The network of platforms is set to enable our end-to-end value chain digital continuity and performance, e.g. ensuring data flows across our processes and platforms internally and with our partners in the supply chain whilst ensuring better data quality, consistency and ease of access. The concepts of data products and data service layer have been successfully piloted on different end-to-end business process flows with a deployment at scale starting in 2023.

### **Airline Sciences**

The aim of the Airline Sciences team is to provide an operational digital representation of an airline in all its complexities and business models. Having a bottom-up approach enables the Company to test out different aircraft technologies and concepts, validate product strategy, assist in sales campaigns, develop new services and, more importantly, understand the customers' perspective across all layers of the Company.

Airbus has set sustainability at the heart of the Company's purpose and is willing to lead the decarbonisation of the aviation industry. Accurate monitoring of aircraft operational data is a core element of its decarbonisation strategy. As such, the Airline Digital Twin capability is being used heavily in order to assess  $CO_2$  effects, including comprehensive emissions calculations as well as operational sensitivities. We have delivered the first  $CO_2$  airline monitoring tool, AirScout, based on the Skywise platform. Using actual flight trajectories of the entire Airbus

fleet, and assessing extremely granular effects, we are able to have accurate aggregate numbers on aircraft trajectory, city pairs, Airline network, aircraft to aircraft, and airline to airline views. Our intent is to include other effects in the near future, such as non-CO<sub>2</sub> and climate impact effects, and beyond this to develop a scenario of "what-if" capability to support Airbus's achievement of its science-based climate targets. Airscout has been recognised in 2022 by a Digital Engineering award for "Top Sustainability Initiative" in a cross-industry jury panel.

Finally, in the context of aircraft sales campaigns, the Airline Digital Twin was used in supporting ultra-long-haul A350 studies for various potential customers. A comprehensive market assessment was carried out, including building an optimal airline fleet and product strategy to maximise airline profitability.

### Artificial Intelligence ("AI")

After successfully applying specific AI solutions across the business domains, the Company is now accelerating and maturing its industrial setup to deliver AI at scale. This includes a focus on delivering an AI services catalogue making available reusable and accessible core AI technology capabilities and patterns. These capabilities include:

- computer vision to enable visual quality inspection and improve the safety and quality of our manufacturing environment;
- pattern recognition and time series analysis to detect anomalies and avoid failure in our industrial machines and aircraft;
- natural language understanding and processing to classify data (e.g. export control) and secure our compliance;
- optimisation to improve scheduling and planning activities; and
- hybrid modelling through machine learning to build surrogate models of physical systems, accelerating design activities and increasing potential design space.

One of the AI projects called "Prometheus A380", aiming at optimising spare parts management for the A380, was recognised in 2022 by a Digital Engineering award for "Value Realisation" in a cross-Industry jury panel.

These are being complemented with a central governance and life cycle management of a wide range of operationalised AI and decision models (ModelOps) framework. First versions were released in 2022, demonstrating the great value of AI models for key projects. These are paving the way to ensure compliance for using AI in safety relevant systems in line with upcoming regulations.

### **Internet of Things**

A standard IoT platform is now fully operational, which will support sustainability use cases. The objective is to have data of different consumptions (water, electricity, raw materials, etc.) to better optimise it in the future.

### Robotics and Automation Transformation

In 2022, we have kickstarted our integrated robotics and automation transformation programme to secure the deployment of our ambitious robotics and automation roadmap. The Airbus roadmap is organised around five major streams covering key areas of our industrial system: Assembly, Paint, Composite, Logistics and Inspection. For these five streams we are running ambitious flagship projects to develop and adapt complex robotics technologies to the very specific requirements of the aerospace industry. We are doing this by a mix of internal developments and strategic industrial partnerships. In 2022 we have successfully established several test benches and passed major milestones on the various core technologies.

We have decided to internalise the industrial integration knowledge to secure our ability to turn complex aerospace functional requirements into industry generic understandable by a large community of integrators working for multiple industries. Our goal is to reduce our dependence and extend our network of partners.

### Cyber Security

Our transformation journey continued with the extension of our core services across regions and affiliates, the reinforcing of our connectivity model with our extended enterprise and further strengthening of core controls for the Airbus commercial aircraft environment. In line with our ambition, we saw a further step change in the volume of active running services now in place to protect our business.

As we continue to develop and reinforce our re-insourcing strategy, we were pleased to welcome the advent of Airbus Protect. The experience brought by the creation of this strategic partner will be key to deliver on our commitments for the years to come.

In 2023 we need to continue to develop and reinforce our federated cyber security model; strengthening security by design, collectively we will adopt a stronger and more resilient approach to enable and protect our business. As we continue to reinforce our teams in Europe, India and within the regions, we must continue to ensure the development and maintenance of our key skills through a robust competence strategy.

The recruitment and the development of key skills and competences remains a top challenge. With this regard, the creation and implementation of the Airbus Cyber Security Diploma is a great achievement for all those involved. We now have a solid platform to develop "home-grown" Cyber Security expertise to support our talent pipeline for the years to come. As an Airbus-designed programme, we have been able to tailor the content and delivery to match the exact needs of the business. This programme is a key addition to our existing portfolio of early career programmes which over many years have been successful in providing high potential individuals embedded in our teams across Europe.

# Digital Transformation at Defence and Space

2022 has been a year of consolidation and optimisation for Airbus Defence and Space. In addition to enabling key programmes like Eurodrone and FCAS with their common working environments for development between all involved partners as already mentioned above, the ERP consolidation that is closely linked to it has been progressing in the background. This goes hand in hand with the newly launched initiative "Fixing the digital foundation" which has been kicked off in 2022 with the goal to streamline and optimise the complex IT architecture. All this is to reinforce the Division's digital security, improve user experience and be able to adapt to technological changes quicker.

### **Digitally Enabled Products and Services**

#### Skywise

At its origin in 2015, Skywise was launched to unlock the data from our discrete legacy systems to make it accessible and actionable by those needing it for their day-to-day operations. Now fully industrialised, Skywise is in 2022 adopted by more than 29,000 Airbus employees across all functions and divisions. With data unlocked from previous silos, a virtuous circle has been created: with in-service data flowing back into operations and aircraft design, delivering incremental product, support and services improvements and transforming the Company into a more agile, empowered and data-driven organisation. This success has been recognised in 2022 by a Digital Engineering awards for "Digital Transformation of the Year" in a cross-industry jury panel.

Skywise data architecture ensures that data becomes the single source of truth powering the Company's operations and products. Building on the successful industrial use cases, Airbus initiated the implementation of its data product strategy that aims at supporting end-to-end business processes with an integrated data flow, enabling digital continuity for Airbus legacy programmes. This effort is paving the way for DDMS digital continuity framework.

Furthermore, Skywise is the flagship platform of the aerospace industry's digital transformation, connecting Airbus, airline customers and some key aerospace suppliers. With Skywise directly supporting the operations and maintenance of more than 10,300 (Airbus and other OEMs) commercial aircraft, we estimate that it has saved the airline industry at least US\$200 million a year and has accelerated their overall aircraft operational availability and post-crisis aircraft return-to-service. 2022 was also the year of the launch of Skywise Core [X] packages built on a subscription-based business model with four early adopters.

Skywise was designed from the start with the right security framework, a strict data governance implementation and industrial scalability. This made it possible to start small and then scale up. The technology partner's world-leading capabilities in data integration played a key role in the adoption; yet this continuous growth was driven by the focus on value creation, engagement with the business and employees' digital skills upskilling, more than by the technology itself.

#### **Digital Services for Helicopters**

Launched in 2020, AirbusWorld, Customer Collaborative platform, pursues its goal of becoming the Airbus Helicopters digital front office. Available 24/7, worldwide, easy to use, AirbusWorld's primary mission is to enable our customers to quickly find relevant information and perform first level support activities autonomously.

With a growing community of 42,000 users, AirbusWorld is continuously proposing new functionalities on key support activities such as logistics or technical support. Besides, innovative services are proposed to enrich the overall experience with Airbus Helicopters.

Many other improvements are on the way to be deployed in 2023 to enrich our digital front Office and propose best in class support.

### **Digitally Enabled People**

#### **Google Workspace Deployment**

Google and Airbus continue to partner to further improve the functionalities of Google Workspace. 2022 has been key for the enhancement of security with the deployment of Flowcrypt and Meet CSE (Client Side Encryption, allowing end users to encrypt their most sensitive meetings with Airbus encryption keys). Data tagging drastically increased and the new secure email platform has been delivered for military mailboxes. 2023 will bring more autonomy to each employee with the Low code / No code features being now available to all. 2023 will also see further deployments in Airbus Helicopters, Airbus Defence and Space and Airbus Atlantic.

#### Modern Workplace

Airbus started to roll out a more efficient and resilient workplace improving employee productivity from anywhere, anytime from any device thanks to the modern devices management programme.

Also, the modern workplace is now even further improved with smartphone deployment initiated in 2022, to enable each and every employee seamless communication and collaboration. This deployment will continue in 2023.

#### IM eXperts Career Path

Starting in 2021, we have been actively developing the IM eXpert career path together with the Airbus College of eXperts. Why?

- because we strongly believe our digital technical expertise is making the difference for the future of Airbus. A future where digitalisation, cyber security risks, automation, cloud technology, power of data, connectivity, artificial intelligence and much more have become not only a business enabler but a competitive advantage of our aerospace industry;
- to officially recognise the tremendous technical know-how of our employees and offer them more development opportunities in what they love doing every day at & for Airbus; and
- with the IM eXpert career path we aim to secure key competencies for Airbus top line strategic priorities, while providing meaningful development and career opportunities to the talents interested in further expanding and deepening their technical and relational expertise.

#### **Digital Academy Services for All**

Since 2018, the Digital Academy team has identified, both at Airbus Group and at worldwide levels, all necessary skills, competences and people development means to use all the opportunities of our digital transformation. In 2022, some significant steps were delivered to boost our digital profiles attraction and natural retention within whole Airbus:

- 5,000 employees across Airbus have a digital job and 60,000 employees have at least a competence in their position supporting our digital transformation;
- 300 employees certified this on data analysts and data scientists skills, so far raising up to 1,200 certified colleagues since 2019;
- new certifications are now live: 30 employees graduated in Amazon Web Services or Google Cloud Platform and 20 architects obtained the Archim@te certification;

- career paths were designed and started to be implemented for architects (526 employees) and technology specialists (400 employees);
- 15,000 employees trained on digital upskilling solutions (Pluralsight and other platforms); and
- 4,000 active members in communities of practice (social learning) related to our digital jobs, exchanging best practices, pain points, getting technical mentorship, participating in events and seminars, etc.

#### 2023 Challenges

2022 once more demonstrated through the above achievements the great collaboration among all participants from all the Divisions. Digital contributed to the success of the Company, delivering even further the expected added value from Airbus, partners and its customers.

Digital will continue next year to be the digital engine of the Company's purpose "pioneering sustainable aerospace for a safe and united world". Data boundaries will vanish to open the seamless data driven world, enabling end-to-end decision making and supporting the ramp up of our production rates.

Past years showed how resilience is paramount. Digital will give its best to make Airbus digitally adaptable and strong with cybersecurity capabilities at the centre, but also unleashing the cloud and sovereign capabilities.

The journey to decarbonise aviation is one Digital's priorities. Efforts continue to give the means to reach our reduced emissions targets with new monitoring systems, material traceability and new decarbonised aviation solutions for our customers.

#### **Research and Technology**

The Airbus Technology and Engineering Department is led by the Chief Technical Officer ("CTO"). Part of its responsibility is to define, deliver and protect all the Company's R&T, enable technology synergies across the group, federate the Company's innovation activities and ensure expertise in breakthrough technologies. The R&T Programme department applies a lean project-based approach, tracked and managed using earned value management, technology readiness levels and figures of merit. Technological collaboration with external research communities and partners is encouraged and coordinated through the department with technical and scientific experts. These duties are delivered through the capabilities outlined here below.

The Company-wide integration of R&T technology and alignment with institutional research partners is achieved through crossportfolio technology planning and road mapping, giving an exhaustive view of technology targets and investments. In addition, Company-wide engagement for joint funding with public agencies is achieved through a common R&T Funding contract management.

Specific cross divisional activities are delivered through the Disruptive R&T department consisting of:

– Central R&T: the cross-divisional R&T organisation that prepares the Company's long-term technological capabilities. CRT leads specific investigations in emerging areas of research and conducts ambitious research projects while leveraging leading academic, scientific and research institutions to best utilise their expertise for achieving the Company's ambitions.

- Demonstrators (UpNext): development of selected breakthrough technologies is accelerated through Airbus demonstrators, by employing rapid maturation methods. This function delivers, thanks to its fully owned Airbus UpNext subsidiary, flight and ground demonstrator projects that drive collaborative new ways of working, provide the highest level of transparency and challenge the status quo by embedding Airbus' technology DNA in a highly dynamic environment.
- X-Labs: providing test and rapid prototyping facilities for the full R&T portfolio and the Engineering Centres, especially addressing capabilities that do not exist within the company or external ecosystem, *e.g.* electrification. X-Labs also provides external access to these facilities.
- Acubed: technological innovation and outreach to expertise in specific regions is delivered through Acubed in Silicon Valley.
- Airbus Innovation Centre in China: accelerate the delivery of innovation projects building on the local ecosystem.
- Airbus InnovationX: bringing together corporate innovation, start-up engagement and company building activities.

Each Division has its own R&T function, defining and delivering the divisional projects. The divisional R&T functions are primarily planning and technical arbitration teams within their perimeters and accountable to both Technology, Divisional Engineering and Product Strategy. Their responsibilities include securing continuous improvement in divisional competitiveness and the ability to develop business. Within the Company, specific priority is given to technologies for sustainable next-generation aircraft, bringing together product, production system and services.

In order to maximise the Company's R&T activities, the Divisions leverage the external ecosystem, utilising the portfolio of projects for funding opportunities and engagement with global partnerships, research institutes and universities. This ensures efficient R&T portfolio execution, and benefits from new ways of working including but not limited to agile methodology and minimum viable product demonstration strategy. Responsibilities include securing continuous improvement in divisional competitiveness and the ability to develop business by establishing and driving the Company's R&T ambitions.

Fast-track roadmap owners serve as principal advisors to the CTO on technical vision and roadmaps for associated technology areas. Fast-track roadmaps ensure coherency in the portfolio of activities and for the rapid advance of strategic priorities across the Divisions. Current fast-track roadmaps cover:

- electrification;
- connectivity;
- autonomy;
- materials;
- artificial intelligence.

The Company's IP is protected, secured and defended through a central Intellectual Property function responsible for patent applications, portfolio investigations and portfolio defence.

### Key Progress in 2022

#### Central Research and Technology ("CRT")

CRT pioneers the future of aerospace by exploring and delivering ambitious new technologies of maximum potential impact on Airbus' future products and services. CRT operates at the junction of the Airbus core and global research excellence with two main objectives:

- be a technical trailblazer: explore and deliver relevant new technologies, as well as de-risk and create new opportunities;
- prepare the skills of the Airbus of tomorrow: build internal capabilities in strategic emerging technologies and provide the relevant expertise to internal customers for technical support and decision-making.

In 2022, CRT had more than 30 projects running concurrently across its domains. Highlights from these activities include the following.

Materials technology: 2022 has seen significant advancements in the fields of materials sustainability and circularity, materials informatics, functional and high-performance materials towards overall sustainability targets, product mission performance and competitiveness. The perimeter continues to range from organic to inorganic materials, including ceramics and respective surface technologies.

- In the area of sustainability and circularity the first bio-based carbon fibres have been tested at high performance – matching aerospace requirements. Enzymatic technologies for recycling of polymers have been further analysed and show further opportunities, including catalyst development for full bio-based-resin formulations. Titanium chips to powder for additive manufacturing technologies have shown promising results, opening new opportunities for future circular process chain thinking.
- Digitalisation of materials (from materials definition, to characterisation and analytics) is seeing a further increase in opportunities. For example, Al in polymer formulations is being investigated, in order to identify opportunities *e.g.* for the faster replacement of substances.
- In the area of functional and high-performance materials, high robustness of printed electronics (wires, antennas, sensors) was demonstrated, enabling application opportunities which were not possible before.

**Electrification technology:** During 2022, the team has made significant progress on several aspects of electrification and electric propulsion techno bricks. For example, demonstrating active filtering of electromagnetic interference of power modules. This technology, when applied to dedicated functions, could result in a significant weight reduction when compared to classical passive filtering.

Artificial intelligence: In the scope of trustworthy AI, the most impactful outcome was providing formal proofs of neural networks' robustness supporting the certification of systems, embedding machine learning components with several successful applications on existing neural networks. Research will continue on AI in complex environments, such as AI in the cockpit, with robust and explainable decision making.

Virtual product engineering: The team has investigated advanced model based systems engineering technology bricks to support co-development of product and industrial systems, and has successfully demonstrated approaches to be handed over to the DDMS programme for industrialisation. In addition, projects are running to support modelling and simulation needs for future sustainable aircraft, including the use of hybrid AI techniques to support traditional computational approaches. In the field of aeroacoustics the team has developed a methodology for coupling Computational Fluid Dynamics (CFD) with Computational Aeroacoustic (CAA) methods. Finally, a collaborative project has been set up between CRT, Inria and Cerfacs in France to enhance our key capabilities in applied mathematics for modelling and simulation. The initiative called "CONCASE" includes research into hybrid modelling linked to HPC – a key enabler for the next generation of modelling and simulation.

**Communication technology:** The team is trailblazing new communication system architectures and technologies enabling resilient, pervasive and secure connectivity for our airborne platforms. Major demonstrations of advanced technological capabilities were performed in the field of free-space Quantum-Key-Distribution and Post-Quantum-Cryptography to provide a maximum level of security for our communication links. Other outstanding project results are paving the way for more autonomous flight operations with demonstrations on very highly-available communication links and a many-core processor implementation for highly-critical applications. New research initiatives to explore quantum networks and free-space power beaming for alternative energy sources were started.

Quantum technology: Implications of quantum technologies for aerospace and defence are extensive and include important applications in the fields of computing, communication, and sensing. The objective is to explore this new emerging technology for our company and to prepare Airbus for the early adoption of its portfolio. In 2022 a new partnership was set-up with one of the leading quantum computing companies lonQ in the project QUASA (QUAntum enabled Services for Aerospace). Airbus will work with lonQ on specialised quantum algorithms to tackle combinatorial optimisation, where quantum computing could provide an enormous speed-up compared to classical approaches. The two companies will explore cargo loading optimisation as a benchmark use case and use one of the world's most powerful quantum computers for demonstration in 2023.

**Blue sky research:** Explores, validates and pushes more efficient early upstream technologies, which are new to Airbus, of strategic nature, high risk and high rewards, that will push the boundaries of aerospace and will lead to high business and societal impact. The activity is driven by three clusters: Future Energies (new ways to generate, convey and manage energy), Future Transportation (novel ways to transport people, goods and data), and Future Society (design for societal change). Key technologies that have been explored are Power Beaming (transfer energy over the air and space), the Metaverse and its applications across the aviation value chain, and Project 42, a model of societal reaction to future Airbus products.

#### Airbus Demonstrators – Airbus UpNext

Airbus UpNext is actively shaping the future of the aerospace industry as part of the Airbus innovation ecosystem by building demonstrators at speed and scale, in order to evaluate, mature and validate potential new products and services that embody radical technological breakthroughs. In 2022 the team increased its presence in Spain with the launch of Airbus UpNext Spain, a wholly-owned innovation subsidiary. As announced in Farnborough in 2022, the team is working on a demonstrator called Auto'mate on autonomous air-to-air refuelling operations applying advancements in vision-based technology.

Throughout 2022, Airbus UpNext progressed with the extraperformance wing demonstrator project focused on accelerating and validating technologies that will improve and optimise wing aerodynamics and performance for any future aircraft. This scaled demonstrator will integrate and fly breakthrough wing technologies on a Cessna Citation VII business jet platform in representative flight conditions. The applications of the extraperformance wing compatible with any propulsion solution and aircraft configuration would reduce  $CO_2$  emissions, thus contributing significantly to Airbus' decarbonisation roadmap.

Another demonstrator in the pipe, VERTEX aims to simplify helicopter mission preparation and management, reduce helicopter pilot workload, and further increase in safety. The team has completed the software stack and will flight-test this solution in 2023.

Supporting the Airbus sustainability ambition, Airbus UpNext demonstrated technology readiness on key hydrogen propulsion solutions, enabling the launch of the ZEROe demonstrator in 2022 to mature hydrogen combustion technology on an A380 flight test platform. The team is also investigating contrails formed *via* hydrogen direct-burn with the Blue Condor demonstrator using two glider aircraft.

ASCEND, the "Advanced Superconducting and Cryogenic Experimental powertraiN Demonstrator" which investigates performance of electric propulsion systems using superconducting materials and cryogenic temperatures has produced the first physical components for testing. In this field, Airbus and CERN (European Organization for Nuclear Research) have signed a partnership to investigate the use of first generation cryo-cables for aircraft *via* a sub-scale demonstration.

#### Acubed

Launched in 2015, Acubed is Airbus' Innovation Centre in Silicon Valley. A project-based organisation designed for speed and agility, its mission is to build the future of flight now, leverage world-class talent within the Silicon Valley ecosystem, and to partner with and provide value to many different Airbus teams. Acubed drives high-value, high-impact innovations by focusing on technical domains in which Silicon Valley enjoys a clear competitive advantage, including artificial intelligence, autonomy, data analytics, rapid prototyping and digital communications. Acubed's agile, highly collaborative model ensures it injects lasting value and expertise into Airbus while keeping a finger on the pulse of emerging technologies that have the power to transform the aviation industry.

Acubed's current areas of exploration and maturation are closely aligned to Airbus' strategic priorities and aim to help Airbus secure and maintain leading positions across nascent and established aerospace markets. Beyond its current portfolio, Acubed continues to explore new areas of research where it can develop additional value for Airbus and the industry.

#### AI and Autonomy

The Wayfinder team is developing certifiable autonomous flight and machine learning solutions to help Airbus bring about a significant increase in safety and efficiency in the next generation of commercial aircraft. Wayfinder's team of experts is working hand-in-hand with Airbus' teams in Europe to continue to improve and iterate on their computer vision-based autonomous systems and data-driven development in order to support Airbus' wider autonomy goals.

#### **Digital Design and Manufacturing**

The Advanced Digital Design and Manufacturing ("ADAM") team seeks to transform the aerospace industry through the application of digital innovation across design and manufacturing. Whether adapting manufacturing processes to gain efficiencies or to cope with disruptions, such as supply chain issues, ADAM develops solutions to reduce lead times, production costs and improve workflows dynamically, blending its software and hardware expertise.

#### **Digital Airspace**

The Unmanned Traffic Management ("**UTM**") team's work aims to enable autonomous and digital air traffic operations that ensure a safe, fair and efficient airspace. The team is doing this through research, simulations, operational services and industry collaborations. Pioneered out of Acubed, these activities are an integral part of the global Airbus UTM programme located across Europe and Singapore. The team delivers a suite of products for an extensible UTM ecosystem, that includes essential core services such as safety briefings, risk analysis and airspace authorisation as well as digital airspace twin simulation capabilities.

#### Quantum

Acubed is accelerating research on the application of quantum computing and sensing on aviation use cases to further Airbus' understanding of the potential of these technologies and how they may be leveraged to improve operational sustainability.

#### Airbus China Innovation Centre ("ACIC")

ACIC, based in Shenzhen, is the first innovation centre set up by the Company in China. Its mission is to fully leverage China's local innovation ecosystem including talents, partners and resources, combined with the Company's expertise in aerospace, to discover promising technologies, to identify solutions enabling new services, and to accelerate the delivery of innovation projects:

- the manufacturing innovation team is tasked to explore industry 4.0 technologies to improve efficiency and safety on the shop floor, as well as to leverage Airbus' industrial sites in China for accelerated local testing and global dissemination. The team is working on computer vision, Automated Guided Vehicles ("AGV"), 5G industrial connectivity, smart tooling, remote inspection, green factory and IoT. Various applications are handed over to business and implemented in daily operation;
- the cabin experience team is tasked with providing innovation for the cabin and cargo of tomorrow, to enhance Airbus' local cabin offering (local to local) and to increase value for Airbus global cabin products (from local to global). The team is working on broadband connectivity with 5G, a smart cabin operation

system contributing to Airspace Link, flexible displays, IoT based smart applications and sustainable cabin solutions;

 the tech lab team is working on computer vision algorithm development, battery scouting and testing, various types of sensors fit to different scenarios and fast electronics prototypes building. The team is also starting to engage with certain industry standard making organisations, to influence standards with aeronautic requirements.

### **Airbus InnovationX**

Airbus InnovationX focuses on active innovation delivery and operates on four different levels all integrated under one "roof" and with a proper innovation governance at Airbus level:

- Global technology intelligence: Explores technology trends across geographies to support Airbus future challenges while detecting the right start-ups, SMEs and companies to partner with;
- Start-up engagement: Understanding the essence of the needs of Airbus that could be addressed to high maturity start-ups with the objective to speed-up the solution making and generating positive impact for Airbus;
- Company building: To anticipate the trends that could disrupt the future of the aerospace industry and evaluate them to identify and incubate potential new businesses preparing to be accelerated within Airbus;
- Corporate innovation: To support and guide the internal and external innovation ecosystem in its development, with the objective to increase the impact and visibility of Airbus as an innovative and sustainable company. Supported by the innovation governance and operations while fostering entrepreneurship and out-of-the-box thinking within Airbus' own culture.

#### **Airbus Commercial Aircraft**

Airbus Commercial's R&T activity continues to progress along the axes of safety, decarbonisation, operational efficiency for our customers, Airbus industrial efficiency and resilience and passengers' experience. Technologies are delivered to current programmes, providing options to improve the products and the industrial system.

Technology bricks for future programmes are also investigated and matured: propulsion, wing, aircraft systems, fuselage, empennage, cabin, industrial, maintenance and engineering capabilities are examples of domains of interest. These technology bricks will provide part of the solution for our future licence to operate and our future efficiency and resilience. Their maturation is the object of a multi-year effort.

To give some examples of achievements in 2022:

- the Open Fan engine project was announced during the Farnborough airshow to study the concept in partnership with engine manufacturer CFM;
- the emissions coming out of engines using SAF measured in flight are providing valuable data for climate science and the design of future engines;
- the Fello'Fly demonstrator project, looking at reducing CO<sub>2</sub> through wake energy retrieval, was named Grand Winner of Aviation Week's most prestigious Laureate Awards for extraordinary achievements in commercial aviation.

Low carbon technologies continue to be a strong focus. As part of its ambition to lead the decarbonisation of our industry, Airbus will continue to develop hydrogen technologies around the propulsion and liquid hydrogen storage and distribution systems. Airbus has disclosed in 2022 its H2 combustion propulsion system flight test demonstrator with CFM (also mentioned above in the UpNext section) as well as its technology roadmap for the development of a fuel cell propulsion system. Airbus has also engaged in many strategic partnerships around the world in understanding and exploring the hydrogen ecosystem to support the successful entry into service of a hydrogen powered aircraft in 2035. This will accelerate in 2023 with more integrated ground testing, as well as the preparation of the forthcoming flight demonstrations. In parallel, different aircraft configurations will be explored and matured in 2023, to assess the most efficient way to integrate those technologies inside the aircraft. The Company will also continue its effort to support its customers to build their route-to-lower carbon operations, and to grow its partnership landscape for critical technology bricks and related ecosystems.

#### **Airbus Helicopters**

Significant steps forward were made in 2022 in the Research and Innovation department, with activities focused on the main demonstrators and techno-bricks.

The Flight Lab, the Airbus Helicopters' techno bricks demonstrator, performed several tests in 2022:

- engine Back-Up System function completed its demonstration on a single engine helicopter;
- cable detection function using LIDAR and image processing operations was demonstrated.

Eye for Autonomous Guidance Landing Extension (EAGLE), based on a gyro-stabilised camera, using an artificial intelligence image processing software completed its functional demonstration.

Health function for Light Helicopters using wireless set-up was completely validated for further deployment.

The RACER assembly significantly progressed. Shake tests were successfully run and power on of the demonstrator was done. Main remaining component to be received to finalise assembly is the main gear box. With the remaining flight clearance tests, the first flight is now planned for the second half of 2023.

The DisruptiveLab demonstrator and its first techno-bricks were unveiled at the Airbus Summit. Ground tests were successfully run at the end of 2022 and the flight testing started in January 2023.

#### Airbus Defence and Space

2022 offered us the opportunity to balance the short and longterm technologies in order to ring fence our R&T portfolio. This has allowed us to secure the activities focussing on strategic technologies, under the assumption that mastering those technologies will be key to maintain Airbus' competitive positioning in the mid-to-long-term (*e.g.*, Quantum, advanced Al applications).

It is worth mentioning the Zero Base Budgeting exercise, which took place in 2022 with the aim of ensuring the alignment between the R&T portfolio and our future challenges.

The technology flagships have been updated to align with the strategy and the business ambition. Currently six different Technology Flagships define the main capabilities and competences required in the Division while maintaining a full alignment across the programme lines and product portfolio: "Sustainable Aerospace", "The future of Warfare", "Next Generation Aerospace Vehicles", "High Performance Payloads & On board-computers", "End to End Information superiority" and "Industrial Competitiveness".

This optimisation of the technology landscape also took into account the reinforcement of links between R&T and R&D, and emphasised technologies reaching an "adoption at the right time and with the right speed" by the business and the programme lines, once the technologies reach a maturity level that allow their industrialisation and insertion into a product.

In terms of the main technology achievements, we achieved significant progress across all flagships.

End-to-end information superiority: we have focused on enhancing data management for decision support. As an example, the TWIN project (Pléiades Neo Super Resolution Images) has opened the door to negotiations with Google and Apple.

Next generation spacecraft vehicles: we continued working on advanced materials and structures, human-machine interface and autonomy, among others. As an example, we achieved the handover of C295 Ergonomic Cockpit, with a cost reduction of €500 per flight hour.

High performance payloads & on-board computers: activities continue centred on increasing computing performance and increasing high throughput communication capabilities. As an example, the project Space Optical NAOMI has reduced by -50% the lead time of the NAOMI instrument automatic optical alignment.

Industrial competitiveness: specially linked to industrial performance improvement and deploying technologies related to the Factory of the Future. As an example, the AMANDA project has developed a Digital Assistant for blue collars to interact by voice with Manufacturing systems, or the MFOP project has developed a digital framework for aircraft diagnosis and prognosis to increase 15% fleet availability and reduce 20% operating costs.

Future of warfare and sustainable aerospace are two new flagships that will guide the ambition for the following years. Achievements in these fields include the development of algorithms for flexible coordinated formation flight (it will pave the way for FCAS) or the successful flight test of C295 semimorphing wing that reduces -43% CO<sub>2</sub>, and -45% lower noise and reduction of fuel consumption.

Finally, strong efforts were placed on defining the technology national plans for the home countries, which will be key for the eco-systems footprint in the core nations, maximising the publicprivate collaboration and especially focusing on the national customer priorities.

# 1.4 Recent Developments

On 1 February 2023, Qatar Airways and the Company announced they had reached an amicable and mutually agreeable settlement in relation to their legal dispute over A350 surface degradation and the grounding of A350 aircraft. The parties have proceeded to discontinue their legal claims. The settlement agreement is not an admission of liability for either party (see "– 1.1.7 Legal and Arbitration Proceedings"). The parties have also agreed terms for the delivery of 50 A321 and 23 A350 aircraft.

On 14 February 2023, the Company appointed Dr. Thomas Toepfer to succeed Dominik Asam as Chief Financial Officer on 1 September 2023. Following Dominik Asam's departure on 3 March 2023, Xavier Tardy, Executive Vice-President Finance for Airbus Defence and Space, will ensure continuity during the interim period in addition to his current role.

On 29 March 2023 the Company announced, after careful consideration, it has come to the conclusion that the potential acquisition of a minority stake of 29.9% in Evidian does not meet the Company's objectives in the current context and under the current structure. Airbus therefore confirms that it will no longer pursue discussions, initiated in February 2023, with respect to the potential acquisition of a minority stake of 29.9% in Evidian.



# 02

# Management's Discussion and Analysis of Financial Condition and Results of Operations

2.1	Operating and Financial Review	160
2.1.1	Overview	161
2.1.2	Significant Accounting Considerations, Policies and Estimates	164
2.1.3	Performance Measures	165
2.1.4	Results of Operations	169
2.1.5	Changes in Total Equity (Including Non-Controlling Interests)	173
2.1.6	Liquidity and Capital Resources	174
2.2	Financial Statements	178
2.3	Statutory Auditor Fees	178
2.4	Information Regarding the Statutory Auditors	178

2. Management's Discussion and Analysis of Financial Condition and Results of Operations / 2.1 Operating and Financial Review

# 2.1 Operating and Financial Review

The following discussion and analysis is derived from and should be read together with the audited IFRS Consolidated Financial Statements as of and for the years ended 31 December 2022, 2021 and 2020. These Financial Statements have been prepared in accordance with International Financial Reporting Standards ("IFRS") issued by the International Accounting Standards Board as endorsed by the European Union, and with Part 9 of Book 2 of the Dutch Civil Code. When reference is made to "IFRS", this intends to be EU-IFRS.

The following discussion and analysis also contains certain "non-GAAP financial measures", *i.e.* financial measures that either exclude or include amounts that are not excluded or included in the most directly comparable measure calculated and presented in accordance with IFRS. Specifically, the Company makes use of the non-GAAP financial measures (*i.e.* Alternative Performance Measures) "EBIT Adjusted", "net cash" and "Free Cash Flow".

The Company uses these non-GAAP financial measures to assess its consolidated financial and operating performance and believes they are helpful in identifying trends in its performance. These measures enhance management's ability to make decisions with respect to resource allocation and whether the Company is meeting its financial goals.

Non-GAAP financial measures have certain limitations as analytical tools, and should not be considered in isolation or as substitutes for analysis of the Company's results as reported under IFRS. Because of these limitations, they should not be considered substitutes for the relevant IFRS measures.

The Company also measures and communicates its performance on the basis of "EBIT" (reported).

# **Reporting in Universal Registration Document 2022**

*Macroeconomic environment.* In 2022, the Company has been operating in an adverse macroeconomic environment in light of high inflation, energy crisis, increasing interest rates, but also remaining effects of the COVID-19 pandemic. For further information, please refer to "Notes to the IFRS Consolidated Financial Statements – Note 3: Macroeconomic Environment".

# 2.1.1 Overview

The Company constantly innovates to provide efficient and technologically-advanced solutions in aerospace, defence, and connected services. In commercial aircraft, Airbus offers modern and fuel-efficient airliners and associated services. The Company is also a European leader in defence, security and space businesses. In helicopters, the Company provides civil and military rotorcraft solutions and services worldwide. The Company's consolidated revenues amounted to  $\in$ 58.8 billion in 2022, of which 80% in the civil sector (compared to 82% in 2021) and 20% in the defence sector (compared to 18% in 2021). As of 31 December 2022, the Company's active headcount was 134,267 employees, an increase compared to 2021 (126,495 employees).

02

# 2.1.1.1 Exchange Rate Information

The financial information presented in this document is expressed in euro, US dollar or pound sterling. The following table sets out, for the periods indicated, certain information concerning the exchange rate between the euro, the US dollar and the pound sterling, calculated using the official European Central Bank fixing rate:

	A	Average		Year-end	
	€/US\$	€/£	€/US\$	€/£	
31 December 2020	1.1422	0.8897	1.2271	0.8990	
31 December 2021	1.1827	0.8596	1.1326	0.8403	
31 December 2022	1.0530	0.8528	1.0667	0.8869	

# 2.1.1.2 Reportable Business Segments

In 2022, the Company operated in three reportable business segments which reflect the internal organisational and management structure according to the nature of the products and services provided.

- Airbus Development, manufacturing, marketing and sale of commercial jet passenger aircraft of more than 100 seats, freighter aircraft and regional turboprop aircraft and aircraft components; aircraft conversion and related services. It also includes the holding function of the Company and its bank activities.
- Airbus Helicopters Development, manufacturing, marketing and sale of civil and military helicopters; provision of helicopter related services.
- Airbus Defence and Space Military Aircraft design, development, delivery, and support of military aircraft such as combat, mission, transport and tanker aircraft and their associated services. Space Systems design, development, delivery, and support of full range of civil and defence space systems for telecommunications, earth observations, navigation, science and orbital systems. Connected Intelligence provision of services around data processing from platforms, secure communication and cyber security. Unmanned Aerial Systems design, development, delivery and service support. In addition, the main joint ventures design, develop, deliver, and support missile systems and space launcher systems.

On 1 January 2022, Airbus Atlantic, a wholly-owned Airbus subsidiary, was established. The new company groups the strengths, resources and skills of Airbus's sites in Nantes and Montoir-de-Bretagne, the central functions associated with their activities, as well as the STELIA Aerospace sites worldwide. This unification is part of the transformation project announced in April 2021, aimed at strengthening the value chain of aerostructure assembly within Airbus's industrial setup.

In addition, Airbus Aerostructures GmbH was established on 1 July 2022. The new wholly-owned Airbus subsidiary manages and delivers large structural components to Airbus. It includes four production sites in Germany: the Hamburg plant and headquarters, the plant in Stade, and the former Premium AEROTEC plants of Nordenham and Bremen. Adjacent Premium AEROTEC sites in Augsburg, Varel and Braşov will initially remain in Premium AEROTEC GmbH and are planned to undergo restructuring and, upon successful restructuring, to be integrated into Airbus Aerostructures GmbH by 30 June 2025.

These have no impact on the segment structure described above.

Consolidation effects are reported in the column "Eliminations".

# 2.1.1.3 Significant Programme Developments in 2020, 2021 and 2022 and Other Financial Topics

**A320 programme.** On 8 April 2020, the Company announced its decision to adapt commercial aircraft production rates to 40 per month for the A320 Family in response to the new COVID-19 market environment. In 2020, 431 A320neo Family aircraft were delivered. On A320, production rates were foreseen to gradually increase from 40 aircraft per month currently to 43 in the third quarter and 45 in the fourth quarter 2021.

In 2021, 459 A320neo Family aircraft were delivered. On 28 October 2021, the Company announced that it was working to secure the A320 Family programme ramp up and was on trajectory to achieve a monthly rate of 65 aircraft by summer 2023.

In 2022, 516 A320 Family aircraft were delivered. On the A320 Family programme, the ramp-up trajectory has been adapted with suppliers. The Company is now progressing towards a monthly production rate of 65 aircraft by the end of 2024 and 75 in 2026. Entry-into-service for the A321XLR is expected to take place in Q2 2024.

**A350 programme.** On 8 April 2020, the Company announced its decision to adapt commercial aircraft production rates to six per month for A350 in response to the new COVID-19 market environment. Subsequently, the rate for A350 was further reduced to around five per month. In 2020, 59 A350 aircraft were delivered. Given the significant production rate reduction, the A350 programme did not reach breakeven with this level of deliveries.

In 2021, 55 A350 aircraft were delivered. On 28 October 2021, the Company announced the A350 programme is expected to increase from around five to around six aircraft a month in early 2023.

In 2022, 60<sup>(1)</sup> A350 aircraft were delivered. The A350 monthly rate is now around six aircraft. In order to meet growing demand for widebody aircraft as international air travel recovers, and following a feasibility study with the supply chain, the Company is now targeting a monthly production rate of nine A350s at the end of 2025.

**A400M programme.** Developments on the A400M programme resulted in the recognition of revenues of €1.6 billion in 2020, €1.4 billion in 2021 and €1.8 billion in 2022.

In 2020, the Company has delivered nine aircraft. An update of the contract estimate at completion was performed and a charge of  $\in$  63 million recorded reflecting mainly the variation of price escalation indexes.

In 2021, the Company has delivered eight aircraft. The COVID-19 pandemic weighed on the performance of development, production, flight testing, aircraft delivery and retrofit activities of the programme. In 2021, an update of the contract estimate at completion has been performed and an additional charge of  $\notin$ 212 million has been recorded. This reflects mainly the updated estimates on the delivery pattern of the launch contract and the associated impact on unabsorbed costs.

As of 31 December 2022, the Company has delivered a total of 115 A400M aircraft including 10 aircraft in 2022. The Company has continued with development activities toward achieving the revised capability roadmap. Retrofit activities are progressing in close alignment with the customer. In 2022, an update of the contract Estimate At Completion has been performed and an additional charge of €477 million recorded. This mainly reflects updated assumptions, including inflation and risks related to the remaining SOC3 contractual development milestones to be achieved.

Risks remain on the qualification of technical capabilities and associated costs, on aircraft operational reliability, on cost reductions and on securing export orders in time as per the revised baseline.

**A330 programme.** In 2020, 19 A330 were delivered. On 8 April 2020, the Company announced its decision to reduce commercial aircraft production rates to around two per month for A330 in response to the new COVID-19 market environment.

In 2021, 18 A330 were delivered. On 28 October 2021, the Company announced that the recent commercial success of the A330 programme enabled a monthly rate increase from around two to almost three aircraft at the end of 2022.

In 2022, 32 A330 were delivered. The A330 monthly production rate increased to around three at the end of 2022 as planned and the Company now targets to reach rate four in 2024.

**A220 programme.** In 2020, 38 A220 aircraft were delivered. Rates were expected to increase from four to five aircraft per month from the end of the first quarter 2021.

In 2021, 50 A220 aircraft were delivered. On 28 October 2021, the Company announced the A220 production rate, which was at five aircraft a month, was expected to increase to around rate six per month in early 2022.

In 2022, 53 A220 aircraft were delivered and the monthly rate of 14 is envisaged by the middle of the decade.

*A380 programme.* Airbus delivered the last five A380 aircraft in 2021 and four in 2020.

As of 31 December 2018, the Company's largest A380 operator reviewed its aircraft fleet strategy going forward and concluded it was forced to restructure and reduce its A380 order by 39 aircraft. As a consequence, the recognition of the onerous contract provision as well as other specific provisions and the remeasurement of the liabilities affected the consolidated income statement before taxes by a net €463 million in EBIT<sup>(2)</sup> and positively impacted the other financial result by €177 million as of 31 December 2018.

As a consequence and in addition to the net charge recorded in 2018, the Company recorded a net charge of €385 million in EBIT in 2020 and of €202 million in 2019, as part of its continuous assessment of asset recoverability and review of onerous contract provision assumptions. In 2021, a positive EBIT impact of €274 million was recorded, mainly reflecting the release of provision recorded in 2018 on the former A380 Lagardère facility that will be used for the modernised A320 FAL.

**Defence export ban.** Defence export licences to Saudi Arabia were suspended by the German Government until 31 March 2020 and are awaiting renewal. A revised Estimate at Completion (EAC) for a customer contract was performed as of 31 December 2020, and the Company continues to engage with its customer to agree a way forward. The outcome of these negotiations is presently unclear but could result in further significant financial impacts. The year-end 2020 assessment remains unchanged as of 31 December 2021.

In 2022, the Company updated its contract EAC which confirmed the 2021 position. The Company continues to engage with its customer to agree a way forward. The outcome of these actions is presently unclear but could result in further significant financial impacts.

**Going concern and associated liquidity measures.** On 23 March 2020, the Company announced measures to bolster its liquidity and balance sheet in response to the COVID-19 pandemic, including a new  $\in$ 15 billion credit facility partially termed out by bond and USPP issuances whereas the remaining portion matured on 30 September 2021, the withdrawal of 2019 dividend proposal with cash value of  $\in$ 1.4 billion, the suspension of voluntary top up pension funding and strong focus on support to customers and delivery. In parallel, governmental partners supported the aerospace sector since the beginning of the

(1) After a reduction of two aircraft previously recorded as sold in December 2021 for which a transfer was not possible due to international sanctions against Russia.

(2) The Company continues to use the term EBIT. EBIT is identical to profit before financial result and income taxes.

crisis either through direct support to airlines and suppliers, or through partial unemployment schemes. With these decisions, the Company had available liquidity to cope with additional cash requirements, including the amended production rates as described above. As of 31 December 2020, the Company had a net cash position of  $\in 4.7^{(3)}$  billion with a total liquidity of  $\notin 33.6$  billion, before deducting short-term financing liabilities.

As of 31 December 2021, the Company had a net cash position of  $\in$ 7.7<sup>(3)</sup> billion with a total liquidity of  $\in$ 28.7 billion, before deducting short-term financing liabilities. As of 31 December 2021, management considers the Company has sufficient resources to continue operating for at least 12 months and that there are no material uncertainties about the Company's ability to continue as a going concern.

As of 31 December 2022, the Company had a net cash position of  $\in 9.4^{(3)}$  billion with a total liquidity of  $\in 31.6$  billion, before deducting short-term financing liabilities. As of 31 December 2022, management considers the Company has sufficient resources to continue operating for at least 12 months and that there are no material uncertainties about the Company's ability to continue as a going concern. For further information on liquidity, see "- 2.1.6 Liquidity and Capital Resources".

Restructuring provisions. In June 2020, Airbus announced plans to adapt its global workforce, principally in France, Germany, Spain and the UK, and resize its commercial aircraft activity in response to the COVID-19 crisis. This adaptation was expected to result in a reduction of around 15,000 positions no later than summer 2021. Working time adaptation and mitigation measures supported by the governments have reduced the number of positions subject to the restructuring plan. Taking into consideration the actual departures since the initial announcement, the remaining number of positions subject to the restructuring plan amounted to approximately 6,100 as of 31 December 2020, including pre-retirement headcount under German Altersteilzeit ("ATZ"). In addition, Airbus Defence and Space completed the consultation process with the Company's European works council on the Division's planned restructuring. The plan presented to the employee representatives initially foresaw the reduction of around 1,900 positions including preretirement headcount under ATZ until the end of 2021. However this number was also subsequently reduced to approximately 1,400 positions reflecting departures which occurred after the initial announcement. In November 2020, a reconciliation of Interest Agreement involving approximately 100 positions was signed in Germany within Airbus Helicopters and hence, a provision has been recorded accordingly. As of 30 September 2020, a restructuring provision was recognised for an amount of €1.2 billion including mainly the cost of voluntary and compulsory measures taking into account management's best estimate of the impact of the working time adaptation and government support measures. Total payments to employees affected by the plan were expected to amount to approximately €1.5 billion, including the settlement of other accrued employee benefits.

As of 31 December 2021 and 31 December 2020, the restructuring provision in response to the COVID-19 pandemic amounted to €0.1 billion and €1.0 billion respectively. It reflects the utilisation of the restructuring provision for an amount of €0.6 billion, the release of €0.2 billion and €0.2 billion reclassified to liabilities to reflect the progress of the plan.

As of 31 December 2022, there was no material impact.

**Operational assets.** As of 31 December 2020 and in response to the COVID-19 pandemic, the Company performed a comprehensive review of its operational assets and liabilities taking into account the amended production rates and expected future deliveries. This review resulted in charges being recorded in 2020 for an amount of €1.3 billion, including an impairment of inventories considered at risk of €355 million, additional provisions relating to A380 programme of €279 million, a writeoff of capitalised development costs of €101 million, provisions for supplier commitments of €157 million and provisions covering various commercial risks of approximately €401 million.

As of 31 December 2021, year-to-date financials reflect deliveries as well as efforts on cost containment and competitiveness. Furthermore, the Company has performed a comprehensive review of provisions and depreciations, taking into account the amended production rates and expected future deliveries. Consequently, the Company recorded €0.6 billion of release of COVID-related provisions including restructuring in 2021.

As of 31 December 2022 and as a consequence of the Ukraine crisis, the resulting recorded EBIT charge amounts to approximately  $\notin 0.1$  billion, mainly relating to Airbus.

*Litigation.* For information, see "– Information on the Company's Activities – 1.1.7 Legal and Arbitration Proceedings" and "Notes to the IFRS Consolidated Financial Statements – Note 25: Provisions, Contingent Assets and Contingent Liabilities".

# 2.1.1.4 Current Trends

As the basis for its 2023 guidance, the Company assumes no additional disruptions to the world economy, air traffic, the supply chain, the Company's internal operations, and its ability to deliver products and services. The Company's 2023 guidance is before M&A.

On that basis, the Company targets to achieve in 2023 around: 720 commercial aircraft deliveries; EBIT Adjusted of  $\in$  6.0 billion; and Free Cash Flow before M&A and Customer Financing of  $\in$  3.0 billion.

This guidance has been prepared on the basis of certain assumptions, including the principal assumptions as set out below. The principal assumptions within the Company's control are as follows: (a) underlying commercial aircraft deliveries are based on existing orders. Revenues from other activities are also based on existing orders and may include estimates based on relevant market forecasts; (b) no significant interruption in operational performance or programme execution; (c) no disruption in or change to the development of products or other development projects; and (d) no material change to the Company's existing capital structure.

The principal assumptions outside the Company's control are as follows: (a) no material change in general trading conditions, geopolitical stability, military tensions, economic conditions, competitive environment or levels of demand which would materially affect the Company's business; (b) the Company's internal operations do not suffer further disruptions or from external interruptions; (c) suppliers will meet their delivery commitments and ensure maturity, availability and in-service

(3) The Company has decided to refine the net cash definition to include interest rate contracts related to fair value hedges, which is also reflected in the 2022 balance.

performance; (d) no material change in the ability or willingness of our customers to meet their contractual obligations, including payment obligations to the Company; (e) no changes in the legislative or regulatory environment which could have a material effect on the Company; and (f) no adverse outcome to any material litigation or investigation. This guidance has been prepared on a basis consistent with the accounting policies adopted by the Company and is comparable with the Company's historical financial information.

# 2.1.2 Significant Accounting Considerations, Policies and Estimates

The Company's significant accounting considerations, policies and estimates are described in the Notes to the IFRS Consolidated Financial Statements. Please refer to the "Notes to the IFRS Consolidated Financial Statements – Note 4: Significant Accounting Policies", "– Note 5: Key Estimates and Judgements" and "– Note 6: Change in Accounting Policies and Disclosures".

# 2.1.2.1 Scope of and Changes in Consolidation

For further information on the scope of and changes in consolidation as well as acquisitions and disposals of interests in business, please refer to the "Notes to the IFRS Consolidated Financial Statements – Note 8: Scope of Consolidation" and "– Note 9: Acquisitions and Disposals".

# 2.1.2.2 Capitalised Development Costs

Pursuant to the application of IAS 38 "Intangible Assets", the Company assesses whether product-related development costs qualify for capitalisation as internally generated intangible assets. Criteria for capitalisation are strictly applied. All research and development costs not meeting the IAS 38 criteria are expensed as incurred in the consolidated income statement. Please refer to the "Notes to the IFRS Consolidated Financial Statements – Note 4: Significant Accounting Policies" and "– Note 20: Intangible Assets".

### 2.1.2.3 Impairment of Long-Life Assets, Work in Progress and Finished Aircraft

In testing long-life assets such as jigs and tools and capitalised development costs for impairment, the Company makes estimates on the number and timing of aircraft units to be delivered in the future, the margin of these aircraft, and the discount rate associated with the aircraft programme. For aircraft that may need to be remarketed, the impairment of working progress and finished aircraft is assessed based on an estimation of the future selling price and associated remarketing costs. Please refer to the "Notes to the IFRS Consolidated Financial Statements – Note 4: Significant Accounting Policies", "– Note 20: Intangible Assets" and "– Note 24: Inventories".

### 2.1.2.4 Accounting for Hedged Foreign Exchange Transactions in the Financial Statements

In 2022, more than 70% of the Company's revenues are denominated in US dollars, with around 60% of such currency exposure "naturally hedged" by US dollar-denominated costs. The remainder of costs are incurred primarily in euros, and to a lesser extent, in pounds sterling. Consequently, to the extent that the Company does not cover its net current and future exchange rate exposure from the time of a customer order to the time of delivery, its profits will be affected by market changes in the exchange rate of the US dollar against these currencies, and to a lesser extent, by market changes in the exchange rate of pound sterling against the euro.

The Company uses hedging strategies to manage and minimise the impact of exchange rate fluctuations on its profits, including foreign exchange derivative contracts and other non-derivative financial assets or liabilities denominated in a foreign currency. As the Company intends to generate profits only from its operations and not through speculation on foreign currency exchange rate movements, the Company uses hedging strategies solely to mitigate the impact of exchange rate fluctuations on its EBIT.

Moreover, to further mitigate the impact of exchange rate fluctuations on its profits, the Company enters into euro conversion agreements with its customers to convert fully or partially the payment from US dollar into euro based on an agreed conversion rate. Such agreements are implemented on an exceptional basis and at the specific request of the customer.

# 2.1.2.5 Foreign Currency Translation

For information on transactions in currencies other than the functional currency of the Company and translation differences for other assets and liabilities of the Company denominated in foreign currencies, please refer to the "Notes to the IFRS Consolidated Financial Statements – Note 4: Significant Accounting Policies".

### **Currency Translation Mismatch**

Customer advances (and the corresponding revenues recorded when sales recognition occurs) are translated at the exchange rate prevailing on the date they are received (historical rates of customer advances). US dollar-denominated costs are converted at the exchange rate prevailing on the date they are incurred (historical rates of US dollar-denominated costs). To the extent

For further information on the Company's coverage strategies in response to its particular exposures, see "– 2.1.3.3. EBIT by Business Segment".

those historical rates and the amounts received and paid differ, there is a foreign currency exchange impact (mismatch) on EBIT. Additionally, the magnitude of any such difference, and the corresponding impact on EBIT, is sensitive to variations in the number of deliveries and spot rate ( $\notin$ /US\$).

# 2.1.2.6 Accounting for Sales Financing Transactions in the Financial Statements

The accounting treatment of sales financing transactions varies based on the nature of the financing transaction and the resulting exposure. Please refer to the "Notes to the IFRS Consolidated Financial Statements – Note 22: Other Investments and Other Long-Term Financial Assets", "– Note 25: Provisions, Contingent Assets and Contingent Liabilities" and "– Note 28: Sales Financing Transactions".

For further information on the significance of sales financing transactions for the Company, see "– 2.1.6.4 Sales Financing".

# 2.1.2.7 Provisions for Onerous Contracts

Provisions for onerous contracts are reviewed and reassessed regularly. However, future changes in the assumptions used by the Company or a change in the underlying circumstances may lead to a revaluation of past provisions for onerous contracts and have a corresponding positive or negative effect on the Company's future financial performance. Please refer to the "Notes to the IFRS Consolidated Financial Statements – Note 4: Significant Accounting Policies – Provisions for onerous contracts" and "– Note 25: Provisions, Contingent Assets and Contingent Liabilities".

# 2.1.3 Performance Measures

# 2.1.3.1 Business segments

#### Airbus

(In €million)	2022	2021	2020
Revenue	41,428	36,164	34,250
EBIT	4,800	4,175	(1,330)
in % of revenue	11.6%	11.5%	(3.9%)

### **Airbus Helicopters**

(In €million)	2022	2021	2020
Revenue	7,048	6,509	6,251
EBIT	639	535	455
in % of revenue	9.1%	8.2%	7.3%

### Airbus Defence and Space

(In €million)	2022	2021	2020
Revenue	11,259	10,186	10,446
EBIT	(118)	568	408
in % of revenue	(1.0%)	5.6%	3.9%

# 2.1.3.2 Order Intake and Order Backlog

Year-end order backlog consists of contracts signed up to that date. Only firm orders are included in calculating the order backlog for commercial aircraft and civil helicopters. A firm order is defined as one for which the Company receives a down payment on a definitive contract. Defence-related orders are included in the backlog upon enforcement of the signed contract. Commitments under defence "umbrella" or "framework" agreements by governmental customers are not included in backlog until the Company is officially notified. The total order backlog and order intake represent the aggregate amount of the net transaction price allocated to the unsatisfied and partially unsatisfied performance obligations to the Company's customers. Backlog commitments are relative to the Company's enforceable contracts with its customers where it is probable that the consideration will be collected. Contractual rebates, engine concessions and variable considerations are taken into account for measurement. Contracts stipulated in a currency different from the presentation currency are translated to euro using the spot rate as of 31 December 2022, 2021 and 2020, respectively. Adjustments to the value of the order backlog could result from changes in the transaction price. Options are

not considered in the valuation of order intake and order backlog. The order backlog will mainly be released into revenue over a period of eight years.

#### ORDER INTAKE

	2022		2021		2020	
	(In € billion)	(In percentage) <sup>(1)</sup>	(In € billion)	(In percentage) <sup>(1)</sup>	(In € billion)	(In percentage) <sup>(1)</sup>
Airbus	59.7	72.2%	40.0	64.3%	16.1	48.1%
Airbus Helicopters	9.3	11.2%	8.6	13.7%	5.5	16.4%
Airbus Defence and Space	13.7	16.6%	13.7	22.0%	11.9	35.5%
Subtotal segmental order intake	82.7	100%	62.2	100%	33.5	100%
Eliminations	(0.2)		(0.2)		(0.2)	
Total	82.5		62.0		33.3	

(1) Before "Eliminations".

#### ORDER BACKLOG

			31 D	ecember		
	2022		2021		2020	
	(In € billion)	(In percentage) <sup>(1)</sup>	(In € billion)	(In percentage) <sup>(1)</sup>	(In € billion)	(In percentage) <sup>(1)</sup>
Airbus	390.5	86.9%	345.1	86.4%	324.7	86.8%
Airbus Helicopters	20.8	4.6%	18.0	4.5%	15.8	4.2%
Airbus Defence and Space	38.4	8.5%	36.1	9.1%	33.5	9.0%
Subtotal segmental order backlog	449.7	100%	399.2	100%	374.0	100%
Eliminations	(0.4)		(0.8)		(0.9)	
Total	449.2		398.4		373.1	

(1) Before "Eliminations".

**2022 compared to 2021.** The  $\in$  50.8 billion increase in order backlog to  $\in$  449.2 billion (2021:  $\in$  398.4 billion) mainly reflected the book-to-bill above one and the strengthening of the US dollar.

Airbus' backlog increased by €45.3 billion to €390.4 billion, corresponding to a book-to-bill ratio in units significantly above one (calculated using units of new net orders, *i.e.* new net orders in units divided by deliveries in units) and the strengthening of the US dollar. Total order backlog at Airbus amounted to 7,239 aircraft at the end of 2022 (as compared to 7,082 aircraft at the end of 2021). Order intake consisted of 820 net orders in 2022 (as compared to 507 in 2021), comprising 770 net firm orders of the A320 Family, 105 A220s, 10 A350s partly offset by higher cancellations than orders on the A330s.

Airbus Helicopters' backlog increased by €2.8 billion to €20.8 billion, achieving a book-to-bill ratio above one both in units and value. Total order backlog amounted to 757 helicopters at the end of 2022 (as compared to 739 helicopters at the end of 2021). Airbus Helicopters received 362 net orders in 2022 (as compared to 414 in 2021). Helicopter orders were well spread across programmes and included 12 H160s.

Airbus Defence and Space's backlog increased by  $\notin$  2.3 billion to  $\notin$  38.4 billion and the book-to-bill ratio in value amounted to around 1.2 with new net orders of  $\notin$  13.7 billion, including key orders in Demonstrator Phase 1B of the Future Combat Air

System, the Eurodrone unmanned aerial system and 20 latestgeneration Eurofighters for the Spanish Air Force.

**2021 compared to 2020.** The  $\in$ 25.3 billion increase in order backlog to  $\in$ 398.4 billion (2020:  $\in$ 373.1 billion) mainly reflected the strengthening US dollar.

Airbus' backlog increased by  $\in 20.4$  billion to  $\in 345.1$  billion. The book-to-bill ratio in units was below one (calculated using units of new net orders, *i.e.* new net orders in units divided by deliveries in units). Total order backlog at Airbus amounted to 7,082 aircraft at the end of 2021 (as compared to 7,184 aircraft at the end of 2020). Order intake consisted of 507 net orders in 2021 (as compared to 268 in 2020), comprising 437 net firm orders of the A320 Family, 38 A220s and 32 widebodies, including the first A350 Freighter orders.

Airbus Helicopters' backlog increased by €2.2 billion to €18.0 billion, achieving a book-to-bill ratio well above one in terms of units and value. Total order backlog amounted to 739 helicopters at the end of 2021 (as compared to 663 helicopters at the end of 2020). Airbus Helicopters received 414 net orders in 2021 (as compared to 268 in 2020), including 52 H160s, of which 30 were the first batch of H160M military versions for France's Joint Light Helicopter programme.

Airbus Defence and Space's backlog increased by  $\leq 2.6$  billion to  $\leq 36.1$  billion and the book-to-bill ratio in value amounted to 1.3 with new net orders of  $\leq 13.7$  billion, including key orders in the Military Aircraft business such as the contracts for the in-

service support of the German and Spanish Eurofighter fleets as well as export contracts for the C295 (India), A330 MRTT (United Arab Emirates and Spain) and A400M airlifter (Republic of Kazakhstan).

The following table illustrates the proportion of civil and defence backlog at the end of each of the past three years.

		31 December					
	2022 2021		2020				
	(In € billion)	(In percentage) <sup>(1)</sup>	(In € billion)	(In percentage) <sup>(1)</sup>	(In € billion)	(In percentage) <sup>(1)</sup>	
Civil sector	402.0	89%	355.3	89%	334.5	90%	
Defence sector	47.2	11%	43.1	11%	38.6	10%	
Total	449.2	100%	398.4	100%	373.1	100%	

(1) Including "Eliminations".

# 2.1.3.3 EBIT by Business Segment

(In €million)	2022	2021	2020
Airbus	4,800	4,175	(1,330)
Airbus Helicopters	639	535	455
Airbus Defence and Space	(118)	568	408
Subtotal segmental EBIT	5,321	5,278	(467)
Eliminations	4	64	(43)
Total	5,325	5,342	(510)

**2022 compared to 2021.** The Company's consolidated EBIT remained stable at  $\in$  5.3 billion for both 2022 and 2021, mainly driven by Airbus.

Airbus' EBIT increased from  $\in$ 4.2 billion for 2021 to  $\in$ 4.8 billion for 2022. This mainly reflects the higher commercial aircraft deliveries and is supported by some non-recurring elements related to the re-measurement of past service cost in the retirement obligations, the release of compliance-related provisions and a positive foreign exchange impact, partly offset by contract-related provisions and exceptional premium granted to employees. In 2021, it included the release of COVID-related provisions, including restructuring provision.

Airbus Helicopters' EBIT increased from €535 million for 2021 to €639 million for 2022, mainly driven by higher services and programme execution. It also included the positive impact related to retirement obligations.

Airbus Defence and Space's EBIT decreased from €568 million for 2021 to €-118 million for 2022, reflecting the impairment related to the loss of two Pleiades Neo satellites in December and to delays on the Ariane 6 launcher, as well as the impact of updated assumptions in the A400M programme, including inflation and risks related to the remaining SOC3 contractual development milestones to be achieved. This was partly offset by higher volume in Military Aircraft, the ramp-up in Eurodrone and the positive impact related to retirement obligations.

**2021 compared to 2020.** The Company's consolidated EBIT increased from  $\in$ -0.5 billion for 2020 to  $\in$ 5.3 billion for 2021, mainly driven by Airbus.

Airbus' EBIT increased from  $\in$ -1.3 billion for 2020 to  $\in$ 4.2 billion for 2021. This mainly reflects the higher commercial aircraft deliveries, effort on cost containment and competitiveness as well as the release of COVID-related provisions in 2021 compared to the recording of charges triggered by the COVID-19 pandemic in 2020, including restructuring provision.

Airbus Helicopters' EBIT increased from €455 million for 2020 to €535 million for 2021, mainly driven by support and services, programme execution and cost focus.

Airbus Defence and Space's EBIT increased from  $\notin$  408 million for 2020 to  $\notin$  568 million for 2021, reflecting continued cost containment. Additionally, it includes the gain recognised for the sale of one of its sites in France to a 50% joint venture of  $\notin$  122 million and higher A400M programme charge.

**Foreign currency impact on EBIT.** In 2022, more than 70% of the Company's revenues are denominated in US dollars with approximately 60% of such currency exposure "naturally hedged" by US dollar-denominated costs. The remainder of costs are incurred primarily in euros and to a lesser extent, pounds sterling. Given the long-term nature of its business cycles (evidenced by its multi-year backlog), the Company covers a significant portion of its net foreign exchange exposure to mitigate the impact of exchange rate fluctuations on its EBIT. Please refer to the "Notes to the IFRS Consolidated Financial Statements – Note 38: Financial Instruments" and see "– Risk Factors – 1. Financial Market Risks – Foreign Currency Exposure" and "– 2.1.2.5 Foreign Currency Translation".

In order to do so, the Company primarily uses two mechanisms:

- Financial instruments represented by the hedge portfolio, made of foreign exchange derivative contracts, which constitutes the main means of minimising the impact of exchange rate fluctuations on Company's profit.
- Euro conversion, on an exceptional basis and at the specific request of the customers. It consists of the conversion of the full or partial payment from US dollar into euro based on an agreed conversion rate and is accounted for in the IFRS Consolidated Financial Statements as a contract in euros.

In addition to the impact that coverage activities have on the Company's EBIT, the latter is also affected by the impact of revaluation of certain assets and liabilities at the closing rate and the impact of natural hedging.

Since 2022 and going-forward, the Company has presented its matured hedge portfolio and euro conversion on a blended basis and therefore blended rates reflect both the EBIT impact of hedge rates of the US dollar hedge portfolio and euro conversions.

During 2022, US\$20.3 billion of forwards matured and euro conversion realised at an average blended rate of  $\notin$ /US\$1.22.

During 2021, US\$21.8 billion of forwards matured and euro conversion realised at an average blended rate of  $\in$ /US\$1.21, as compared to  $\in$ /US\$1.20 in 2020.

# 2.1.3.4 EBIT Adjusted

The Company uses an alternative performance measure **EBIT Adjusted** as a key indicator capturing the underlying business margin by excluding material charges or profits caused by movements in provisions related to programmes, restructurings or foreign exchange impacts as well as capital gains/losses from the disposal and acquisition of businesses.

The following table reconciles the Company's EBIT with its EBIT Adjusted.

(In €million)	2022	2021	2020
EBIT	5,325	5,342	(510)
PDP mismatch / BS revaluation	(308)	38	480
A380 programme	(28)	(274)	385
A400M charge	477	212	63
Compliance costs	75	65	87
Non-current assets disposal <sup>(1)</sup>	0	(122)	0
M&A impact	(4)	0	2
Restructuring <sup>(2)</sup>	62	(163)	1,199
Payments by suppliers	0	(234)	0
Others	28	1	0
EBIT Adjusted	5,627	4,865	1,706

(1) Included gain from divestment of one of its sites in France to a 50% joint venture in 2021.

(2) Included Aerostructures transformation costs (€0.1 billion) in 2022, release of restructuring provision (€0.2 billion) in 2021 initially recognised in 2020 (€1.2 billion).

# 2.1.3.5 EBIT Adjusted by Business Segment

(In €million)	2022	2021	2020
Airbus	4,600	3,570	618
Airbus Helicopters	639	535	471
Airbus Defence and Space	384	696	660
Subtotal segmental EBIT Adjusted	5,623	4,801	1,749
Eliminations	4	64	(43)
Total	5,627	4,865	1,706

# 2.1.4 Results of Operations

The following table summarises the Company's IFRS Consolidated Income Statements for the past three years:

(In €million)	2022	2021	2020
Revenue	58,763	52,149	49,912
Cost of sales	(48,192)	(42,518)	(44,250)
Gross margin	10,571	9,631	5,662
Selling and administrative expenses	(2,240)	(2,052)	(2,140)
Research and development expenses	(3,079)	(2,746)	(2,858)
Other income	471	594	132
Other expenses	(590)	(201)	(1,458)
Share of profit from investments accounted for under the equity method and other income from investments	192	116	152
Profit (Loss) before finance costs and income taxes	5,325	5,342	(510)
Interest result	(232)	(246)	(271)
Other financial result	(18)	(69)	(349)
Income taxes	(939)	(853)	(39)
Profit (Loss) for the period	4,136	4,174	(1,169)
Attributable to			
Equity owners of the parent (Net income)	4,247	4,213	(1,133)
Non-controlling interests	(111)	(39)	(36)
Earnings per share	€	€	€
Basic	5.40	5.36	(1.45)
Diluted	5.39	5.36	(1.45)

# 2.1.4.1 Revenues

The following table presents a breakdown of the Company's revenues by Business segment for the past three years:

2022	2021	2020
41,428	36,164	34,250
7,048	6,509	6,251
11,259	10,186	10,446
59,735	52,859	50,947
(972)	(710)	(1,035)
58,763	52,149	49,912
	11,259 <b>59,735</b> (972)	41,428         36,164           7,048         6,509           11,259         10,186 <b>59,735 52,859</b> (972)         (710)

Revenues increased by 12.7%, from  $\in$  52.1 billion for 2021 to  $\in$  58.8 billion for 2022. The increase is mainly driven by higher aircraft deliveries of 661 aircraft (in 2021: 611 aircraft) and higher

contributions from Airbus Defence and Space and Airbus Helicopters. It also reflects a positive foreign exchange impact at Airbus.

For 2021, revenues increased by 4.5%, from €49.9 billion for 2020 to €52.1 billion for 2021. The increase was mainly driven by Airbus, reflecting higher aircraft deliveries partly offset by an unfavourable foreign exchange impact.

#### **Revenue by Geographical Areas**

		2022		2021		2020	
	(In € billion)	(In percentage) <sup>(1)</sup>	(In € billion)	(In percentage) <sup>(1)</sup>	(In € billion)	(In percentage) <sup>(1)</sup>	
Asia/Pacific	15.4	26.2%	16.0	30.6%	13.1	26.3%	
Europe	24.3	41.3%	19.5	37.4%	20.3	40.7%	
North America	13.5	23.0%	10.5	20.2%	8.7	17.4%	
Other countries <sup>(2)</sup>	5.6	9.5%	6.1	11.8%	7.8	15.6%	
Total	58.8	100%	52.1	100%	49.9	100%	

(1) Percentage of total revenue after eliminations.

(2) Including the Middle East.

#### Airbus

The following table presents a breakdown of deliveries of commercial aircraft by product type for the past three years.

(In units)	2022	2021	2020
A220	53	50	38
A320 Family	516	483	446
A330	32	18(2)	19
A350	60 <sup>(1)</sup>	55	59
A380	0	5	4
Total	661	611	566

(1) After a reduction of two aircraft previously recorded as sold in December 2021 for which a transfer was not possible due to international sanctions against Russia. (2) Two A330s delivered on operating lease.

Airbus' revenues increased by 14.4%, from  $\in$  36.2 billion for 2021 to  $\in$  41.4 billion for 2022. This reflected higher aircraft deliveries of 661 aircraft (compared to 611 deliveries in 2021) and a positive foreign exchange impact.

For 2021, Airbus' revenues increased by 5.6%, from  $\in$  34.3 billion for 2020 to  $\in$  36.2 billion for 2021. This reflected higher deliveries of 611 aircraft (compared to 566 deliveries in 2020), partly offset by an unfavourable foreign exchange impact.

### **Airbus Helicopters**

The following table presents a breakdown of deliveries of helicopters by product type for the past three years.

(In units)	2022	2021	2020
Light	167	159	123
Medium	123	121	126
Heavy	54	58	50
thereof NH90	28	27	28
Tiger	0	0	1
Total	344	338	300

Airbus Helicopters' revenues amounted to  $\in$ 7.0 billion in 2022 (2021:  $\in$ 6.5 billion). This increase reflected growth in services and a favourable mix in programmes.

Airbus Helicopters' revenues amounted to  $\in 6.5$  billion in 2021 (2020:  $\in 6.3$  billion). This increase reflected growth in services and higher deliveries of 338 units (2020: 300 units), including the first H160.

2. Management's Discussion and Analysis of Financial Condition and Results of Operations /

### Airbus Defence and Space

The following table presents a breakdown of deliveries of Airbus Defence and Space by product type for the past three years.

(In units)	2022	2021	2020
A400M	10	8	9
A330 MRTT (Tanker)	5	5	4
Light & Medium aircraft	13	9	10
Telecom satellites	5	3	1
Total	33	25	24

Airbus Defence and Space's revenues amounted to  $\in$  11.3 billion in 2022 (2021:  $\in$  10.2 billion). The increase is mainly driven by higher volume in Military Aircraft and Eurodrone.

Airbus Defence and Space's revenues amounted to  $\in 10.2$  billion in 2021 (2020:  $\in 10.4$  billion). The decrease was mainly driven by Military Aircraft, partially offset by Space Systems.

# 2.1.4.2 Cost of Sales

Cost of sales increased by 13.3% from €42.5 billion for 2021 to €48.2 billion for 2022. It mainly reflects the higher deliveries and additional losses recognised on the A400M programme of €0.5 billion.

For 2021, cost of sales decreased by 3.9% from  $\in$  44.3 billion for 2020 to  $\in$  42.5 billion for 2021. It mainly reflects in 2021 continued cost containment and the release of COVID-related provisions while 2020 was impacted by charges recorded in response to the COVID-19 pandemic.

# 2.1.4.3 Selling and Administrative Expenses

For 2022, selling and administrative expenses increased from  ${\in}2.1$  billion for 2021 to  ${\in}2.2$  billion for 2022.

Selling and administrative expenses remained stable at  ${\in}2.1$  billion for both 2021 and 2020.

# 2.1.4.4 Research and Development Expenses

Research and development expenses increased by 14.8%, from  $\in 2.7$  billion for 2021 to  $\in 3.1$  billion for 2022. In addition, an amount of  $\in 319$  million of development costs has been capitalised, mainly linked to Airbus programmes. See "-2.1.2.2 Capitalised Development Costs".

For 2021, research and development expenses decreased by 3.9%, from  $\in$ 2.9 billion for 2020 to  $\in$ 2.7 billion for 2021. In addition, an amount of  $\in$ 152 million of development costs has been capitalised, mainly linked to Defence and Space programmes. See "– 2.1.2.2 Capitalised Development Costs".

# 2.1.4.5 Other Income and Other Expenses

Other income and other expenses typically include gains and losses on disposals of investments, of fixed assets and income from rental properties.

Other income and other expenses was  $\in$ -119 million net as compared to  $\in$ 393 million net for 2021. The decrease includes the impact of  $\in$ -437 million partly offset by an insurance income of  $\in$ 200 million both linked to the launch failure of the two satellites Pléiades Neo 5 and 6 in December 2022. In 2021, it included a restructuring provision release of  $\in$ 207 million and the gain of  $\in$ 122 million for the divestment of one of its sites to a joint venture.

For 2021, other income and other expenses was €393 million net as compared to €-1,326 million net for 2020. The increase includes the gain of €122 million for the divestment of one of its sites in France to a 50% joint venture. In 2020, it included the COVID-related restructuring provision.

### 2.1.4.6 Share of Profit from Investments Accounted for under the Equity Method and Other Income from Investments

Share of profit from investments accounted for under the equity method and other income from investments principally include results from companies accounted for under the equity method and the dividends attributable to unconsolidated investments. Please refer to the "Notes to the IFRS Consolidated Financial Statements – Note 10: Investments Accounted for under the Equity Method" and "– Note 16: Share of Profit from Investments Accounted for under the Equity Method and Other Income from Investments".

The Company recorded  $\in$  192 million in share of profit from investments accounted for under the equity method and other income from investments as compared to  $\in$  116 million for 2021 and  $\in$  152 million for 2020.

02

# 2.1.4.7 Interest Result

Interest result reflects the net of interest income and expense arising from financial assets and liabilities, including the interest expense on refundable advances provided by European governments to finance R&D activities. Please refer to the "Notes to the IFRS Consolidated Financial Statements – Note 17: Total Financial Result".

The Company recorded a net interest expense of  $\in$  -232 million, as compared to  $\in$  -246 million for 2021 and  $\in$  -271 million for 2020.

# 2.1.4.8 Other Financial Result

Other financial result includes the impact from the revaluation of financial instruments, the effect of foreign exchange valuation of monetary items and the unwinding of discounted provisions. Please refer to the "Notes to the IFRS Consolidated Financial Statements – Note 17: Total Financial Result" and "– Note 26: Other Financial Assets and Other Financial Liabilities".

Other financial result changed from  $\in$ -69 million for 2021 to  $\in$ -18 million for 2022. This is mainly driven by the revaluation of certain equity investments and a net positive impact from the revaluation of financial instruments partly offset by the negative impact from the foreign exchange valuation of monetary items.

For 2021, other financial result changed from  $\notin$ -349 million for 2020 to  $\notin$ -69 million for 2021. This is driven by the positive impact from the revaluation of certain equity investments, compensated by a negative impact from the revaluation of financial instruments. In 2020, it included the European governments' refundable advances impact related to the A350 programme.

# 2.1.4.9 Income Taxes

Income tax expense was  $\in$ -939 million for 2022 as compared to  $\in$ -853 million for 2021, and corresponds to an effective income tax rate of 19%. The higher tax expense was mainly driven by higher net valuation allowances and lower positive impacts from tax risk updates in 2022 as compared to 2021.

For 2021, income tax expense was  $\in$  -853 million as compared to  $\in$  -39 million for 2020, and corresponds to an effective income tax rate of 17%. The higher tax expense was mainly driven by the income before tax in 2021 of  $\in$  5,027 million as compared to the loss before tax in 2020 of  $\in$  -1,130 million, partly compensated by a net release of deferred tax asset impairments mainly due to an updated business outlook in 2021 in comparison to deferred tax impairments in 2020. Management will continue to assess its tax contingencies going forward, whose outcome could result in further financial impacts.

Please refer to the "Notes to the IFRS Consolidated Financial Statements – Note 18: Income Taxes".

# 2.1.4.10 Non-Controlling Interests

For 2022, loss for the period attributable to non-controlling interests was  $\in$ -111 million, as compared to loss of  $\in$ -39 million for 2021.

# 2.1.4.11 Profit for the Period Attributable to Equity Owners of the Parent (Net Income)

As a result of the factors discussed above, the Company recorded a net income of  $\notin$ 4,247 million for 2022, as compared to the net income of  $\notin$ 4,213 million for 2021.

# 2.1.4.12 Earnings per Share

Basic earnings were €5.40 per share in 2022, as compared to €5.36 per share in 2021. The denominator used to calculate earnings per share was 787,080,579 shares (2021: 785,326,074), reflecting the weighted average number of shares outstanding during the year. In 2020, the Company reported basic earnings of €-1.45 per share, based on a denominator of 783,178,191 shares.

	2022	2021	2020
Profit (Loss) for the period attributable to equity owners of the parent (Net income)	€4,247 million	€4,213 million	€(1,133) million
Weighted average number of ordinary shares	787,080,579	785,326,074	783,178,191
Basic earnings per share	€5.40	€5.36	€(1.45)

Diluted earnings were €5.39 per share in 2022, as compared to €5.36 per share in 2021. The denominator used to calculate diluted earnings per share was 787,753,485 (2021: 785,761,995). In 2022, LTIP 2022 plan has been excluded from the calculation because of its antidilutive effect. As there was a net loss in 2020, the effect of potentially dilutive ordinary shares is anti-dilutive.

	2022	2021	2020
Profit (Loss) for the period attributable to equity owners of the parent (Net income), adjusted for diluted calculation	€4,247 million	€4,213 million	€(1,133) million
Weighted average number of ordinary shares (diluted)	787,753,485	785,761,995	783,178,191
Diluted earnings per share	€5.39	€5.36	€(1.45)

For further information, please refer to the "Notes to the IFRS Consolidated Financial Statements - Note 19: Earnings per Share".

# 2.1.5 Changes in Total Equity (Including Non-Controlling Interests)

The following table sets forth a summary of the changes in total equity for the period 1 January 2022 through 31 December 2022.

(In € million)	
Balance at 1 January 2022	9,486
Profit for the period	4,136
Other comprehensive income	237
thereof foreign currency translation adjustments	123
Capital increase	127
Cash distribution to Airbus SE shareholders / Dividends paid to non- controlling interests	(1,182)
Equity transactions (IAS 27)	86
Share-based payment (IFRS 2)	115
Change in treasury shares	(23)
Balance at 31 December 2022	12,982

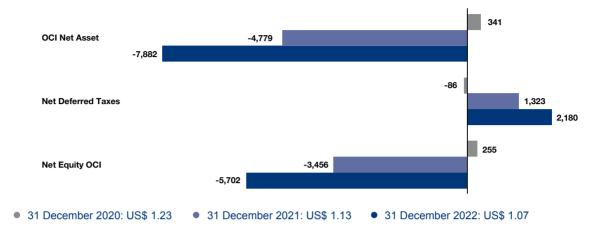
The number of shares issued as of 31 December 2022 was 788,205,008. Please refer to the "Airbus SE IFRS Consolidated Financial Statements – IFRS Consolidated Statements of Changes in Equity for the years ended 31 December 2022 and 2021" and to the "Notes to the IFRS Consolidated Financial Statements – Note 35: Total Equity".

# 2.1.5.1 Cash Flow Hedge Related Impact on AOCI

As of 31 December 2022, the notional amount of the Company's portfolio of outstanding cash flow hedges amounted to US\$76.4 billion, hedged against the euro and the pound sterling. The year-end mark to market valuation of this portfolio resulted in a negative pre-tax accumulated other comprehensive income ("**AOCI**") valuation change of €-3.1 billion as of 31 December 2022 compared to 31 December 2021, based on a closing rate of €/US\$1.07 as compared to a negative pre-tax AOCI valuation change of €-5.1 billion as of 31 December 2021 compared to 31 December 2020, based on a closing rate of €/US\$1.13. For further information on the measurement of the fair values of financial instruments, please refer to the "Notes to the IFRS Consolidated Financial Statements – Note 38: Financial Instruments".

Positive pre-tax mark to market values of cash flow hedges are included in other financial assets, while negative pre-tax mark to market values of cash flow hedges are included in other financial liabilities. Year-to-year changes in the mark to market value of effective cash flow hedges are recognised as adjustments to AOCI. These adjustments to AOCI are net of corresponding changes to deferred tax assets (for cash flow hedges with negative mark to market valuations) and deferred tax liabilities (for cash flow hedges with positive mark to market valuations). The following graphic presents the cash flow hedge related movements in AOCI over the past three years. The mark to market of the backlog is not reflected in the accounts whereas the mark to market of the hedge book is reflected in AOCI.

#### CASH FLOW HEDGE RELATED MOVEMENTS IN AOCI IN € MILLION (BASED ON YEAR-END EXCHANGE RATES)<sup>(1)</sup>



(1) Cash flow hedge in AOCI in total equity (including non-controlling interests).

As a result of the negative change in the fair market valuation of the cash flow hedge portfolio in 2022, AOCI amounted to a net liability of  $\in$ -7.9 billion for 2022, as compared to a net liability of  $\in$ -4.8 billion for 2021. The corresponding  $\in$ +0.9 billion tax effect led to a net deferred tax asset of  $\in$ 2.2 billion as of 31 December 2022 as compared to a net deferred tax asset of  $\in$ 1.3 billion as of 31 December 2021.

For further information, please refer to the "Notes to the IFRS Consolidated Financial Statements – Note 38.5: Financial Instruments – Derivative Financial Instruments and Hedge Accounting Disclosure".

### 2.1.5.2 Foreign Currency Translation Adjustment Impact on AOCI

The €123 million currency translation adjustment related impact on AOCI in 2022 mainly reflects the effect of the variations of the US dollar and the pound sterling.

# 2.1.6 Liquidity and Capital Resources

The Company's objective is to generate sufficient operating cash flow in order to invest in its growth and future expansion, honour the Company's dividend policy and maintain financial flexibility while retaining its credit rating and competitive access to capital markets.

The Company defines its consolidated net cash position as the sum of (i) cash and cash equivalents and (ii) securities, minus (iii) financing liabilities, plus or minus (iiii) interest rate contracts related to fair value hedges (all as recorded in the Consolidated Statement of Financial Position). Net cash position is an alternative performance measure and an indicator that allows the Company to measure its ability to generate sufficient liquidity to invest in its growth and future expansion, honour its dividend policy and maintain financial flexibility. The net cash position as of 31 December 2022 was  $\in$  9.4 billion ( $\notin$ 7.7 billion as of 31 December 2021).

As of 31 December 2022, the total liquidity amounted to  $\in$  31.6 billion and it was secured by the  $\in$  23.6 billion gross cash and the  $\in$ 8 billion sustainability-linked Revolving Syndicated Credit Facility signed on 5 July 2022 which cancels and replaces

the €6 billion Revolving Syndicated Credit Facility signed in 2020. This facility incorporates an adjustment mechanism that links the applicable margin of the facility (which can go either up or down) to the achievement of annual targets for two selected sustainability key performance indicators related to environmental rating and health & safety. The Company can raise further liquidity through its €12 billion Euro Medium Term Note programme (of which €8 billion have already been issued), its €11 billion Negotiable European Commercial Paper programme, its €4 billion Euro Commercial Paper programme and its \$3 billion US commercial paper programme. See "- Risk Factors - 1. Financial Market Risks - Liquidity" and "- 2.1.6.3 Financing Liabilities". Please also refer to the "Notes to the IFRS Consolidated Financial Statements - Note 37: Net Cash" and "- Note 38.1: Financial Instruments - Financial Risk Management". The factors affecting the Company's cash position, and consequently its liquidity risk, are discussed below.

For information on Airbus SE's credit ratings, please refer to the "Notes to the IFRS Consolidated Financial Statements – Note 36: Capital Management".

# 2.1.6.1 Cash Flows

The Company generally finances its manufacturing activities and product development programmes, and in particular the development of new commercial aircraft, through a combination of flows generated by operating activities, customer advances, risk-sharing partnerships with subcontractors and European governments' refundable advances. In addition, the Company's military activities benefit from government-financed research and development contracts. If necessary, the Company may raise funds in the capital markets.

The following table sets forth the variation of the Company's consolidated net cash position over the periods indicated.

(In €million)	2022	2021	2020
Net Cash position at 1 January <sup>(1)</sup>	7,740	4,724	12,770
Gross Cash Flow from operations <sup>(2)</sup>	5,512	4,078	3,061
Changes in other operating assets and liabilities (working capital) <sup>(3)</sup>	1,421	984	(8,197)
Cash used for investing activities <sup>(4)</sup>	(2,609)	(1,551)	(2,226)
thereof industrial capital expenditures	(2,464)	(1,928)	(1,759)
Free Cash Flow <sup>(5)</sup>	4,324	3,511	(7,362)
thereof M&A transactions	(210)	(32)	(551)
Free Cash Flow before M&A <sup>(6)</sup>	4,534	3,543	(6,811)
thereof Cash Flow from customer financing (net)	(146)	28	124
Free Cash Flow before customer financing	4,470	3,483	(7,486)
Free Cash Flow before M&A and customer financing	4,680	3,515	(6,935)
Cash distribution to shareholders / non-controlling interests	(1,181)	0	0
Contribution to plan assets of pension schemes <sup>(7)</sup>	(601)	(533)	(314)
Changes in capital and non-controlling interests	145	138	89
Change in treasury shares / share buyback	(36)	(22)	(4)
Change in liability for puttable instruments	135	0	0
Others <sup>(8)</sup>	(1,095)	(78)	(455)
Net Cash position at 31 December <sup>(1)</sup>	9,431	7,740	4,724

(1) The Company has decided to refine the net cash definition to include interest rate contracts related to fair value hedges which is also reflected in the 2022 balance.

(2) Represents cash provided by operating activities, excluding (i) changes in other operating assets and liabilities (working capital), (ii) contribution to plan assets of pension schemes and (iii) realised foreign exchange results on treasury swaps (€-44 million in 2022, €27 million in 2021, €70 million in 2020). It is an alternative performance measure and an indicator used to measure its operating cash performance before changes in other operating assets and liabilities (working capital).

(3) Including customer financing, excluding some perimeter change impacts from changes in consolidation.

(4) Does not reflect change in securities (net investment of €-344 million in 2022, net investment of €-1,186 million in 2021, net disposal of €6,303 million in 2020), which are classified as cash and not as investments solely for the purposes of this net cash presentation. Excluding bank activities.

(5) Does not reflect change of securities, change in cash from changes in consolidation, contribution to plan assets of pension schemes and realised foreign exchange results on treasury swaps. Excluding bank activities. Free Cash Flow is an alternative performance measure and key indicator that reflects the amount of cash flow generated from operations after cash used in investing activities.

(6) Free Cash Flow before M&A refers to Free Cash Flow adjusted for net proceeds from disposals and acquisitions. It is an alternative performance measure and key indicator that reflects Free Cash Flow excluding those cash flows from the disposal and acquisition of businesses.

(7) In 2020, thereof €331 million contributions for retirement and deferred compensation plans.

(8) Including both fair value and foreign exchange impacts on securities and financing liabilities.

The net cash position as of 31 December 2022 was €9.4 billion, a 21.8% increase from 31 December 2021. It includes payments received in advance from certain customers and payments made to suppliers in anticipation. Please see further details below.

### **Gross Cash Flow from Operations**

Gross Cash Flow from operations is an alternative performance measure and an indicator used by the Company to measure its operating cash performance before changes in working capital. Gross Cash Flow from operations increased to  $\in$  5.5 billion for 2022, which mainly reflects EBIT Adjusted.

# Changes in Other Operating Assets and Liabilities (Working Capital)

Changes in other operating assets and liabilities (working capital), comprises inventories, trade receivables, contract assets and contract liabilities (including customer advances), trade liabilities, and other assets and other liabilities. They resulted in a positive working capital variation of  $\notin$  1.4 billion for 2022, *versus* a positive impact of  $\notin$  1.0 billion for 2021.

In 2022, the contributors to the positive working capital variation from 2021 to 2022 were the change in contract assets and contract liabilities ( $\in$ +5.6 billion), mainly due to a positive phasing impact from contracts assets and liabilities reflecting higher advance payments and a positive impact from net payments made to suppliers in anticipation, the change in trade liabilities ( $\in$ +3.1 billion), which reflected higher volume and payment terms increase linked to certain agreements reached with suppliers, and the change in trade receivables ( $\notin$ +0.5 billion). This was partially offset by the change in inventories ( $\notin$ -5.6 billion), which reflected the inventory build up to support ramp up and the higher advance payments made to suppliers, and the change in other assets and liabilities ( $\notin$ -2.3 billion).

**European governments' refundable advances.** As of 31 December 2022, total European governments' refundable advances liabilities, recorded on the statement of Financial Position in the line items "non-current other financial liabilities" and "current other financial liabilities" due to their specific nature, amounted to  $\in$  3.9 billion, including accrued interest.

European governments' refundable advances (net of reimbursements) remained stable in 2022 as compared to 2021. Please refer to the "Notes to the IFRS Consolidated Financial Statements – Note 26: Other Financial Assets and Other Financial Liabilities".

#### **Cash Used for Investing Activities**

Management categorises cash used for investing activities into three components: (i) industrial capital expenditure, (ii) M&A transactions and (iii) others. Cash used for investing activities amounted to  $\in$  -2.6 billion for 2022, to  $\in$  -1.6 billion for 2021, and to  $\in$  -2.2 billion for 2020.

**Capital expenditure.** Capital expenditure includes productrelated development costs that are capitalised in accordance with IAS 38. See "- 2.1.2.2 Capitalised development costs".

Capital expenditure (investments in property, plant and equipment and intangible assets) amounted to  $\notin$ -2.5 billion for 2022,  $\notin$ -1.9 billion for 2021 and  $\notin$ -1.8 billion for 2020.

In 2020, the decrease of capital expenditure reflected the prioritisation of projects.

**M&A transactions.** In 2022, the  $\in$ -0.2 billion figure mostly relates to the acquisition of 100% of the shares of ZF Luftfahrttechnik GmbH. ZF Luftfahrttechnik was subsequently renamed Airbus Helicopters Technik GmbH.

In 2021, there were no significant M&A transactions.

In 2020, the €-0.6 billion figure mostly relates to the acquisition of Bombardier's additional 29.64% shares in Airbus Canada.

Please refer to the "Notes to the IFRS Consolidated Financial Statements – Note 9: Acquisitions and Disposals".

**Other disposals.** In 2021, the Company divested to a 50% joint venture one of its sites in France. The Company received a consideration of  $\in$  310 million.

Please refer to the "Notes to the IFRS Consolidated Financial Statements – Note 9: Acquisitions and Disposals".

### Free Cash Flow

The Company defines Free Cash Flow as the sum of (i) cash provided by operating activities and (ii) cash used for investing activities, minus (iii) change of securities, (iv) contribution to plan assets of pension schemes, (v) realised foreign exchange results on treasury swaps and (vi) Airbus Bank activities. It is an alternative performance measure and key indicator which allows the Company to measure the amount of Cash Flow generated from operations after cash used in investing activities. As a result of the factors discussed above, Free Cash Flow amounted to  $\notin$ 4.3 billion for 2022 as compared to  $\notin$ 3.5 billion for 2021 and  $\notin$ -7.4 billion for 2020.

### Free Cash Flow before M&A

Free Cash Flow before mergers and acquisitions refers to Free Cash Flow adjusted for net proceeds from disposals and acquisitions. It is an alternative performance measure and key indicator that reflects Free Cash Flow excluding those Cash Flows resulting from acquisitions and disposals of businesses.

# Free Cash Flow before M&A and Customer Financing

Free Cash Flow before M&A and customer financing refers to Free Cash Flow before mergers and acquisitions adjusted for Cash Flow related to aircraft financing activities. It is an alternative performance measure and indicator that may be used occasionally by the Company in its financial guidance, especially when there is higher uncertainty around customer financing activities.

#### Cash Distribution to Shareholders / Non-Controlling Interests

For the fiscal year 2022, the Company's Board of Directors proposes a cash distribution to shareholders of  $\in$  1.80 per share. The proposed payment date is 27 April 2023.

For the fiscal year 2021, the Company's Board of Directors proposed a cash distribution to shareholders of  $\in$  1.50 per share and cash distribution to shareholders amounted to  $\in$  -1.2 billion in 2022.

Given the global business environment, there was no cash distribution to shareholders proposed for the fiscal year 2020. This decision aimed at strengthening the Company's financial resilience by protecting the net cash position and supporting its ability to adapt as the situation evolved. On 23 March 2020, the Company decided to withdraw the €-1.3 billion cash distribution to shareholders initially proposed for the fiscal year 2019, in response to the COVID-19 pandemic. Consequently, there was no cash distribution to shareholders in 2020.

# Contribution to Plan Assets of Pension Schemes

The cash outflows of €-0.6 billion, €-0.5 billion and €-0.3 billion in 2022, 2021 and 2020, respectively, primarily relate to contributions to the Contractual Trust Arrangements ("CTA") in Germany for allocating and generating pension plan assets in accordance with IAS 19, the German relief fund, as well as to pension schemes and plan assets in the UK, Canada and to French benefit funds. Please refer to the "Notes to the IFRS Consolidated Financial Statements – Note 32: Post-Employment Benefits".

### Change in Treasury Shares / Share Buyback

Change in treasury shares amounted to €-36 million for 2022, to €-22 million for 2021 and to €-4 million for 2020. As of 31 December 2022 and 2021, the Company held 647,500 and 454,735 treasury shares, respectively.

# 2.1.6.2 Cash and Cash Equivalents and Securities

The cash and cash equivalents and securities portfolio of the Company is invested mainly in non-speculative financial instruments, mostly highly liquid, such as certificates of deposit, overnight deposits, commercial papers, other money market instruments and bonds. Please refer to the "Notes to the IFRS Consolidated Financial Statements – Note 38.1: Financial Instruments – Financial Risk Management".

practice (among others, this includes mainly France, Germany, Spain, the Netherlands, the UK and the US). The cash pooling system enhances management's ability to assess reliably and instantaneously the cash position of each subsidiary within the Company and enables management to allocate cash optimally within the Company depending upon shifting short-term needs.

For further information, please refer to the "Notes to the IFRS

Consolidated Financial Statements - Note 37.3: Net Cash -

mostly through finance leases and secured loans and if deemed

necessary through operating lease structures. Nevertheless,

the Company intends to keep the amount as low as possible.

Dedicated and experienced teams structure such financing

transactions and closely monitor total finance and asset value

exposure of the Company and its evolution in terms of quality,

volume and intensity of cash requirements. The Company

aims to structure all financing it provides to customers in line with market-standard contractual terms so as to facilitate any

subsequent sale or reduction of such exposure.

Financing Liabilities".

The Company has a partially automated cross-border and

domestic cash pooling system in all countries with major

group presence and whenever country regulations allow such

# 2.1.6.3 Financing Liabilities

The outstanding balance of the Company's consolidated financing liabilities decreased from  $\notin$  15.0 billion as of 31 December 2021 to  $\notin$  12.8 billion as of 31 December 2022. The decrease is mainly due to the decrease in the value of bonds linked to higher interest rates and a  $\notin$ 1 billion bond buyback performed in June 2022.

# 2.1.6.4 Sales Financing

The Company favours cash sales and encourages independent financing by customers, in order to avoid retaining credit or asset risk in relation to delivered products. However, in order to support product sales, primarily at Airbus and Airbus Helicopters, the Company may agree to participate in the financing of customers, on a case-by-case basis, directly or through guarantees provided to third parties.

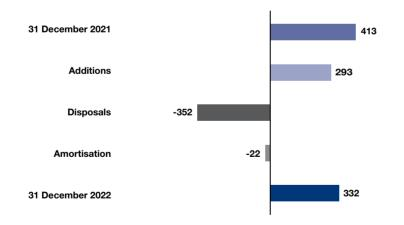
The financial markets remain unpredictable, which may cause the Company to increase its future outlays in connection with customer financing of commercial aircraft and helicopters,

#### Evolution of Airbus Gross Exposure during 2022 in US\$ million

Airbus gross customer financing exposure as of 31 December 2022 is distributed directly over 17 aircraft, operated by approximately five airlines. In addition, the level of exposure may include other aircraft-related assets, such as spare parts.

Over the last three years (2020 to 2022), the average number of aircraft delivered in respect of which direct financing support has been provided by Airbus amounted to approximately 1% of the average number of deliveries over the same period, *i.e.* nine aircraft financed per year out of 613 deliveries per year on average. Airbus Helicopters' gross customer financing exposure amounted to  $\in$  33 million as of 31 December 2022. This exposure is distributed over 12 helicopters, operated by approximately six companies.

For further information, please refer to the "Notes to the IFRS Consolidated Financial Statements – Note 28: Sales Financing Transactions".



2. Management's Discussion and Analysis of Financial Condition and Results of Operations / 2.2 Financial Statements

# 2.2 Financial Statements

The Company's IFRS Consolidated Financial Statements for the year ended 31 December 2022, together with the related notes, appendices and independent auditors' report, shall be deemed to be incorporated in and form part of this Universal Registration Document.

In addition, the following documents shall be deemed to be incorporated by reference in and form part of this Universal Registration Document:

- The IFRS Consolidated Financial Statements for the year ended 31 December 2021, together with the related notes, appendices and independent auditors' report, as incorporated by reference in the <u>Registration Document</u> filed in English with the AFM on 6 April 2022 without prior approval and filed in English with the Chamber of Commerce of The Hague.
- The IFRS Consolidated Financial Statements for the year ended 31 December 2020, together with the related notes, appendices and independent auditors' report, as incorporated by reference in the Registration Document filed in English with the AFM on 26 March 2021 without prior approval and filed in English with the Chamber of Commerce of The Hague.

Copies of the AFM-filed documents are available free of charge upon request in English at the registered office of the Company and on **www.airbus.com** (Investors > Financial Results & Annual Reports).

The above-mentioned Financial Statements are also available in English for inspection at the Chamber of Commerce of The Hague.

# 2.3 Statutory Auditor Fees

Please refer to the "Notes to the IFRS Consolidated Financial Statements - Note 40: Auditor Fees".

# 2.4 Information Regarding the Statutory Auditors

	Date of first appointment	Expiration of current term of office <sup>(1)</sup>
Ernst & Young Accountants LLP Boompjes 258 – 3011 XZ Rotterdam Postbus 488 – 3000 AL Rotterdam The Netherlands		
Represented by N.M. Pul	28 April 2016	19 April 2023

(1) A resolution will be submitted to the Annual General Meeting of Shareholders in 2023, in order to appoint Ernst & Young Accountants LLP as the Company's auditors for the 2023 financial year.

**Ernst & Young Accountants LLP** has a licence from the AFM to perform statutory audits for Public Interest Entities and its representative is member of the NBA (*Koninklijke Nederlandse Beroepsorganisatie van Accountants – the Royal Netherlands Institute of Chartered Accountants*). The NBA is the professional body for accountants in the Netherlands.

2. Management's Discussion and Analysis of Financial Condition and Results of Operations /



# 03

# General Description of the Company and its Share Capital

3.1	General Description of the Company	182
3.1.1	Commercial and Corporate Names, Seat and Registered Office	182
3.1.2	Legal Form	182
3.1.3	Governing Laws and Disclosures	182
3.1.4	Date of Incorporation and Duration of the Company	183
3.1.5	Objects of the Company	184
3.1.6	Commercial and Companies Registry	184
3.1.7	Inspection of Corporate Documents	184
3.1.8	Financial Year	184
3.1.9	Allocation and Distribution of Income	184
3.1.10	General Meetings	185
3.1.11	Disclosure of Holdings	186
3.1.12	Mandatory Disposal	187
3.1.13	Mandatory Offers	188
3.2	General Description of the Share Capital	189
3.2.1	Issued Share Capital	189
3.2.2	Authorised Share Capital	189
3.2.3	Modification of Share Capital or Rights Attached to the Shares	189
3.2.4	Securities Granting Access to the Company's Share Capital	190
3.2.5	Changes in the Issued Share Capital	190
3.3	Shareholdings and Voting Rights	191
3.3.1	Shareholding Structure at the End of 2022	191
3.3.2	Relationships with Principal Shareholders	192
3.3.3	Form of Shares	195
3.3.4	Changes in the Shareholding of the Company	195
3.3.5	Persons Exercising Control over the Company	195
3.3.6	Simplified Group Structure Chart	195
3.3.7	Purchase by the Company of its Own Shares	197
3.4	Dividends	199
3.4.1	Dividends and Cash Distributions Paid	199
3.4.2	Dividend Policy of the Company	199
3.4.3	Unclaimed Dividends	199
3.4.4	Taxation	199

# 3.1 General Description of the Company

# 3.1.1 Commercial and Corporate Names, Seat and Registered Office

Commercial Name: Airbus

Statutory Name: Airbus SE

Registered Office: Mendelweg 30, 2333 CS Leiden, The Netherlands

#### Seat (statutaire zetel): Amsterdam

**Tel:** +31 (0)71 5245 600 **Fax:** +31 (0)71 5232 807

# 3.1.2 Legal Form

The Company is a European public company (*Societas Europaea*), with its corporate seat in Amsterdam, the Netherlands and registered with the Dutch Commercial Register (*Handelsregister*) under number 24288945. The Company's legal identifier (LEI) is MIN079WLOO247M1IL051. As a company operating worldwide, the Company is subject to, and operates under, the laws of each country in which it conducts business.

# 3.1.3 Governing Laws and Disclosures

The Company is governed by the laws of the Netherlands (in particular Book 2 of the Dutch Civil Code and the Dutch Corporate Governance Code) and by its Articles of Association (the "Articles of Association").

The Company is subject to various legal provisions of the Dutch Financial Supervision Act (*Wet op het financieel toezicht*) (the "**WFT**"). In addition, given the fact that its shares are admitted for trading on a regulated market in France, Germany and Spain, the Company is subject to certain laws and regulations in these three jurisdictions. A summary of the main regulations applicable to the Company in relation to information to be made public in these three jurisdictions, as well as the Netherlands, is set out below.

# 3.1.3.1 Periodic Disclosure Obligations

Pursuant to Directive 2004/109/EC on the harmonisation of transparency requirements in relation to information about issuers whose securities are admitted to trading on a regulated market (as amended, the **"Transparency Directive"**), the Company is required to disclose certain periodic and ongoing information (the **"Regulated Information"**).

Pursuant to the Transparency Directive, the Company must disseminate such Regulated Information throughout the European Community in a manner ensuring fast access to such information on a non-discriminatory basis. For this purpose, the Company may use a professional service provider (wire). In addition, Regulated Information must be filed at the same time with the relevant competent market authority. The Company must then ensure that Regulated Information remains publicly available for at least ten years. Finally, Regulated Information must be made available for central storage by a mechanism that is officially designated by the Company's home Member State.

### **Dutch Regulations**

For the purpose of the Transparency Directive, supervision of the Company is effected by the Member State in which it maintains its corporate seat, which is the Netherlands. The competent market authority that assumes final responsibility for supervising compliance by the Company in this respect is the AFM.

Under the Transparency Directive as implemented under Dutch law, the Company is subject to a number of periodic disclosure requirements, such as:

- publishing an Annual Financial Report, together with an audit report drawn up by the Statutory Auditors, within four months after the end of each financial year; and
- publishing a semi-Annual Financial Report, within three months after the end of the first six months of the financial year.

In addition, the Company must file with the AFM, within five days following their adoption by the Company's shareholders, its audited annual Financial Statements (including the consolidated ones), the management report, the Auditors' report and other information related to the Financial Statements.

#### **French Regulations**

In accordance with the requirement set forth in the Transparency Directive to disseminate Regulated Information throughout the European Community, the Company is required to provide simultaneously in France the same information as that provided abroad.

#### **German Regulations**

Due to the listing of the Company's shares in the *Prime Standard* sub-segment of the Regulated Market (*regulierter Markt*) of the Frankfurt Stock Exchange, the Company is subject to certain post-listing obligations as described below. The Company is included *inter alia* in the selection index DAX of *Deutsche Börse AG*.

Pursuant to the Exchange Rules (*Börsenordnung*) of the Frankfurt Stock Exchange, the Company is required to publish consolidated annual and semi-annual Financial Statements as well as consolidated quarterly reports which may be prepared in English only. In addition, pursuant to the Exchange Rules, the Company is required to publish a financial calendar at the beginning of each financial year in German and English. The Company is also required to hold an analysts' meeting at least once per year in addition to the press conference regarding the annual Financial Statements.

#### **Spanish Regulations**

In accordance with the requirement set forth in the Transparency Directive to disseminate Regulated Information throughout the European Community, the Company is required to provide simultaneously in Spain the same information as that provided abroad.

# 3.1.3.2 Ongoing Disclosure Obligations

Pursuant to the Transparency Directive, Regulated Information includes in particular "inside information" as defined pursuant to Article 7 of EU Regulation No. 596-2014 on market abuse (the "**Market Abuse Regulation**" or "**MAR**"). Such information must be disseminated throughout the European Community (see introduction to Section "– 3.1.3.1 Periodic Disclosure Obligations").

Inside information consists of information of a precise nature which has not been made public, relating, directly or indirectly, to one or more issuers or to one or more financial instruments and which, if it were made public, would be likely to have a significant effect on the prices of those financial instruments or on the price of related derivative financial instruments.

Inside information must be disclosed to the markets as soon as possible. However, an issuer may under its own responsibility delay the public disclosure of inside information so as not to prejudice its legitimate interests provided that such delay would not be likely to mislead the public and provided that the issuer is able to ensure the confidentiality of that information.

### **Dutch Regulations**

Following the implementation of the Transparency Directive into Dutch law, the Company must publicly disclose Regulated Information and also file Regulated Information with the AFM, which will keep all relevant Regulated Information in a publicly available register. The Company will, whenever it discloses inside information pursuant to applicable mandatory law as part of the Regulated Information, disclose and disseminate throughout the European Community any such information.

Under Dutch law, the Company must also publish any change in the rights attached to its shares, as well as any changes in the rights attached to any rights issued by the Company to acquire Airbus shares.

### **French Regulations**

Any inside information as defined above will be disclosed in France by means of dissemination throughout the European Community, as it is organised under Dutch law implementing the Transparency Directive so as to provide simultaneously in France equivalent information to that provided abroad.

### **German Regulations**

Any inside information as defined above will be disclosed in Germany by means of dissemination throughout the European Community, as it is organised under Dutch law implementing the Transparency Directive so as to provide simultaneously in Germany equivalent information to that provided abroad.

### **Spanish Regulations**

Any inside information as defined above will be disclosed simultaneously in Spain by notifying it to the CNMV which shall, in turn, make it public through its webpage.

Any other information of a financial or corporate nature which the Company is required by law to make public in Spain or which the Company deems necessary to disclose to investors shall be also notified to the CNMV which shall also publish it through its webpage.

# 3.1.4 Date of Incorporation and Duration of the Company

The Company was incorporated on 29 December 1998 for an unlimited duration.

# 3.1.5 Objects of the Company

Pursuant to its Articles of Association, the objects of the Company are to hold, co-ordinate and manage participations or other interests and to finance and assume liabilities, provide for security and/or guarantee debts of legal entities, partnerships, business associations and undertakings that are involved in:

- the aeronautic, defence, space and/or communication industry; or

- activities that are complementary, supportive or ancillary thereto.

# 3.1.6 Commercial and Companies Registry

The Company is registered with the Dutch Commercial Register (Handelsregister) under number 24288945.

# 3.1.7 Inspection of Corporate Documents

The Articles of Association are available for inspection in Dutch at the Chamber of Commerce.

In France, the Articles of Association are available at the operational headquarters of the Company (2, rond-point Emile Dewoitine, 31700 Blagnac, France, Tel.: +33 5 81 31 75 00).

In Germany, the Articles of Association are available at the Munich office of the Company (Willy-Messerschmitt-Strasse 1, 82024 Ottobrunn, Germany, Tel.: +49 89 60 70).

In Spain, the Articles of Association are available at the CNMV and at the Madrid office of the Company (Avenida de John Lennon s/n, 28906 Getafe, Madrid, Spain, Tel.: +34 91 443 30 00).

The documents incorporated by reference into this Universal Registration Document are available on www.airbus.com.

# 3.1.8 Financial Year

The financial year of the Company starts on 1 January and ends on 31 December of each year.

# 3.1.9 Allocation and Distribution of Income

# 3.1.9.1 Dividends

The Board of Directors shall determine which part of the profits of the Company shall be attributed to reserves. The remaining distributable profit shall be at the disposal of the shareholders' meeting.

The shareholders' meeting may resolve (if so proposed by the Board of Directors) that all or part of a distribution on shares shall be paid in Airbus shares or in the form of assets as opposed to cash.

The declaration of a dividend, an interim dividend or another distribution to the shareholders shall be made known to them within seven days after such declaration. Declared dividends, interim dividends or other distributions shall be payable on such date(s) as determined by the Board of Directors.

Dividends, interim dividends and other distributions on shares shall be paid by bank transfer to the bank or giro accounts designated in writing to the Company by, or on behalf of, shareholders at the latest 14 days after their announcement.

The persons entitled to a dividend, interim dividend or other distribution shall be the shareholders as at a record date to be determined by the Board of Directors for that purpose, which date may not be a date prior to the date on which such dividend, interim dividend or other distribution is declared.

# 3.1.9.2 Liquidation

In the event of the dissolution and liquidation of the Company, the assets remaining after payment of all debts and liquidation expenses shall be distributed amongst the holders of the shares in proportion to their shareholdings.

# 3.1.10 General Meetings

# 3.1.10.1 Calling of Meetings

Shareholders' meetings are held as often as the Board of Directors deems necessary, when required under the Dutch Civil Code (as a result of a decrease of the Company's equity to or below half of the Company's paid up and called up capital) or upon the request of shareholders holding, individually or together, at least 10% of the total issued share capital of the Company. The AGM of Shareholders of the Company is held within six months of the end of the financial year.

The Board of Directors must give notice of shareholders' meetings through publication of a notice on the Company's website (www. airbus.com), which will be directly and permanently accessible until the shareholders' meeting. The Company must comply with the statutory rules providing for a minimum convening period, which currently require at least 42 days of notice. The convening notice must state the items required under Dutch law.

Shareholders' meetings are held in Amsterdam, The Hague, Rotterdam or Haarlemmermeer (Schiphol Airport). The Board of Directors may decide that shareholders' meetings may be attended by means of electronic or video communication devices from the locations mentioned in the convening notice.

The Board of Directors must announce the date of the AGM of Shareholders at least ten weeks before the Meeting. A matter which one or more shareholders or other parties with meeting rights collectively representing at least the statutory threshold (which is currently 3% of the issued share capital) have requested in writing to be put on the agenda for a General Meeting of Shareholders shall be included in the convening notice or shall be announced in the same fashion, if the substantiated request or a proposal for a resolution is received by the Company no later than the 60<sup>th</sup> day before the general meeting. When exercising the right to put a matter on the agenda for a General Meeting of Shareholders, the respective shareholder or shareholders are obliged to disclose their full economic interest to the Company. The Company must publish such disclosure on its website.

A request as referred to in the preceding paragraph may only be made in writing. The Board of Directors can decide that in "writing" is understood to include a request that is recorded electronically.

# 3.1.10.2 Right to Attend Shareholders' Meetings

Each holder of one or more shares may attend shareholders' meetings, either in person or by written proxy, speak and vote according to the Articles of Association. See "– 3.1.10.4 Conditions of Exercise of Right to Vote". However, under (and subject to the terms of) the Articles of Association these rights may be suspended under certain circumstances. A shareholder, or another person who has the right to attend a shareholders' meeting, can be represented by more than one proxy holder, provided that only one proxy holder can exercise the rights attached to each share.

The persons who have the right to attend and vote at shareholders' meetings are those who are on record in a register designated for that purpose by the Board of Directors on the registration date referred to in the Dutch Civil Code which is currently the 28<sup>th</sup> day prior to the day of the shareholders' meeting (the "**Registration Date**"), irrespective of who may be entitled to the shares at the time of that meeting.

As a prerequisite to attending the shareholders' meeting and to casting votes, the Company, or alternatively an entity or person so designated by the Company, should be notified in writing by each holder of one or more shares and those who derive the aforementioned rights from these shares, not earlier than the Registration Date, of the intention to attend the meeting in accordance with the relevant convening notice.

Shareholders holding their Company shares through Euroclear France SA who wish to attend general meetings will have to request from their financial intermediary or accountholder an admission card and be given a proxy to this effect from Euroclear France SA in accordance with the relevant convening notice. For this purpose, a shareholder will also be able to request that its shares be registered directly (and not through Euroclear France SA) in the register of the Company. However, only shares registered in the name of Euroclear France SA may be traded on stock exchanges.

In order to exercise their voting rights, the shareholders will also be able, by contacting their financial intermediary or accountholder, to give their voting instructions to Euroclear France SA or to any other person designated for this purpose, as specified in the relevant convening notice.

Pursuant to its Articles of Association, the Company may provide for electronic means of attendance, speaking and voting at the shareholders' meetings in such circumstances and subject to such conditions as determined by the Board of Directors.

# 3.1.10.3 Majority and Quorum

All resolutions are adopted by means of a simple majority of the votes cast except when a qualified majority is prescribed by the Articles of Association or by Dutch law. No quorum is required for any shareholders' meeting to be held except as required under applicable law for a very limited number of resolutions of an extraordinary nature. Dutch law requires a special majority for the passing of certain resolutions: inter alia, capital reduction, exclusion of pre-emption rights in connection with share issues, statutory mergers or statutory de-mergers; the passing of such resolutions requires a majority of two-thirds of the votes cast if 50% of the share capital with voting rights is not present at the shareholders' meeting (or otherwise a simple majority). In addition, resolutions to amend the Articles of Association or to dissolve the Company may only be adopted with a majority of at least two-thirds of the valid votes cast at a shareholders' meeting, whatever the guorum present at such meeting, and resolutions to amend certain provisions of the Articles of Association may only be adopted with a majority of at least 75% of the valid votes cast at a shareholders' meeting, whatever the guorum present at such meeting.

# 3.1.10.4 Conditions of Exercise of Right to Vote

In all shareholders' meetings, each shareholder has one vote in respect of each share it holds. The major shareholders of the Company – as set forth in "– 3.3.2 Relationships with Principal Shareholders" – do not enjoy different voting rights from those of the other shareholders.

A shareholder whose shares are subject to a pledge or usufruct shall have the voting rights attaching to such shares unless otherwise provided by law or by the Articles of Association or if, in the case of a usufruct, the shareholder has granted voting rights to the usufructuary. Pursuant to the Articles of Association and subject to the prior consent of the Board of Directors, a pledgee of shares in the Company may be granted the right to vote in respect of such pledged shares.

#### According to the Articles of Association, no vote may be cast at the General Meeting on a share that is held by the Company or a subsidiary, nor for a share in respect of which one of them holds the depository receipts. Usufructuaries and pledgees of shares that are held by the Company or its subsidiaries are, however, not excluded from their voting rights, in case the right of usufruct or pledge was vested before the share was held by the Company or its subsidiary.

# 3.1.11 Disclosure of Holdings

Pursuant to the WFT, any person who, directly or indirectly, acquires or disposes of an (actual or deemed) interest in the capital, voting rights or gross short position of the Company must immediately give written notice to the AFM by means of a standard form, if, as a result of such acquisition or disposal, the percentage of capital interest or voting rights held by such person meets, exceeds or falls below the following thresholds: 3%, 5%, 10%, 15%, 20%, 25%, 30%, 40%, 50%, 60%, 75% and 95%. Any person whose interest in the capital, voting rights or gross short position in the Company meets, exceeds or falls below one or several of the above-mentioned thresholds due to a change in the Company's outstanding capital, or in voting rights attached to the shares as notified to the AFM by the Company, should notify the AFM no later than the fourth trading day after the AFM has published the notification by the Company. Among other things, the Company is required to notify the AFM immediately if its outstanding share capital or voting rights have changed by 1% or more since the Company's previous notification. Additional disclosure and/or publication obligations apply under European regulations for net short positions in respect of the Company.

If at the end of a calendar year the composition of a shareholder's holding differs from its previous disclosure as a result of the conversion of certain types of securities or following the exercise of rights to acquire voting rights, this shareholder must then provide an update of its previous disclosure within four weeks of the end of each calendar year by giving written notice thereof to the AFM. The disclosures are published by the AFM on its website (www.afm.nl).

Pursuant to the Articles of Association, shareholders must notify the Company when meeting or crossing the thresholds above. The Articles of Association also contain disclosure obligations for shareholders that apply when their interests in the Company reach or cross certain thresholds. Under the Articles of Association, the disclosure obligations of shareholders are enhanced in several ways beyond what is required under the WFT, including by requiring the disclosure of additional information, tying the disclosure obligations to a broader range of interests in the capital or voting rights of the Company and by requiring a shareholder to notify the Company if his or her interest reaches, exceeds or falls below the Mandatory Disposal Threshold (as defined below) or if the interest of a shareholder (alone or a member of a concert) which is above such Mandatory Disposal Threshold changes in its composition, nature and/or size.

Failure to comply with the legal obligation to notify a change in shareholding under the WFT is a criminal offence punishable by criminal and administrative penalties as well as civil law penalties, including the suspension of voting rights. Failure to comply with a notification under the Articles of Association can lead to a suspension of meeting and voting rights.

# Disclosure Requirements for Members of the Board of Directors and the Executive Committee

#### **Disclosure of Holdings**

In addition to the requirements under the WFT regarding the disclosure of holdings in case the specified thresholds are met or exceeded or if holdings fall below these thresholds, Members of the Board of Directors must report to the AFM the number of shares in the Company and attached voting rights<sup>(1)</sup> held by him or an entity controlled by him, within two weeks following his appointment as Director, whether or not such shareholdings meet or exceed any of the specified thresholds. Subsequently, any Member of the Board of Directors is required to notify the AFM of any changes in such number of shares in the Company and attached voting rights.

(1) In this context, the term "shares" also includes for example depositary receipts for shares and rights resulting from an agreement to acquire shares or depositary receipts for shares, specifically call options, warrants, and convertible bond. Equally, the term "voting rights" also includes actual or contingent rights to voting rights (e.g., embedded in call options, warrants or convertible bond).

#### Disclosure of Transactions Carried Out on Any Securities Issued by the Company

Based on the Market Abuse Regulation, certain persons discharging managerial or supervisory responsibilities within the Company as well as persons closely associated with them (together "**Insiders**", as defined below), are required to notify the Company and the AFM within three trading days of all transactions conducted for their own account involving shares of the Company, or derivatives or other financial instruments related to such shares, unless the aggregate amount of such transactions does not exceed €5,000 in respect of all transactions in a calendar year.

"Insiders" for the Company include (i) Members of the Board of Directors and the Executive Committee of the Company as well as certain other senior executives who are not members of these bodies and who have regular access to inside information relating directly or indirectly to the Company and power to take managerial decisions affecting the future developments and business prospects of the Company, (ii) persons closely associated with any person mentioned under category (i) (including their spouses, life partners or any partner considered by national law as equivalent to the spouse, dependent children and other relatives who have shared the same household), and (iii) legal entities, trusts or partnerships whose managerial responsibilities are discharged by any person referred to in categories (i) or (ii) or which are directly or indirectly controlled by such a person, or that have been set up for the benefit of such a person, or whose economic interests are substantially equivalent to those of such a person.

The Company has adopted specific internal insider trading rules (the "**Insider Trading Rules**") in order to ensure compliance with the above requirements and with other share trading regulations applicable in the Netherlands, France, Germany and Spain. The Insider Trading Rules are available on the Company's website, and provide in particular that: (i) all employees and Directors are prohibited from conducting transactions in the Company's shares or stock options if they have inside information, and (ii) certain persons are only allowed to trade in the Company's shares or stock options within very limited periods and have specific information obligations to the ITR Compliance Officer of the Company and the competent financial market authorities with respect to certain transactions. The ITR Compliance Officer is responsible for the implementation of the Insider Trading Rules.

Pursuant to the Market Abuse Regulation, the Company must maintain a list of all persons working for it by virtue of a labour relationship or otherwise, who may have access to inside information.

# 3.1.12 Mandatory Disposal

### 3.1.12.1 Notification Requirements and Mandatory Disposal Threshold Restricting Ownership to 15%

Under the Articles of Association, each shareholder must notify the Company when it (or another party in respect of its interest in the Company) must make a notification to the AFM of a substantial interest or short position with respect to the Company, when its interest (alone or with concert parties) reaches or crosses the Mandatory Disposal Threshold (as defined below) or subject to certain conditions and exemptions, when changes occur in the composition, nature and/or size of any interest held by it or by its concert parties in excess of the Mandatory Disposal Threshold (as defined below). Failure to comply with these obligations may, subject to a prior notification by the Company, result in the suspension of voting and attendance rights until the shareholder has complied with its obligations.

The Articles of Association prohibit any shareholder from holding an interest of more than 15% of the share capital or voting rights of the Company, acting alone or in concert with others (the "Mandatory Disposal Threshold"). An interest ("Interest") includes not only shares and voting rights, but also other instruments that cause shares or voting rights to be deemed to be at someone's disposal pursuant to the WFT, and must be notified to the Dutch regulator, the AFM, if certain thresholds are reached or crossed. Any shareholder having an interest of more than the Mandatory Disposal Threshold must reduce its interest below the Mandatory Disposal Threshold, for instance by disposing of its Excess Shares, within two weeks after such notification by the Company. Upon receipt of such notification, the voting, attendance and dividend rights attached to the Excess Shares shall be suspended. The same applies to concerts of shareholders and other persons who together hold an interest exceeding the Mandatory Disposal Threshold. Should such shareholder or concert not comply with not exceeding the 15% Mandatory Disposal Threshold by the end of such two-week period, the voting, attendance and dividend rights attached to all shares held by such shareholder or concert shall be suspended, and their Excess Shares would be transferred to a Dutch law foundation ("Stichting"), which can, and eventually must, dispose of them. The suspension of shareholder rights described above shall be lifted once a shareholder or concert complies with its obligations under the Articles of Association. The Dutch law foundation would issue depositary receipts to the relevant shareholder in return for the Excess Shares transferred to the foundation, which would entitle the relevant shareholder to the economic rights, but not the voting rights, attached to such Company shares. The foundation's Articles of Association and the terms of administration governing the relationship between the foundation and the depositary receipt holders provide, inter alia, that:

- the Board Members of the foundation must be independent from the Company, any grandfathered persons and their affiliates (see "- 3.1.12.2 Exemptions from Mandatory Disposal Threshold") and any holder of depositary receipts and their affiliates (there is an agreement under which the Company will, inter alia, cover the foundation's expenses and indemnify the Board Members against liability);
- the Board Members are appointed (except for the initial Board Members who were appointed at incorporation) and dismissed by the Management Board of the foundation (the Company may however appoint one Board Member in a situation where there are no foundation Board Members);

- the foundation has no discretion as to the exercise of voting rights attached to any of the Company shares held by it and will in a mechanical manner vote to reflect the outcome of the votes cast (or not cast) by the other shareholders, and the foundation will distribute any dividends or other distributions it receives from the Company to the holders of depositary receipts; and
- no transfer of a depositary receipt can be made without the prior written approval of the foundation's Board.

For any shareholder or concert, the term "Excess Shares", as used above, refers to such number of shares comprised in the interest of such shareholder or concert exceeding the Mandatory Disposal Threshold which is the lesser of: (i) the shares held by such shareholder or concert which represent a percentage of the Company's issued share capital that is equal to the percentage with which the foregoing interest exceeds the Mandatory Disposal Threshold; and (ii) all shares held by such person or concert.

This restriction is included in the Articles of Association to reflect the Company's further normalised governance going forward, aiming at a substantial increase of the free float and to safeguard the interests of the Company and its stakeholders (including all its shareholders), by limiting the possibilities of influence above the level of the Mandatory Disposal Threshold or takeovers other than a public takeover offer resulting in a minimum acceptance of 80% of the share capital referred to below.

# 3.1.12.2 Exemptions from Mandatory Disposal Threshold

The restrictions pursuant to the Mandatory Disposal Threshold under the Articles of Association do not apply to a person who has made a public offer with at least an 80% acceptance (including any Airbus shares already held by such person). These restrictions also have certain grandfathering exemptions for the benefit of shareholders and concerts holding interests exceeding the Mandatory Disposal Threshold on 2 April 2013 (the "**Exemption Date**"), which is the date of first implementation of the Mandatory Disposal Threshold.

Different grandfathering regimes apply to such shareholders and concerts, depending on the interests and the nature thereof held by each such shareholder or concert on the Exemption Date.

The Company has confirmed that: (i) the specific exemption in Article 16.1.b of the Articles of Association applies to Société de Gestion de Participations Aéronautiques ("**Sogepa**"), as it held more than 15% of the outstanding Company voting rights and shares including the legal and economic ownership thereof on the Exemption Date; and (ii) the specific exemption in Article 16.1.c of the Articles of Association applies to the concert among Sogepa, Gesellschaft zur Beteiligungsverwaltung GZBV mbH & Co. KG ("**GZBV**") and Sociedad Estatal de Participaciones Industriales ("**SEPI**"), as they held more than 15% of the outstanding Company voting rights and shares including the legal and economic ownership thereof on the Exemption Date.

# 3.1.13 Mandatory Offers

# 3.1.13.1 Takeover Directive

The Directive 2004/25/EC on takeover bids (the "**Takeover Directive**") sets forth the principles governing the allocation of laws applicable to the Company in the context of a takeover bid for the shares of the Company. The Takeover Directive refers to the rules of the Netherlands and the rules of the European Union Member State of the competent authority that must be chosen by the Company from among the various market authorities supervising the markets where its shares are listed.

For the Company, matters relating to, *inter alia*, the consideration offered in the case of a bid, in particular the price, and matters relating to the bid procedure, in particular the information on the offeror's decision to make a bid, the contents of the offer document and the disclosure of the bid, shall be determined by the laws of the European Union Member State having the competent authority, which will be selected by the Company at a future date.

Matters relating to the information to be provided to the employees of the Company and matters relating to company law, in particular the percentage of voting rights which confers control and any derogation from the obligation to launch a bid, the conditions under which the Board of Directors of the Company may undertake any action which might result in the frustration of the bid, the applicable rules and the competent authority will be governed by Dutch law (see "-3.1.13.2 Dutch Law").

# 3.1.13.2 Dutch Law

In accordance with the Dutch act implementing the Takeover Directive (the "**Takeover Act**"), shareholders are required to make a public offer for all issued and outstanding shares in the Company's share capital if they – individually or acting in concert (as such term is defined in the Takeover Act), directly or indirectly – have 30% or more of the voting rights (significant control) in the Company. In addition to the other available exemptions that are provided under Dutch law, the requirement to make a public offer does not apply to persons, who at the time the Takeover Act came into force, already held – individually or acting in concert – 30% or more of the voting rights in the Company. In the case of such a concert, a new Member of the concert can be exempted if it satisfies certain conditions.

# 3.2 General Description of the Share Capital

# 3.2.1 Issued Share Capital

As of 31 December 2022, the Company's issued share capital amounted to €788,205,008, consisting of 788,205,008 fully paid-up shares of a nominal value of €1 each.

# 3.2.2 Authorised Share Capital

As of 31 December 2022, the Company's authorised share capital amounted to €3 billion, consisting of 3 billion shares of €1 each.

# 3.2.3 Modification of Share Capital or Rights Attached to the Shares

The shareholders' meeting has the power to authorise the issuance of shares. The shareholders' meeting may also authorise the Board of Directors, for a period of no more than five years, to issue shares and to determine the terms and conditions of share issuances.

Holders of shares have a pre-emptive right to subscribe for any newly issued shares in proportion to the aggregate nominal value of shares held by them, except for (i) shares issued for consideration other than cash, (ii) shares issued to employees of Airbus and (iii) shares issued pursuant to a previously granted right to subscribe for those shares. For the contractual position as to pre-emption rights, see "– 3.3.2 Relationships with Principal Shareholders".

The shareholders' meeting also has the power to limit or to exclude pre-emption rights in connection with new issuances of shares, and may authorise the Board of Directors for a period of no more than five years, to limit or to exclude pre-emption rights. All resolutions in this context must be approved by a two-thirds majority of the votes cast during the shareholders' meeting in the case where less than half of the capital issued is present or represented at said meeting.

However, the Articles of Association provide that the shareholders' meeting is not authorised to pass any shareholders' resolution to issue shares or to grant rights to subscribe for shares if the aggregate issue price is in excess of €500 million per share issuance, and no preferential subscription rights exist in respect thereof (by virtue of Dutch law, or because they have been excluded by the competent corporate body). The same limitation applies if the shareholders' meeting wishes to designate the Board of Directors to have the authority to resolve on such share issuance or granting of rights. These limitations in the Articles of Association can only be changed by the shareholders' meeting with a 75% voting majority.

Pursuant to the shareholders' resolutions adopted at the AGM held on 12 April 2022, the powers to issue shares and to grant rights to subscribe for shares and to limit or exclude preferential subscription rights for existing shareholders have been delegated to the Board of Directors for the purpose of:

1. Employee Share Ownership Plans and share-related Long-Term Incentive Plans, provided that such powers shall be limited to 0.14% of the Company's authorised share capital; and 2. funding the Company and any of its subsidiaries, provided that such powers shall be limited to 0.3% of the Company's authorised share capital.

Such powers have been granted for a period expiring at the AGM to be held in 2023, and shall not extend to issuing shares or granting rights to subscribe for shares if (i) there is no preferential subscription right (by virtue of Dutch law, or because it has been excluded by means of a resolution of the competent corporate body) and (ii) it concerns an aggregate issue price in excess of €500 million per share issuance.

At the AGM held on 12 April 2022, the Board of Directors was authorised, for a period of 18 months from the date of such AGM, to repurchase shares of the Company, by any means, including derivative products, on any stock exchange or otherwise, as long as, upon such repurchase, the Company would not hold more than 10% of the Company's issued share capital, and at a price per share not less than the nominal value and not more than the higher of the price of the last independent trade and the highest current independent bid on the trading venues of the regulated market of the country in which the purchase is carried out.

The shareholders' meeting may reduce the issued share capital by cancellation of shares, or by reducing the nominal value of the shares by means of an amendment to the Articles of Association. The cancellation of shares requires the approval of a two-thirds majority of the votes cast during the shareholders' meeting in the case where less than half of the capital issued is present or represented at said meeting; the reduction of nominal value by means of an amendment to the Articles of Association requires the approval of a two-thirds majority of the votes cast during the shareholders' meeting (unless the amendment to the Articles of Association also concerns an amendment which under the Articles of Association requires a 75% voting majority).

At the AGM held on 12 April 2022, the Board of Directors and the Chief Executive Officer were authorised, with powers of substitution, to implement a cancellation of shares held or repurchased by the Company, including the authorisation to establish the exact number of the relevant shares thus repurchased to be cancelled.

# 3.2.4 Securities Granting Access to the Company's Share Capital

There are no securities that give access, immediately or over time, to the share capital of Airbus SE (please refer to "Notes to the IFRS Consolidated Financial Statements – Note 37.3: Financing Liabilities").

# 3.2.5 Changes in the Issued Share Capital

Date	Nature of Transaction	Nominal value per share	Number of shares issued / cancelled	Premium <sup>(1)</sup>	Total number of issued shares after transaction	Total issued capital after transaction
20 June 2013	Cancellation of shares upon authorisation granted by the Extraordinary General Meeting held on 27 March 2013		47,648,691	_	779,719,254	€779,719,254
29 July 2013	Issue of shares for the purpose of an employee offering	€1	2,113,245	€57,580,650	781,832,499	€781,832,499
27 September 2013	Cancellation of shares upon authorisation granted by the Extraordinary General Meeting held on 27 March 2013	€1	3,099,657	_	778,732,842	€778,732,842
27 September 2013	Cancellation of shares upon authorisation granted by the Annual Shareholders' Meeting held on 29 May 2013	€1	2,448,884	-	776,283,958	€776,283,958
ln 2013	Issue of shares following exercise of options granted to employees <sup>(2)</sup>	€1	6,873,677	€176,017,918	783,157,635	€783,157,635
ln 2014	Issue of shares following exercise of options granted to employees <sup>(2)</sup>	€1	1,871,419	€50,619,684	784,780,585	€784,780,585
In 2015	Cancellation of shares upon authorisation granted by the Annual Shareholders' Meeting held on 27 May 2015	€1	2,885,243	_	785,333,784	€785,333,784
In 2015	Issue of shares following exercise of options granted to employees <sup>(2)</sup>	€1	1,910,428	-	785,344,784	€785,344,784
ln 2016	Cancellation of treasury shares	€1	14,131,131	-	771,213,653	€771,213,653
In 2016	lssues of shares for the purpose of an employee offering	€1	1,474,716	-	772,688,369	€772,688,369
In 2016	Issue of shares following exercise of options granted to employees $\ensuremath{^{(2)}}$	€1	224,500	-	772,912,869	€772,912,869
ln 2017	lssues of shares for the purpose of an employee offering	€1	1,643,193	-	774,556,062	€774,556,062
ln 2017	lssues of shares for the purpose of an employee offering	€1	1,643,193	-	774,556,062	€774,556,062
In 2018	lssues of shares for the purpose of an employee offering	€1	1,811,819	-	776,367,881	€776,367,881
In 2019	lssues of shares for the purpose of an employee offering	€1	1,784,292	-	778,152,173	€ 778,152,173
ln 2019	Issue of shares under the convertible bond	€1	5,020,942	-	783,173,115	€ 783,173,115
In 2020	lssue of shares for the purpose of an employee offering	€1	976,155		784,149,270	€ 784,149,270
In 2021	lssue of shares for the purpose of an employee offering	€1	1,934,420	_	786,083,690	€ 786,083,690
In 2022	Issue of shares for the purpose of an employee offering	€1	2,121,318	_	788,205,008	€788,205,008

(1) The costs (net of taxes) related to the initial public offering of the shares of the Company in July 2000 have been offset against share premium for an amount of €55,849,772. (2) For information on Stock Option Plans under which these options were granted to the Company's employees, see "– Corporate Governance – 4.3.3 Long-Term Incentive Plans".

In the course of 2022, a total number of 2,121,318 new shares were issued, all of which were issued in the framework of the ESOP and its sub-plan SIP.

During 2022 (i) Airbus SE repurchased 325,953 shares and (ii) none of the treasury shares were cancelled. As of 31 December 2022, Airbus SE held 647,500 treasury shares.

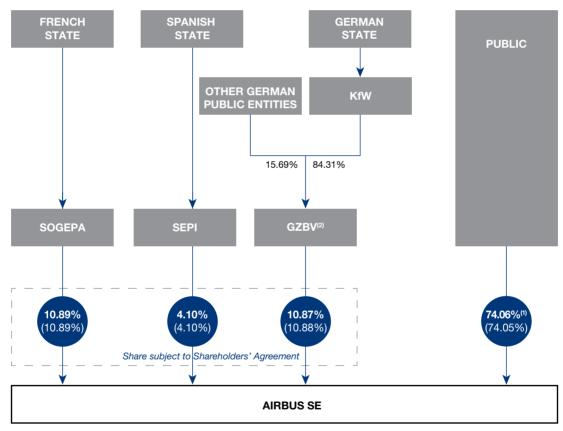
# 3.3 Shareholdings and Voting Rights

# 3.3.1 Shareholding Structure at the End of 2022

As of 31 December 2022, the French State held 10.89% of the outstanding Company shares through Sogepa, the German State held 10.87% through GZBV, a subsidiary of Kreditanstalt für Wiederaufbau ("**KfW**"), a public law institution serving domestic and international policy objectives of the Government of the

Federal Republic of Germany, and the Spanish State held 4.10% through SEPI. The public (including the Company's employees) and the Company held, respectively, 74.06% and 0.08% of the Company's share capital.

The diagram below shows the ownership structure of the Company as of 31 December 2022 (% of capital and of voting rights (in parentheses)). See "– Corporate Governance – 4.3.3 Long-Term Incentive Plans".



#### **Ownership Structure of Airbus SE as of 31 December 2022**

Including shares held by the Company itself (0.08%).
 KfW & other German public entities.

According to the AFM register on substantial holdings, the below listed entities have notified the AFM of their substantial interest in the Company as per 31 March 2023:

- BlackRock, Inc. (3.60% of the share capital and 4.43% of the voting rights);
- Capital Research and Management Company (9.90% of the voting rights);
- EuroPacific Growth Fund (2.96% of the share capital and 2.97% of the voting rights);
- the Goldman Sachs Group Inc. (2.29% of the share capital and 2.29% of the voting rights);

- TCI Fund Management Ltd. (3.02% of the share capital and 3.02% of the voting rights).

Actual interests may differ as the holder of a substantial interest is only obliged to notify the AFM of any change in the percentage of share capital and/or voting rights if such holder, directly or indirectly, reaches, exceeds or falls below any of the following thresholds: 3%, 5%, 10%, 15%, 20%, 25%, 30%, 40%, 50%, 60%, 75% and 95%.

Except as described above, the Company is not aware of any other person or legal entity that, as of the date of this Universal Registration Document, has a capital or voting interest in the Company of 3% or more. For further details, please refer to the website of the AFM at: www.afm.nl As of 31 December 2022, the Company held, directly or indirectly through another company in which the Company holds directly or indirectly more than 50% of the share capital, 647,500 of its own shares, equal to 0.08% of the issued share capital. The treasury shares owned by the Company do not carry voting rights.

For the number of shares and voting rights held by Members of the Board of Directors and Executive Committee, see "– Corporate Governance – 4.2.1 Remuneration Policy".

As of 31 December 2022, 2.13% of the share capital (and voting rights) was held by the Company's employees (active or inactive who participated at least once to an Airbus shares based plan) vs 2.21% as of 31 December 2021.

# 3.3.2 Relationships with Principal Shareholders

In 2013, GZBV, Sogepa and SEPI entered into a shareholders' agreement (the "Shareholders' Agreement"). The Shareholders' Agreement, further details of which are set out below, does not give the parties to it any rights to designate Members of the Board of Directors or management team or to participate in the governance of the Company. The Company has also entered into state security agreements with each of the French State and German State, which are also described in more detail below.

### 3.3.2.1 Corporate Governance Arrangements

Corporate governance arrangements of the Company were substantially changed in 2013, resulting in changes in the composition of the Board of Directors and its internal rules, as well as amendments to the Articles of Association of the Company. These changes were intended to further normalise and simplify the Company's corporate governance, reflecting an emphasis on best corporate governance practices and the absence of a controlling shareholder group. Changes to the Company's corporate governance arrangements in the Articles of Association, included (i) disclosure obligations for shareholders that apply when their interests in the Company reach or cross certain thresholds and (ii) ownership restrictions prohibiting any shareholder from holding an interest of more than 15% of the share capital or voting rights of the Company, acting alone or in concert with others. See "- 3.1.11 Disclosure of Holdings" and "- 3.1.12 Mandatory Disposal" above and "- Corporate Governance - 4" below.

# 3.3.2.2 Shareholder Arrangements

#### **Grandfathering Agreement**

At the Consummation, the French State, Sogepa, the German State, KfW and GZBV (all parties together the "**Parties**" and each, individually, as a "**Party**") entered into an agreement with respect to certain grandfathering rights under the Articles of Association. Below is a summary of such agreement.

#### **Individual Grandfathering Rights**

A Party that is individually grandfathered pursuant to Article 16.1.b of the Articles of Association (such Party holding "**Individual Grandfathering Rights**") shall remain individually grandfathered

in accordance with the Articles of Association if the new concert with respect to the Company (the "**Concert**") is subsequently terminated (for instance by terminating the Shareholders' Agreement) or if it exits the Concert.

#### Loss of Individual Grandfathering Rights

A Party holding Individual Grandfathering Rights as well as any of its affiliates who are grandfathered pursuant to Article 16.1.b in conjunction with Article 16.3 of the Articles of Association (such affiliates holding "**Derived Grandfathering Rights**", and the Individual Grandfathering Rights and the Derived Grandfathering Rights, together, the "**Grandfathering Rights**") shall all no longer be entitled to exercise their Grandfathering Rights in the event:

- the Concert is terminated as a result of it or any of its affiliates having actually or constructively terminated such Concert; or
   it or its relevant affiliate(s) exit(s) the Concert; and
- such termination or exit is not for good cause and is not based on material and ongoing violations of the Concert arrangements, including, without limitation, of the Shareholders' Agreement, by the other principal Member of the Concert.

In the event that in the future the voting rights in the Company of the other principal Member of the Concert together with those of its affiliates would for an uninterrupted period of three months represent less than 3% of the outstanding aggregate voting rights of the Company, the Grandfathering Rights of the Party including its affiliates which were no longer entitled to use their Grandfathering Rights shall from then on revive and Sogepa and GZBV shall jointly notify the Company to that effect.

#### Notification to the Company

The Company will not be required to take any of the actions provided for in Article 15 of the Articles of Association pursuant to the post-concert Grandfathering Agreement unless and until it receives (i) a joint written instruction from Sogepa and GZBV with respect to the taking of any of the actions provided for in Article 15 of the Articles of Association pursuant to the postconcert Grandfathering Agreement, or (ii) a copy of a binding advice rendered by three independent, impartial and neutral Expert Adjudicators in order to settle any dispute between the Parties arising out of or in connection with the post-concert Grandfathering Agreement. The Company will not incur any liability to any of the Parties by taking such actions following receipt of any such joint instruction or binding advice and the Company will not be required to interpret the post-concert Grandfathering Agreement or any such joint instruction or binding advice.

Notwithstanding the description under "Various provisions – Jurisdiction" below, the courts of the Netherlands will have exclusive jurisdiction to resolve any dispute, controversy or claim affecting the rights or obligations of the Company under the post-concert Grandfathering Agreement.

#### **Various Provisions**

*Termination.* The post-concert Grandfathering Agreement terminates only if either the French State and its affiliates or the German State and its affiliates no longer hold shares in the Company.

Governing law. Laws of the Netherlands.

*Jurisdiction.* The courts of the Netherlands shall have exclusive jurisdiction. This is binding advice for any dispute, controversy or claim arising out of or in connection with the post-concert Grandfathering Agreement in accordance with the procedure set forth in the post-concert Grandfathering Agreement; provided, however, that application to the courts is permitted to resolve any such dispute controversy or claim.

#### Shareholders' Agreement

Below is a further description of the Shareholders' Agreement, based solely on a written summary of the main provisions of the Shareholders' Agreement that has been provided to the Company by Sogepa, GZBV and SEPI (all parties together the "Shareholders").

#### **Governance of the Company**

**Appointment of the Directors.** The shareholders shall vote in favour of any draft resolution relating to the appointment of Directors submitted to the shareholders' meeting of the Company in accordance with the terms and conditions of the German State Security Agreement and the French State Security Agreement (as described below). If, for whatever reason, any person to be appointed as a Director pursuant to the German State Security Agreement or the French State Security Agreement is not nominated, the shareholders shall use their best endeavours so that such person is appointed as a Director.

Sogepa and GZBV shall support the appointment of one Spanish national that SEPI may present to them as Member of the Board of Directors of the Company, provided such person qualifies as an Independent Director pursuant to the conditions set forth in the Board Rules, and shall vote as shareholders in any shareholders' meeting in favour of such appointment and against the appointment of any other person for such position.

If, for whatever reason, the French State Security Agreement and/or the German State Security Agreement has / have been terminated, KfW or Sogepa, as the case might be, shall propose two persons, and the shareholders shall exercise their best endeavours so that these persons are appointed as Directors. Directors can be dismissed by the General Meeting at all times.

*Modification of the Articles of Association.* Sogepa and GZBV shall consult each other on any draft resolution intending to modify the Board Rules and/or the Articles of Association.

Unless Sogepa and GZBV agree to vote in favour together of such draft resolution, the shareholders shall vote against such draft resolution. If Sogepa and GZBV reach a mutual agreement on such draft resolution, the shareholders shall vote in favour of such draft resolution.

**Reserved Matters.** With respect to the matters requiring the approval of a Qualified Majority at the Board level ("**Reserved Matters**"), all the Directors shall be free to express their own views. If the implementation of a Reserved Matter would require a decision of the shareholders' meeting of the Company, Sogepa and GZBV shall consult each other with a view to reaching a common position. Should Sogepa and GZBV fail to reach a common position, Sogepa and GZBV shall remain free to exercise on a discretionary basis their votes.

**Prior consultation.** Sogepa and GZBV shall consult each other on any draft resolution submitted to the shareholders' meeting other than related to Reserved Matters and the Board Rules.

#### **Balance of Interests**

The shareholders agree their common objective to seek a balance between themselves of their respective interest in the Company as follows:

- to hold as closely as reasonably possible to 12% of the voting rights for Sogepa, together with any voting rights attributable to Sogepa and/or to the French State, pursuant to Dutch takeover rules except for voting rights attributable due to acting in concert with the other parties;
- to hold as closely as reasonably possible to 12% of the voting rights for GZBV, together with any voting rights attributable to GZBV and/or to the German State, pursuant to Dutch takeover rules except for voting rights attributable due to acting in concert with the other parties;
- to hold as closely as reasonably possible to 4% of the voting rights for SEPI, together with any voting rights attributable to SEPI and/or to the Spanish State, pursuant to Dutch takeover rules except for voting rights attributable due to acting in concert with the other parties.

#### **Mandatory Takeover Threshold**

The total aggregate voting rights of the shareholders shall always represent less than 30% of the voting rights of the Company, or less than any other threshold the crossing of which would trigger for any shareholder a mandatory takeover obligation (the "**MTO Threshold**"). In the event that the total aggregate voting rights of the shareholders exceed the MTO Threshold, the shareholders shall take all appropriate actions as soon as reasonably practicable, but in any event within 30 days, to fall below the MTO Threshold.

#### **Transfer of Securities**

*Permitted transfer.* Transfer of securities by any shareholder to one of its affiliates.

**Pre-emption right.** Pro rata pre-emption rights of the shareholders in the event any shareholder intends to transfer any of its securities to a third party directly or on the market.

*Call-option right.* Call option right for the benefit of the shareholders in the event that the share capital or the voting rights of any shareholders cease to be majority owned directly or indirectly by the French State, the German State or the Spanish State as applicable.

**Tag-along right.** Tag-along right for the benefit of SEPI in the event that Sogepa, the French State or any of their affiliates and any French public entity and GZBV, the German State or any of their affiliates and any public entity propose together to transfer all of their entire voting rights interests.

#### **Various Provisions**

**Termination.** The Shareholders' Agreement may cease to apply in respect of one or more Shareholders and/or their affiliates, subject to the occurrence of certain changes in its or their shareholding interest in the Company or in its or their shareholders.

#### Governing law. Laws of the Netherlands.

*Jurisdiction.* Arbitration in accordance with the Rules of Arbitration of the International Chamber of Commerce, with the seat of arbitration in The Hague (the Netherlands).

# 3.3.2.3 Undertakings with Respect to Certain Interests of Certain Stakeholders

The Company has made certain undertakings and entered into certain agreements in connection with certain interests of its former core shareholders and the German State.

# State Security Agreements and Related Undertakings and Negotiations

The Company and the French State have entered into an amendment to the existing convention between them relating to the Company's ballistic missiles business (as so amended, the "French State Security Agreement"). Under the French State Security Agreement, certain sensitive French military assets are held by a Company subsidiary (the "French Defence Holding Company"). The French State has the right to approve or disapprove of - but not to propose or appoint - three outside Directors to the Board of Directors of the French Defence Holding Company (the "French Defence Outside Directors"), at least two of whom must qualify as Independent Directors under the Board Rules if they were Members of the Board of Directors. Two of the French Defence Outside Directors are required also to be Members of the Board of Directors of the Company. French Defence Outside Directors may neither (i) be employees, managers or corporate officers of a company belonging to the Company (although they may be Members of the Board of Directors of the Company) nor (ii) have material ongoing professional relationships with Airbus SE.

The Company and the German State have entered into an agreement relating to the protection of essential interests to the German State's security (the "German State Security Agreement"). Under the German State Security Agreement, certain sensitive German military activities are pursued directly or indirectly by a Company subsidiary (the "German Defence Holding Company"). The German State has the right to approve or disapprove of – but not to propose or appoint – three outside Directors to the Supervisory Board of the German Defence Holding Company (the "German Defence Outside Directors"), at least two of whom must qualify as Independent Directors. Two of the German Defence Outside Directors are required to

also be Members of the Board of Directors. The qualifications to serve as a German Defence Outside Director are comparable to those to serve as a French Defence Outside Director.

In February 2021, the Company and the Spanish State entered into an agreement relating to the protection of essential security interests to the Spanish State (the "**Spanish State Security Agreement**"). Under the Spanish State Security Agreement, certain sensitive Spanish military assets are held by a Company's subsidiary (the "**Spanish Defence Holding Company**"). Pursuant to the Spanish State Security Agreement, the Company granted the Spanish State a pre-emption right to acquire the sensitive assets as defined under the Spanish State Security Agreement. The pre-emption right applies in case the Spanish Defence Holding Company wishes to sell the sensitive assets to an entity outside Airbus or outside Spain's territory. In such case, the Spanish State has the right to acquire the sensitive assets.

#### **Dassault Aviation**

The Company entered into an agreement with the French State pursuant to which the Company:

- grants the French State a right of first offer in case of the sale of all or part of its shareholding in Dassault Aviation; and
- commits to consult with the French State prior to making any decision at any shareholders' meeting of Dassault Aviation.

The Company holds 9.90% of Dassault Aviation's share capital.

For more information about Dassault Aviation, see "– Information on the Company's Activities – 1.1.5 Investments".

### Stock Exchange Listings

The Company has undertaken to the parties to the Shareholders' Agreement that for the duration of the Shareholders' Agreement the Company's shares will remain listed exclusively in France, Germany and Spain.

### **Specific Rights**

**French State:** Pursuant to the "French State Security Agreement", the Company has granted to the French State: (a) a veto right, and subsequently, a call option on the shares of the Company performing the ballistic missiles activity exercisable under certain circumstances, including if (i) a third party acquires, directly or indirectly, either alone or in concert, more than 15% or any multiple thereof of the share capital or voting rights of the Company, or (ii) the sale of the shares of such companies carrying out such activity is considered, and (b) a right to oppose the transfer of any such shares.

**German State:** Pursuant to the "German State Security Agreement", the Company and the German Defence Holding Company have granted to the German State a pre-emption right to acquire the sensitive activities, as defined under the German State Security Agreement. The pre-emption right applies in case the German Defence Holding Company wishes to sell the sensitive activities to an entity outside the Company, or outside the German territory, or the shares of a controlled entity which hosts sensitive activities. In such a case, the German State may acquire the shares of such a controlled entity. Furthermore, the German State has the right to acquire the sensitive activities in case the Company intends to allocate the sensitive activities outside Germany or to give-up the sensitive activities.

# 3.3.3 Form of Shares

The shares of the Company are in registered form. The Board of Directors may decide with respect to all or certain shares, on shares in bearer form.

Shares shall be registered in the shareholders' register without the issue of a share certificate or should the Board of Directors so decide, with respect to all or certain shares, with the issue of a certificate. Share certificates shall be issued in such form as the Board of Directors may determine. Registered shares shall be numbered in the manner to be determined by the Board of Directors.

# 3.3.4 Changes in the Shareholding of the Company

The evolution in ownership of the share capital and voting rights of the Company over the past three years is set forth in the table below:

		Position as of 31 December 2022			Position as of 31 December 2021			Position as of 31 December 2020			
Shareholders	% of capital	% of voting rights	Number of shares	% of capital	% of voting rights	Number of shares	% of capital	% of voting rights	Number of shares		
SOGEPA	10.89%	10.89%	85,835,477	10.92%	10.92%	85,835,477	10.95%	10.95%	85,835,477		
GZBV <sup>(1)</sup>	10.87%	10.88%	85,709,822	10.90%	10.91%	85,709,822	10.93%	10.94%	85,709,822		
SEPI	4.10%	4.10%	32,330,381	4.11%	4.11%	32,330,381	4.12%	4.13%	32,330,381		
Sub-total New Shareholder Agt.	25.86%	25.87%	203,875,680	25.93%	25.94%	203,875,680	26.00%	26.01%	203,875,680		
Public <sup>(2)</sup>	74.06%	74.05%	583,681,825	74.01%	74.05%	581,973,275	73.94%	73.99%	579,840,715		
Own share buyback(3)	0.08%	-	647,500	0.03%	-	234,735	0.06%	-	432,875		
Total	100%	100%	788,205,008	100%	100%	786,083,690	100%	100%	784,149,270		

(1) KfW & other German public entities.

(2) Including Company employees.

(3) The shares owned by the Company do not carry voting rights.

To the knowledge of the Company, there are no pledges over the shares of the Company. The shareholding structure of the Company as of 31 December 2022 is as shown in the diagram in "– 3.3.1 Shareholding Structure at the end of 2022".

# 3.3.5 Persons Exercising Control over the Company

See "- 3.3.1 Shareholding Structure at the end of 2022" and "- 3.3.2 Relationships with Principal Shareholders".

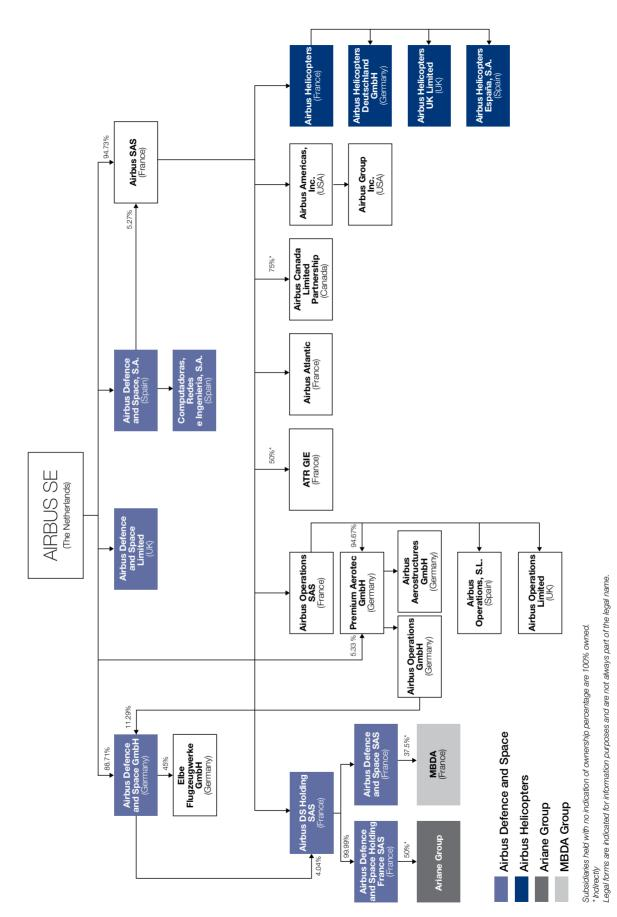
# 3.3.6 Simplified Group Structure Chart

The following chart illustrates the simplified organisational structure of Airbus as of 31 December 2022, comprising the Divisions and the main Business Units. See "– Information on the Company's Activities – 1.1.1 Overview – Organisation of the Company's Businesses". For ease of presentation, certain intermediate holding companies have been omitted.

03

# 3. General Description of the Company and its Share Capital /

3.3 Shareholdings and Voting Rights



# 3.3.7 Purchase by the Company of its Own Shares

# 3.3.7.1 Dutch Law and Information on Share Repurchase Programmes

Under Dutch civil law, the Company may acquire its own shares, subject to certain provisions of the law of the Netherlands and the Articles of Association, if (i) the shareholders' equity less the payment required to make the acquisition does not fall below the sum of paid-up and called portion of the share capital and any reserves required by the law of the Netherlands and (ii) the Company and its subsidiaries would not thereafter hold or hold in pledge shares with an aggregate nominal value exceeding one-half (50%) of the Company's issued share capital. Share acquisitions may be effected by the Board of Directors only if the shareholders' meeting has authorised the Board of Directors to effect such repurchases. Such authorisation may apply for a maximum period of 18 months.

For the authorisations granted to the Board of Directors at the AGM of Shareholders held on 12 April 2022, see "– 3.2.3 Modification of Share Capital or Rights Attached to the Shares".

# 3.3.7.2 European Regulation

Pursuant to the Market Abuse Regulation and EU Delegated Regulation no. 2016/1052, the Company is subject to conditions for share repurchase programmes and disclosure relating thereto. In particular, prior to implementing the share repurchase programme, the Company must ensure adequate disclosure of the following information: the purpose of the programme, the maximum pecuniary amount allocated to the programme, the maximum number of shares to be acquired, and the duration of the programme.

In addition, the Company must report to the competent authority of each trading venue on which the shares are admitted to trading or are traded no later than by the end of the seventh daily market session following the date of execution of the transaction, all the transactions relating to the buy-back programme and ensure adequate disclosure of that certain information relating thereto within the same time frame. These transactions must be posted on the Company's website and be made available to the public for at least a five-year period from the date of adequate public disclosure.

## 3.3.7.3 French Regulations

As a result of its listing on a regulated market in France, the Company is subject to the European regulations summarised above in 3.3.7.2 (*European Regulation*).

In addition, the *Autorité des marchés financiers* ("**AMF**") General Regulations and AMF guidelines n°2017-04 define the conditions for a company's trading in its own shares to be valid in accordance with the Market Abuse Regulation and EU Delegated Regulation no. 2016/1052.

Moreover, the Company must report to the AMF, on at least a monthly basis, all the specified information regarding such purchases previously published on its website and information concerning the cancellation of such repurchased shares.

# 3.3.7.4 German Regulations

As a foreign issuer, the Company is subject to German rules on repurchasing its own shares only to a limited extent, since German rules refer to the law of the Member State in which the Company is domiciled. In addition, general principles of German law on equal treatment of shareholders are applicable.

The European regulations summarised above in 3.3.7.2 (*European Regulation*) also applies to the Company in Germany.

# 3.3.7.5 Spanish Regulations

As a foreign issuer, the Company is not subject to Spanish rules on trading in its own shares, which only apply to Spanish issuers. The European regulations summarised above in 3.3.7.2 (*European Regulation*) also applies to the Company in Spain.

## 3.3.7.6 Description of the Share Repurchase Programme to Be Authorised by the Annual General Meeting of Shareholders to Be Held on 19 April 2023

Pursuant to Articles 241-2-I and 241-3 of the French AMF General Regulations, below is a description of the share repurchase programme (*descriptif du programme*) to be implemented by the Company:

- date of the shareholders' meeting to authorise the share repurchase programme: 19 April 2023;
- intended use of the Airbus SE shares held by the Company as of the date of this document: the owning of shares for the performance of obligations related to employee share option programmes or other allocations of shares to employees of Airbus and Airbus' companies;
- purposes of the share repurchase programme to be implemented by the Company (by order of decreasing priority, without any effect on the actual order of use of the repurchase authorisation, which will be determined on a case-by-case basis by the Board of Directors based on need):
- the reduction of share capital by cancellation of all or part of the repurchased shares, it being understood that the repurchased shares shall not carry any voting or dividend rights,
- the owning of shares for the performance of obligations related to (i) debt financial instruments convertible into Airbus SE shares, or (ii) employee share option programmes or other allocations of shares to employees of Airbus and Airbus' companies,
- the purchase of shares for retention and subsequent use for exchange or payment in the framework of potential external growth transactions, and
- the liquidity or dynamism of the secondary market of the Airbus SE shares carried out pursuant to a liquidity agreement to be entered into with an independent investment services provider in compliance with the decision of the AMF dated 1 October 2008 (as amended) related to approval of liquidity agreements recognised as market practices by the AMF;
- procedure:
  - maximum portion of the issued share capital that may be repurchased by the Company: 10%,
  - maximum number of shares that may be repurchased by the Company: 78,820,500 shares, based on an issued share capital of 788,205,008 shares as of 16 February 2023,
  - the amounts to be paid in consideration for the purchase of the treasury shares must be, in accordance with applicable Dutch law, a price per share not less than the nominal value and not more than the higher of the price of the last independent trade and the highest current independent bid on the trading venues of the regulated market of the country in which the purchase is carried out;

- the Company undertakes to maintain at any time a sufficient number of shares in public hands to meet the thresholds of Euronext, shares may be bought or sold at any time (including during a public offering) to the extent authorised by the stock exchange regulations and by any means, including, without limitation, by means of block trades and including the use of options, combinations of derivative financial instruments or the issue of securities giving rights in any way to Airbus SE shares within the limits set out in this document;
- the portion of shares repurchased through the use of block trades may amount to all the shares to be repurchased in the context of this programme. In addition, in the event that derivative financial instruments are used, the Company will ensure that it does not use mechanisms which would significantly increase the volatility of the shares in particular in the context of call options, characteristics of the shares to be repurchased by the Company: shares of Airbus SE, a company listed on Euronext Paris, on the regulierter Markt of the Frankfurt Stock Exchange and on the Madrid, Bilbao, Barcelona and Valencia Stock Exchanges;
- maximum purchase price per share: not less than the nominal value and not more than the higher of the price of the last independent trade and the highest current independent bid on the trading venues of the regulated market of the country in which the purchase is carried out;
- term of the share repurchase programme and other characteristics: this share repurchase programme shall be valid until 19 October 2024 inclusive, *i.e.* the date of expiry of the authorisation requested from the AGM of Shareholders to be held on 19 April 2023.

As of the date of this document, the Company has not entered into any liquidity agreement with an independent investment services provider in the context of the share repurchase programme.

## Share Repurchase Programme 2022

In February 2022, the Company started implementing a share buyback programme that was conferred by Board of Directors on 12 April 2022 following the authorisation by the Company's Annual General Meeting of shareholders on 12 April 2022. This share buyback programme is reported in accordance with the Market Abuse Regulation.

# 3.4 Dividends

# 3.4.1 Dividends and Cash Distributions Paid

Cash distributions paid to the shareholders are set forth in the table below:

Financial year	Date of the cash distribution payment	Gross amount per share <sup>(1)</sup>
2016	20 April 2017	€1.35
2017	18 April 2018	€1.50
2018	17 April 2019	€1.65
2019	N/A	€0
2020	N/A	€0
2021	21 April 2022	€1.50

(1) Note: figures take into account the number of shares outstanding at the date of payment.

# 3.4.2 Dividend Policy of the Company

In December 2013, Airbus formalised a dividend policy demonstrating a strong commitment to shareholder returns. This policy targets sustainable growth in the dividend within a pay-out ratio of 30%-40%.

The Board of Directors will propose to the Annual General Meeting the payment to shareholders on 27 April 2023 of a dividend of €1.80 per share (FY 2021: €1.50).

The solid 2022 financial performance and our confidence in the future underpin the dividend proposal.

The proposed dividend increases the pay-out ratio from 28% for 2021 to 33% for 2022 and demonstrates our commitment to sustained dividend growth. The record date should be 26 April 2023.

# 3.4.3 Unclaimed Dividends

Pursuant to the Articles of Association, the claim for payment of a dividend or other distribution approved by the shareholders' meeting shall lapse five years after the day on which such claim becomes due and payable. The claim for payment of interim

# 3.4.4 Taxation

The statements below represent a broad analysis of the current tax laws of the Netherlands. The description is limited to the material tax implications for a holder of the Company's shares (the "**Shares**") who is not and is not deemed to be resident in the Netherlands for any Dutch tax purposes (a "**Non-Resident Holder**"). Certain categories of holders of the Company's shares may be subject to special rules which are not addressed below dividends shall lapse five years after the day on which the claim for payment of the dividend against which the interim dividend could be distributed becomes due and payable.

and which may be substantially different from the general rules described below. Investors who are in doubt as to their tax position in the Netherlands and in their state of residence should consult their professional advisors. Where the summary refers to "the Netherlands" or "Netherlands" or "Dutch", it refers only to the European part of the Kingdom of the Netherlands.

# Withholding Tax on Dividends

In general, a dividend distributed by the Company in respect of Shares will be subject to Dutch withholding tax at a statutory rate of 15%. Dividends include *inter alia* dividends in cash or in kind, deemed and constructive dividends, (partial) repayments of paid-in capital not recognised as capital for Dutch dividend withholding tax purposes, and liquidation proceeds in excess of the average paid-in capital recognised as capital for Dutch dividend withholding tax purposes. Stock dividends paid out of the Company's paid-in-share premium, recognised as capital for Dutch dividend withholding tax purposes, will not be subject to this withholding tax.

A Non-Resident Holder of Shares can be eligible for a partial or complete exemption or refund of all or a portion of the above withholding tax pursuant to domestic rules or under a tax convention that is in effect between the Netherlands and the Non-Resident Holder's country of residence for tax purposes. The Netherlands has concluded such conventions with the US, Canada, Switzerland, Japan, almost all European Union Member States and other countries.

# Conditional Withholding Tax on Dividends per 2024

As of 1 January 2024, a conditional withholding tax may apply against the highest corporate tax rate (i.e. 25.8% in 2023) on dividends distributed by the Company to an affiliated (gelieerde) entity of it if such entity (i) is considered to be resident (gevestigd) in a jurisdiction that is listed in the annually updated Dutch Regulation on low-taxing states and non-cooperative jurisdictions for tax purposes (Regeling laagbelastende staten en niet-coöperatieve rechtsgebieden voor belastingdoeleinden), or (ii) has a permanent establishment located in such jurisdiction to which the interest is attributable, or (iii) is entitled to the interest payable for the main purpose or one of the main purposes to avoid taxation for another person, or (iv) is not considered to be the recipient of the interest in its jurisdiction of residence because such jurisdiction treats another (lower-tier) entity as the recipient of the interest (a hybrid mismatch), or (v) is not treated as resident anywhere (also a hybrid mismatch), or (vi) is a reverse hybrid whereby the jurisdiction of residence of a participant that has a qualifying interest (kwalificerend belang) in the reverse hybrid treats the reverse hybrid as tax transparent and that participant would have been taxable based on one (or more) of the items in (i)-(v) above had the interest been due to the participant directly, all within the meaning of the Withholding Tax Act 2021 (Wet bronbelasting 2021).

If the dividend withholding tax and the conditional dividend withholding tax as per 2024 will cumulate, the conditional dividend withholding tax will be reduced by the actual dividend withholding tax levied resulting in that the aggregate tax rate on dividends may rise from 15% to the highest corporate tax rate (*i.e.* 25.8% in 2023).

## Withholding Tax on Sale or Other Dispositions of Shares

Payments on the sale or other dispositions of Shares will not be subject to Dutch withholding tax, unless the sale or other disposition is, or is deemed to be, made to the Company or a direct or indirect subsidiary of the Company. In principle, a redemption or sale to the Company or a direct or indirect subsidiary of the Company will be deemed to be a dividend and will be subject to the rules set forth in "Withholding Tax on Dividends" above.

# Taxes on Income and Capital Gains

A Non-Resident Holder who receives dividends distributed by the Company on Shares or who realises a capital gain derived from Shares, will not be subject to Dutch taxation on income or a capital gain unless:

- the income or capital gain is attributable to an enterprise or part thereof which is either effectively managed in the Netherlands or carried on through a permanent establishment (vaste inrichting) or permanent representative (vaste vertegenwoordiger) taxable in the Netherlands and the holder of Shares derives profits from such enterprise (other than by way of the holding of securities); or
- the Non-Resident Holder is an entity and has, directly or indirectly, a substantial interest (*aanmerkelijk belang*) or a deemed substantial interest in the Company and such interest is held by the Non-Resident Holder with the main purpose of or one of the main purposes of avoiding personal income tax for another person; or
- the Non-Resident Holder is an individual and such holder or a connected person to such holder (verbonden persoon) has, directly or indirectly, a substantial interest (aanmerkelijk belang) or a deemed substantial interest in the Company which is not attributable to an enterprise; or
- the income or capital gain qualifies as income from miscellaneous activities (*belastbaar resultaat uit overige werkzaamheden*) in the Netherlands as defined in the Dutch Income Tax Act 2001 (*Wet inkomstenbelasting 2001*), including without limitation, activities that exceed normal, active portfolio management (*normaal actief vermogensbeheer*).

Generally, a Non-Resident Holder of Shares will not have a substantial interest in the Company's share capital, unless the Non-Resident Holder, alone or together with certain related persons holds, jointly or severally directly or indirectly, Shares in the Company, or a right to acquire Shares in the Company representing 5% or more of the Company's total issued and outstanding share capital or any class thereof. Generally, a deemed substantial interest exists if all or part of a substantial interest has been or is deemed to have been disposed of with application of a roll-over relief.

# Gift or Inheritance Taxes

Dutch gift or inheritance taxes will not be levied on the occasion of the transfer of Shares by way of gift by, or on the death of, a Non-Resident Holder, unless the transfer is construed as an inheritance or gift made by or on behalf of, a person who, at the time of the gift or death, is or is deemed to be resident in the Netherlands for the purpose of the relevant provisions.

# Value Added Tax

There is no Dutch value added tax payable by a holder of Shares in respect of dividends on the Shares or on the transfer of the Shares.

# Other Taxes and Duties

There is no Dutch registration tax, stamp duty or any other similar tax or duty other than court fees payable in the Netherlands by a holder of Shares in respect of or in connection with the execution, delivery and/or enforcement by legal proceedings (including any foreign judgement in the courts of the Netherlands) with respect to the dividends on the Shares or on the transfer of the Shares.

## Residence

A Non-Resident Holder will not become resident, or be deemed to be resident, in the Netherlands solely as a result of holding a Share or of the execution, performance, delivery and/or enforcement of rights in respect of the Shares.



# Corporate Governance

4.1	Management and Control	204
4.1.1	Corporate Governance Arrangements	204
4.1.2	Dutch Corporate Governance Code, "Comply or Explain"	228
4.1.3	Enterprise Risk Management System	229
4.1.4	Internal Audit	231
4.2	Interests of Directors and Principal Executive Officers	232
4.2.1	Remuneration Policy	232
4.2.2	Long-Term Incentives Granted to the Chief Executive Officer	247
4.2.3	Related Party Transactions	247
4.3	Employee Success Sharing and Incentive Plans	248
4.3.1	Employee Success Sharing and Incentive Agreements	248
4.3.2	Employee Share Ownership Plans	248
4.3.3	Long-Term Incentive Plans	249

# 4.1 Management and Control

The corporate governance arrangements of the Company were substantially changed pursuant to the Multiparty Agreement, including changes in the composition of the Board of Directors and the rules governing its internal affairs (the **"Board Rules**"). These changes are intended to further normalise and simplify the Company's corporate governance, reflecting an emphasis on best corporate governance practices and the absence of a controlling shareholder group. Below is a summary description of such changes.

# 4.1.1 Corporate Governance Arrangements

# 4.1.1.1 Board of Directors

#### a) Composition, Powers and Rules

Under the Articles of Association, the Board of Directors consists of at most 12 Directors. Under the Board Rules, each Board Director shall retire at the close of the AGM held three years following his or her appointment, unless the said mandate is renewed. Under the Board Rules, at least a majority of the Members of the Board of Directors (i.e. 7/12) must be European Union nationals ("EU"; any reference in the Board Rules to the EU includes the UK and its constituent countries, notwithstanding the withdrawal of the UK from the EU) (including the Chairman of the Board of Directors) and a majority of such majority (i.e. 4/7) must be both EU nationals and residents. No Director may be an active civil servant. The Board of Directors has one Executive Director and 11 Non-Executive Directors. While the Board of Directors appoints the Chief Executive Officer of the Company (the "CEO"), the CEO is required to be an Executive Director and must be an EU national and resident; therefore it is anticipated that the Board of Directors will appoint as CEO the person appointed by the shareholders as an Executive Director. At least nine of the Non-Executive Directors must be "Independent Directors" (including the Chairman of the Board of Directors).

Under the Board Rules, an "Independent Director" is a Non-Executive Director who is independent within the meaning of the Dutch Corporate Governance Code (the "**Dutch Code**") and meets additional independence standards. Specifically, where the Dutch Code would determine non-independence, in part, by reference to a Director's relationships with shareholders who own at least 10% of the Company, the Board Rules determine such Director's non-independence, in relevant part, by reference to such Director's relationships with shareholders who own at least 5% of the Company. According to the criteria of the Dutch Code and the Board Rules, all Non-Executive Directors (including the Chairman) presently qualify as an "Independent Director".

The Remuneration, Nomination and Governance Committee of the Board of Directors (the "**RNGC**") is charged with recommending to the Board of Directors the names of candidates to succeed Board Members after consultation with the Chairman of the Board of Directors and the CEO.

The Board of Directors, deciding by simple majority of the votes cast (a "**Simple Majority**"), proposes individuals to the shareholders' meeting of the Company for appointment as

Directors by the shareholders' meeting. No shareholder or group of shareholders, or any other entity, has the right to propose, nominate or appoint any Directors other than the rights available to all shareholders under Dutch law.

In addition to the membership and composition rules described above, the RNGC, in recommending candidates for the Board of Directors, and the Board of Directors in its resolutions proposed to the shareholders' meeting regarding the renewal or appointment of Directors, are both required to apply the following principles:

- the preference for the best candidate for the position;
- the preference for gender diversity between equal profiles;
- the maintenance of appropriate skills mix and geographical experience;
- the maintenance, in respect of the number of Members of the Board of Directors, of the observed balance among the nationalities of the candidates in respect of the location of the main industrial centres of the Company (in particular among the nationals of France, Germany, Spain and the United Kingdom, where these main industrial centres are located); and
- at least a majority of the Members of the Board of Directors (*i.e.* 7/12) shall be EU nationals (including the Chairman), and a majority of such majority (*i.e.* 4/7) shall be both EU nationals and residents (including the UK and its constituent countries, notwithstanding a withdrawal of the UK from the EU).

In accordance with these principles the Board of Directors shall continue to seek greater diversity with respect to gender, age, geography, education, profession and background.

In 2022, Mrs Rummelhoff and Mr Wood joined the Board of Directors as non-Executive Directors replacing, respectively, Mr Tavares and Lord Drayson. Irene Rummelhoff has substantial experience in the energy sector, notably in the field of energy transition and renewables. Antony Wood notably brings a comprehensive experience of the aerospace industry and defence sector. Both have the right competencies and personal skills to fulfil their position in line with the Board of Directors' expectations and the evolution of the Company's business.

At the end of 2022, the average age of the members of the Board of Directors was 60. The proportion of female representation on the Board of Directors is one third. The Board of Directors composition shows a balanced mix of experience with, for example, seven members having aerospace industry skills, five having manufacturing and production skills, five having sustainability skills, five having geopolitical skills, nine having finance skills and four having information or data management skills. More details about the diversity of the members of the Board of Directors are available in the table (Airbus SE Board of Directors until AGM 2023).

The Board of Directors is required to take into account, in the resolutions proposed in respect of the renewal or nomination of Directors presented to the shareholders' meeting, the undertakings of the Company to the French State, pursuant to the amendment to the French State Security Agreement, and to the German State, pursuant to the German State Security Agreement, in each case as described more fully above. In practice, this means that at all times the Board of Directors needs to have: (i) two Directors who should also be French Defence Outside Directors (as defined above) of the French Defence Holding Company (as defined above) who have been proposed by the Company and consented to by the French State and (ii) two Directors who should also be German Defence Outside Directors (as defined above) of the German Defence Holding Company (as defined above) who have been proposed by the Company and consented to by the German State.

The RNGC endeavours to avoid a complete replacement of outgoing Directors by new candidates, and draws up an appointment and reappointment schedule for the Directors after consultation with the Chairman and the CEO. In drawing up such a schedule, the RNGC considers the continuity of companyspecific knowledge and experience within the Board of Directors, also taking into account that a Director should at the time of his/ her appointment or re-appointment not be older than 75 years and ensuring that at least one third of Directors' positions are either renewed or replaced every year for a term of three years. This is to avoid large block replacements of Directors at one single AGM, with the corresponding loss of experience and integration challenges, provided that exceptions to these rules may be agreed by the Board of Directors if specific circumstances provide an appropriate justification for such exceptions.

#### b) Role of the Board of Directors

Most Board of Directors' decisions can be made by a Simple Majority, but certain decisions must be made by a two-thirds majority (*i.e.* eight favourable votes) of votes cast by the Directors regardless of whether they are present or represented in respect of the decision (a "**Qualified Majority**"). In addition, amendments to certain provisions of the Board Rules require the unanimous approval of the Board of Directors, with no more than one Director not being present or represented (including provisions relating to nationality and residence requirements with respect to Members of the Board of Directors and the Executive Committee). However, no individual Director or class of Directors has a veto right with respect to any Board of Directors' decisions.

The Board Rules specify that in addition to the Board of Directors' responsibilities under applicable law and the Articles of Association, the Board of Directors is responsible for certain enumerated categories of decisions. Under the Articles of Association, the Board of Directors is responsible for the management of the Company. Under the Board Rules, the Board of Directors delegates the execution of the strategy as approved by the Board of Directors and the day-to-day management of the Company to the CEO, who, supported by the Executive Committee and its executive leadership team, makes decisions with respect to the management of the Company. However, the CEO should not enter transactions that form part of the

key responsibilities of the Board of Directors, unless these transactions have been approved by the Board of Directors.

Matters that require Board of Directors' approval include among others, the following items (by Simple Majority unless otherwise noted):

- approving any change in the nature and scope of the business of the Company;
- debating and approving the overall strategy and the strategic plan of the Company;
- approving the operational business plan of the Company (the "Business Plan") and the yearly budget of the Company (the "Yearly Budget"), including the plans for investment, R&D, Employment, Finance and, as far as applicable, major programmes;
- nominating, suspending or revoking the Chairman of the Board of Directors and the CEO (Qualified Majority);
- approving of all the members of the Executive Committee as proposed by the CEO and their service contracts and other contractual matters in relation to the Executive Committee and deciding upon the appointment and removal of the Secretary to the Board of Directors on the basis of the recommendation of the RNGC;
- approving the relocation of the headquarters of the principal companies of the Company and of the operational headquarters of the Company (Qualified Majority);
- approving decisions in connection with the location of new industrial sites material to the Company or the change of the location of existing activities that are material to the Company;
- approving decisions to invest and initiate programmes financed by the Company, acquisition, divestment or sale decisions, in each case for an amount in excess of €300 million;
- approving decisions to invest and initiate programmes financed by the Company, acquisition, divestment or sale decisions, in each case for an amount in excess of €800 million (Qualified Majority);
- approving decisions to enter into and terminate strategic alliances at the level of the Company or at the level of one of its principal subsidiaries (Qualified Majority);
- approving matters of shareholder policy, major actions or major announcements to the capital markets; and
- approving decisions in respect of other measures and business of fundamental significance for the Company or which involves an abnormal level of risk.

The Board of Directors must have a certain number of Directors present or represented at a meeting to take action. This quorum requirement depends on the action to be taken. For the Board of Directors to make a decision on a Simple Majority matter, a majority of the Directors must be present or represented. For the Board of Directors to make a decision on a Qualified Majority matter, at least ten of the Directors must be present or represented. If the Board of Directors cannot act on a Qualified Majority Matter because this quorum is not satisfied, the quorum would decrease to eight of the Directors at a new duly called meeting.

In addition, the Board Rules detail the rights and duties of the members of the Board of Directors and set out the core principles which each member of the Board of Directors shall comply with and shall be bound. These principles include acting in the best interests of the Company and its stakeholders, devoting necessary time and attention to the carrying out of their duties and avoiding any and all conflicts of interest.

## c) The Board of Directors

#### (i) Airbus SE Board of Directors until Annual General Meeting 2023

	oard member Gender, Nationality	Status	Since	Term expires		occupation mandates	Directo	r expertise	Board attendance	Commi Audit	ttee atter RNGC	ndance ECS
	René OBERMANN 59, M, German	Independent	2018, previous re-election in 2021	2024	Chairman of the Directors of A Directors of A Managing Directors Pincus Deutse	irbus SE and actor of Warburg	(R) (B) (B) (B) (B) (B) (B) (B) (B) (B) (B	B & Q	2 13/13			
	<b>Guillaume</b> <b>FAURY</b> 54, M, French	Executive	2019, previous re-election in 2022	2025	Chief Executiv of Airbus SE, of the Board of of AXA SA	Member	<u> </u>	} K 🕅 (\$	) 13/13			
	Victor CHU 65, M, Chinese / British	Independent	2018, previous re-election in 2021	2024	Chairman and Eastern Invest and Member of Nomura Ho	tment Group of the Board	6335	🖹 🔊 ¥	10/13	5/5		
	<b>Jean-Pierre</b> <b>CLAMADIEU</b> 64, M, French	Independent	2018, previous re-election in 2021	2024	Chairman of the of Engle and No. of the Board of the Boar	Nember	F.	) Bai¢	) 13/13		5/5	<u>Q</u> 4/4
	Ralph D. CROSBY, Jr. 75, M, American	Independent	2013, previous re-election in 2020	2023 <sup>(2)</sup>	Member of the of Directors of Holdings, LP		(?) Ţ	\$X\$	13/13			4/4
	Mark DUNKERLEY 59, M, British / American	Independent	2020	2023(2)	Member of the of Directors of Airlines Inc. ar Airlines	Spirit	(?) (†)	X®¥	13/13	5/5	4/4 (post AGM)	
0	Stephan GEMKOW 63, M, German	Independent	2020	2023(2)	Member of the of Directors of IT Group and Zürich AG	Amadeus	() ()	Kēq	13/13	5/5		
	<b>Catherine</b> <b>GUILLOUARD</b> 58, F, French	Independent	2016, previous re-election in 2022	2025	Member of the Supervisory E and Chairwor the Superviso of Ingenico	Board of KPN nan of	E @ Z	(Bai¢	) 13/13	<u>)</u> 5/5		4/4
	Amparo MORALEDA 58, F, Spanish	Independent	2015, previous re-election in 2021	2024	Member of the of Directors of Maersk A/S, ( and Vodafone	A.P. Moller - CaixaBank SA	]:َڇَ <sup>:</sup> (يَ	14. 19. 19. 19. 19. 19. 19. 19. 19. 19. 19	13/13		<u>)</u> 5/5	3/4
	<b>Claudia NEMAT</b> 54, F, German	Independent	2016, previous re-election in 2022	2025	Member of the of Manageme Telekom AG	e Board Int of Deutsche	<	ē 2 (	12/13		4/5	
	Irene RUMMELHOFF 56, F, Norwegian	Independent	2022	2025			(C) (D)	\$ <b>\$</b> \$	<b>10/10</b> (post AGM)			3/3 (pos AGN
	<b>Tony</b> <b>WOOD</b> <sup>(3)</sup> 56, M, British	Independent	2022	2026	Member of th of Directors of National G		63 <del>(j)</del> {t	\$ <i>\$\$\$</i> ¥	1/1 (from Dec BoD)			
	Board and Commi	ttee meeting	s in 2022						13	5	5	4
-	Average attendance	e rate in 202	2						96%	100%	95%	95%
	22 3		{22	}	X		<u></u>			¥	(*	ÅØ)
	Chair Global Business	Engineering & Technology	Manufac & Produ		Aerospace Industry	Finance & Audit	Geopolitical Economics	Defence Industry	Information & Data Management	Asia	Susta	ainabilit

(3) Appointed at December 2022 Board of Directors' (BoD) meeting, subject to appointment by 2023 AGM.

(4) Two Ad Hoc Committee meetings were held in 2022 to address some specific strategic topics (as per 4.1.3 Board Committees section).

#### (ii) Curriculum Vitae and Other Mandates and Duties Performed in any Company by the Members of the Board of Directors in 2022

The Company has not appointed observers to the Board of Directors. Pursuant to applicable Dutch law, the employees are not entitled to elect a Director. There is no minimum number of shares that must be held by a Director.

### **René OBERMANN**



59 years old Director since 2018, Re-elected in 2021

Independent



#### **CURRICULUM VITAE**

René Obermann is Co-Head of Europe and Managing Director of Warburg Pincus Deutschland GmbH, a leading global private equity firm that he joined in 2015. In addition, he is Deputy Chairman of the Supervisory Board at IONOS Group SE, a leading European web hosting and cloud company, and a Member of the Board of Directors at ISAT Connect Bidco Limited (the holding company for the Inmarsat group), a satellite network provider. René Obermann previously served as a member of the Board of various companies including Allianz Deutschland AG, Spotify and Telenor.

René worked as CEO of Ziggo BV in The Netherlands in 2014 until the merger with LibertyGlobal's UPC in November 2020. Prior to Ziggo, René worked at Deutsche Telekom Group (DT) from 1998 until 2013. After running DT's mobile Division (T-Mobile International), he was appointed as CEO of Deutsche Telekom AG in November 2006, where he remained until December 2013.

René began his career with a business traineeship at BMW AG in Munich. Next, he founded his own business in 1986: ABC Telekom, a company distributing telecommunication equipment and providing technical services. After the acquisition of ABC Telekom by Hutchison Whampoa in 1991, René became Managing Partner of the resulting company: Hutchison Mobilfunk GmbH. Between 1993 and 1998, he was CEO of that company.

From 2007-2013, René also served as Vice-President of the German Association for Information Technology, Telecommunications and New Media (BITKOM).

#### **CURRENT MANDATES**

- Chairman of the Board of Directors of Airbus SE;
- Managing Director of Warburg Pincus Deutschland GmbH;
- Deputy Chairman of the Supervisory Board of IONOS Group SE;
- Member of the Board of Directors of ISAT Connect Bidco Limited (the holding company for the Inmarsat Group).

- Chairman of the Supervisory Board of 1&1 IONOS SE (until September 2021);
- Member of the Supervisory Board of Allianz Deutschland AG (until March 2020);
- Member of the Supervisory Board of Inexio Informationstechnologie und Telekommunikation KGaA (until September 2019);
- Member of the Board of Directors of Telenor ASA (until August 2019);
- Member of the Board of Directors of ThyssenKrupp AG (until August 2018);
- Managing Director of Warburg Pincus LLC, London (until July 2018).

#### **Guillaume Faury**



55 years old Director since 2019 Re-elected in 2022 Executive

#### **CURRICULUM VITAE**

Guillaume Faury was appointed Airbus Chief Executive Officer (CEO) in April 2019 and was reappointed in 2022. Guillaume leads the Company's Executive Committee. He was previously President of Airbus' commercial aircraft business, a role he had held since February 2018.

Additionally, since April 2021, Guillaume is a member of the Board of Directors of AXA SA and since July 2021 he is the President of the *Groupement des Industries Françaises de l'Aéronautique et du Spatial* (GIFAS), the French aerospace industries association.

Prior to this, Guillaume was Chief Executive Officer of Airbus Helicopters (2013-2018), where his achievements included restructuring its manufacturing system and introducing new technologies. Before that, he enjoyed a four-year spell in the car industry at Peugeot (2009-2013), the French automotive manufacturer, rising to become the Executive Vice-President for research and development and a member of the company's management board. He presided over significant advances in Peugeot's lower-emissions hybrid-engine technology and the overhaul of the company's product range, among other accomplishments.

Between 1998 and 2008, he held various leadership positions in engineering, programmes and flight testing in Airbus' helicopter business, which at the time operated under the name of Eurocopter. He became Executive Vice-President for Programmes and a member of the Eurocopter Executive Committee, before being appointed as Executive Director for research and development.

Guillaume began his career in 1992 as a flight-test engineer for the Eurocopter Tiger helicopter in the *Direction Générale de l'Armement* (DGA), the French government agency responsible for the development and purchase of defence systems for the French armed forces.

He graduated from the École polytechnique in Paris in 1990 and, subsequently, from the École nationale supérieure de l'aéronautique et de l'espace in Toulouse.

Guillaume's love of flying and aviation dates back to his childhood. He is a qualified light-aircraft pilot and helicopter flight-test engineer with 1,300 hours of flying experience. He was born in 1968 in Cherbourg, Normandy, and is married with three children.

#### **CURRENT MANDATES**

- Chief Executive Officer, Member of the Board of Directors and of the Executive Committee of Airbus SE;
- President of Airbus SAS;
- Member of the Advisory Board of AIRBUS GROUP VENTURES FUND II, LP;
- Vice Chairman of the Board of Directors of AeroSpace and Defence Industries Association of Europe (until June 2023);
- President of Groupement des Industries Françaises Aéronautiques et Spatiales (GIFAS) (until July 2023);
- Member of the Board of Directors of AXA SA.

- Chairman of the Board of Directors of Airbus Canada Managing GP Inc. (until December 2021);
- Chairman of the Board of Directors of Airbus US A220, Inc. (until December 2021);
- Chairman of the Supervisory Board of Airbus Operations GmbH (until June 2020);
- Chairman of the Board of Directors of Airbus Corporate Foundation (until April 2020);
- Chairman of the Board of Directors of Airbus (China) Enterprise Management and Services Co. Limited (until November 2019);
- Member of the Board of Directors of Airbus Africa and Middle East FZE (until November 2019);
- Member of the Board of Directors of Airbus Americas, Inc. (until October 2019);
- Member of the Board of Directors of Tallano Technologies SAS (until September 2019);
- Chairman of the Board of Directors of Airbus Helicopters España, SA (until July 2018);
- Member of the Supervisory Board of Airbus Helicopters Deutschland GmbH (until May 2018);
- Managing Director (*Directeur Général*) of Airbus SAS (until April 2018);
- President of Airbus Helicopters (SAS) (until April 2018);
- President of Airbus Helicopters Holding (SAS) (until April 2018);
- Chairman of the Board of Directors of Airbus Helicopters, Inc. (until April 2018).

## **Victor Chu**



65 years old Director since 2018, Re-elected in 2021 Independent

63X 🗟 🕷 ¥

#### **CURRICULUM VITAE**

Victor Chu graduated as a lawyer in London. He was admitted to practice law in England and Hong Kong. After completing his training with Herbert Smith, the City law firm, Victor moved back to Hong Kong in 1982 with Herbert Smith. He has since handled a wide array of mandates in the field of corporate, commercial and securities law, with special emphasis on China and regional investment transactions. In late 1985, he founded Victor Chu & Co., which has become one of the leading law firms in Hong Kong.

In 1988, Victor Chu created the First Eastern Investment Group, a Hong Kong based international investment firm which he has lead since then as Chairman and CEO. First Eastern specialises in private equity investments, venture capital investments and investments in the expansion stage of business development. Victor Chu was part of the first wave of specialists in the Chinese market. He penetrated China early and built a lot of relationships at the highest level in the country. Victor Chu also currently serves as a Member of the Board of Nomura Holdings Inc.

Victor Chu has been instrumental in gaining the confidence of major international investors and institutions ready to co-invest with First Eastern Investment Group. Key projects have included toll roads, water treatment operations, property and manufacturing industries and FinTech, as well as the launch of Japanese budget airline Peach Aviation.

Victor Chu is an extremely respected business figure in Hong Kong and Asia. In addition to his business activities, he has been very active with several international institutions such as The World Economic Forum and The Royal Institute of International Affairs. He is also a generous philanthropist in the field of environmental protection (having served on Global Ocean Commission and WWF) and education (currently Chair of Council at University College London).

#### **CURRENT MANDATES**

- Member of the Board of Directors of Airbus SE;
- Chairman and CEO of First Eastern Investment
- Group; - Member of the Board of Grand Harbour Marina PLC:
- Member of the Board of Camper & Nicholsons Marina Investments;
- Member of the Board of FE Securities;
- Member of the Board of Peach Aviation;
- Member of the Board of Evolution Securities Asia;
- Member of the Board of Sustainable Development Capital;
- Co-Chair of the International Business Council (by World Economic Forum);
- Senior Partner of Victor Chu & Co;
- Member of the Board of Nomura Holdings, Inc.

- Alternate Member of the Board of China
- Merchants China Direct (until September 2021); - Member of the Board of China Merchants China Direct (until April 2020).

#### Jean-Pierre Clamadieu



64 years old Director since 2018, Re-elected in 2021 Independent

(₹):
(₹):
(₹):
(₹):
(₹):
(₹):
(₹):
(₹):
(₹):
(₹):
(₹):
(₹):
(₹):
(₹):
(₹):
(₹):
(₹):
(₹):
(₹):
(₹):
(₹):
(₹):
(₹):
(₹):
(₹):
(₹):
(₹):
(₹):
(₹):
(₹):
(₹):
(₹):
(₹):
(₹):
(₹):
(₹):
(₹):
(₹):
(₹):
(₹):
(₹):
(₹):
(₹):
(₹):
(₹):
(₹):
(₹):
(₹):
(₹):
(₹):
(₹):
(₹):
(₹):
(₹):
(₹):
(₹):
(₹):
(₹):
(₹):
(₹):
(₹):
(₹):
(₹):
(₹):
(₹):
(₹):
(₹):
(₹):
(₹):
(₹):
(₹):
(₹):
(₹):
(₹):
(₹):
(₹):
(₹):
(₹):
(₹):
(₹):
(₹):
(₹):
(₹):
(₹):
(₹):
(₹):
(₹):
(₹):
(₹):
(₹):
(₹):
(₹):
(₹):
(₹):
(₹):
(₹):
(₹):
(₹):
(₹):
(₹):
(₹):
(₹):
(₹):
(₹):
(₹):
(₹):
(₹):
(₹):
(₹):
(₹):
(₹):
(₹):
(₹):
(₹):
(₹):
(₹):
(₹):
(₹):
(₹):
(₹):
(₹):
(₹):
(₹):
(₹):
(₹):
(₹):
(₹):
(₹):
(₹):
(₹):
(₹):
(₹):
(₹):
(₹):
(₹):
(₹):
(₹):
(₹):
(₹):
(₹):
(₹):
(₹):
(₹):
(₹):
(₹):
(₹):
(₹):
(₹):
(₹):
(₹):
(₹):
(₹):
(₹):
(₹):
(₹):
(₹):
(₹):
(₹):
(₹):
(₹):
(₹):
(₹):
(₹):
(₹):
(₹):
(₹):
(₹):
(₹):
(₹):
(₹):
(₹

#### **CURRICULUM VITAE**

Jean-Pierre Clamadieu graduated from École Nationale Supérieure des Mines de Paris before becoming Chief Engineer of the Corps of Mines. Between 1981 and 1993, he worked mainly for the French Ministry of Industry and as Technical Advisor to the Minister of Labor.

In 1993, Jean-Pierre Clamadieu joined RhônePoulenc to develop new activities in the field of automobile pollution control. In the following years, he held several executive positions in the Rhodia group, as President of Rhodia's Chemicals in Latin America, President of Rhodia Eco Services, Senior Vice-President for Rhodia Corporate Purchasing, President of Rhodia Organic Fine Chemicals Division and President of Rhodia Pharmaceuticals & Agrochemicals Division.

In October 2003, Mr Clamadieu was appointed CEO of Rhodia, and became its Chairman & CEO in March 2008. Following a merger between Rhodia and the Belgian chemical group Solvay in 2011, Mr Clamadieu was appointed CEO of the new Solvay group. Since his appointment, Jean-Pierre Clamadieu led the integration of the new group and its transformation into a major player in the field of specialty chemicals and advanced materials, which combines industrial competitiveness with the quest for sustainable solutions for its clients. His mandate at Solvay SA ended in March 2019.

Since May 2018, Mr Clamadieu serves as Chairman of the Board of Directors of ENGIE, a French energy company. He also serves as a Member of the Board of Directors at AXA SA.

Jean-Pierre Clamadieu also promotes an ambitious and coordinated European energy policy.

#### **CURRENT MANDATES**

- Member of the Board of Directors of Airbus SE;
- Chairman of the Board of ENGIE;
- Member of the Board of Directors of AXA SA (until April 2023);
- Chairman of the Board of Opéra National de Paris.

- Chairman of the Executive Committee and CEO of Solvay SA (until March 2019);
- Member of the Board of Solvay Specialty Chemicals Asia Pacific Pte. Ltd (Singapore) (until March 2019);
- Director of Cytec Industries Inc. (until March 2019);
- Director Cytec UK Holding Inc. (until March 2019);
- Member of the Board of Solvay Finances SA (Luxembourg) (until March 2018);
- Member of the Board of Faurecia SA (France) (until February 2018).

## Ralph Dozier Crosby, Jr.



75 years old Director since 2013, Re-elected in 2020 Independent

#### **CURRICULUM VITAE**

Ralph Crosby is a Member of the Board of Directors of Excelitas Holdings, LP, headquartered in Boston. Previously, he served until May 2021 as an Independent Director of American Electric Power headquartered in Columbus, Ohio, where he chaired the Human Resources Committee. He was Member of the Executive Committee of EADS from 2002 -2012 as well as Chairman and CEO of EADS North America from 2002 - 2009. Prior to joining EADS, Mr Crosby was an Executive within Northrop Grumman Corporation, where he had served as a Member of the Corporate Policy Council with positions including President of the Integrated Systems Sector, Corporate Vice-President and General Manager of the company's Commercial Aircraft Division and of the B-2 Division. Prior to his industry career, Mr Crosby served as an officer in the US Army, where his last military assignment was as military staff assistant to the Vice-President of the United States. Mr Crosby is a graduate of the US Military Academy at West Point, and holds Master's degrees from Harvard University, and the University of Geneva, Switzerland. He is the recipient of the James Forrestal Award from the National Defense Industrial Association and has been awarded *Chevalier of the Légion d'Honneur* of France.

#### **CURRENT MANDATES**

- Member of the Board of Directors of Airbus SE;
- Member of the Board of Directors of Excelitas Holdings, LP.

- Member of the Board of Directors of American Electric Power Corporation (until May 2021);
- Member of the Board of Directors and of the Executive Committee of the Atlantic Council of the United States (until August 2018).

## Mark DUNKERLEY



59 years old Director since 2020 Independent  $\bigcirc \bigcirc & \textcircled{} & \textcircled{} & \swarrow & \downarrow$ 

#### **CURRICULUM VITAE**

Mark Dunkerley received his BS in Economics from The London School of Economics and Political Science and his MS in Air Transport Management from Cranfield University in the UK.

Between 1989-1999, he held various senior positions at British Airways Plc. in a corporate strategy capacity as well as in regional roles in Europe and the USA encompassing notably the management of sales, marketing, customer services, operations, finance, industrial relations, human resources and alliances. Thereafter, Mr Dunkerley successively served as President and COO of Worldwide Flight Services, a leading multinational ground handling business, as Executive Vice-President at the San Francisco-based aviation consultancy firm, Roberts Roach & Associates and as COO at Sabena Airlines Group.

In 2002, Mark Dunkerley joined Hawaiian Airlines, first as President and COO and from 2005 as President and CEO (including of the parent company, Hawaiian Holdings, Inc.) where he led the transformation of the company from bankruptcy into one of the world's most successful airlines from which he retired in 2018. Mr Dunkerley currently serves as Non-Executive Director of Spirit Airlines Inc., a NASDAQ listed US airline and of Volotea Airlines, a privately-owned low-cost airline operating in Europe.

#### **CURRENT MANDATES**

- Member of the Board of Directors of Airbus SE;Member of the Board of Directors of Spirit
- Airlines Inc.; Member of the Reard of Directory of V
- Member of the Board of Directors of Volotea Airlines;
- Member of the Board of Directors of the Smithsonian Air & Space Museum.

- President, CEO and Board Member of the Board of Directors of Hawaiian Airlines Inc. (until March 2018);
- President, CEO and Board Member of the Board of Directors of Hawaiian Holdings Inc. (until March 2018);
- Member of the Board of Governors of IATA (until March 2018);
- Member of the Board of Directors of Airlines of America (until March 2018);
- Member of the Board of Directors of Hawaii Chamber of Commerce and Business Roundtable (until March 2018).

## Stephan GEMKOW



63 years old Director since 2020 Independent

69 9 X 🖥 💬

#### **CURRICULUM VITAE**

Stephan Gemkow studied business administration at the University of Paderborn, Germany, and at St. Olaf College in Minnesota, USA.

From 1988 to 1990 he worked as a management consultant at BDO Deutsche Warentreuhand AG in Hamburg.

Between 1990 and 2012, he held various management positions at Deutsche Lufthansa AG in Frankfurt and Washington, such as Sales Manager, Head of Investors Relations, Head of Corporate Finance and Human Resources for the Cargo Division which he accompanied through a major reorganisation. From 2006 to 2012, Mr Gemkow served as Chief Financial Officer and a member of the Management Board of Deutsche Lufthansa AG which he successfully lead through growth, global expansion as well as the financial crisis. In 2012, he took the position of Chief Executive Officer and Chairman of the Board of Directors of Franz Haniel & Cie, one of the largest family-owned investment holdings, based in Germany, where he drove the company through important restructuring and investment phases in a complex stakeholder management context and where he remained until June 2019.

Mr Gemkow furthermore served as Chairman on the Supervisory Boards of TAKKT AG and Celesio AG (now known as McKesson Europe AG), and as member of the Supervisory Board of Evonik Industries AG. Stephan Gemkow currently holds positions as non-executive member in the Board of Directors of Amadeus IT Group, Flughafen Zürich AG and CD Waelzholz GmbH & Co. KG.

Stephan Gemkow currently serves as senior advisor to BNP Paribas Group Germany since May 2021.

#### **CURRENT MANDATES**

- Member of the Board of Directors of Airbus SE;
- Member of the Board of Directors of Airbus Defence and Space GmbH;
- Member of the Board of Directors of Amadeus IT Group SA;
- Member of the Board of Directors of Flughafen Zürich AG;
- Member of the Board of Directors of CD Waelholz GmbH & Co. KG.

- Member of the Board of Directors of JetBlue Airways Corporation (until March 2020);
- CEO and Chairman of the Board of Directors of Franz Haniel & Cie. GmbH (until June 2019);
- Chairman of the Supervisory Board of TAKKT AG (until May 2019).

#### **Catherine Guillouard**



58 years old Director since 2016, Re-elected in 2022 Independent

#### **CURRICULUM VITAE**

Catherine Guillouard began her career in 1993 at the Ministry of Economy in the French Treasury working for the department in charge of the Africa - CFA zone and later in the Banking Affairs Department. She joined Air France in 1997 as IPO Senior Project Manager. She was subsequently appointed Deputy Vice-President Finance Controlling in 1999, Senior Vice-President of Flight Operations in 2001, Senior Vice-President of Human Resources and Change Management in 2003 and Senior Vice-President of Finance in 2005. In September 2007, she joined Eutelsat as Chief Financial Officer and member of the Group Executive Committee.

Ms Guillouard joined Rexel in April 2013 as Chief Financial Officer and Group Senior Vice-President. Between May 2014 and February 2017 she was Deputy Chief Executive Officer of Rexel. From August 2017 to September 2022, Ms Guillouard served as Chairwoman and Chief Executive Officer of RATP Group, the third largest urban transportation operator in the world with nearly 16 million daily passengers in 12 countries and 4 continents. In April 2020, Ms Guillouard became a member of the Supervisory Board of KPN, one of the leading telecommunications and IT providers, market leader in the Netherlands. Ms Guillouard was appointed Chairwoman of the Supervisory Board of Ingenico, the global leader in payments acceptance solutions and services in 37 countries, on 30 September 2022. Ms Guillouard is also a member of the Board of Directors of Lottomatica, an Italy based gaming and betting company.

Catherine Guillouard, born in 1965, is a graduate of the Institute of Political Studies of Paris and the École Nationale d'Administration and she has a PhD of European laws (Panthéon-Sorbonne).

#### **CURRENT MANDATES** - Member of the Board of Directors of Airbus SE; - Member of the Supervisory Board of KPN; - Chairwoman of the Supervisory Board of Ingenico; - Member of the Board of Directors of Lottomatica.

- Chairwoman and Chief Executive Officer of RATP Group (until September 2022);
- Chairwoman of the Supervisory Board of RATP DEV (until September 2022):
- Member of the Supervisory Board of Systra (until July 2021);
- Member of the Board of Directors of ENGIE (until May 2019).

#### María Amparo Moraleda Martínez



58 years old Director since 2015, Re-elected in 2021

Independent

\$3°\$`\$

#### **CURRICULUM VITAE**

Amparo Moraleda graduated as an industrial engineer from the ICAI (Escuela Técnica Superior de Ingeniería Industrial) Madrid and holds a PDG from IESE Business School in Madrid. Between January 2009 and February 2012, she was Chief Operating Officer of Iberdrola SA's International Division with responsibility for the United Kingdom and the United States. She also headed Iberdrola Engineering and Construction from January 2009 to January 2011. Previously, she served as General Manager of IBM Spain and Portugal (2001-2009). In 2005 her area of responsibility was extended to encompass Greece, Israel and Turkey as well. Between 2000 and 2001, she was executive assistant to the Chairman and CEO of IBM Corporation. From 1998 to 2000, Ms Moraleda was General Manager of INSA (a subsidiary of IBM Global Services). From 1995 to 1997, she was HR Director for EMEA at IBM Global Services and from 1988 to 1995 held various professional and management positions at IBM España.

Ms Moraleda is also a member of various boards and trusts of different institutions and bodies. She is member of the academy of "*Ciencias Sociales y del Medio Ambiente*" of Andalucía (Spain), member of the Board of Trustees of MD Anderson Cancer Centre in Madrid and member of the Board of the global alumni association of IESE Business School. In May 2017 she was inducted as a member of the Spanish Royal Academy of Economic and Financial Sciences.

#### **CURRENT MANDATES**

- Member of the Board of Directors of Airbus SE;
- Member of the Board of Directors of Vodafone plc;
- Member of the Board of Directors of Caixabank SA;
- Member of the Advisory Board of SAP Spain;
- Member of the Advisory Board of Spencer Stuart Spain;
- Member of the Board of Directors of Airbus Foundation;
- Member of the Board of Trustees of Vodafone Foundation;
- Member of the Board of Directors of AP Møller-Mærsk A/S;
- Member of the Global Advisory Board of Kearney.

- Member of the Supervisory Board of CSIC (Consejo Superior d'Investigaciones Cientificas) (until December 2022);
- Member of the Board of Directors of Solvay SA (until May 2021).

#### **Claudia Nemat**



54 years old Director since 2016, Re-elected in 2022

Independent

63 9 🗟 🖓 🖓

#### **CURRICULUM VITAE**

Claudia Nemat has been a member of Deutsche Telekom's Board of Management since 2011. She was responsible for the Board area Europe and Technology until the end of 2016 and has been responsible for Technology and Innovation since January 2017.

Before joining Deutsche Telekom AG, Claudia Nemat spent 17 years working McKinsey&Company where she was elected Partner in 2000, and Senior Partner in 2006. She co-led McKinsey's global Technology Sector and had a number of interim management roles with global IT clients, ensuring disaster recovery of large IT projects, and acting as interim CEO.

She focuses on digital transformation, the impact of new technologies like artificial intelligence on business models, our work and lives, technology and product innovation, as well as IT transformation, security and crisis management.

She has worked in different European countries as well as the United States and was a member of the Supervisory Board of Lanxess for several years. Since 2016, she has been a member of the Board of Airbus, as well as the Supervisory Board of Airbus Defence.

Claudia Nemat studied physics at the University of Cologne and taught at the Institute of Mathematics and Theoretical Physics.

#### **CURRENT MANDATES**

- Member of the Board of Directors of Airbus SE;
- Member of the Board of Directors of Airbus Defence and Space GmbH;
- Member of the Management Board of Deutsche Telekom AG;
- Chairperson of the Supervisory Board of Deutsche Telekom IT GmbH;
- Member of the University Council of University of Cologne;
- Member of the Executive Committee of Deutsche Gesellschaft für Auswärtige Politik e.V.;
- Member of the Supervisory Board of T-Systems International GmbH;
- Vice-Chairwoman of the Supervisory Board of Deutsche Telekom Security GmbH.

## Irene Rummelhoff



56 years old Director since 2022 Independent

\$`\$`\$`\$`**\$** 

#### **CURRICULUM VITAE**

Irene Rummelhoff has since 2018 served as Executive Vice-President of Marketing, Midstream and Processing (MMP) at Equinor ASA (international energy company based in Norway) and been a member of the company's Corporate Executive Committee since 2015. With more than 3600 MMP-employees worldwide, she has the responsibility for flow assurance, processing and marketing of all of Equinor's products, including marketing of the Norwegian State's natural gas and crude on the Norwegian continental shelf. This responsibility includes development of the company's hydrogen and carbon capture and storage (CCS) value chains.

Between 2015 and 2018 she served as the Executive Vice-President for Equinor's New Energy Solutions division, reporting to the CEO. In that context she was instrumental in Equinor's market-leading transition into the renewable energy field, ahead of all other oil majors. She was tasked with forming a new division and driving the development of the Equinor's strategy in renewable and alternative energy solutions, whereby she pushed for offshore wind and low carbon solutions such as carbon capture and storage and other related technologies, including hydrogen development.

Throughout her career, Ms. Rummelhoff has held a number of management positions in Equinor (previously Statoil), with the majority having an international focus.

In 2014, Ms. Rummelhoff became an appointed member of the Board of Directors of Norsk Hydro (aluminum and renewable energy producer) and was later promoted to Deputy Chair in 2016, a position she held until the expiry of her term in 2022.

#### **CURRENT MANDATES**

- Member of the Board of Directors of Airbus SE;
  Executive Vice-President of Marketing,
- Midstream and Processing (MMP) and member of the Corporate Executive Committee of Equinor ASA.

#### FORMER MANDATES FOR THE LAST FIVE YEARS

- Member of the Board of Directors and Deputy Chair of Norsk Hydro ASA (until May 2022)
- Executive Vice-President, New Energy Solutions division of Equinor ASA (until August 2018).

04

#### CHANGES IN THE BOARD COMMITTEE IN THE COURSE OF 2022

#### **Antony Wood**



#### 56 years old

Director since 2022 (appointed at December 2022 Board of Directors' meeting, subject to appointment by 2023 AGM)

Independent



#### **CURRICULUM VITAE**

Tony Wood was Chief Executive of Meggitt plc from 2018 to 2022 having joined the company in 2016. He is also a Member of the Board of Directors of National Grid plc, one of the world's largest publicly listed utilities focused on transmission and distribution of electricity and gas, and a Director of ADS Group Limited, the trade association for the Aerospace, Defence, Security and Space sectors in the UK having served as its President from 2020 to 2022.

Prior to joining Meggitt, Mr Wood spent 15 years at Rolls-Royce plc where he was a member of the Executive Committee from 2009 – 2016, latterly serving as President of Aerospace from 2013 – 2016. He began his career as a sponsored undergraduate trainee with the Dowty Group in 1984 (now part of Safran SA) where he held a variety of management roles.

Mr Wood has lived and worked in the UK, France and Canada. He holds a degree in Engineering from the Open University in the UK and a Master of Business Administration from INSEAD in France. He is a Fellow of the Royal Aeronautical Society; a Fellow of the Association for Project Management and was awarded an honorary Doctorate of Science from Cranfield University in 2015.

#### **CURRENT MANDATES**

- Member of the Board of Directors of Airbus SE;
- Member of the Board of Directors of National
- Grid plc; - Member of the Board of Directors of ADS Group Limited;
- Contractor of ATL Partners.

- CEO of Meggitt plc (until September 2022);
- President of ADS Group Limited (until January 2022).

Changes in the composition of the Board in the course of 2022

Until 2022 AGM			
Name	Age	Status	
Mr. Carlos TAVARES	63	Member	
Lord DRAYSON (Paul)	61	Member	

From 2022 AGM					
Name	Age	Status			
Ms. Irene RUMMELHOFF 55 Member					
From Dece	ember Board				
From Dece	ember Board Age	Status			

Changes in the Board committees in the course of 2022

	Until 2022 AG	Μ	From 2022 AGM			
Committee	Name	Status	Name	Status		
Remuneration, Nomination and Governance	Lord DRAYSON (Paul)	Member	Mr. Mark DUNKERLEY	Member		
Ethics, Compliance and Sustainability	Lord DRAYSON (Paul)	Member	Ms. Irene RUMMELHOFF	Member		

#### Independent Directors

The Independent Directors appointed pursuant to the criteria of independence set out above are René Obermann, Ralph Crosby Jr., Catherine Guillouard, Victor Chu, Maria Amparo Moraleda Martinez, Claudia Nemat, Jean-Pierre Clamadieu, Mark Dunkerley, Stephan Gemkow, Irene Rummelhoff and Antony Wood.

#### **Prior Offences and Family Ties**

To the Company's knowledge, none of the Directors (in either their individual capacity or as Director or senior manager of any of the entities listed above) has been convicted in relation to fraudulent offences, been the subject of any bankruptcy, receivership or liquidation, or companies put into administration nor been the subject of any official public incrimination and/or sanction by a statutory or regulatory authority, nor been disqualified by a court from acting as a Member of the administrative, management or supervisory bodies of any issuer or conduct of affairs of any company, during at least the last five years. As of the date of this document, there are no family ties among any of the Directors.

#### (iii)Operation of the Board of Directors in 2022

#### **Board of Directors Meetings**

Thirteen Board of Directors (the "**Board**") meetings (including *ad hoc* calls) were held in 2022. The average attendance rate at these meetings was 96%. In addition, as it is the case every year, the Board was informed in due time of any relevant developments through reports from the CEO in between meetings of the Board. Regular non-executive sessions took place at the end of the meetings of the Board.

Throughout the year, the Board discussed all matters of importance for the Company's activities and there was a continual focus on geopolitical issues, including Russia's invasion of Ukraine and its impact on the Company's operating environment, as well as the situation in China and the US. Convened on an *ad hoc* basis early in April 2022, the Board dedicated a session to perform a comprehensive review of the potential impacts of Russia's invasion of Ukraine on Company business and, more generally, on the aerospace industry. Regular updates on relevant developments in that regard were provided to the Board during the year. The Board continued to review and discuss the operational and commercial status of programmes, as well as the overall financial situation of the Company in a context where the COVID-19 situation significantly improved but was followed by international sanctions and the energy crisis that aggravated already existing tensions on logistics, materials, components and skilled workforce.

During the year, the Board reviewed the Company's financial results and forecasts. After two consecutive years without dividend payment, the Board decided to submit a dividend proposal to the 2022 AGM. The Board maintained an emphasis on both Corporate Audit and ERM and reinforced its emphasis on internal controls.

With regard to the commercial aircraft business, in May 2022 the Board reviewed and supported the evolution of the single aisle industrial footprint to a rate of 75, including the creation of a new single aisle final assembly line in Mobile, Alabama (the US), and an A321 capability upgrade in Toulouse (France). The Board received regular updates on the status of the production ramp-up of the different aircraft families and on supply chain issues, as well as on their impact on the number of deliveries. In that context, the Board notably discussed and supported the revision of the Company's 2022 target for commercial aircraft deliveries in July and the decision to no longer maintain that target in December 2022 as recommended by management. In addition, in-depth analyses on commercial aircraft sales contracts, approval processes and relations with customers were presented to the Board and discussed. In relation to Airbus Defence and Space, the Board regularly reviewed the financial status of the Division, and the status of the key programmes, including the progress of the FCAS. There were in-depth discussions about the Company's strategy in Defence, Space Systems and Connected Intelligence, and on critical skills identification and management.

For Airbus Helicopters, the Board focused its review on the financial situation of the Division, competition, progress made on major projects, including military programmes and next-generation rotorcraft.

The Board dedicated several sessions in 2022 to reviewing the strategic plan implementation status and key aspects of the Company's strategy, including in Defence and Space as mentioned above. As it is the case every year, the Board had a strategy off-site meeting. In 2022, this meeting took place in Airbus UK's Broughton premises where the Board met with the Company's local teams and visited the industrial site. There was a focus on Airbus' single aisle operations, with a presentation of the wing assembly industrial system. The Board also visited the Innovation Space facility where key initiatives on people and engagement were presented, as well as the single aisle pre-equipping flowline, where the progress of Airbus' safety journey was addressed. The Board also discovered the Advanced Manufacturing Research Centre that is the home of Airbus' flagship Wing of Tomorrow programme, a crucial part of Airbus' R&T portfolio to develop the new technologies, materials and skills to enable the next generation of decarbonised aircraft.

In addition, the newly appointed Board Members (Irene Rummelhoff and Antony Wood), joined by other members of the Board of Directors (in particular René Obermann, Stephan Gemkow and Mark Dunkerley), followed the Airbus induction programme aiming at providing relevant information to support them in their non-Executive Director roles. Three meetings were organised in 2022 as part of this induction programme: in Manching (Germany) at Airbus Defence and Space, in Marignane (France) at Airbus Helicopters and in Blagnac (France) at Airbus Commercial Aircraft. During those meetings, presentations on business strategy and upcoming challenges were made by top Company executives. They were also an opportunity for Board Members to interact with talents (from top and middle management) and learn more about Company activities such as:

- Eurofighter Final Assembly Line (FAL), the FCAS lab, the Eurodrone plateau and the Intelligence activities (OneAtlas and Pléiades Neo programme) for Airbus Defence and Space;
- the Racer, Disruptive lab and Flight lab, the H160 / H225 / H125 / H130 FALs for Airbus Helicopters; and
- flight test operations activities and aircrafts and the Airspace customer showroom for Airbus Commercial Aircraft.

Eager to engage with Airbus' teams globally, in 2022 René Obermann also visited the sites of Getafe (Spain) and Hamburg (Germany).

Throughout 2022, the Board of Directors frequently addressed and discussed the Company' strategy in relation to its employees. This included critical skills and competences identification and management, remuneration and retention schemes, employer attractiveness as well as inclusion and diversity (including gender diversity). In parallel, the Board performed regular talent reviews, including in-person meetings with a number of talents identified as part of the top management succession planning. On the recommendation of the RNGC, the Board selected two new Board Members who joined in 2022 (Irene Rummelhoff and Antony Wood) and continued to keep an active pipeline of talent for future changes within the Board, with a focus on continuing improving (gender) diversity.

On the recommendation of the RNGC, the Board approved the increase in the CEO remuneration implemented in 2022 in the context of his renewal and that of the non-Executive Directors for implementation in 2023.

The Board also discussed several sustainability matters of major importance to the Company such as:

- safety: the Board performed a bi-annual review of product safety related issues, received regular updates at quarterly meetings of the Board of Directors and *ad hoc* updates on relevant developments in between meetings of the Board of Directors. In addition, the Board visited the newly created Airbus safety promotion centre in Blagnac (France);
- climate: the Board also approved the Company's engagement with the SBTi for the assessment of its GHG targets, including the establishment of a science-based target for its scope 3.

In addition, an update on Airbus cybersecurity matters, including the cybersecurity governance model, was presented to the Board and discussed.

Following the settlements reached with the French, UK and US authorities in January 2020 in relation to the Serious Fraud Office / Parquet National Financier / US Department of Justice / US Department of State investigations, the Board of Directors and its Ethics, Compliance and Sustainability Committee remained fully committed and provided full support throughout the year to the post-settlement activities. The Board continued (and will continue) to pay close attention to the Company's active engagement with its shareholders, so that Airbus' approach to governance, compliance and sustainability is well understood and reflects shareholders' expectations to the extent possible. In 2022, in addition to the formal general meeting, the Chairman and the lead Independent Director, together with the Airbus team, sought regular engagements with major shareholders in order to understand their views in particular on governance, remuneration, key sustainability matters and performance against the Company's strategy.

#### Board Evaluation 2022

The Board of Directors implemented a continuous evaluation process based on a three-year cycle. As part of this process, every three years, a formal evaluation of the functioning of the Board of Directors and its Committees is conducted with the assistance of a third-party expert. In the year succeeding such an outside evaluation, the Board of Directors performs a self-evaluation and focuses on the implementation of the improvement action plan resulting from the third-party assessment. In the intervening second year, the General Counsel, being also the Secretary of the Board, issues a guestionnaire and consults with Board Members to establish an internal evaluation which is then discussed with them.2022 was the second year of the three-year cycle that started in 2021. In November 2022, the Board of Directors, therefore, carried out an internal evaluation based on a questionnaire issued by the General Counsel and circulated to each Board Member. The questionnaire covered: Board composition, the functioning and contribution of the Board and its Committees, the topics covered at Board level, the dynamic between the Board and management and further among Board Members,

Board decision-making processes, Board and management succession planning, Board priorities and Board Secretary support.

In this internal evaluation, the Board confirmed its overall satisfaction with the progress made in the implementation of the "Improvement Action Plan" that resulted from the formal evaluation conducted by a third-party expert, Korn Ferry, in 2021.

The Board Members expressed their overall satisfaction regarding the Board dynamic and efficiency. The Directors, notably, valued the diversity of expertise, the high level of engagement of fellow members, as well as the constructive and open debates under the Chairman's leadership. They welcomed the organisation of awareness sessions on specific topics and, for those interested, the quality of the induction programme. They highlighted the necessity to continue further improving gender diversity and reinforcing the Board's defence and technological expertise.

Following the last review, the Board has dedicated more time to in-depth strategic debates and sustainability issues. Discussions on other key topics such as supply chain management, innovation, climate change and capital allocation will be further enhanced.

Finally, the outcome of the questionnaire notably emphasised the trustful and supportive equilibrium of power between the Board and management. The Board highlighted that participation of management in meetings of the Board of Directors has increased. The Directors emphasised that relationships with the management team beyond the Executive Committee should be reinforced, notably to support the Board and RNGC's continuous work on the succession plan.

# 4.1.1.2 Board Committees

#### a) The Audit Committee

The Audit Committee has four (4) Members and is chaired by an Independent Director who is not the Chair of the Board of Directors or a current or former Executive Director of the Company. The Chair of the Audit Committee shall be, and the other members of the Audit Committee may be, financial experts with relevant knowledge and experience of financial administration and accounting for listed companies or other large legal entities.

Pursuant to the Board Rules, the Audit Committee, which is required to meet at least four times a year, makes recommendations to the Board of Directors on the approval of the Annual Financial Statements and the interim accounts (Q1, H1, Q3), as well as the appointment of external auditors and their remuneration. Moreover, the Audit Committee has responsibility for verifying and making recommendations to the effect that the internal and external audit activities are correctly directed, that internal controls are duly exercised and that these matters are given due importance at meetings of the Board of Directors. Thus, it discusses with the auditors their audit programme and the results of the audit of the Financial Statements, and it monitors the adequacy of the Company's internal controls, accounting policies and financial reporting. It also oversees the operation of the Company's ERM system and keeps a strong link to the Ethics, Compliance and Sustainability Committee. For further details in this regard, see "- 4.1.3:

Enterprise Risk Management System". Please refer to Annex E of the Board Rules for a complete list of responsibilities of the Audit Committee.

The Chairman of the Board of Directors and the CEO are invited to the Audit Committee meetings. The CFO and the Head of Accounting Record to Report are requested to attend meetings to present management proposals and to answer questions. Furthermore, the Head of Corporate Audit & Forensic and the Chief Ethics & Compliance Officer are requested to report to the Audit Committee on a regular basis.

In 2022, this Committee met five times with an average attendance rate of 100%. It fully performed all its duties and discussed all the items described above. In particular, it performed reviews of internal controls, corporate audit (including major findings and audit plan for 2022), accounts (*i.e.* 2021 full year accounts, 2022 Q1, H1 and Q3 accounts, specific provisions and accounting items, operative planning and forecasts) tax related issues and independence of external auditors. In addition, the Committee reviewed Airbus Bank activities and regular ERM, legal and compliance updates were presented and discussed in meetings.

#### b) The Ethics, Compliance and Sustainability Committee

To reinforce the role and involvement of the Board of Directors on sustainability-related topics, the remit of the former Ethics & Compliance Committee established in 2017 was extended to sustainability matters in July 2020. The Committee was renamed the Ethics, Compliance and Sustainability Committee ("ECSC") and the Board Rules have been amended accordingly. Pursuant to the Board Rules, ECSC which is required to meet at least four times a year, the main mission of the ECSC is to assist the Board of Directors in overseeing the Company's culture and commitment to ethical business, integrity and sustainability. The ECSC is empowered to monitor the Company's Ethics & Compliance programme, organisation and framework to make sure that the Company's Ethics & Compliance governance is effective (including all associated internal policies, procedures and controls). This includes the areas of money laundering and terrorist financing, fraud, bribery and corruption, trade sanctions and export control, data privacy, procurement and supply chain compliance and anti-competitive practices. The ECSC is also empowered to oversee the Company's sustainability strategy and effective governance and ensure that sustainability related topics are taken into account in the Company's objectives and strategy.

The ECSC makes recommendations to the Board of Directors and its Committees on all Ethics, Compliance or Sustainabilityrelated matters, including on climate-related disclosures, and is responsible for providing to the Audit Committee any necessary disclosures on issues or alleged ethical and compliance breaches that are financial and accounting-related. The ECSC maintains a reporting line with the Chief Ethics & Compliance Officer, who attends every ECSC meeting and is requested to provide periodic reports on its activities.

The Chairman of the Audit Committee and the Chairman of the RNGC are members of the ECSC. Unless otherwise decided by the ECSC, the CEO and the Chairman of the Board of Directors are invited to attend the meetings. From time to time, independent external experts are also invited to attend ECSC meetings.

In 2022, the ECSC met four times with an average attendance rate of 95%. All of the above described items were discussed during the meetings and the ECSC fully performed all its duties. Following the settlements reached with the French, UK and US authorities in January 2020 in relation to the SFO / PNF / US DoJ / US DoS investigations, the ECSC maintained a sharp focus on post-settlement activities (including compliance and export control reviews). The ECSC was notably provided with regular updates on the status of the monitoring of the AFA and on the activities of the ITAR Special Compliance Officer, appointed under the Consent Agreement with the US State Department. Airbus' competition law practice was presented to the ECSC and discussed.

Half of the ECSC work was dedicated to Sustainability topics. In particular, the ECSC discussed the Company's scope 1 & 2 decarbonisation target acceleration (from a well below 2°C trajectory to a 1.5°C one by 2030). It also discussed the establishment of science-based target for the Company's scope 3, and its consistency compared to the ATAG (an international sectoral body) and (later in 2022) ICAO's long-term aspirational goal of the aviation sector achieving net-zero carbon emissions by 2050; it discussed the Company's engagement with the SBTi for the assessment of these scope 1, 2 & 3 targets; and the Airbus' human rights policy. The ECSC reviewed the sustainability roadmaps (including towards a sustainable supply chain), 2022 key priorities, dashboard and key performance indicators. In addition, the ECSC reviewed stakeholders' expectations on sustainability issues including in relation to how environmental, social and governance matters affect defence.

#### c) The Remuneration, Nomination and Governance Committee

Pursuant to the Board rules, besides its role described in section 4.1.1 above, the RNGC consults with the Chairman and the CEO with respect to proposals for the appointment of the members of the Executive Committee, and makes recommendations to the Board of Directors regarding the appointment of the Secretary to the Board of Directors. The RNGC also makes recommendations to the Board of Directors regarding succession planning (at Board of Directors, Executive Committee and Senior Management levels), remuneration strategies and long-term remuneration plans. Furthermore, the RNGC oversees contractual matters in relation to the members of the Board and the Executive Committee, including the terms and conditions of the relevant contracts, and the preparation of the remuneration policy for approval by the Board. The rules and responsibilities of the RNGC have been set out in the Board rules.

In addition, the RNGC reviews the Company's top talent, discusses measures to improve engagement and to promote diversity, as well as reviewing the remuneration of the Executive Committee members, the Long-Term Incentive Plans ("LTIP"), and the variable pay for the previous year.

Finally, the RNGC performs regular evaluations of the Company's corporate governance and makes proposals for changes to the Board Rules or the Articles of Association.

Unless otherwise decided, the Chairman of the Board of Directors and the CEO are invited to attend meetings of the RNGC. The Chief Human Resources Officer ("CHRO") is requested to attend meetings to present management proposals and to answer questions. The CEO leaves the meetings when the RNGC discusses his/her remuneration or personal situation.

Pursuant to the Board Rules, the Chair of the RNGC automatically fulfils the function of "**Lead Independent Director**". In this role, the Chair of the RNGC is responsible for (i) replacing the Chairman if unable to attend meetings of the Board of Directors, (ii) organising the annual appraisal of the Chairman's performance by the Board of Directors and (iii) acting as an intermediary for, and between, the other Directors when necessary.

The RNGC is required to meet at least four times a year. In 2022, it met five times with an attendance rate of 95%. It discussed all of the above-described items during the meetings and it fully performed all its duties. In particular, the RNGC worked on the Board of Directors' succession plan, with a strong focus on diversity (including gender diversity and skills mix). The RNGC's work notably led to the appointment of two new Board Members in 2022, including one female. The Company constituted an active pipeline of talent for future changes within the Board.

The RNGC work also included reviewing the membership of the Board Committees. Changes to the composition of the ECSC and RNGC were implemented in 2022.

Assisted by a specialised firm, the Committee carried out the search process for a successor for the position of Chief Financial Officer following the announcement of Dominik Asam's decision to resign, evaluating both internal and external candidates. The RNGC also held regular discussions on the Executive Committee succession roadmap, on talent management (development, engagement and retention) and diversity at top management levels. In light of benchmarks performed by third-party experts, the RNGC further discussed the structure and level of the CEO remuneration in the context of his renewal in 2022, and reviewed the remuneration of the non-Executive Directors.

# 4.1.1.3 The Executive Committee

## a) Nomination and Composition

The Executive Committee of Airbus (the "**Executive Committee**") is chaired by the Chief Executive Officer and its members are appointed on the basis of their performance of their individual responsibilities as well as their respective contribution to the overall interest of Airbus.

The CEO proposes all the members of the Executive Committee for approval by the Board of Directors, after consultation with (i) the Chairman of the RNGC and (ii) the Chairman of the Board of Directors, applying the following principles:

- the preference for the best candidate for the position;
- the maintenance, in respect of the number of Members of the Executive Committee, of the observed balance among the nationalities of the candidates in respect of the location of the main industrial centres of the Company (in particular among the nationals of France, Germany, Spain and the United Kingdom, where these main industrial centres are located); and
- at least two-thirds of the members of the Executive Committee, including the CEO and the CFO, being EU nationals and residents.

The Board of Directors determines, by simple majority vote, whether to approve all of the Members of the Executive Committee as proposed by the CEO.

#### b) Role of the CEO and Executive Committee

The CEO is responsible for executing the strategy, as approved by the Board of Directors, and for managing the day-to-day operations of the Company's business with the support of the Executive Committee ("**EC**") and its executive leadership team through Executive Leadership Meetings ("**ELM**") in which the EC members participate. The CEO shall be accountable for the proper execution of the day-to-day operations of the Company's business.

ELMs are held on a regular basis and aim at advising the CEO on his day-to-day role, as well as ensuring that EC members report back on business progress, updates and concerns, addressing Company-wide topics including corporate matters, approving all vacancies and promotions above certain levels including with a focus on diversity.

The EC further supports the CEO in performing these tasks. Under the leadership of the CEO, the EC is responsible for business strategy as well as organisational matters and management of the business, monitoring key projects / products and major investments, overseeing performance targets, whether it be financial, individual, programmes or support functions, outlining policies to motivate, recruit and retain employees. It is also accountable for regulatory and statutory obligations, policy matters, communications and market disclosures. It is also the forum where the information or requests for approval destined for the Board of Directors are discussed and approved. The EC members shall jointly contribute to the overall interests of the Company, in addition to each member's individual operational or functional responsibility within the Company.

The EC comprises the heads of the Divisions and key functions of the Company.

The CEO is the only Executive Director within the Board of Directors and represents the Company on the Board of Directors. Depending on the topic, he usually asks the responsible EC member to join him at Board meetings to present the financials (CFO), programme / product topics (Division heads), HR matters (CHRO) or any other topic where a specialist is needed. This approach allows the Board Members to get to know the EC members and equips them to make judgements when it comes to decisions about key positions.

#### c) The Executive Committee in 2022

The EC comprises the heads of the Divisions and key functions of the Company.

The EC met four times during 2022.

Name	Start of term	Principal Occupation		
Guillaume Faury	2018	Chief Executive Officer Airbus		
Dominik Asam	2019	Chief Financial Officer (until March 2023)		
Thierry Baril	2012	Chief Human Resources Officer		
Bruno Even	2018	Chief Executive Officer Airbus Helicopters		
Alberto Gutiérrez	2021	Chief Operating Officer		
John Harrison	2015	General Counsel		
Catherine Jestin	2021	Executive Vice-President Digital and Information Management		
Julie Kitcher	2019	Executive Vice-President Communications and Corporate Affairs		
Sabine Klauke	2021	Chief Technical Offic		
Philippe Mhun	2019	Executive Vice-President Programmes and Service		
Christian Scherer	2019	Chief Commercial Officer and Head of Airbus International		
Michael Schöllhorn	2019	Chief Executive Officer Airbus Defence and Space		
Antoine Bouvier <sup>(1)</sup>	2019	Head of Strategy, Mergers & Acquisitions and Public Affairs		
C. Jeffrey Knittel <sup>(1)</sup>	2021	Chairman and Chief Executive Officer Airbus Americas		
George Xu <sup>(1)</sup>	2018	Chief Executive Officer Airbus China		

Note: Status as per 31 December 2022. The professional address of all Members of the Executive Committee for any matter relating to Airbus is Mendelweg 30, 2333 CS Leiden, The Netherlands.

(1) Members of the Company's top management regularly invited to attend Executive Committee meetings.

#### **Guillaume Faury – Chief Executive Officer Airbus**

(see above under "- 4.1.1.1 Board of Directors").

# Dominik Asam – Chief Financial Officer (until March 2023)

Until his decision to leave the Company on 3 March 2023, Dominik Asam was Chief Financial Officer (CFO) of Airbus and a Member of the Executive Committee.

Dominik Asam joined Airbus in April 2019 from Munich-based Infineon Technologies AG, where he had been CFO since 2011. During eight years he was responsible for functions including Group Controlling, IT, Treasury, Investor Relations, Compliance & Risk Management, Export Control and Sustainability and Business Continuity.

Previously, Dominik Asam was Head of Group Controlling at RWE AG in 2010.

Between 2005 and 2010 he held various positions at Siemens AG such as CEO of Siemens Financial Services and Corporate Vice-President and Treasurer.

From 2003 to 2005, Asam headed Investor Relations, Mergers & Acquisitions and Strategy at Infineon Technologies.

Dominik Asam began his professional career in 1996 in the Investment Banking Division of Goldman Sachs Inc. with postings in Frankfurt, London and New York.

A graduate in Mechanical Engineering from the Technical University of Munich and the École Centrale Paris, Dominik Asam holds a Master's in Business Administration from INSEAD (European Institute of Business Administration).

#### **Thierry Baril – Chief Human Resources Officer**

Thierry Baril was appointed Chief Human Resources Officer of Airbus on 1 June 2012.

Thierry Baril joined Airbus Commercial Aircraft in 2007 as Executive Vice-President, Human Resources, and Member of the Airbus Commercial Aircraft Executive Committee, with responsibility for defining and implementing a company-wide Human Resources strategy, enhancing integration and employee engagement. He oversaw the development of key skills and competences to support business growth and greater internal mobility. One of his main achievements was the transformation of the Company in the areas of leadership culture and diversity, having played a key role in the implementation of "Power8" and Airbus' internationalisation strategy.

Prior to this, Thierry Baril was Executive Vice-President Human Resources at Eurocopter – now Airbus Helicopters – and member of the Eurocopter Executive Committee from January 2003. In this position, Thierry Baril managed the Company's Human Resources activities globally, including the implementation of Human Resources policies across Eurocopter's European sites and its 15 subsidiaries worldwide. He was instrumental in the implementation of "Vital", a programme which transformed Eurocopter as a business.

Thierry Baril started his career in 1988 as Deputy Human Resources Director at Boccard SA, and transferred to Laborde & Kupfer-Repelec, a subsidiary of GEC ALSTHOM, as Human Resources Manager in 1991.

From 1995, Thierry Baril held roles as Human Resources Director of the Alstom Energy Belfort site and Vice-President of Human Resources of the Alstom Energy Group. Following on from his experience at Alstom Energy, in 1998 Thierry Baril became Managing Director of Human Resources for Europe for GE (General Electric) at their Belfort Headquarters, followed by Vice-President of Human Resources at Alcatel Space's Headquarters in Toulouse from 2000.

Thierry Baril holds a University Degree in Personnel Management (Diplôme Universitaire de Technologie en Gestion des Entreprises et des Administrations), as well as a Business Page 2 of 2 Degree in Human Resources Management and Development from the Institut de Gestion Sociale (IGS) in Paris.

Thierry Baril was born in February 1965 in Suresnes, France. In 2007, he was appointed as a *Chevalier de l'Ordre National du Mérite* and was further commended as a *Chevalier de l'Ordre National de la Légion d'Honneur* in 2012. In 2013, he was named HR Director of the year by Hudson, Le Figaro Economie and Cadremploi Group.

#### Bruno Even – Chief Executive Officer – Airbus Helicopters

Bruno Even was appointed Chief Executive Officer (CEO) of Airbus Helicopters as of 1 April 2018. He is a Member of the Airbus Executive Committee.

He joined the Company from Safran, where he held various management positions at the Helicopter Engines and Electronic & Defence businesses. Since 2015, he served as Chief Executive Officer of Safran Helicopter Engines (ex-Turbomeca). Prior to that position, he was CEO of Safran Electronics & Defence (ex-Sagem).

Bruno Even graduated from the École Polytechnique and began his professional career in 1992 at the French Ministry of Defence, where he was in charge of developing the space component for the Helios II satellite.

In 1997, he transferred to the Ministry of Foreign Affairs to become technical advisor for the Director of Strategic Affairs, Security and Disarmament. He moved to the private sector and joined Safran in 1999.

#### Alberto Gutiérrez – Chief Operating Officer

Alberto Gutiérrez has been Chief Operating Officer (COO) of Airbus since 1 July 2021 and is a member of the Company's Executive Committee.

He leads the production, quality and procurement organisations. His overriding goal is to ensure the speed, efficiency and quality of aircraft production at Airbus.

As the Company embarks on an era of digital and series manufacturing, Alberto's role is to implement continuous operational excellence and to develop the production system of the future. In addition, he is Head of Airbus Spain, in charge of overseeing the Company's overall business activities in the country.

He was previously Head of Military Aircraft within Airbus Defence and Space and a member of the Division's Executive Committee since 1 January 2019, after having led Operations for Airbus Military Aircraft since July 2017, and Combat Air Systems since January 2016.

He was CEO for Eurofighter GmbH from 2013 to 2015, and Chief Operating Officer (COO) for Airbus Military from 2007 to 2013.

In this role he was responsible for the worldwide operations of the military aircraft business, including manufacturing and production in all the different sites of the company, setting up the A400M Final Assembly Line in Seville, the A330 Tanker Conversion Centres in Madrid, Brisbane (Australia) and Bournemouth (UK), the revitalisation of the Indonesian Aerospace Industry and the restructuring of the company's Polish subsidiary in Warsaw PZL as well as the defence business in Portugal through the Portuguese Company OGMA.

Alberto Gutiérrez's career started in 1985 as a young engineer in the former CASA in Getafe, working and gaining experience in different positions in Manufacturing and Production, IT, Planning and Programmes.

Alberto Gutiérrez has a Telecommunications Engineering degree from the Universidad Politécnica of Madrid and holds a master in Information System Management.

#### John Harrison – General Counsel

John Harrison has been General Counsel since June 2015 and he is a member of the Airbus Executive Committee.

Solicitor of the Supreme Court of England & Wales, John Harrison completed his academic studies at the University of McGill, Montréal, Canada. He holds a Bachelor LLB (Hons) and Masters LLM of Laws degree.

John Harrison began his career in 1991 at the international law firm Clifford Chance, working consecutively in their London, New York and Paris offices.

He joined Airbus then Technip SA where he served as Group General Counsel and Member of the Executive Committee from 2007 to 2015.

Prior to joining Technip, Mr Harrison fulfilled various senior legal positions in Airbus companies over a ten year period culminating his tenure from 2003 to 2007 as General Counsel of the EADS Defence Division.

John Harrison was born on 12 July 1967 in the United Kingdom.

#### Catherine Jestin – Executive Vice-President Digital and Information Management

Catherine Jestin has been Executive Vice-President Digital and Information Management at Airbus since 1 July 2021 and is a member of the Company's Executive Committee.

The main focus of Catherine's organisation is to foster digital innovation across Airbus' industrial ecosystem and its products and services portfolio, accelerating data analytics, artificial intelligence, automation and services for customers as well as digital security for the Company.

Catherine works to reinforce the transversal cooperation across Airbus functions company-wide in order to continue the successful deployment of the DDMS programme, established to enable co-design capabilities and digital continuity system-wide.

Catherine had previously held the position of Chief Information Officer (CIO) at Airbus since March 2020. In this role, she was responsible for driving state-of-the-art Information Technology systems and solutions in support of Airbus employees, customers and suppliers. Prior to this position, Catherine was Chief Information Officer at Airbus Helicopters, a role that she held from July 2013 to February 2020.

Before joining Airbus, Catherine held a variety of positions, between 2007 and 2013, at Rio Tinto in Montreal, Canada within the field of Information Systems & Technology (IS&T). Catherine also spent 17 years at Accenture and was nominated Partner in 2002, a position that she held for five years

#### Julie Kitcher – Executive Vice-President Communications and Corporate Affairs

Julie Kitcher is EVP Communications and Corporate Affairs of Airbus and a member of the Executive Committee, reporting to the CEO. Julie also serves as the Chief of Staff to the CEO.

Julie heads Communications. In addition, she drives Airbus ambition and contribution to sustainable aerospace. Her role also oversees and coordinates the transformation agenda of Airbus, Performance Management, Corporate Audit and Internal Controls.

Julie has over 20 years of experience at Airbus. She has held a number of roles in Finance including Financial Analyst, Corporate Planning and Business Controlling.

Most recently and prior to her current position, Julie was the Head of Investor Relations and Financial Communication. Under Julie's leadership, Airbus was awarded the "Most Honoured Company" status in the Institutional Investor All Europe Executive Team survey four years in a row -2015 to 2018. As part of this recognition, Julie was named "Best Investor Relations Professional" in the Aerospace & Defence sector for the same period.

She also previously held a role in GE Capital Equipment Finance in the UK. Julie is a Chartered Management Accountant (CIMA) with an MSc from ESC Skema (Lille).

#### Sabine Klauke – Chief Technical Officer

Sabine Klauke has been Chief Technical Officer at Airbus since 1 July 2021 and is a member of the Company's Executive Committee.

In this role, Sabine drives the Company's ambition behind delivering bold and breakthrough technologies to build the future of aerospace. She also leads a team of more than 11,000 Airbus engineers across the globe who design, develop, certify and ensure continuing airworthiness of all Commercial Aircraft products and services.

Previously, Sabine was Head of Engineering within Airbus Defence and Space and a member of the Division's Executive Committee. In this capacity, she was responsible for all engineering activities within the Defence and Space division and in charge of its product and services portfolio. By managing the technology, development and innovation roadmap, she played a key role in preparing the future of Airbus Defence and Space.

Prior to this position, she served as Head of Programmes Customer Services: a responsibility she held for the A330/ A340 programmes since 2015. Sabine joined Airbus in 2002, where she has held positions of increasing responsibility within manufacturing engineering, production, product development programmes, development processes and change and innovation projects within the Airbus Commercial Aircraft division.

From 1998 to 2002 Sabine worked at DELMIA, a brand of Dassault Systèmes, where she carried out the deployment of digital manufacturing software and supported the development of the consulting and services department with customers in the automotive and the aerospace industries.

Sabine has a PhD in Mechanical Engineering from the University of Technology (TU) in Dresden and is a graduate of the INSA Hauts de France (formerly known as École Nationale Supérieure d'Ingénieurs en Mécanique Énergétique in Valenciennes (ENSIMEV)).

#### Philippe Mhun – Executive Vice-President Programmes and Services

Philippe Mhun was appointed as Chief Programmes & Services Officer for Airbus Commercial Aircraft, effective 1 January 2019, and a Member of the Company's Executive Committee.

In his previous role as Head of Customer Services since October 2016, Philippe Mhun was responsible for all Airbus support and services activities for airline customers, lessors, MROs and operators, ranging from maintenance and engineering to training, upgrades and flight operations but also material management and logistical support. This included the supervision of the Services Business Unit and affiliated subsidiaries, such as Satair, Navblue, Airbus Interiors Services and Sepang. For the past two years, Philippe has initiated and implemented a major transformation programme focusing on Customer Satisfaction, Services development and digital enablers such as Skywise applications.

Prior to this assignment, Philippe was Senior Vice-President Procurement for Equipment, Systems and support, a position he held since 2013.

Philippe joined Airbus in November 2004 as Vice-President A380 Programme within Customer Services to prepare and support the A380 entry-into-service. He then became Vice-President Programmes in Airbus Customer Services leading Single Aisle, Long Range, Widebody, A380 and A350 Programmes together with e-operations and supplier support activities.

Before joining Airbus, Philippe held various positions within UTA and following the merger in 1993, within Air France, starting as a Structure Engineer for Boeing 747 at UTA all the way up to becoming the Head of Long-Haul Fleet Engineering and Maintenance in Air France. From 1986 to 2004, Philippe was involved in new programmes' entry-into-service, engineering and maintenance at all levels of the Company.

Philippe Mhun holds a degree from the Applied Sciences National Institute (INSA Lyon) as a mechanical engineer.

# Christian Scherer – Chief Commercial Officer and Head of Airbus International

Christian Scherer was appointed Airbus Chief Commercial Officer in September 2018 and is a Member of the Company's Executive Committee. He is also heading Airbus International.

He was previously Chief Executive Officer of ATR, a position he held since November 2016.

Prior to this, Christian was Executive Vice-President and Head of Airbus Group International, responsible for driving the overall Airbus Group internationalisation strategy.

Christian started his professional career in 1984 when he joined Airbus Industrie as a Commercial Contracts Manager. He was seconded to the US between 1987 and 1994 as Vice-President Contracts of Airbus North America, responsible for pricing, financial performance, negotiation and implementation of all sales transactions in North America.

On his return to headquarters, as Vice-President Leasing Markets, he developed and managed an integrated sales division covering all commercial activities dealing with operating leasing companies and other financial institutions worldwide.

In 1999, he was appointed Vice-President Contracts and Pricing worldwide while retaining leadership of the Leasing Markets Division and in 2003 he also became the Deputy Head of Commercial.

Following his time in Commercial, he became Head of Strategy and Future Programs at Airbus, responsible for defining Airbus' long-term strategic objectives and for driving the genesis of future aircraft product offerings and programmes, such as the A320neo, as well as Airbus' international development in terms of the US final assembly lines.

In 2012, he was appointed Head of Sales & International Operations at Cassidian in Munich, Germany, responsible for Sales, Marketing, Strategy and Cassidian's International Subsidiaries including Brazil, India, KSA, UAE, UK and US.

Upon integration of Airbus' Defence, Space and Military aircraft businesses, he became the Head of Marketing & Sales of Airbus Defence and Space and Managing Director of Airbus Defence and Space GmbH. In that role, he held the overall responsibility for all Sales & Marketing activities. He also chaired BDLI's defence and security forum whilst being a member of the BDLI presidium.

Born in 1962 in Duisburg, Germany, and raised in Toulouse, France, Christian Scherer holds an MBA from the University of Ottawa and graduated from the Paris Business School (ESCP) in 1984.

#### Michael Schöllhorn – Chief Executive Officer Airbus Defence and Space

Michael Schoellhorn has been Chief Executive Officer (CEO) of Airbus Defence and Space since 1 July 2021 and is a member of Airbus' Executive Committee, responsible for Airbus's defence, space, unmanned air services and connected intelligence activities.

Previously, he was Airbus Chief Operating Officer (COO) and a member of the Company's Executive Committee. In this position, he led the production, quality, procurement and information management organisations, transforming and building the production system of the future.

Michael joined Airbus in February 2019 from BSH Home Appliances GmbH in Munich, where he was COO and a member of the BSH Management Board from 2015. Michael began his career in 1984 in the German armed forces, where he served as an officer and a helicopter pilot until 1994, with assignments in Germany and the US. Michael worked in academia as a research assistant at the Helmut Schmidt University (University of the German armed forces) in Hamburg (1994-1999). He started out his career with Bosch in 1999 and held various senior management positions in the automotive sector in the US, the Czech Republic and Germany before being appointed EVP for Manufacturing and Quality in 2012.

Michael is President of BDLI, the association of the German aviation industry as well as a presidium member of BDI, the association of the German Industry.

He is Chairman of the Supervisory Board of Airbus Operations GmbH, Managing Director of Airbus Defence and Space GmbH, member of the Board of Directors of Airbus Defence and Space Inc. US and member of the Board of Directors of Stratasys Ltd (NASDAQ: SSYS).

Michael Schöllhorn holds a degree in Mechanical Engineering and a PhD in Control Engineering from the Helmut Schmidt University.

#### Antoine Bouvier – Head of Strategy, Mergers & Acquisitions and Public Affairs

Antoine Bouvier has been appointed Head of Strategy, Mergers & Acquisitions and Public Affairs Airbus, effective 1 June 2019.

Antoine Bouvier joins Airbus from MBDA where he had been Chief Executive Officer (CEO) since June 2007.

From January 2002 to June 2007, he was CEO of Astrium Satellites (now part of Airbus Defence and Space).

Previously, he was Executive Vice-President in charge of the Commercial Helicopter Division of Eurocopter (now Airbus Helicopters).

In 1990, Antoine Bouvier joined Aérospatiale as Assistant to the Director of the company's Civil Aircraft Division. In 1991, he became Director of the Division's Department of Strategic Analysis.

From 1992 until 1994, he was Secretary General and Industrial Director of ATR GIE. From 1994 until 1998, he was Vice-President Operations of ATR, going on to become President of ATR GIE between 1998 and 2001.

Antoine Bouvier started his career as an auditor at the Cour des Comptes. He graduated from the École Polytechnique (1981-1984) and of the École Nationale d'Administration (1984 -1986).

# C. Jeffrey Knittel – Chairman and Chief Executive Officer Airbus Americas

C. Jeffrey (Jeff) Knittel is the Chairman and CEO of Airbus Americas, Inc. In addition, he is the Head of Region for the Americas and as such reports directly to the Airbus CEO. He is responsible for Airbus' commercial aircraft business throughout the Americas, as well as for providing leadership for the company's market leading helicopter business and its space and defence unit in North America. Additionally, Knittel chairs A3 by Airbus, the company's Silicon Valley-based innovation arm; is a Board Member of Airbus Ventures, which scouts and invests in early stage technologies across the globe; and a member of the Airbus Canada Limited Partnership Board – a multibillion dollar joint venture of Airbus, Bombardier, and the Province of Quebec to procure parts, assemble, and market the world's most modern commercial aircraft, the A220.

With more than 5,000 employees, Airbus Americas encompasses the regional corporate offices, engineering and innovation centers, training facilities, MROs and spare parts distribution centers, imagery and drone services, as well as large scale manufacturing facilities producing commercial aircraft, helicopters, and satellites.

Knittel has more than 35 years of experience in aerospace and transportation finance. Before joining Airbus, Knittel was Chief Executive Officer of C2 Aviation Capital (C2), a global leasing company focused on acquiring, leasing and managing commercial aircraft. Prior to leading C2 Aviation Capital, Mr. Knittel served since 1986 in a series of senior leadership positions at CIT Group Inc. – most recently as President of CIT Transportation Finance, a \$21 billion diversified organisation that provided leasing and financing solutions for the aerospace, rail and maritime industries, including commercial airlines, business aircraft operators, railroads and shippers.

Knittel is currently a member of the Board of the National Air and Space Museum, the Board and Chair of the Finance Committee of the USO of Metropolitan New York, the Board of Trustees of the National World War II Museum, and a member of the Board and Executive Committee of the Atlantic Council. He is a former President and an emeritus member of the Board of Governors of the Wings Club. He is a former Chairman of the Board of Just One Break, a not-for-profit institution founded by Eleanor Roosevelt for the disabled and later merged with The Viscardi Center.

Mr. Knittel holds a bachelor's degree in aviation management from Embry-Riddle Aeronautical University. In addition, he graduated from the Advanced Management Program at the University of Pennsylvania's Wharton School of Business.

#### George Xu – Chief Executive Officer Airbus China

George Xu has been appointed CEO of Airbus China effective 8 January 2018. As country head of Airbus China, he is responsible for all Airbus Commercial Aircraft business activities and providing leadership to the company's Helicopters and Defence and Space businesses in China.

In 1995, George Xu worked for the Tianjin Economic and Technology Development Area Administrative Committee. He was nominated Deputy Director of the Investment Promotion Bureau of Tianjin Free Trade Zone in 2003 and was promoted as its Director in 2005, when he started to actively participate in the Airbus A320 Family Final Assembly Line project including site selection, and negotiation and set-up of the joint venture.

From 2008 to 2011, George Xu was Deputy GM of Airbus Tianjin A320 Family Final Assembly Line and in parallel Director of the Investment Promotion Bureau of Tianjin Free Trade Zone Administrative Committee and Deputy Chairman of Avicopter.

In 2011, he was appointed Chairman of Board of Airbus Tianjin Final Assembly Line and Vice-President of Tianjin Free Trade Zone Administrative Committee.

In 2014, George Xu was nominated and worked full time as Party Secretary of Tianjin Youth League until 2017. George Xu was a member of the Standing Committee of Tianjin Municipal People's Congress from 2015 to 2017.

George Xu was born in 1972 in Suzhou, Jiangsu Province. George Xu received a Bachelor of Engineering degree in Information Management System from Tianjin University and Master of Business Administration from Roosevelt University of Chicago. He also received a Doctorate degree in Economics from Nankai University.

George Xu is married and in his spare time, he likes football, hiking and reading.

# 4.1.2 Dutch Corporate Governance Code, "Comply or Explain"

In accordance with Dutch law and with the provisions of the Dutch Code, which includes a number of non-mandatory recommendations, the Company either applies the provisions of the Dutch Code or, if applicable, explains and gives sound reasons for why they have not been applied.

On 20 December 2022, the Dutch Code was revised: its updated recommendations apply to financial years starting on or after 1 January 2023. The Company welcomed the updates to the Dutch Code and continues supporting its emphasis on topics, such as sustainable long-term value creation and the importance of culture (in particular, diversity and inclusion).

While the Company, in its continuous efforts to adhere to the highest standards, applies nearly all the current recommendations of the Dutch Code, it must, in accordance with the "comply or explain" principle, provide the explanations below.

For the full text of the Dutch Code, please refer to: https://www.mccg.nl/.

For the financial year 2022, and in respect of compliance with the Dutch Code, the Company states the following:

#### 1. Securities in the Company as Long-Term Investment

Provision 3.3.3 of the Dutch Code recommends that non-Executive Directors who hold securities in the Company should keep them as a long-term investment.

In the absence of legal requirement it is at the discretion of the non-Executive Directors to own shares. The Company does not require the non-Executive Directors who hold shares to keep them as a long-term investment.

Provision 3.1.2 vi of the Dutch Code recommends that the shares awarded to the CEO are held for at least five years after they are awarded. The rules applicable within the Company (as described in section 4.2.1.1 e) below) do not impose a

minimum five year holding period for awarded shares; however, the Company believes that potential deviations from this recommendation are significantly limited by the share ownership guideline (set forth in section 4.2.1.1 f), under which the CEO is expected to hold throughout his/her tenure Airbus SE shares with a value equal to 200% of his/her base salary.

#### 2. Dealings with Analysts

Best practice provision 4.2.3 of the Dutch Code recommends meetings with analysts, presentations to analysts, presentations to investors and institutional investors and press conferences shall be announced in advance on the Company's website and by means of press releases. In addition, it recommends that provisions shall be made for all shareholders to follow these meetings and presentations in real time, and that after the meetings the presentations shall be posted on the Company's website.

For practical reasons, the Company does not always allow shareholders to follow meetings with analysts in real time. However, the Company ensures that all shareholders and other parties in the financial markets are provided with equal and simultaneous information about matters that may influence the share price.

## 3. Diversity and Inclusion

Best practice provision 2.1.6 of the Dutch Code recommends that the corporate governance statement explain the diversity and inclusion policy of the Company and the way it is implemented. In accordance with Dutch law (article 2:166 of the Dutch Civil code) the Company provides such information in "– Information on the Company's Activities – 1.2.11 Inclusion & diversity" below.

For information on the operation of the Shareholders' Meeting, its key powers, the shareholders' rights and how such powers and rights can be exercised, see "– Shareholdings and Voting Rights – 3.1.10.2 Shareholdings and Voting Rights".

For information on the composition and operation of the Board of Directors and its respective committees, see "- 4.1.1.1a: Board of Directors composition, power and rules"; "- 4.1.1.1c(iii): Operation of the Board of Directors in 2022"; and "- 4.1.1.2: Board Committees".

For information on (i) significant direct and indirect shareholdings, (ii) holders of shares with special control rights, (iii) rules governing appointment and dismissal of Directors, (iv) amendments to the Articles of Association, and (v) the delegation to the Board of Directors of the power to issue or buy back shares, see "-3.3.1: Shareholding and voting rights – Shareholding structure at the end of 2022"; "-3.3.2: Relationships with principal shareholders"; "-4.1.1.1.a: Board of Directors composition, powers and rules"; and "- 3.2.3: Shareholding and voting rights – Modification of share capital or rights attached to shares".

# 4.1.3 Enterprise Risk Management System

The long-term development and production cycles of the Company's wide range of products and services in a globalised supply chain and highly regulated environment make enterprise risk management ("**ERM**") a crucial mechanism both to mitigate risks faced by the Company and to identify and enhance potential opportunities.

Applied across the Company and its main subsidiaries, ERM is a permanent top-down and bottom-up process, which is executed across the Divisions at each level of the organisation. It is designed to identify and manage relevant risks and opportunities. A sharp focus is put on the operational dimension due to the importance of programmes and operations for the Company. External factors are also considered in our approach in order to strengthen company resilience.

ERM is an operational process embedded into the day-today management activities of programmes, operations and functions. The top risks and their mitigations are reported to the Board of Directors through a reporting synthesis, consolidated on a quarterly basis. The ERM system relies on five pillars:

- anticipation: early risk reduction and attention to emerging risks;
- speak-up & early warnings;
- robust risk mitigations;
- opportunities; and
- strong governance.

# 4.1.3.1 ERM Process

The objectives and principles of the ERM system, as endorsed by the Board of Directors, are set forth in the Company's ERM Policy and communicated throughout the Company. The Company's ERM Policy is supplemented by directives, manuals, guidelines, handbooks, and other supporting documents. External standards which contribute to the Company's ERM system include the ISO 31000 defined by the International Organization for Standardization (**"ISO**").

The ERM process consists of three elements:

- a strong operational dimension derived from ISO 31000 to enhance operational risk and opportunity management, identifying and mitigating threats and vulnerabilities, including single points of failure;
- a reporting dimension (bottom up and top down), which contains procedures for the status reporting of the ERM system and the risk/opportunity situation; and
- an ERM confirmation dimension, which comprises procedures to assess the effectiveness of the ERM system.

The ERM process applies to all relevant sources of risks and opportunities that potentially affect the Company's activities, its businesses and its organisation in the short-, mid- and longterm. The ERM process is part of the management process and inter-related with the other processes.

All Airbus organisations, including the Divisions, subsidiaries and controlled participations, commit to and confirm the effective implementation of the ERM system. The annual ERM Confirmation Letter issued by each organisation is the formal acknowledgement about the effectiveness of the ERM system.

For a discussion of the main risks to which the Company is exposed, see "- Risk Factors".

## 4.1.3.2 ERM Governance and Responsibility

The governance structure and related responsibilities for the ERM system are as follows:

- the Board of Directors with support of the Audit Committee supervises the strategy and business risks and opportunities, as well as design and effectiveness of the ERM system;
- the CEO authorises the reports escalated to the Board of Directors. The CFO is accountable for an effective ERM system and supervises the Head of ERM, and the ERM system design and process implementation;
- the Head of ERM has primary responsibility for the ERM strategy, priorities, system design, culture development and reporting tool. He supervises the operation of the ERM system

and is backed by a dedicated risk management organisation in the Company, focusing on the operational dimension, early warning and anticipation culture development, while actively seeking to reduce overall risk criticality by challenging the business. The risk management organisation is structured as a cross-divisional Centre of Competence ("**CoC**") and pushes for a proactive risk management; and

- the management at executive levels has responsibility for the operation and monitoring of the ERM system in its respective areas of responsibility, and for the implementation of appropriate response activities to reduce risks and seize opportunities, also considering the recommendations of the internal and external auditors.

# 4.1.3.3 ERM Effectiveness

The ERM effectiveness is analysed by:

- ERM CoC, based on ERM reports, confirmation letters, *in situ* sessions (*e.g.* risk reviews), participation to key controls (*e.g.* major programme maturity gate reviews);
- ERM KPIs measuring maturity and effectiveness of the ERM process in the programmes and functions;
- Risk & opportunity in-depth analyses proposed by the ERM CoC and performed by the functions with the involvement and support of the ERM CoC; and
- Corporate Audit, based on internal Corporate Audit reports and on an annual survey of heads of programmes and functions regarding the ERM network.

The combination of the following controls is designed to achieve reasonable assurance about ERM effectiveness:

Organisation	Explanations
Board of Directors / Audit Committee	<b>Regular monitoring</b> The Board of Directors and the Audit Committee review, monitor and supervise the ERM system. Any material failings in, material changes to, and/or material improvements of the ERM system which are observed, made and/or planned are discussed with the Board of Directors and the Audit Committee.
Top Management	<b>ERM as part of the regular divisional business reviews</b> Results of the operational risk and opportunity management process, self-assessments and confirmation procedures are presented by the Divisions or other Airbus' organisations to top management. ERM working sessions at an executive leadership meeting twice a year.
Management	<b>ERM confirmation letter procedure</b> Entities and department heads that participate in the annual ERM compliance procedures must sign ERM confirmation letters.
ERM CoC	<b>ERM effectiveness measurement</b> Assess ERM effectiveness by consideration of ERM performance KPI, ERM reports, ERM confirmations, in situ sessions (risk reviews <i>etc.</i> ), participation to key controls ( <i>e.g.</i> , major Programme maturity gate reviews).
Corporate Audit	Audits on ERM Provide independent assurance to the Audit Committee on the effectiveness of the ERM system; annual survey.
Ethics & Compliance	Alert system Detects deficiencies regarding conformity with applicable laws and regulations, as well as with ethical business principles.

#### 4.1.3.4 Board Declaration

Based on the Company's current state of affairs, the reports made directly available to the Board of Directors coming from different processes, audits and controls and the information it received from management, the Board of Directors believes to the best of its knowledge that:

- the internal risk management and control systems provide reasonable assurance that the financial reporting does not contain any material inaccuracies;
- this report provides sufficient insight into any material failings in the effectiveness of the internal risk management and control systems;
- it is justified that the Financial Statements have been prepared on a going concern basis; and

## 4.1.4 Internal Audit

In accordance with Principle 1.3 of the Dutch Code, Airbus Corporate Audit & Forensic engages in the independent and objective corporate assurance activities of internal auditing, consulting activities, and forensic investigations. It supports the Company in improving its operations and accomplishing its objectives by bringing a systematic and disciplined approach to evaluate and improve the design and effectiveness of the organisation's governance, risk management, and internal controls. Its mandate is set out in the Airbus Corporate Audit and Forensic Charter. The department's independence is established by direct reporting to the Audit Committee and by access to the CEO.

 this report states the material risks and uncertainties that are relevant to the Company's continuity for the period of 12 months after the preparation of the report.

It should be noted that no matter how well designed, the internal risk management and control system has inherent limitations, such as vulnerability to circumvention or overrides of the controls in place. Consequently, no assurance can be given that the Company's internal risk management and system and procedures are or will be, despite all care and effort, entirely effective.

Corporate Audit activities are independently assessed by *Institut Français de l'Audit et du Contrôle Internes* ("**IFACI**"). IFACI certifies that Corporate Audit adheres to and fulfils the requirements of the IFACI Internal Audit Professional Framework 2020 and the International Professional Practices Framework of the Global Institute of Internal Auditors. The Certification was renewed on the 29 November 2021 for a period of three years.

## 4.2 Interests of Directors and Principal Executive Officers

### 4.2.1 Remuneration Policy

The Remuneration Policy covers all members of the Board of Directors: the CEO (who is the only Executive Director) and the other members of the Board of Directors (who are the Non-Executive Directors).

Pursuant to a resolution to that effect, the general meeting may (re)adopt, amend or supplement the Remuneration Policy on the basis of a proposal by the Board of Directors at the recommendation of the RNGC.

The Board of Directors, at the recommendation of the RNGC, may decide to deviate (with either an upward or downward effect on the remuneration levels) temporarily (and ultimately until the General Meeting adopts an amended version of the Remuneration Policy following the occurrence of such deviation) from any element of the Remuneration Policy as outlined below, if this is necessary to serve the long-term interests and sustainability of the Company or to assure its viability. Any deviation will be made public and duly justified.

The Remuneration Policy in the form set out below in this section 4.2.1 has been adopted by the AGM held in 2020 with effect as of 1 January 2020.

The RNGC did not propose any specific changes to the current Remuneration Policy in 2022. The Remuneration Policy shall be posted on the Company's website as part of the Company's annual report of the Board of Directors.

## 4.2.1.1 Executive Remuneration – Applicable to the CEO

#### a) Remuneration Philosophy

The Company's remuneration philosophy aims to provide remuneration that will attract, retain and motivate high-calibre executives, whose contribution will ensure that the Company achieves its strategic and operational objectives, thereby delivering long-term sustainable returns for all shareholders and other stakeholders in a manner consistent with the Company's identity, mission and corporate values.

The Board of Directors and the RNGC are committed to making sure that the executive remuneration structure (i) is transparent and comprehensive for all stakeholders; (ii) is consistent and aligned with the interests of long-term shareholders, also taking into consideration the employment conditions of the Company's employees; and (iii) incentivises further the Company's corporate values by basing variable remuneration components also on the achievement of non-financial targets and metrics using environmental, social or governance criteria *via* the sustainability performance measure.

Before setting the targets to be proposed for adoption by the Board of Directors, the RNGC considers the financial outcome scenarios of meeting performance targets, including achieving maximum performance thresholds, and how these may affect the level and structure of the executive remuneration, as well as potential risks for the Company's business which may result from variable compensation. The Board of Directors shall also consider these aspects, based on the RNGC's recommendations.

Also, before making a recommendation relating to the remuneration of the CEO, the RNGC and the Board of Directors shall take note of the views of the CEO with regard to the amount, level and structure of his or her remuneration.

#### b) Total Direct Compensation and Peer Group

The CEO's total direct compensation ("Total Direct Compensation") comprises a base remuneration ("Base Salary"), an annual variable short-term remuneration ("Annual Variable Remuneration" or "VR") and an award under the long term incentive plan ("LTIP"). The three elements of the Total Direct Compensation are each intended to comprise one third of the total, assuming the achievement of performance conditions is 100% of the applicable targets. The level of the Total Direct Compensation for the CEO (Base Salary, VR and LTIP) is set by reference to the median of an extensive peer group (as described in paragraph 4.4.3 item a) below) and takes into account the scope of the role of the CEO, and the level and structure of executive rewards within the Company. The benchmark is regularly reviewed by the RNGC, with the support of an independent consultant, and is based on a peer group which comprises:

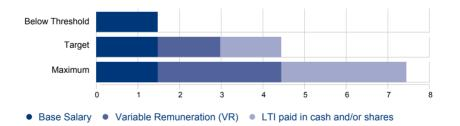
- global companies in the Company's main markets (France, Germany, UK, Spain and US), excluding financial institutions; and
- companies operating in the same industries as the Company worldwide.

Remuneration Element	Main Drivers	Performance Measures	Target and Maximum
Base Salary (in €)	Reflects market value of position.	Not applicable	1/3 of Total Direct Compensation (when performance achievement is 100% of target).
Variable	Rewards annual performance based on achievement of	Collective (50% of VR): divided between EBIT <sup>(1)</sup> (40%); Free Cash Flow <sup>(2)</sup> (40%) and Sustainability (20%).	The VR is targeted at 100% of Base Salary for the CEO and
Remuneration ( <i>in</i> €)	Company performance measures and individual objectives.	Individual (50% of VR): Achievement of annual individual objectives, divided between Outcomes and Behaviour.	depending on the performance assessment, ranges from 0% to 200% of target. The VR is capped at 200% of Base Salary.
LTIP (in Units and/or Shares)	Rewards long-term commitment and Company performance, and engagement based on financial targets aligned with long-term objectives subject to cumulative performance over a three-year period.	Vesting, subject to performance over a three-year period. In principle, no vesting if cumulative EBIT is negative. If cumulative EBIT is positive, vesting from 50% to 150% of grant based on EPS (75%) and Free Cash Flow (25%).	The original allocation to the CEO is capped at 100% of Base Salary at the time of grant. Vesting capped at 150% of initial grant (in number of Performance Shares and/or Units). In addition, for the vesting of Performance Units: - overall pay-out is capped at 250% of the original value at the date of grant; - the value that could result from share price increases is capped at 200% of the reference share price at the date of grant.

The elements of the Total Direct Compensation are described below:

(1) The Company continues to use the term EBIT (earnings before interest and taxes). It is identical to Profit before finance cost and income taxes as defined by IFRS Rules.
(2) Airbus defines the alternative performance measure FCF as the sum of (i) cash provided by operating activities and (ii) cash used for investing activities, less (iii) change of securities, (iv) contribution to plan assets for pension schemes, (v) realised treasury swaps and (vi) bank activities. It is a key indicator which allows the Company to measure the amount of Cash Flow generated from operations after cash used in investing activities.

The following graphic depicts three relevant scenarios for the outcome of the Total Direct Compensation:



Indications assume a Base Salary of EUR 1.485 million.

"Below Threshold" includes annual Base Salary; VR at 0%; LTIP not vesting.

"Target" includes Base Salary, VR at target and LTIP grant face value in cash and/or in shares.

"Maximum" includes Base Salary; maximum VR value (200% of VR at target); maximum LTIP cash grant projected at vesting date (250% of grant value); maximum performance applicable to the number of shares granted (150%). The final value of Performance Shares depends on the share price development which is not capped. Illustrative table for a theoretical grant of 50% Shares / 50% Units.

#### c) Base Salary

The CEO's Base Salary is determined by the Board of Directors, taking into account the peer group analysis mentioned above.

#### d) Annual Variable Remuneration

The Variable Remuneration is a cash payment that is paid following the end of each financial year, depending on the achievement of specific and challenging performance targets as determined at the beginning of each financial year. The level of the CEO's variable remuneration is targeted at 100% of the Base Salary; it is capped at a maximum level of 200% of the Base Salary. The entire Variable Remuneration is at-risk, and therefore if performance targets are not achieved as per the defined objectives agreed by the Board of Directors, it may mean that no variable remuneration is paid at all.

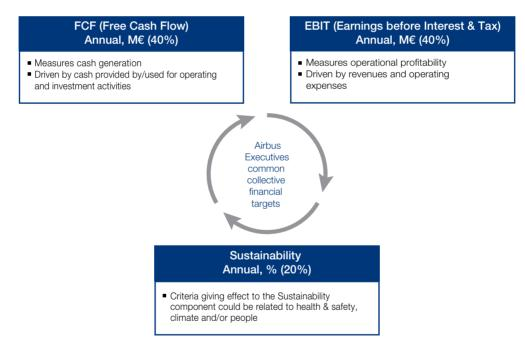
The performance measures that are considered when awarding the variable remuneration to the CEO are split between common collective performance measures and individual performance measures.

#### **Common Collective Component**

The common collective component is based on earnings before interest and taxes ("**EBIT**") (40%), Free Cash Flow (40%) and sustainability (20%) objectives (the "**Common Collective Component**"). At the beginning of each year, the Board of Directors sets the targets for these key value drivers at Company and Division levels. The common collective targets relate closely to internal planning and to guidance given to the capital markets (although there may be variations from these). The key value drivers that form the sustainability component will be determined by the Board of Directors and disclosed in the implementation section of the Company's remuneration report for the relevant financial year. They can be related to matters such as health & safety, climate and/or people.

To calculate the common collective annual achievement levels, actual EBIT, Free Cash Flow and sustainability performance are compared against the targets that were set for the year. This comparison forms the basis for computing achievement levels, noting that the actual EBIT, Free Cash Flow levels are occasionally normalised for a limited number of factors which are outside management's control (such as certain foreign exchange impacts or unplanned merger and acquisition activities). The RNGC's intention is to ensure ambitious financial and sustainability targets, and to incentivise the CEO's commitment to meeting these targets.

The graphic below illustrates the Common Collective Component, how it is measured and what the key value drivers are:



#### **Individual Component**

The individual element ("**Individual Component**") focuses on outcomes and behaviour (as defined below). Individual performance is assessed in these two important dimensions, which both contribute to the Company's remuneration philosophy. Among other matters, corporate social responsibility and the Company's corporate values are considered as part of this assessment:

- Outcomes encompass various aspects of what the CEO can do to contribute to the success of the business: specific business
  results he achieves, projects he drives and processes he improves. The individual targets of the CEO are comprehensive and
  shared with all employees via the Top Company Objectives.
- Behaviour refers to the way results have been achieved, which is also critical for long-term success: how the CEO and the Board of Directors work as a team, how the CEO leads the Executive Committee, quality of communication, encouragement of innovation, etc. A specific part of the behaviour assessment relates to ethics, compliance, quality and other sustainability matters.

The performance of the Individual Component is measured by the RNGC for the CEO and for all the other members of the Executive Committee.

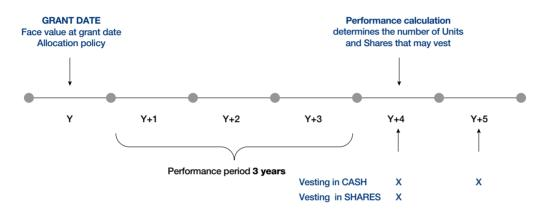
The RNGC discusses the level of achievement of every single target and derives a combined target achievement level for the outcomes. The behavioural part of the Individual Component is also discussed by the RNGC and constitutes an adjustment factor for the target achievement of the outcomes. Finally, the RNGC proposes to the Board of Directors the compound Individual Component of the CEO target achievement made up from the outcomes and behavioural achievements.

#### e) Long-Term Incentive Plan

The CEO participates in the Company's LTIP in order to increase the alignment with shareholders' interests. The LTIP allows the award of Performance Units ("Performance Units" or "Units") and/or Performance Shares ("Performance Shares" or "Shares").

The value of the CEO's LTIP allocation is capped at 100% of the Base Salary at the date of grant and subject to performance conditions. The achievement of the performance criteria is assessed by the RNGC after a three-year period, based on relevant financial criteria during this period of three years with stringent targets set in advance and agreed by the Board of Directors at the recommendation of the RNGC.

At the end of this three-year period, the grant is subject to a performance calculation to determine whether and to what extent it should vest. Depending on this calculation (i) Performance Units will vest in two tranches, the payment of which takes place approximately six and 18 months following the end of the performance period and (ii) Performance Shares will vest in one tranche, approximately six months following the end of the performance period. This is depicted in the graphic below:



The level of vesting of Performance Shares and Units is subject to the following performance measures:

- 0-50% of the allocation: In principle, this element of the Performance Unit / Share award will not vest if the Company reports negative cumulated EBIT results. Nonetheless, in case the Company's EBIT results are impacted by exceptional and unpredictable circumstances, the Board of Directors, upon recommendation of the RNGC, may decide that a maximum portion of 50% of the allocation will vest;
- 50-150% of the allocation: This element of the Performance Unit / Shares vests based on the two following performance criteria: average earnings per share (75%) ("Earnings per Share" or "EPS") and cumulative Free Cash Flow (25%).

Earnings per Share (75%)	Free Cash Flow (25%)
Average over 3 years, €	Cumulated over 3 years, M€
<ul><li>Measures profitability</li><li>Driven by net income and number of shares</li></ul>	<ul> <li>Measures cash generation</li> <li>Driven by cash provided by/used for operating and investment activities</li> </ul>

The vesting of Performance Units and Shares is subject to the following maximum cap:

- the maximum level of vesting is 150% of the number of Units/Shares granted.

The vesting of Performance Units is subject to the following maximum caps:

the value that could result from share price increases is capped at 200% of the reference share price at the date of grant; and
 the overall pay-out is capped at 250% of the value at the date of grant.

Performance Units and Performance Shares that vest in accordance with the terms and conditions applicable to them are settled without further action being required by the beneficiary.

For each payment in cash, one Unit is equal to the value of one Airbus SE share at the time of vesting. The Airbus SE share value is the average of the opening share price, on the Paris Stock Exchange, during the 20 trading days preceding and including the respective vesting dates.

#### f) Share Ownership Guideline

The Board of Directors has established a share ownership guideline pursuant to which the CEO is expected to acquire Airbus SE shares with a value equal to 200% of the Base Salary and to hold them throughout his or her tenure.

#### g) Benefits

The benefits offered to the CEO are similar to the benefits granted to other executives of the Company and comprise, among other matters, medical, death and disability coverage (both through a social security system or a company plan, depending on the contractual agreement with the CEO), a company car and usual facilities.

Unless the law provides otherwise, the costs and expenses of the CEO are covered, including reasonable costs of defending claims, under the conditions set forth in the insurance policy subscribed by the Company. Under circumstances excluded by the insurance policy, such as an act or failure to act by the CEO that can be characterised as intentional, intentionally reckless, or seriously culpable, there will be no entitlement to any coverage.

#### h) Retirement

The CEO is entitled to retirement benefits through mandatory applicable state and collective pension plans.

The CEO participates also in a Company pension contributions based plan. This plan consists of an annual pension contribution of 20% of the annual pensionable remuneration (as described in paragraph 4.2.1.3 item h) below) subject to applicable local practices (if any).

#### i) Clawback

In accordance with Dutch law, the Board of Directors may adjust a "bonus" (as defined under Dutch law, including shortterm remuneration and awards under the Long-Term Incentive Plan subject to performance criteria) awarded to the CEO to a suitable level, if payment or satisfaction of that bonus would be unacceptable under the standards of reasonableness and fairness. Also, the Company may reclaim a bonus already paid, in whole or in part subject to applicable local legal requirements, if any, to the extent that such payment was made on the basis of incorrect information regarding the achievement of the targets, objectives and/or conditions underlying the bonus or regarding the circumstances on which the bonus was dependent. The Non-Executive Directors, or a special representative designated by the general meeting, may demand such repayment on the Company's behalf.

Any such adjustment or clawback will be reported in the notes of the relevant Financial Statements of the Company.

#### j) Loans

The Company does not provide loans or advances to the CEO.

#### k) Severance

In case of termination of the CEO's duties at the initiative of the Board of Directors, the CEO shall be entitled to an indemnity equal to one (1) time the last Total Annual Remuneration (defined as Base Salary and VR most recently paid) subject to applicable local legal requirements if any, and provided that the performance conditions (as described in paragraph 4.4.3 item k) below) assessed by the Board of Directors have been fulfilled. If the CEO's appointment as member of the Board of Directors terminates within a period of 12 months or less prior to his retirement date, the termination indemnity will be limited by pro-rating its amount. This will not apply if the CEO's mandate is terminated for cause (misconduct), in case of resignation or termination on or after his retirement date.

The CEO's appointment terms and conditions include a noncompete clause, which applies for a maximum of one year. The compensation under the non-compete clause is equal to 50% of the last total annual remuneration (defined as Base Salary and VR most recently paid), subject to applicable local legal requirements if any and paid in monthly instalments.

Past LTIP awards may be maintained, in such cases as retirement or if a mandate is not renewed by the Company for a reason other than cause (misconduct). The vesting of past LTIP awards follows the rules and regulations of the LTIP including performance conditions and is not accelerated in any case. LTIP awards are forfeited for executives who leave the Company at their own initiative, but this is subject to review by the Board of Directors.

The term of the CEO's appointment is linked to his or her mandate as a member of the Board of Directors. The termination of the CEO's appointment may be subject to a notice period of six months, except if the CEO's appointment is terminated for cause (misconduct), in which case the CEO's appointment may be terminated immediately, or in case of non-renewal of the CEO's mandate by the general meeting.

#### 4.2.1.2 Non-Executive Remuneration – Applicable to Non-Executive Directors

The Company's Remuneration Policy with regard to Non-Executive Directors aims at ensuring fair compensation and protecting the independence of the Board's Members. Their remuneration should be commensurate to the time spent and the responsibilities of their role on the Board of Directors.

#### **Fees and Entitlements**

Non-Executive Directors are entitled to the following remuneration components:

- a base fee for membership or chair of the Board of Directors;
- a Committee fee for membership or chair on each of the Board's Committees;
- an attendance fee for the attendance of Board meetings (subject to such conditions as may be imposed by the Board of Directors at the recommendation of the RNGC); and
- an attendance fee for the attendance of Committee meetings if and when such Committees would have more than four Committee meetings per year (whether these meetings are held physically or by phone).

Each of these fees is a fixed amount that is determined by the Board of Directors from time to time, at the recommendation of the RNGC.

Committee chairmanship and Committee membership fees are cumulative if the concerned Non-Executive Director belongs to two different Committees. Fees are paid twice a year at the end of each semester (as close as possible to the Board meeting dates). Non-Executive Directors do not receive any performance or equity- related compensation, and do not accrue pension rights with the Company in the frame of their mandate, except what they would receive in the frame of a current or past executive mandate. These measures are designed to ensure the independence of Board Members and strengthen the overall effectiveness of the Company's corporate governance.

The Company does not encourage Non-Executive Directors to purchase Airbus SE shares.

The Company does not provide loans or advances to the Non-Executive Directors.

Unless the law provides otherwise, the Non-Executive Directors shall be reimbursed by the Company for various costs and expenses, including reasonable costs of defending claims. Under certain circumstances, such as an act or failure to act by a Member of the Board of Directors that can be characterised as intentional, intentionally reckless, or seriously culpable, there will be no entitlement to this reimbursement.

#### 4.2.1.3 Implementation of the Remuneration Policy in 2022: CEO

This paragraph 4.2.1.3 describes how the Remuneration Policy was implemented in 2022 with respect to the CEO (Mr Guillaume Faury). As a reminder, the AGM held in 2020 approved the Remuneration Policy through resolution five with a very high level of support.

In line with the Remuneration Policy and the expectation of the RNGC and the Board of Directors, the philosophy of the remuneration policy aims to provide remuneration that will attract, retain and motivate high-calibre executive, while taking into account best practices as well as employee and shareholder considerations. It should help to ensure that the Company achieves its strategic and operational objectives, thereby delivering sustainable returns for all shareholders and other stakeholders in a manner consistent with the Company's identity, mission and corporate values.

#### a) Benchmarking

The latest benchmark was performed in July 2021 at RNGC and Board of Directors request.

To consider the Company operations and employees' breakdown by geographic areas, the relevant peer group from this last benchmark, based on Willis Towers Watson database, was composed of 55 companies<sup>(1)</sup> selected from CAC40 in France, DAX 40 (formerly DAX 30) in Germany, FTSE 100 in the UK, IBEX 35 in Spain and DJ 30 in the US having comparable economic indicators such as revenues, number of employees and market capitalisation and providing perspective on compensation practices from direct or indirect competitors.

In particular, US companies were included in this peer group since Airbus has direct competitors in this country and since Airbus has senior executives in the US where it competes to recruit talents. However, and considering the very unique US pay practices and as Airbus executives are mainly based in Europe, US companies were solely weighted at 10% over all countries. The data was compounded using the following weighting: France 30% Germany 30%, Spain 15%, the United Kingdom 15% and the USA 10%.

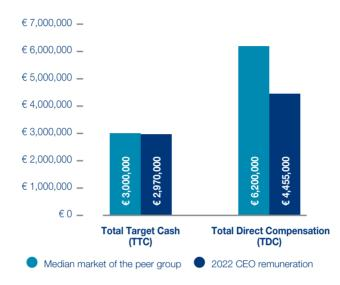
Financial institutions were excluded from the peer group.

Based on the benchmark run by this independent third party, the Board of Directors, upon recommendation of the RNGC decided to increase by 10% the Total Direct Compensation (TDC) (Base Salary + Variable Remuneration + LTIP) of the CEO applicable from 1 January 2022.

(1) France: Total, Sanofi, Safran SA, Air Liquide, Stellantis, Danone, Schneider Electric, Saint-Gobain, Vinci, Engie, Thales, Dassault systèmes Germany: Bayer, Volkswagen, Daimler, BASF, Deutsche Telekom, Siemens, BMW, Continental, E.ON, Henkel, Deutsche Post, SAP Spain: Iberdrola, Endesa, Siemens Gamesa, Santander, Telefónica, Naturgy, Repsol, Banco Bilbao, Inditex, Ferrovial SA UK: Shell, BP, BAT, GSK, Rio Tinto, Vodafone, Bae Systems, Rolls Royce, Diageo, Unilever, Tesco US: Boeing, Lockheed, Raytheon, General Dynamics, Northrop Grumman, GE, Caterpillar, 3M, IMB, Fedex This decision has been taken after due consideration of the outcome of the benchmark and the successful leadership of the CEO during his first term of office as CEO.

With this increase,

- the Total Target Cash (TTC) (Base Salary + Variable Remuneration) of the CEO (€2,970,000) is closer to the median market range of the peer group (*i.e.* €3,000,000);
- however his Total Direct Compensation (TDC) remains by around 28% below the median level of the peer group (*i.e.* €4,455,000 for the CEO compared to €6,200,000 for the peer group in 2022).



In addition to external benchmark, the RNGC also considers the remuneration of employees through the review of the evolution of the pay-ratio (see 4.2.1.3 item (j)).

#### b) Base Salary

The 2022 CEO Base Salary level on a full year basis increased by 10% in the context of his renewal as per the Board of Directors' decision, compared to 2021 and amounts to €1,485,000 (still below the Base Salary of the former CEO: €1,500,000 in 2019).

#### c) Annual Variable Remuneration

As stipulated in the Company's Remuneration Policy, the CEO's VR is targeted at 100% of the Base Salary and capped at 200% of the Base Salary. It is subject to the fulfilment of collective and individual performance targets.

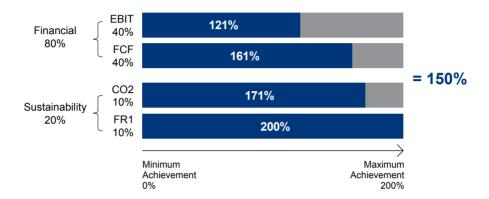
For 2022, the VR of the CEO amounts to an aggregate of €2,041,875 composed of €1,113,750 (55%) for the Common Collective Component and €928,125 (45%) for the Individual Component.



#### Performance Achievement – Common Collective Component

According to the policy applicable for the financial year 2022, the Common Collective Component for the Company consolidated achievement have been assessed at 150% by the RNGC and the Board of Directors in February 2023 against the target letters validated at the beginning of 2022 and that include detailed vesting scales for each criteria<sup>(1)</sup>. It is based on an achievement of 121% of target EBIT, 161% of target Free Cash Flow, and 186% of target sustainability (which is based on achievement of 171% of target reduction of  $CO_2$  emissions and 200% of target reduction of FR1).

These criteria and their assessment apply to all executives having a Common Collective Component in their variable remuneration and since 2022 it has been extended to all Senior Managers. Therefore, circa 4,500 employees receive a collective bonus based on the achievements mentioned above.



High level of achievement for EBIT and Free Cash Flow was driven by Airbus Commercial and Airbus Helicopters partially offset by Airbus Defence & Space. Normalisations were made to exclude exceptional financial impacts such as currency exchange differences.

Sustainability targets are measured by two criteria: the rolling lost time injury frequency rate ("**FR1**") which is the monthly number of lost time injuries per million worked hours averaged over 12 months and the reduction in  $CO_2$  emissions ("**CO**<sub>2</sub>e"), each weighted for 10% of the Common Collective Performance.

- In 2022, the rolling FR1 decreased by more than 30% in Airbus Commercial and by more than 20% in both Airbus Helicopters and Airbus Defence and Space, leading to a consolidated achievement of 200%. For further details, see section 1.2.9 Health and Safety.
- In 2022, the CO<sub>2</sub>e decreased by 8.5% (reduction of circa 63ktons), which is above the targeted reduction of 5%, leading to an achievement of 171%. For further details, "– Information on the Company's Activities 1.2.2 Climate Change".

For 2023, the Board of Directors decided to maintain the sustainability component as follows: FR1 for 50% and  $CO_2$  avoidance for 50%. The targets for 2023 are:

- a reduction of the rolling FR1 by 15% in Airbus Commercial and Airbus Helicopters (the rolling FR1 in these two Divisions at the end of 2022 being still above 1) and by 10% in Airbus Defence and Space (the rolling FR1 for this Division at the end of 2022 being below 1) *versus* the actual 2022 rolling FR1;
- annual targets are set in line with the Company's 2030 roadmap; they refer to a material sub-scope of its operations on which the Company can have a more direct control and influence. The CO<sub>2</sub>e for 2023 was set in absolute value at 687ktons, which represents a reduction of -0.9% vs. 2022 for a scope extended to another four sites. For further details, "– Information on the Company's Activities – 1.2.2 Climate Change".

<sup>(1)</sup> While the Company is paying all due attention to investors' feedback, for sensitivity reasons specific information on vesting scale (threshold, target, maximum) is not disclosed.

#### Performance Achievement – Individual Component

The Individual Component in 2022 results from an achievement level of 125%, assessed by the RNGC and approved by the Board of Directors in February 2023 on the basis of achievement demonstrated on different criteria defined at the beginning of 2022, as summarised in the table below:

OBJECTIVE	TARGET	Weigh	t (%)	Ach. (%)
I. Outcomes element				
Top Company Objectives	<ul> <li>Customer</li> <li>Industrial performance</li> <li>Financial performance</li> <li>People</li> <li>Sustainability</li> <li>Enable the future</li> </ul>		30%	90%
	1 – Perform again		10%	90%
	2 – Commercial aviation market position consolidation		10%	180%
Individual ojectives (see next pages)	3 – Secure and deliver key defence programmes	60%	10%	90%
(000 110111 pageo)	4 - Environment, Social and Governance, and Ethics and Compliance		20%	180%
	5 – Deliver key 2022 strategic milestones		10%	130%
II. Behaviour element				
Personal Focus	Personal Development and Leadership Team Development		10%	130%
Performance achievement	t – Individual Component			125%

The Individual component has been assessed according to three sets of complementary objectives:

- Top Company Objectives Assessment accounting for 30% of the total Individual Component, shared with all company executives to promote collective alignment;
- CEO Individual Objectives accounting for 60% of the total Individual Component;
- CEO Behavioural Ojectives accounting for 10% of the total Individual Component.

#### I. Outcomes element

#### A. 2022 Top Company Objectives

They have been defined and are structured around six clusters:

- Customer;
- Operational Performance;
- Financial Performance;
- People;
- Sustainability;
- Enable the Future.

A series of KPIs and associated targets have been set at the beginning of the year, for each of the clusters.

Each of the KPIs has been measured and compared to the relevant target, leading to a global measurement of the TCOs achievement at 90% of the targets, as per details shown in the table "summary CEO achievement – Individual Component" at the beginning of this chapter.

#### **B. CEO Individual Objectives**

In line with the TCOs, Individual Objectives have been set up specifically for the CEO.

They are structured around five priorities, detailed below.

Each of the priorities has been assessed by the RNGC, as per the details shown in the table "summary CEO achievement – Individual Component".

The main and most noticeable factors for each of the five priorities determining the achievement level of CEO Individual Objectives include, but are not limited to:

#### 1. Perform again

Despite a challenging supply chain context, with notable disruption on engines and electronic components, aircraft deliveries increased, reaching 661 at the end of 2022 compared to 611 in 2021. However, this falls short of the initial 2022 delivery guidance.

The industrial setup reshaping was pursued, with progress on the restructuring of the Aerostructures business (Airbus Atlantic, Airbus Aerostructures GmbH, Premium Aerotec Industries) as well as on making all Final Assembly Lines A321-capable (Tianjin and Toulouse in addition to Hamburg and Mobile).

#### 2. Commercial aviation market position consolidation

Progress was made on all major aircraft developments, notably on A321XLR, which made its first test flight and achieved concrete steps towards certification and eventual entry into service. The development of the A350 Freighter also advanced, while also confirming its market potential through new orders.

A strong overall order intake was secured (more than 1000 commercial aircraft gross orders), further consolidating the company position as market leader for the fourth consecutive year. Good progress was also made on further developing customer relationships, paving the way for future landmark orders, such as the one recently concluded with Air India.

#### 3. Secure and deliver key defence programmes

Important strategic European military programmes have been secured:

- FCAS Phase 1B negotiation was successfully completed resulting in contract signature in December 2022.
- EuroDrone, Tiger MkIII as well as HIL for the French Armed Forces have been secured in 2022.

However, the overall performance of the Defence and Space Division remained below expectations, notably impacted by inflation on long-term contracts such as the A400M programme.

#### 4. Environment, Social and Governance (ESG) and Ethics & Compliance

ESG and Ethics & Compliance have been established as a strategic building block, actively engaging with the Company's wide stakeholders base:

- notable steps have been made on the ZEROe aircraft programme, which aims to develop the first zero emission commercial
  aircraft entering the market by 2035. In particular, the progress in terms of technology readiness level and industrial capabilities
  can be highlighted, such as through the development of the ZEROe Emissions Development facilities;
- developments were driven on SAF with the notable example of the establishment of a joint fund with Qantas;
- very good progress has also been made on employee diversity, notably in terms of executives' gender diversity hiring and promotions;
- progress has been made on integrating defence within the wider ESG framework. Positive feedback was received after the 2022
   Capital Market Day, and increased alignment with the wider private and public stakeholder base;
- positive feedback was received from the AFA following the audits, and significant progress was made in anchoring Compliance as a key pillar of the Company's culture. The Deferred Prosecution Agreements have now expired and formal closure by the authorities is pending in line with the procedural requirements of each country.

#### 5. Deliver the key 2022 strategic milestones

DDMS programme and digital transformation have progressed as planned.

The Company has recently set its first near-term science-based targets to reduce emissions on all scopes, in line with a 1.5°C temperature pathway for its Scope 1 & 2 emissions, which were submitted to SBTi in June 2022 and validated in January 2023.

At the ICAO Assembly in October 2022, the member states agreed on a collective Long-Term Aspirational Goal (LTAG) for international civil aviation operations of net zero carbon emissions by 2050, in support of the Paris' Agreement's temperature goal. The Company has actively supported this outcome, which will prove pivotal in driving the overall industry towards a net zero emissions future.

The Company signed several strategic partnerships to accelerate the decarbonisation roadmap (e.g. DACC 1PointFive, Neste, Renault).

#### II. Behaviour element

The "behaviour element" accounts for 10% of the total Individual Component and has been assessed around two axes:

- Personal Development;
- Leadership Team Development.

Each of the priorities has been assessed by the RNGC leading to a global achievement of 130% for the Behavioural Objectives, as per details shown in the table "summary CEO achievement – Individual Component".

#### Personal Development and Leadership Team Development

The CEO has gained strong recognition from his peers and the wider public, further reinforcing the Company leadership and brand value. This contributes to putting Airbus in an even stronger position to drive change within the industry and attract talents.

Following the changes made in 2021, further development of the top management team was implemented, especially with a strong focus on preparing the future generation and on promoting diversity, both in terms of gender and international profiles.

#### **III. CEO** priorities

For 2023, the CEO priorities revolve around operational performance, market position in commercial aviation, major European defence programmes, ESG topics, digital and decarbonisation roadmap, leadership team development and portfolio management.

#### d) Long-Term Incentive Plan

#### 2022 Grant

In 2022, under the Company's LTIP, the Board decided to grant only Performance Shares, and no Performance Units. This applies to the CEO as well as to all beneficiaries of LTIP. The value of the Performance Share award has been capped at 100% of the Base Salary, in line with the current Remuneration Policy as validated by the AGM 2020, which then represents one third of the CEO's target Total Direct Compensation. The table below gives an overview of the Performance Shares granted to the CEO in 2022 pursuant to the LTIP:

#### SHARE PLAN: NUMBER OF PERFORMANCE SHARES

	Granted in 2022	Vesting dates
Guillaume Faury	14,115	Vesting schedule is made up of one tranche expected in May 2026

The grants in 2022 were performed in compliance with the performance measures (average EPS (75%) and cumulative FCF (25%)) described in paragraph 4.2.1.1 item e). As per the current Remuneration Policy, the Performance Shares granted in 2021 will vest in one tranche in May 2026.

#### Vesting Values in 2022

In 2022, the CEO received both cash payments and vested shares in connection with the vesting of 2017 and 2018 LTIP awards:

- Cash: the total cash payment to the CEO amounted to €226,388 in 2022.

- Shares: in connection with the 2018 LTIP award, the CEO received 2,104 vested shares on 12 May 2022.

#### LTIP overview: granting and vesting

Date of grants	Grant Type	Number	Share price at grant	Value at grant date	Performance achievement	Units with performance achievement	Dates of vesting	Share value at vesting dates(*)
2017	Unit	4,404	€73.81	€325,059	50%	2,202	2 vestings in 2021 – 2022	1 <sup>st</sup> vesting 5 May 2021 €100.25 2 <sup>nd</sup> vesting 12 May 2022 €105.15
2017	Share	4,404	€73.81	€325,059	50%	2,202	1 vesting in 2021	5 May 2021 €97.58
2018	Unit	4,208	€106.94	€450,004	50%	2,104	2 vestings in 2022 – 2023	1 <sup>st</sup> vesting 12 May 2022 €105.15
2018	Share	4,208	€106.94	€450,004	50%	2,104	1 vesting in 2022	12 May 2022 €104.4
2019	Unit	5,530	€122.06	€674,992	50%	2,766	2 vestings in 2023 – 2024	Not yet known
2019	Share	5,530	€122.06	€674,992	50%	2,765	1 vesting in 2023	Not yet known
2020	Unit	9,920	€68.04	€674,957	Not yet known	Not yet known	2 vestings in 2024 – 2025	Not yet known
2020	Share	9,920	€68.04	€674,957	Not yet known	Not yet known	1 vesting in 2024	Not yet known
2021	Share	12,121	€111.38	€1,350,037	Not yet known	Not yet known	1 vesting in 2025	Not yet known
2022	Share	14,115	€105.20	€1,484,898	Not yet known	Not yet known	1 vesting in 2026	Not yet known

Calculations may involve rounding to the nearest unit.

(1) Vesting will occur according to the respective rules and regulations of each plan.

100% of units and shares granted are conditional to the achievement of performance conditions

NOTE: 2017 to 2018 awards were granted to Mr Faury before his appointment as CEO and should vest during his mandate.

#### Performance Conditions of LTIP 2019:

The performance conditions for LTIP 2019 were determined as follows: if the Company reports a positive cumulative EBIT, a minimum portion of 50% of the Performance Units / Shares vest. If the Company reports a negative cumulative EBIT resulting from exceptional circumstances, the Board of Directors can decide at its sole discretion to vest a maximum portion of 50% of the Performance Units / Shares.

50% to 150% of the allocation would be granted depending on the compounded achievement of the two following performance criteria:

- 75% of average EPS ("Ave EPS"): determined on a linear basis depending on three-year Ave EPS for the 2020, 2021 and 2022 fiscal years, with the three-year Ave EPS target for an allocation of 100% equal to €7.72; and
- 25% of cumulative FCF ("Cum FCF"): determined on a linear basis depending on three-year Cum FCF for the 2020, 2021 and 2022 fiscal years, with the three-year Cum FCF target for an allocation of 100% equal to €13,150 million.

#### **Review of Achievement of Performance Conditions:**

In February 2023, the Board of Directors noted the achievement of the performance conditions of the 2019 plan, *i.e.* for the 2020, 2021 and 2022 fiscal years. The three-year average EPS was €3.10 and the three-year Cum FCF was €4,320 million.

The cumulative EBIT for the 3-year period is positive, leading, according to the policy, to the vesting of 50% of Performance Shares and Units. The positive performances of 2021 and 2022 exercises did not mitigate the 2020 exercise strongly impacted by the sanitary crisis leading to no vesting above 50%.

For reasons of confidentiality, the precise targets set for the average EPS and cumulative Free Cash Flow, even though they have been properly established and validated in a suitable manner, cannot be publicly disclosed as these objectives are considered as competitive sensitive information. Nonetheless, in the spirit of providing the highest level of transparency to our shareholders and to adhere to best practices, retrospective information demonstrating the stringency of the targets set by the Board of Directors is provided for the previous LTIP, as follows:

Date of grants	KPI	Number of units	Target for a 100% allocation	Achieved	Performance achievement in percentage	Compounded performance achievement in percentage	Resulting vesting in number	For comparison, average EPS for the last 3 reported years at the date of grant
2017	Ave EPS	8,808 _	€6.00	€1.83	50%	50%	4.404	€2.28(1)
	Cum FCF		€9,339m	€4,331m	50%		0070	4,404
2018 -	Ave EPS	8,416 -	€6.73	€2.27	50%	50% 4		22.21(0)
	Cum FCF		€13,000m	€3,230m	50%		4,208	€2.81 <sup>(2)</sup>
	Ave EPS		€7.72	€3.10	50%			
2019	Cum FCF	11,060 -	€13,150m	€4,320m	50%	50%	5,530	€2.98 <sup>(3)</sup>

(1) Average EPS of 2016, 2015 and 2014.

(2) Average EPS of 2017, 2016 and 2015.

(3) Average EPS of 2018, 2017 and 2016.

Based on the above, the ratio between the fixed part of the remuneration of the CEO in 2022 (Base Salary, annual contribution to the Company's defined contribution pension plan and benefits) and the variable part of the remuneration (Variable Remuneration related to 2022 paid-out in 2023 and LTIP vesting in 2022) is 48% / 52% (versus 49% / 51% in 2021).

#### e) Share Ownership

The CEO owned 26,599 Airbus SE shares on 31 December 2022. The CEO has reached the target of 200% of the Base Salary in 2022 thanks to a personal investment plan in Airbus SE shares.

Please refer to the AFM website www.afm.nl for any further information related to the transactions of the CEO.

#### f) Employee Share Ownership Plan (ESOP)

In March 2022, the Company offered all eligible employees the opportunity to subscribe to a share matching plan, through which the Company matches a certain number of directly acquired shares with a grant of matching shares. This ratio varies

depending on the number of shares acquired at fair market value by the employees, with a maximum discount of 50%. The total offering was up to 2.2 million shares of Airbus SE, open to all qualifying employees. Information about the plan can be found on the Company's website.

Under the umbrella of the ESOP 2022, a dedicated UK tax advantageous Share Incentive Plan ("**SIP**") was also deployed in March 2022.

Although the CEO was eligible for the plan, he did not participate in the ESOP 2021 plan leaving more shares for employees in order to favour the development of employee shareholding.

#### g) Benefits

Costs of benefits provided through applicable mandatory collective and social security plans are accounted for among social charges (please refer to Note 34 to the IFRS Consolidated Financial Statements for further details). The monetary value of other benefits provided to the CEO in 2022 amounts to  $\in$  32,734 (vs  $\in$  32,479 in 2021).

#### h) Retirement

Until the end of 2019, the retirement benefit of the CEO accrued through a defined benefit commitment. Following the Board of Directors decision approved in the AGM 2020, the accrued pension rights under this commitment have been frozen based on the seniority of the CEO as Executive Committee member at the end of 2019. A replacement target ratio has therefore been set at 52% of his Base Salary (*i.e.* 26% of the sum of his Base Salary and his target VR) and will no longer accrue. The pension rights under this commitment remain unvested until the retirement date of the CEO.

The pension rights arising from the Company's defined contribution plan (*i.e.* contribution of 20% of the pensionable remuneration, which is the Base Salary and the most recently paid VR) are deducted from the frozen pension rights described above.

The present value of the remaining CEO's pension obligation related to the frozen defined benefit commitment is estimated annually by an independent actuarial firm according to the international accounting standard IAS 19 as applied by the Company for post-employment benefits. As of 31 December 2022, the defined benefit obligation amounted to €6,895,263 (€9,046,433 in 2021). This obligation has been accrued in the 2021 Consolidated Financial Statements and will be updated annually up to the retirement date of the CEO considering future changes on economic assumptions or other factors like salary increase.

For the fiscal year 2022, the cost related to the CEO's pension rights accrued under Company's plans during the year represented an expense of  $\in$  1,385,222 (*versus*  $\in$  1,138,794 in 2021).

The annual cost of pension rights accrued under applicable mandatory collective and state pension plans are accounted for among social charges (please refer to Note 34 to the IFRS Consolidated Financial Statements for further details).

#### i) Clawback

The Board of Directors did not apply any clawback in 2022.

#### j) Pay Ratio

The Dutch Code recommends that the Company provides a ratio comparing the compensation of the CEO and that of a "representative reference group" determined by the Company.

The Company's pay ratio is calculated by comparing the compensation of the CEO with the average compensation of fulltime equivalent permanent employees from France, Germany, the UK and Spain for the Company, excluding subsidiaries (encompassing around 99,000 employees).

Since 2021, the aggregate compensation over the fiscal year that is used as a reference amount to calculate the ratio includes the gross sum of the Base Salary, annual bonus, profit and success sharing, overtime, premium for work conditions and other premiums, social charges, value of benefits and pension contributions and the face value of LTIP at grant date.

The ratio between the compensation of the CEO (including base salary, variable remuneration, social charges, benefits, pension contributions and LTIP grant face value) and the average compensation of full-time equivalent permanent employees for the fiscal year to which this report relates is 70 (for 2021: 61 after restatement) (rounded to the nearest integer).

The increase in pay-ratio is mainly due to the increase in the collective component of the Annual Variable Remuneration (VR): the collective component related to the VR paid-out in 2021 to CEO was impacted by the COVID-19 crisis, while it was not the case for the payment in 2022 related to the 2021 performance which was very strong due to quicker than expected post COVID-19 recovery.

#### k) Severance

No payment has been made to the CEO in 2022 related to severance or other termination indemnity.

Under the current CEO's appointment terms and conditions, the payment of an indemnity in case of termination would be subject to performance conditions. These conditions would be fulfilled if the collective and individual components of the VR for the last two financial years preceding the financial year during which the termination occurs have been assessed by the Board of Directors at 100% or more.

#### I) Development of the compensation

The table below provides an overview of the development of the direct cash compensation paid to the CEO during a financial year composed by the Base Salary plus the VR (as defined below) and of the Employee Compensation (as defined below).

Financial year	2022	2021	2020	2019	2018
I. CEO's direct cash compensation					
Annual Base Salary (in € thousand)	1,485	1,350	1,350	1,392(1)	1,500
VR (in € thousand) <sup>(2)</sup>	2,241	1,404	1,553	2,318	2,168
Total	3,726	2,754	2,903	3,710	3,668
Annual Variation	+35%	-5.1%	-21.8%	+1.1%	+7.5%
II. Long Term Incentive Plan (in € thousand) <sup>(3)</sup>	1,485	1,350	1,350	1,350	-
III. Company Performance					
EBIT Adjusted (in € million)	5,627	4,865	1,706	6,946	5,834
Annual Variation	+16%	+185%	-75%	+19%	+37%
FCF before M&A and customer financing (in € million)	4,680	3,515	(6,935)	3,509	2,912
Annual variation	+33%	n.a	-298%	+21%	-1%
IV. Employee Compensation (in € thousand) <sup>(4)</sup>	79.1	71.6	72.0	75.1	73.6
Annual Variation	+10.5%	-0.6%	-4.1%	+2.0%	+3.6%

(1) Base salary 2019 relates to the former CEO up to 10 April 2019 and to the current CEO from 10 April 2019.

(2) VR paid during the financial year at stake in relation to the previous financial year. In 2020, the VR paid is related to the former CEO from 1 January 2019 up to 10 April 2019 (based on target) and to the current CEO from 10 April 2019 up to the end of the year 2019. As a reminder, the current CEO decided in 2020 to donate the equivalent to his VR related to 2019 to non-governmental organisations and humanitarian organisations.

(3) Face value of LTIP granted in the financial year. No LTIP was granted in 2018 to the former CEO due to his future departure.

(4) Average compensation of full-time equivalent permanent employees from France, Germany, the UK and Spain for the Company, excluding subsidiaries, composed by gross sum of the Base Salary, annual bonus, profit and success sharing, overtime, premium for work conditions and other premiums. For the 2021 financial year, the amount presented has been adjusted based on final figures. For the 2022 financial year, the amount presented is still an estimate and will be adjusted next year.

The 2022 CEO's direct cash compensation is roughly the same as in 2019, before the COVID-19 crisis. The annual variation (+35%) of the CEO's direct cash

compensation between 2022 and 2021 is mainly due to the

increase in the collective component of the Annual Variable

Remuneration (VR): the collective component related to the VR

paid-out in 2021 to the CEO was impacted by the COVID-19

crisis, while it was not the case for the payment in 2022 related to the 2021 performance which was very strong due to guicker

than expected post COVID-19 recovery.

The annual variation of the Employee compensation between 2022 and 2021 is mainly due to two factors:

- the success sharing paid in 2022 was much higher than the one paid in 2021 due to the COVID-19 impact,
   in 2022, an eventional premium of 61 500 or \$ 1 500 has
  - in 2022, an exceptional premium of €1,500 or £ 1,500 has been paid following a decision from the CEO and the Executive Committee in order to support our employees facing the high inflation environment.

#### 4.2.1.4 Implementation of the Remuneration Policy in 2022: Non-Executive Directors

This section describes how the Remuneration Policy was implemented in 2022 in respect of the Non-Executive Directors. In line with the Remuneration Policy, the implementation thereof with regard to the Non-Executive Directors aims at ensuring fair compensation and protecting the independence of the Board's Members. Their remuneration should be commensurate to the time spent and the responsibilities of their role on the Board of Directors.

The CEO is the only Member of the Board of Directors who is not entitled to any Board or Committee fee.

In 2022, Non-Executive Members of the Board of Directors were entitled to the fees described below. These fees were based on the review of the Board remuneration undertaken in 2018 with the support of an independent consultant to align the Board remuneration with market practice, incentivise attendance and recognise the strategic role played by the Board of Directors in the Company's developments.

#### a) Board fees:

- fixed fee for membership of the Board of Directors (EUR/year):
  - Chair of the Board: 210,000,
  - Member of the Board: 80,000;
- attendance fees (EUR / Board meeting):
- Chair: 15,000,
- Member: 10,000.

Attendance fees shall decrease by 50% in case of an attendance by phone or a Board meeting held by phone.

#### b) Committee fees:

- fixed fee for membership of a Committee (EUR/year):
  - Chair: 30,000,
- Member of a Committee: 20,000;
- attendance fee for membership of a Committee applicable to chair and members (EUR / additional meeting above four meetings per Committee per year, whether these meetings were held physically or by phone):

- physical participation: 3,000 if the Chair or Member is based in Europe and double attendance fee amount. *i.e.* 6.000 if the Chair or Member is based outside Europe,
- participation by phone (whether the meeting is held physically

Note: upon recommendation of the RNGC, the Board of Directors decided that the Committee fees in relation to the meetings of the ad hoc Board Committee convened in 2022 to address some specific strategic topics (see section 4.1.1.2 - Board ommittees), would be prorated to cover only the period from July 2022, when the Committee first met, and December 2022.

1	participation by phone (whether the meeting is note physically	301
(	or by phone): 1,500.	Со
		- Lud

	2022			2021	
Fixum <sup>(1)</sup>	Attendance Fees <sup>(2)</sup>	Total	Fixum <sup>(1)</sup>	Attendance Fees <sup>(2)</sup>	Total
225,000	135,000	360,000	210,000	90,000	300,000
100,000	66,000	166,000	100,000	43,000	143,000
140,000	96,500	236,500	130,000	67,500	197,500
100,000	100,000	200,000	100,000	61,000	161,000
124,420	112,000	236,420	100,000	66,000	166,000
110,000	98,000	208,000	100,000	63,000	163,000
140,000	98,000	238,000	130,000	67,500	197,500
140,000	103,000	243,000	130,000	54,500	184,500
100,000	76,500	176,500	100,000	56,500	156,500
72,100	75,000	147,100	N/A	N/A	N/A
3,913	10,000	13,913	N/A	N/A	N/A
33,811	15,000	48,811	120,000	49,500	169,500
22,541	5,000	27,541	80,000	45,000	125,000
1,311,785	990,000	2,301,785	1,300,000	663,500	1,963,500
	225,000 100,000 140,000 124,420 110,000 140,000 140,000 140,000 72,100 3,913 33,811 22,541	Fixum <sup>(1)</sup> Fees <sup>(2)</sup> 225,000         135,000           100,000         66,000           140,000         96,500           100,000         100,000           140,000         96,500           100,000         100,000           124,420         112,000           110,000         98,000           140,000         98,000           140,000         76,500           72,100         75,000           3,913         10,000           22,541         5,000	Fixum <sup>(1)</sup> Fees <sup>(2)</sup> Total           225,000         135,000         360,000           100,000         66,000         166,000           140,000         96,500         236,500           100,000         100,000         200,000           124,420         112,000         236,420           110,000         98,000         238,000           140,000         98,000         243,000           140,000         76,500         176,500           100,000         76,500         147,100           3,913         10,000         13,913           33,811         15,000         48,811           22,541         5,000         27,541	Fixum <sup>(1)</sup> Fees <sup>(2)</sup> Total         Fixum <sup>(1)</sup> 225,000         135,000         360,000         210,000           100,000         66,000         166,000         100,000           140,000         96,500         236,500         130,000           100,000         100,000         200,000         100,000           100,000         100,000         208,000         100,000           112,420         112,000         236,420         100,000           140,000         98,000         208,000         130,000           140,000         98,000         243,000         130,000           140,000         76,500         176,500         100,000           72,100         75,000         147,100         N/A           3,913         10,000         13,913         N/A           33,811         15,000         48,811         120,000           22,541         5,000         27,541         80,000	Fixum <sup>(1)</sup> Fees <sup>(2)</sup> Total         Fixum <sup>(1)</sup> Fees <sup>(2)</sup> 225,000         135,000         360,000         210,000         90,000           100,000         66,000         166,000         100,000         43,000           140,000         96,500         236,500         130,000         67,500           100,000         100,000         200,000         100,000         61,000           124,420         112,000         236,420         100,000         63,000           110,000         98,000         208,000         100,000         63,000           140,000         98,000         238,000         130,000         67,500           140,000         98,000         243,000         130,000         54,500           140,000         76,500         176,500         100,000         56,500           72,100         75,000         147,100         N/A         N/A           3,913         10,000         13,913         N/A         N/A           33,811         15,000         48,811         120,000         49,500           22,541         5,000         27,541         80,000         45,000

The remuneration of the Non-Executive Members of the Board of Directors was as follows:

(1) Fixum includes a base fee for Board membership and the relevant Committee membership as the case may be (Audit Committee, Remuneration, Nomination and Governance Committee ("RNGC"), Ethics, Compliance and Sustainability Committee ("ECSC") and/or ad hoc Committee). The fixum for the year 2022 was paid 50% in January 2022 and 50% in July 2022 except in relation to the ad hoc Committee for which the full amount was paid in January 2023. The fixum for the year 2021 was paid 50% in January 2021 and 50% in July 2021.

(2) 2022 attendance fees include the Board attendance fees and the fees in relation to the relevant Committee (Audit Committee, RNGC and ECSC) meetings. The Board attendance fees related to the first semester 2022 were paid in July 2022, those related to the second semester 2022 were paid in January 2023. The Committees' attendance fees related to full year 2022 were paid in January 2023.

(3) Member of the BNGC since 12 April 2022.

(4) Member of the Board of Directors and the ECSC since 12 April 2022.

(5) Member of the Board of Directors since 14 December 2022

(6) Member of the Board of Directors, the RNGC and the ECSC until 12 April 2022.

(7) Member of the Board of Directors until 12 April 2022.

The total aggregated remuneration (*i.e.* fixum and attendance fee) of the Non-Executive Members of the Board of Directors was respectively €2,154,838 in 2020, €2,350,176 in 2019 and €2,010,910 in 2018.

For 2022, the applicable fixum for Board chair as well as the applicable attendance fees for Board Membership and chair remained unchanged since 1 January 2016 (first comprehensive revision since 2007) following the decision made at the 2016 AGM to increase the remuneration of the Chair (fixum by €30,000 and attendance fees by €5,000) and double (to €10,000) the attendance fees of the Non-Executive Board Members in order to be in line with market practice, incentivise

attendance and recognise the strategic role played by the Board of Directors in the Company developments. The applicable fixum for Board membership as well as Committee membership and chair remained unchanged since 2007.

The applicable attendance fees for Committee membership remained unchanged since 1 January 2019 following the decision made at the 2019 AGM to allocate an attendance fee above four meetings per Committee per year in order to take into account Directors' attendance at a greater number of Committee meetings when the workload substantially intensifies due to exceptional circumstances.

#### 4.2.1.5 Miscellaneous

#### Policy for Loans and Guarantees Granted

The Company's general policy is not to grant any loan to the members of the Board of Directors. Unless the law provides otherwise, the members of the Board of Directors shall be reimbursed by the Company for various costs and expenses, like reasonable costs of defending claims. Under certain circumstances, such as an act or failure to act by a member of the Board of Directors that can be characterised as intentional, intentionally reckless, or seriously culpable, there will be no entitlement to this reimbursement. The Company has also taken out liability insurance ("**D&O**" – Directors & Officers) for the persons concerned.

### 4.2.2 Long-Term Incentives Granted to the Chief Executive Officer

See "- 4.3.3 Long-Term Incentive Plans".

### 4.2.3 Related Party Transactions

Reflecting Article 2:129(6) of the Dutch Civil Code, Article 18.5 of the Articles of Association provides that "a Director shall not take part in the deliberations or decision-making if he has a direct or indirect personal interest which conflicts with the interests of the Company and of the enterprise connected with it. If as a result thereof no resolution of the Board of Directors can be adopted, the resolution is adopted by the General Meeting".

During the years 2020, 2021 and 2022, no agreement was entered into by the Company with one of its Directors or principal officers or a shareholder holding more than 5% of the voting rights of the Company outside the ordinary course of business and in conditions other than arm's length conditions. For more information, please refer to the "Notes to the IFRS Consolidated Financial Statements – Note 11: Related party transactions" for the year-ended 31 December 2022, "Notes to the IFRS Consolidated Financial Statements – Note 10: Related party transactions" for the year-ended 31 December 2021, "Notes to the IFRS Consolidated Financial Statements – Note 10: Related party transactions" for the year-ended 31 December 2020, as incorporated by reference herein.

For a description of the relationships between the Company and its principal shareholders, see "– General Description of the Company and its Shareholders – 3.3.2 Relationships with Principal Shareholders". Other than the relationships between the Company and its principal shareholders described therein, there are no potential conflicts of interest between the duties to the Company of the Directors and their respective private interests or other duties.

## 4.3 Employee Success Sharing and Incentive Plans

### 4.3.1 Employee Success Sharing and Incentive Agreements

The Company's remuneration policy is strongly linked to the achievement of individual and Company objectives, both for each Division and for the overall Company. Since 2012, an annual Performance and Restricted Unit plan has been established for the senior management of Airbus (see "– 4.3.3 Long-Term Incentive Plans"), and employees are offered shares at favourable conditions within the context of an Employee Share Ownership Plan (see "– 4.3.2 Employee Share Ownership Plans").

Success sharing schemes which are implemented in the Company in more than 30 countries, including France, Germany, Spain and the UK, follow one set of common rules, ensuring a consistent application across the group.

### 4.3.2 Employee Share Ownership Plans

Enabling employees to participate in the results of the Company is a key element in the Airbus benefits policy. Since its creation, the Company has developed a philosophy based on sharing the added value created by the Company with all employees (including the CEO). Therefore, the Company has regularly offered qualifying employees the opportunity to purchase shares on favourable terms through the ESOP. According to shareholders' resolutions adopted at the AGM, the powers to issue shares and to set aside preferential subscription rights of existing shareholders have been granted to the Board of Directors at the 2022 AGM. Such powers include the approval of ESOP.

The following table summarises the main terms of the ESOPs conducted over the last three years:

Year	Price per share	Nominal value per share	Number of shares issued	Date of issuance
	€136.00 <sup>(1)</sup> / €136.60 <sup>(2)</sup> /	€1	891,633	4 May 2020
2020	€90.09(3)	€1	84,522	18 November 2020
	€89.52 <sup>(1)</sup> / €93.90 <sup>(2)</sup> /	€1	1.871.546	18 March 2021
2021	€114.90 <sup>(3)</sup>	€1	62,874	18 October 2021
	€114.01 <sup>(1)</sup> / €117.88 <sup>(2)</sup> /	€1	2,052,236	17 March 2022
2022	€99.10 <sup>(3)</sup>	€1	68,809	18 October 2022

(1) Shares purchased within context of French group employee savings plan.

(2) Shares purchased directly.

(3) Under the umbrella of the ESOP, a dedicated UK tax advantageous Share Incentive Plan, SIP, was also deployed in 2018, 2019 and 2020.

In 2022 and 2021, the Board of Directors approved a new ESOP scheme. Eligible employees were able to purchase a fixed number of previously unissued shares at fair market value (5, 10, 15, 30, 60 or 100 shares in 2022; 5, 15, 30, 50 or 100 shares in 2021). The Company matched each fixed number of shares with a number of the Company free shares based on a determined ratio (5, 9, 12, 20, 35 and 55 free shares, respectively in 2022, versus 4, 7, 10, 13 and 25 free shares, respectively in 2021). During a custody period of at least one year, employees are restricted from selling the shares, but have the right to receive all dividends paid. Employees who directly purchased the Airbus SE shares have, in addition, the ability to vote at the Annual Shareholder Meetings. The subscription price was equal to the closing price at the Paris stock exchange on 16 March 2022 (2021: 17 February 2021) and amounted to €106.82 (2021: €93.90). Investing through a mutual fund led to a price which corresponds to the average price at the Paris stock exchange during the 20 trading days immediately preceding 16 February

2022 (2021: 17 February 2021), resulting in a price of €114.01 (2021: €89.52). In 2022, the Company issued and sold 1,296,252 ordinary shares (2021: 1,442,645) with a nominal value of €1.00 each. In 2022, the Company issued and distributed 824,793 matching ordinary shares (2021: 491,775) with a nominal value of €1.00 each. Compensation expense (excluding social security contributions) of €82 million (2021: €49 million) was recognised in connection with ESOP in 2022.

The Company intends to implement an ESOP in 2023, subject to approval by the Board of Directors, open to all qualifying employees (including the CEO). With future ESOP, the Company intends to offer shares to eligible employees through the issuance of shares or free distribution of shares or other existing or new securities giving access to the capital as a matching contribution. This plan would aim at favouring the development of employee shareholding.

## 4.3.3 Long-Term Incentive Plans

Since 2016, the Company operates a Performance Units and Performance Shares Plan. Performance Units qualify as a cash-settled share based payment plan under IFRS 2 and Performance Shares qualify as an equity-settled share-based payment plan under IFRS 2. Since 2022, the Company operates only a Performance Shares Plan.

The principal characteristics of these Performance Units and Performance Shares as of 31 December 2022 are set out in the "Notes to the IFRS Consolidated Financial Statements – Note 33: Share-based payment". They are also summarised in the tables below:

		Nineteenth tranche
Date of Board of Directors meeting (grant date)		30 October 2017
	Performance Units and	Performance Shares plan
	Performance Units	Performance Shares
Number of units/shares granted <sup>(1)</sup>	421,638	425,702
Number of units/shares granted through Equity Pool <sup>(2)</sup>	1,898	1,898
Number of units/shares outstanding	0	0
- Units/shares granted to:		
- Mr Guillaume Faury*	4,404	4,404
- the ten employees having being granted the highest number of units/shares during the year 2017	50.000	
(nineteenth tranche)	53,808	57,872
Total number of eligible beneficiaries		1,601

- Performance Units: 50% vested in May 2021, and 50% expected in May 2022;

- Performance Shares: 100% vested in May 2021.

Number of vested units/shares	192,010	194,975

(1) Based on 100% target performance achievement. A minimum of 50% of Performance Units will vest; 100% in case of on-target performance achievement; up to a maximum of 150% in case of overachievement of performance criteria. In case of absolute negative results (cumulative EBIT\* of Airbus) during the performance period, the Board of Directors can decide to review the vesting of the Performance Units including the 50% portion which is not subject to performance conditions (additional vesting condition).

(2) Mirroring the respective plan rules and regulations, but granted at a different date based on specific Board of Directors' resolutions.

\* For more information in respect of units and shares granted to the Chief Executive Officer, please refer to the "Notes to the IFRS Consolidated Financial Statements – Note 34: Remuneration".

		Twentieth tranche
Date of Board of Directors meeting (grant date)		30 October 2018
	Performance Units and	Performance Shares plan
	Performance Units	Performance Shares
Number of units/shares granted <sup>(1)</sup>	278,376	281,181
Number of units/shares granted through Equity Pool <sup>(2)</sup>	6,664	6,664
Number of units/shares outstanding	64,147	0
Units/shares granted to:		
- Mr Guillaume Faury*	4,208	4,208
<ul> <li>the ten employees having being granted the highest number of units/shares during the year 2018</li> </ul>		
(twentieth tranche)	23,578	26,383
Total number of eligible beneficiaries		1,626

dates and upon achievement of mid-term business performance. Vesting schedule is made up of two payments over two years: - Performance Units: 50% vested in May 2022, and 50% expected in May 2023;

- Performance Shares: 100% vested in May 2022.

Number of vested units/shares66,714132,120

Based on 100% target performance achievement. A minimum of 50% of Performance Units will vest; 100% in case of on-target performance achievement; up to a maximum of 150% in case of overachievement of performance criteria. In case of absolute negative results (cumulative EBIT\* of Airbus) during the performance period, the Board of Directors can decide to review the vesting of the Performance Units including the 50% portion which is not subject to performance conditions (additional vesting condition).
 Mirroring the respective plan rules and regulations, but granted at a different date based on specific Board of Directors' resolutions.

(2) Mirroring the respective plan rules and regulations, but granted at a different date based on specific board of Directors' resolutions.
For more information in respect of units and shares granted to the Chief Executive Officer, please refer to the "Notes to the IFRS Consolidated Financial Statements – Note 34: Remuneration".

		Twenty-first tranche
Date of Board of Directors meeting (grant date)		29 October 2019
	Performance Units an	d Performance Shares plan
	Performance Units	Performance Shares
Number of units/shares granted <sup>(1)</sup>	247,508	247,508
Number of units/shares granted through Equity Pool <sup>(2)</sup>	4,343	4,252
Number of units/shares outstanding	114,075	115,134
Units/shares granted to:		
- Mr Guillaume Faury*	5,530	5,530
<ul> <li>the ten employees having being granted the highest number of units/shares during the year 2019 (twenty-first tranche)</li> </ul>	28.058	28,058
Total number of eligible beneficiaries	,	1,576

Vesting dates: The Performance Units and Shares will vest if the participant is still employed by an Airbus company at the respective vesting dates and upon achievement of mid-term business performance. Vesting schedule is made up of two payments over two years:

- Performance Units: 50% vested in May 2023, and 50% expected in May 2024;

- Performance Shares: 100% vested in May 2023.

Number of vested units/shares

(1) Based on 100% target performance achievement. A minimum of 50% of Performance Units will vest; 100% in case of on-target performance achievement; up to a maximum of 150% in case of overachievement of performance criteria. In case of absolute negative results (cumulative EBIT\* of Airbus) during the performance period, the Board of Directors can decide to review the vesting of the Performance Units including the 50% portion which is not subject to performance conditions (additional vesting condition).

(2) Mirroring the respective plan rules and regulations, but granted at a different date based on specific Board of Directors' resolutions.

\* For more information in respect of units and shares granted to the Chief Executive Officer, please refer to the "Notes to the IFRS Consolidated Financial Statements – Note 34: Remuneration".

		Twenty-second tranche
Date of Board of Directors meeting (grant date)		28 October 2020
	Performance Units and	Performance Shares plan
	Performance Units	Performance Shares
Number of units/shares granted <sup>(1)</sup>	420,004	420,004
Number of units/shares granted through Equity Pool <sup>(2)</sup>	1,224	1,224
Number of units/shares outstanding	401,527	401,527
Units/shares granted to:		
- Mr Guillaume Faury*	9,920	9,920
<ul> <li>the ten employees having being granted the highest number of units/shares during the year 2020</li> </ul>	40.040	10.010
(twenty-second tranche)	48,610	48,610
Total number of eligible beneficiaries		1,602

- Performance Units: 50% expected in May 2024, and 50% expected in May 2025.

- Performance Shares: 100% vested in May 2024.

Number of vested units/sjates

(1) Based on 100% target performance achievement. A minimum of 50% of Performance Units will vest; 100% in case of on-target performance achievement; up to a maximum of 150% in case of overachievement of performance criteria. In case of absolute negative results (cumulative EBIT\* of Airbus) during the performance period, the Board of Directors can decide to review the vesting of the Performance Units including the 50% portion which is not subject to performance conditions (additional vesting condition).

\_

(2) Mirroring the respective plan rules and regulations, but granted at a different date based on specific Board of Directors' resolutions.

\* For more information in respect of units and shares granted to the Chief Executive Officer, please refer to the "Notes to the IFRS Consolidated Financial Statements – Note 34: Remuneration".

	Twenty-third tranche
Date of Board of Directors meeting (grant date)	15 December 2021
	Performance Shares Plan
Number of shares granted <sup>(1)</sup>	520,870
Number of shares granted through Equity Pool <sup>(2)</sup>	7,438
Number of shares outstanding	522,932
Shares granted to:	
- Mr Guillaume Faury*	12,121
<ul> <li>the ten employees having being granted the highest number of shares during the year 2021 (twenty-third tranche)</li> </ul>	61,412
Total number of eligible beneficiaries	1,782

Vesting dates: The Performance Shares will vest if the participant is still employed by an Airbus company at the respective vesting dates and upon achievement of mid-term business performance. Vesting schedule is expected in May 2025.

Number of vested shares

(1) Based on 100% target performance achievement. A minimum of 50% of Performance Shares will vest; 100% in case of on-target performance achievement; up to a maximum of 150% in case of overachievement of performance criteria. In case of absolute negative results (cumulative EBIT\* of Airbus) during the performance period, the Board of Directors can decide to review the vesting of the Performance Shares including the 50% portion which is not subject to performance conditions (additional vesting condition).

(2) Mirroring the respective plan rules and regulations, but granted at a different date based on specific Board of Directors' resolutions.

\* For more information in respect of shares granted to the Chief Executive Officer, please refer to the "Notes to the IFRS Consolidated Financial Statements – Note 34: Remuneration".

\_

	Twenty-fourth tranche
Date of Board of Directors meeting (grant date)	14 December 2022
	Performance Shares Plan
Number of shares granted <sup>(1)</sup>	649,373
Number of shares granted through Equity Pool <sup>(2)</sup>	1,348
Number of shares outstanding	650,721
Shares granted to:	
- Mr Guillaume Faury*	14,115
<ul> <li>the ten employees having being granted the highest number of shares during the year 2022 (twenty-fourth tranche)</li> </ul>	63,471
Total number of eligible beneficiaries	1,574

#### Number of vested shares

(1) Based on 100% target performance achievement. A minimum of 50% of Performance Shares will vest; 100% in case of on-target performance achievement; up to a maximum of 150% in case of overachievement of performance criteria. In case of absolute negative results (cumulative EBIT\* of Airbus) during the performance period, the Board of Directors can decide to review the vesting of the Performance Shares including the 50% portion which is not subject to performance conditions (additional vesting condition).

(2) Mirroring the respective plan rules and regulations, but granted at a different date based on specific Board of Directors' resolutions.
 For more information in respect of shares granted to the Chief Executive Officer, please refer to the "Notes to the IFRS Consolidated Financial Statements – Note 34: Remuneration".

The information in respect of stock options and performance and restricted shares cancelled and exercised during the year are set out in "Notes to the IFRS Consolidated Financial Statements – Note 33: Share-based payment".

#### SHAREHOLDING IN THE COMPANY OF THE MEMBERS OF THE BOARD OF DIRECTORS AT THE END OF 2022.

Member of the Board of Directors	Shareholding
- Mr Guillaume Faury	26,599 ordinary shares
- Mr Jean-Pierre Clamadieu	2,000 ordinary shares
- Ms. Amparo Moraleda	1,700 ordinary shares
- Ms. Catherine Guillouard	185 ordinary shares
- Mr Ralph Dozier Crosby, Jr.	10 ordinary shares

No other Member of the Board of Directors holds shares or other securities in the Company.



## 05

## General Information

5.1	Entity Responsible for the Universal Registration Document	256
5.2	Statement of the Entity Responsible for the Universal Registration Document	256
5.3	Information Policy	256
5.4	Undertakings of the Company Regarding Information	257
5.5	Significant Changes	257
5.6	Statement on Approval	257

## 5.1 Entity Responsible for the Universal Registration Document

Airbus SE

## 5.2 Statement of the Entity Responsible for the Universal Registration Document

The Company declares that the information contained in the document is, to the best of the Company's knowledge, in accordance with the facts and contains no omission likely to affect its import.

The legal person responsible for the information in the Universal Registration Document is Airbus SE. The registered office of Airbus SE is Mendelweg 30, 2333 CS Leiden, The Netherlands.

Airbus SE represented by:

**Guillaume Faury** 

Chief Executive Officer

## 5.3 Information Policy

Contact details for information: Mrs Helene Le Gorgeu Head of Investor Relations and Financial Communication, Airbus SE 2 rond-point Émilie Dewoitine BP 90112
31703 Blagnac France Telephone: +33 5 82 05 53 01 E-mail: ir@airbus.com

- Special toll-free hotlines are available to shareholders in France (0 800 01 2001), Germany (00 800 00 02 2002) and Spain (00 800 00 02 2002). An international number is also available for the rest of the world (+33 800 01 2001).
- An e-mail box is dedicated to shareholders' messages: ir@airbus.com

A website, www.airbus.com, provides a wide range of information on the Company, including the Board of Directors' report. Additionally, for the life of this Registration Document, copies of:

- the Company's Articles of Association;

- the Registration Document filed in English with the AFM without prior approval on 23 March 2020;
- the Registration Document filed in English with the AFM without prior approval on 26 March 2021;
- the Registration Document filed in English with the AFM without prior approval on 6 April 2022; and
- the IFRS Consolidated Financial Statements for the years 2020, 2021 and 2022 together with the related independent auditors' reports, may be inspected at the Company's registered office at: Airbus SE, Mendelweg 30, 2333 CS Leiden, the Netherlands, Seat (statutaire zetel) Amsterdam, Tel.: +31 (0)71 5245 600.

The information on the website of the Company has not been scrutinised or approved by the competent authority and does not form part of the Registration Document unless that information is incorporated by reference into the Registration Document.

## 5.4 Undertakings of the Company Regarding Information

Given the fact that the shares of the Company are listed on Euronext Paris, on the regulierter Markt (in the sub-segment Prime Standard) of the Frankfurt Stock Exchange and on the Madrid, Bilbao, Barcelona and Valencia Stock Exchanges, the Company is subject to certain laws and regulations applicable in France, Germany and Spain in relation to information, the main ones of which are summarised in "General Description of the Company and its Share Capital – 3.1.3 Governing Laws and Disclosures".

## 5.5 Significant Changes

As of the date of the Universal Registration Document, there has been no significant change in the Company's financial performance and there has been no significant change in the Company's Financial Position since 31 December 2022.

## 5.6 Statement on Approval

This Universal Registration Document has been filed with the AFM on 4 April 2023 in its capacity as competent authority under the Prospectus Regulation without prior approval pursuant to Article 9 of the Prospectus Regulation. This Universal Registration Document may be used for the purposes of an offer to the public of securities or admission of securities to trading on a regulated market if approved by the AFM together with any amendments, if applicable, and a securities note and summary approved in accordance with the Prospectus Regulation.



**Contact Airbus at:** 2 rond-point Dewoitine BP 90112 31703 Blagnac Cedex France

Airbus Annual Report 2022

AIRBUS

# Financial Statements



This contains an unaudited PDF format version of the annual financial statements and is not the original annual financial reporting including the audited financial statement pursuant to article 361 of Book 2 of the Dutch Civil Code and as specified in the Regulatory Technical Standards on ESEF (Delegated Regulation (EU) 2019/815).

The ESEF-compliant Annual Financial Report of Airbus SE for the year-ended 31 December 2022 has been filed with the AFM in XHTML format and is available on the AFM's website (https://www.afm.nl/en/sector/registers/meldingenregisters/financiele-verslaggeving) as well as on Airbus SE's website (https://www.airbus.com/en/investors/financial-results-annual-reports).

In any case of discrepancies between this "PDF format" and the "XHTML format", the XHTML format prevails.

## Financial Statements

## 01

Airbus SE IFRS – Consolidated Financial Statements

02

Notes to the IFRS Consolidated Financial Statements 13

03

**Airbus SE IFRS - Company Financial Statements** 

04

Notes to the IFRS Company Financial Statements 101

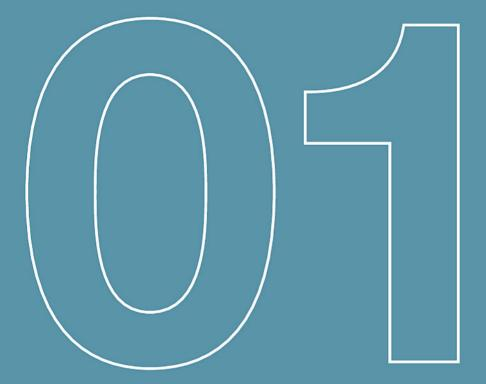
05

**Other Supplementary Information** 

127

3

95



## 01

## Airbus SE IFRS – Consolidated Financial Statements

Airbus SE – IFRS Consolidated Income Statement for the Years Ended 31 December 2022 and 2021	4
Airbus SE – IFRS Consolidated Statement of Comprehensive Income for the Years Ended 31 December 2022 and 2021	5
Airbus SE – IFRS Consolidated Statement of Financial Position for the Years Ended 31 December 2022 and 2021	6
Airbus SE – IFRS Consolidated Statement of Cash Flows for the Years Ended 31 December 2022 and 2021	8
Airbus SE – IFRS Consolidated Statement of Changes in Equity for the Years Ended 31 December 2022 and 2021	10

### Airbus SE – IFRS Consolidated Income Statement for the Years Ended 31 December 2022 and 2021

(In € million)	Note	2022	2021
Revenue	13	58,763	52,149
Cost of sales		(48,192)	(42,518)
Gross margin	13	10,571	9,631
Selling expenses		(788)	(713)
Administrative expenses		(1,452)	(1,339)
Research and development expenses	14	(3,079)	(2,746)
Other income	15	471	594
Other expenses	15	(590)	(201)
Share of profit from investments accounted for under the equity method	16	134	40
Other income from investments	16	58	76
Profit before financial result and income taxes		5,325	5,342
Interest income		180	88
Interest expense		(412)	(334)
Other financial result		(18)	(69)
Total financial result	17	(250)	(315)
Income taxes	18	(939)	(853)
Profit for the period		4,136	4,174
Attributable to			
Equity owners of the parent (Net income)		4,247	4,213
Non-controlling interests		(111)	(39)
Earnings per share		€	€
Basic	19	5.40	5.36
Diluted	19	5.39	5.36

The accompanying notes are an integral part of these Consolidated Financial Statements (IFRS).

## Airbus SE – IFRS Consolidated Statement of Comprehensive Income for the Years Ended 31 December 2022 and 2021

(In € million)	Note	2022	2021
Profit for the period		4,136	4,174
Other comprehensive income			
Items that will not be reclassified to profit or loss:			
Re-measurement of the defined benefit pension plans	32	3,530	2,613
Income tax relating to re-measurement of the defined benefit pension plans	18	(320)	(368)
Change in fair value of financial assets		(446)	(115)
Income tax relating to change in fair value of financial assets	18	56	1
Share of change from investments accounted for under the equity method		241	134
Items that may be reclassified to profit or loss:			
Foreign currency translation differences for foreign operations		101	175
Change in fair value of cash flow hedges	38	(3,203)	(5,131)
Income tax relating to change in fair value of cash flow hedges	18	857	1,409
Change in fair value of financial assets		(723)	(103)
Income tax relating to change in fair value of financial assets	18	22	25
Share of change from investments accounted for under the equity method		122	33
Other comprehensive income, net of tax		237	(1,327)
Total comprehensive income for the period		4,373	2,847
Attributable to:			
Equity owners of the parent		4,485	2,901
Non-controlling interests		(112)	(54)

The accompanying notes are an integral part of these Consolidated Financial Statements (IFRS).

# Airbus SE – IFRS Consolidated Statement of Financial Position for the Years Ended 31 December 2022 and 2021

(In € million)	Note	2022	2021
Assets			
Non-current assets			
Intangible assets	20	16,768	16,367
Property, plant and equipment	21	16,505	16,536
Investment property		37	41
Investments accounted for under the equity method	10	2,067	1,672
Other investments and other long-term financial assets	22	4,190	4,001
Non-current contract assets	23	26	27
Non-current other financial assets	26	781	691
Non-current other assets	27	1,872	901 (1)
Deferred tax assets	18	4,683	4,323
Non-current securities	37	6,013	6,794
Total non-current assets		52,942	51,353
Current assets			
Inventories	24	32,202	28,538
Trade receivables	23	4,953	4,957 (1)
Current portion of other long-term financial assets	22	665	537
Current contract assets	23	1,501	1,377
Current other financial assets	26	2,542	1,451
Current other assets	27	2,850	2,393
Current tax assets		704	552
Current securities	37	1,762	1,317
Cash and cash equivalents	37	15,823	14,572
Total current assets		63,002	55,694
Assets and disposal group of assets classified as held for sale		0	0
Total assets		115,944	107,047

(1) 2021 figures restated in accordance with 2022 presentation.

(In € million)	Note	2022	2021
Equity and liabilities			
Equity attributable to equity owners of the parent			
Capital stock		789	787
Share premium		3,837	3,712
Retained earnings		13,408	6,834
Accumulated other comprehensive income		(5,016)	(1,822)
Treasury shares		(68)	(45)
Total equity attributable to equity owners of the parent		12,950	9,466
Non-controlling interests		32	20
Total equity	35	12,982	9,486
Liabilities			
Non-current liabilities			
Non-current provisions	25	6,896	10,771
Long-term financing liabilities	37	10,631	13,094
Non-current contract liabilities	23	22,044	18,620
Non-current other financial liabilities	26	10,117	6,562
Non-current other liabilities	27	498	583
Deferred tax liabilities	18	164	116
Non-current deferred income		17	8
Total non-current liabilities		50,367	49,754
Current liabilities			
Current provisions	25	4,127	4,510
Short-term financing liabilities	37	2,142	1,946
Trade liabilities	23	13,261	9,693
Current contract liabilities	23	23,869	23,906
Current other financial liabilities	26	4,073	2,532
Current other liabilities	27	3,803	3,532
Current tax liabilities		817	1,057
Current deferred income		503	631
Total current liabilities		52,595	47,807
Disposal group of liabilities classified as held for sale		0	0
Total liabilities		102,962	97,561
Total equity and liabilities		115,944	107,047

The accompanying notes are an integral part of these Consolidated Financial Statements (IFRS).

# Airbus SE – IFRS Consolidated Statement of Cash Flows for the Years Ended 31 December 2022 and 2021

(In € million)	Note	2022	2021
Operating activities			
Profit for the period attributable to equity owners of the parent (Net income)		4,247	4,213
Loss for the period attributable to non-controlling interests		(111)	(39)
Adjustments to reconcile profit for the period to cash provided by operating activities:			
Interest income		(180)	(88)
Interest expense		412	334
Interest received		250	111
Interest paid		(322)	(330)
Income tax expense		939	853
Income tax paid		(790)	(321)
Depreciation and amortisation	12	2,716	2,325
Valuation adjustments		(569)	(863)
Results on disposals of non-current assets		25	(116)
Results of investments accounted for under the equity method		(133)	(40)
Change in current and non-current provisions		(1,016)	(1,934)
Contribution to plan assets	32	(601)	(533
Change in other operating assets and liabilities		1,421	1,067
Inventories	24, 37	(3,218)	2,405
Trade receivables	23	(115)	379
Contract assets and liabilities	37	3,300	(2,326)
Trade liabilities	23, 37	3,309	194
Other assets and liabilities	26, 27	(1,855)	415
Cash provided by operating activities		6,288	4,639
Investing activities			
Purchases of intangible assets, property, plant and equipment, investment property		(2,464)	(1,928)
Proceeds from disposals of intangible assets, property, plant and equipment and investment property		101	212
Acquisitions of subsidiaries, joint ventures, businesses and non-controlling interests (net of cash)	9	(188)	(25)
Payments for investments accounted for under the equity method, other investments and other long-term financial assets		(777)	(577
Proceeds from disposals of investments accounted for under the equity method, other investments and other long-term financial assets		459	396
Dividends paid by companies valued at equity	10	100	79
Disposals of non-current assets and disposal groups classified as assets held for sale and liabilities directly associated	9	0	310
Payments for investments in securities	37	(1,851)	(3,049)
Proceeds from disposals of securities	37	1,507	1,863
Cash (used for) investing activities		(3,113)	(2,719)

(In € million)	Note	2022	2021
Financing activities			
Increase in financing liabilities	37	171	0
Repayment of financing liabilities	37	(1,348)	(2,295)
Cash distribution to Airbus SE shareholders	35	(1,181)	0
Dividends paid to non-controlling interests		(1)	0
Payments for liability for puttable instruments		135	0
Changes in capital and non-controlling interests	35	145	138
Change in treasury shares		(36)	(22)
Cash (used for) financing activities		(2,115)	(2,179)
Effect of foreign exchange rate changes on cash and cash equivalents		191	392
Net increase in cash and cash equivalents		1,251	133
Cash and cash equivalents at beginning of period		14,572	14,439
Cash and cash equivalents at end of period	37	15,823	14,572

The accompanying notes are an integral part of these Consolidated Financial Statements (IFRS).

# Airbus SE – IFRS Consolidated Statement of Changes in Equity for the Years Ended 31 December 2022 and 2021

			Eq	uity attribu	utable to e	quity hold	ers of the pare	nt			
						ccumulated					
(In € million)	Note	Capital stock	Share premium	Retained earnings	Financial assets at fair value	Cash flow hedges	Foreign Currency translation adjustments	Treasury shares	Total	Non- controlling interests	Total equity
Balance at 1 January 2021		785	3,599	250	648	262	943	(42)	6,445	11	6,456
Profit for the period		0	0	4,213	0	0	0	0	4,213	(39)	4,174
Other comprehensive income		0	0	2,363	(192)	(3,710)	227	0	(1,312)	(15)	(1,327)
Total comprehensive income for the period		0	0	6,576	(192)	(3,710)	227	0	2,901	(54)	2,847
Capital increase	35	2	113	0	0	0	0	0	115	0	115
Share-based payment (IFRS 2)	33	0	0	61	0	0	0	0	61	0	61
Cash distribution to Airbus SE shareholders / Dividends paid to non-controlling interests	35	0	0	0	0	0	0	0	0	0	0
Equity transaction (IAS 27)		0	0	(53)	0	0	0	0	(53)	63	10
Change in treasury shares	35	0	0	0	0	0	0	(3)	(3)	0	(3)
Balance at 31 December 2021		787	3,712	6,834	456	(3,448)	1,170	(45)	9,466	20	9,486
Profit for the period		0	0	4,247	0	0	0	0	4,247	(111)	4,136
Other comprehensive income		0	0	3,432	(1,091)	(2,240)	137	0	238	(1)	237
Total comprehensive income for the period		0	0	7,679	(1,091)	(2,240)	137	0	4,485	(112)	4,373
Capital increase	35	2	125	0	0	0	0	0	127	0	127
Share-based payment (IFRS 2)	33	0	0	115	0	0	0	0	115	0	115
Cash distribution to Airbus SE shareholders / Dividends paid to non-controlling interests	35	0	0	(1,181)	0	0	0	0	(1,181)	(1)	(1,182)
Equity transaction (IAS 27)		0	0	(39)	0	0	0	0	(39)	125	86
Change in treasury shares	35	0	0	0	0	0	0	(23)	(23)	0	(23)
Balance at 31 December 2022		789	3,837	13,408	(635)	(5,688)	1,307	(68)	12,950	32	12,982

The accompanying notes are an integral part of these Consolidated Financial Statements (IFRS).

 1. Airbus SE IFRS – Consolidated Financial Statements

 Airbus SE – IFRS Consolidated Statement of Changes in Equity for the Years Ended 31 December 2022 and 2021



# 02

# Notes to the IFRS Consolidated Financial Statements

2.1 Basis of Preparation	15
2.2 Airbus Structure	21
2.3 Segment Information	26
2.4 Airbus Performance	30
2.5 Operational Assets and Liabilities	37
2.6 Employees Costs and Benefits	50
2.7 Capital Structure and Financial Instruments	66
2.8 Other Notes	88
2.9 Appendix "Simplified Airbus Structure"	92

#### Contents

2.1	Basis of Preparation	15
1.	The Company	15
2.	Ukraine Crisis	15
3.	Macroeconomic Environment	15
4.	Significant Accounting Policies	16
5.	Key Estimates and Judgements	18
6.	Change in Accounting Policies and Disclosures	19
7.	Climate Impacts	20
2.2	Airbus Structure	21
8.	Scope of Consolidation	21
9.	Acquisitions and Disposals	21
10.	Investments Accounted for under the Equity Method	22
11.	Related Party Transactions	26
~ ~	On any such had a such that	
2.3	Segment Information	26
	Segment Information	<b>26</b> 27
12.	-	
12. <b>2.4</b>	Segment Information	27
12. <b>2.4</b> 13.	Segment Information Airbus Performance	27 <b>30</b>
12. <b>2.4</b> 13. 14.	Segment Information Airbus Performance Revenue and Gross Margin	27 <b>30</b> 30
12. <b>2.4</b> 13. 14. 15.	Segment Information Airbus Performance Revenue and Gross Margin Research and Development Expenses Other Income and Other Expenses Share of Profit from Investments Accounted for under the Equity Method and Other Income from	27 <b>30</b> 30 31 31
12. <b>2.4</b> 13. 14. 15. 16.	Segment Information Airbus Performance Revenue and Gross Margin Research and Development Expenses Other Income and Other Expenses Share of Profit from Investments Accounted for under the Equity Method and Other Income from Investments	27 <b>30</b> 30 31 31 31
<ol> <li>12.</li> <li>2.4</li> <li>13.</li> <li>14.</li> <li>15.</li> <li>16.</li> <li>17.</li> </ol>	Segment Information Airbus Performance Revenue and Gross Margin Research and Development Expenses Other Income and Other Expenses Share of Profit from Investments Accounted for under the Equity Method and Other Income from Investments Total Financial Result	27 <b>30</b> 31 31 31 31
<ol> <li>12.</li> <li>2.4</li> <li>13.</li> <li>14.</li> <li>15.</li> <li>16.</li> <li>17.</li> <li>18.</li> </ol>	Segment Information Airbus Performance Revenue and Gross Margin Research and Development Expenses Other Income and Other Expenses Share of Profit from Investments Accounted for under the Equity Method and Other Income from Investments Total Financial Result Income Taxes	27 <b>30</b> 31 31 31 32 32
<ol> <li>12.</li> <li>2.4</li> <li>13.</li> <li>14.</li> <li>15.</li> <li>16.</li> <li>17.</li> <li>18.</li> </ol>	Segment Information Airbus Performance Revenue and Gross Margin Research and Development Expenses Other Income and Other Expenses Share of Profit from Investments Accounted for under the Equity Method and Other Income from Investments Total Financial Result	27 <b>30</b> 31 31 31 31
<ol> <li>12.</li> <li>2.4</li> <li>13.</li> <li>14.</li> <li>15.</li> <li>16.</li> <li>17.</li> <li>18.</li> <li>19.</li> </ol>	Segment Information Airbus Performance Revenue and Gross Margin Research and Development Expenses Other Income and Other Expenses Share of Profit from Investments Accounted for under the Equity Method and Other Income from Investments Total Financial Result Income Taxes	27 <b>30</b> 31 31 31 32 32

21	. Property, Plant and Equipment	40
22	. Other Investments and Other Long-Term Financial	
	Assets	42
23	Contract Assets and Contract Liabilities, Trade Receivables and Trade Liabilities	43
24	Inventories	44
		44
20	Provisions, Contingent Assets and Contingent Liabilities	44
26	. Other Financial Assets and Other Financial	
	Liabilities	46
27	. Other Assets and Other Liabilities	47
28	. Sales Financing Transactions	48
2.6	Employees Costs and Benefits	50
29	Number of Employees	50
30	. Personnel Expenses	51
31	Personnel-Related Provisions	51
32	. Post-Employment Benefits	51
33	. Share-based Payment	58
34	. Remuneration	61
2.7	' Capital Structure and Financial Instruments	66
35	. Total Equity	66
36	. Capital Management	67
37	. Net Cash	68
38	Financial Instruments	72
2.8	Other Notes	88
39	Litigation and Claims	88
40	. Auditor Fees	91
41	. Events after the Reporting Date	91
2.9	Appendix "Simplified Airbus Structure"	92

# 2.1 Basis of Preparation

### 1. The Company

The accompanying IFRS Consolidated Financial Statements present the financial position and the results of operations of **Airbus SE** together with its subsidiaries referred to as "the Company", a European public limited-liability company (*Societas Europaea*) with its seat (*statutaire zetel*) in Amsterdam, The Netherlands, its registered address at Mendelweg 30, 2333 CS Leiden, The Netherlands, and registered with the Dutch Commercial Register (Handelsregister) under number 24288945.

2. Ukraine Crisis

Russia's invasion of Ukraine on 24 February 2022 and the resulting export control restrictions and international sanctions against Russia, Belarus and certain Russian entities and individuals have resulted in disruption to the Company's business, its operations, data management and supply chain.

Following the imposition of export control restrictions and sanctions by the EU, the UK, the US and other countries that are relevant to the Company's business, the Company announced in March 2022 it has suspended the delivery of aircraft and support services to Russian customers, as well as the supply of spare parts, equipment and software to Russia. The Company is complying with all applicable regulations and sanctions to its facilities and operations in Russia.

The crisis has increased the Company's exposure to supply chain disruption risk. Part of the titanium used by the Company is sourced from Russia, both directly and indirectly through the Company's suppliers. While geopolitical risks are integrated into the Company's titanium sourcing policies, the impact of Russia's invasion of Ukraine on the Company's ability to source materials and components and any future expansion of sanctions is continuously being reviewed. The Company's reportable segments are Airbus, Airbus Helicopters and Airbus Defence and Space (see "- Note 12: Segment Information"). The Company is listed on the European stock exchanges in Paris, Frankfurt am Main, Madrid, Barcelona, Valencia and Bilbao. The IFRS Consolidated Financial Statements were authorised for issue by the Company's Board of Directors on 15 February 2023.

The Company is also indirectly exposed through its partnership into the joint venture ArianeGroup. Arianespace paid and received pre-payments for the Soyuz programme for which Roscosmos decided to suspend the rocket launches operated by Arianespace. Agreements have been reached on pre-payments received with two of these clients. Negotiations are well advanced with the remaining customers.

Due to the above mentioned export control restrictions and sanctions, the Company has been unable to deliver two aircraft previously recorded as sold at 31 December 2021. As a result, the associated revenues and margin have been derecognised as of 31 March 2022. These aircraft have been remarketed in the second guarter 2022.

The Company's revenues in 2022 were not materially affected by the Ukraine crisis.

As of 31 December 2022, the resulting recorded EBIT charge amounts to approximately  $\notin 0.1$  billion, mainly relating to Airbus.

### 3. Macroeconomic Environment

In 2022, the Company has been operating in an adverse macroeconomic environment in light of high inflation, energy crisis, increasing interest rates, but also remaining effects of the COVID-19 pandemic.

During 2022, the Company experienced increases in its labour rates, due to wage increases but also through the distribution of exceptional premiums granted to employees to help them face inflation and the energy crisis. Furthermore, it also faced increases in raw material and energy costs. The main impacts of inflation on the Company's Consolidated Financial Statements have been assessed (see "– 3: Revenue and Gross Margin"). In particular, the Company concluded that the main material effect on the margin of its overtime contracts or on the provision for loss at completion of the onerous contracts

recognised as of 31 December 2022 was related to its A400M contract.

Furthermore, the strengthened US dollar *versus* the euro had a negative impact on the mark to market valuation of the hedge portfolio, while higher interest rates led to a decrease in the bonds portfolio (for more details, see "– Note 37.3: Financing Liabilities" and "– Note 26: Other Financial Assets and Other Financial Liabilities"). The increase in interest rates also resulted in a decrease of the defined benefit obligations of the pension plans, only partly offset by a decline in pension plan assets (see "– Note 32: Post-Employment Benefits"). Associated increases in discount rates did not result in any further long-term assets impairment charges (see "– Note 20: Intangible Assets").

In addition, COVID 19 continued to cause impacts on the Company's business especially related to its sales and operations in China.

This environment has further increased the Company's exposure to supply chain disruption, already impacted by the consequences of Russia's invasion of Ukraine (see "- Note 2: Ukraine Crisis"). This supply chain disruption caused shortage or delay of materials and parts, hampering the Company's production ramp-up. On the A320 Family programme, the ramp-up trajectory has been adapted with suppliers. The

Company is now progressing towards a monthly production rate of 65 aircraft by the end of 2024 and 75 in 2026. The A330 monthly production rate increased to around three at the end of 2022 as planned and the Company now targets to reach rate four in 2024. The A350 monthly rate is now around six aircraft. In order to meet growing demand for widebody aircraft as international air travel recovers, and following a feasibility study with the supply chain, the Company is now targeting a monthly production rate of nine A350s at the end of 2025.

### 4. Significant Accounting Policies

**Basis of preparation** — The Company's Consolidated Financial Statements are prepared in accordance with International Financial Reporting Standards ("IFRS"), issued by the International Accounting Standards Board ("IASB") as endorsed by the European Union ("EU") and Part 9 of Book 2 of the Netherlands Civil Code. When reference is made to IFRS, this intends to be EU-IFRS.

The Consolidated Financial Statements have been prepared on a historical cost basis, unless otherwise indicated. They are prepared and reported in euro (" $\in$ ") and all values are rounded to the nearest million appropriately. Due to rounding, numbers presented may not add up precisely to the totals provided and percentages may not precisely reflect the absolute figures.

The Company describes the accounting policies applied in each of the individual notes to the Financial Statements and avoids repeating the text of the standard, unless this is considered relevant to the understanding of the note's content. The Company's accounting policies and methods are unchanged compared to 31 December 2021. The implementation of other amended standards has no material impact on the Company's Consolidated Financial Statements as of 31 December 2022. The most significant accounting policies are described below, and have been updated accordingly.

**Revenue recognition** — Revenue is recognised when the Company transfers control of the promised goods or services to the customer. The Company measures revenue, for the consideration to which the Company is expected to be entitled in exchange for transferring promised goods or services. Variable considerations are included in the transaction price when it is highly probable that there will be no significant reversal of the revenue in the future. The Company identifies the various performance obligations of the contract and allocates the transaction price to these performance obligations. Advances and pre-delivery payments (contract liabilities) are received in the normal course of business and are not considered to be a significant financing component as they are intended to protect the Company from the customer failing to complete its contractual obligations.

Incurred inefficiency cost such as the unexpected cost of materials, labour hours expended or other resources consumed do not generate revenue as they do not contribute to the Company's progress in satisfying the performance obligations.

**Revenue from the sale of commercial aircraft** is recognised at a point in time (*i.e.* at delivery of the aircraft). The Company estimates the amount of price concession granted by the Company's engine suppliers to their customers as a reduction of both revenue and cost of sales.

An aircraft can remain in storage under a bill-and-hold arrangement. In such cases, revenue is recognised when the requirements for the transfer of control under a bill-and-hold arrangement are fulfilled.

**Revenue from the sale of military aircraft, space systems and services** — When control of produced goods or rendered services is transferred over time to the customer, revenue is recognised over time, *i.e.* under the percentage of completion method ("PoC" method).

The Company transfers control over time when:

- it produces a good with no alternative use and the Company has an irrevocable right to payment (including a reasonable margin) for the work completed to date, in the event of contract termination at the convenience of customers (*e.g.* Tiger contract); or
- it creates a good which is controlled by the customer as the good is created or enhanced (*e.g.* Eurofighter contracts, some border security contracts, A400M development); or
- the customer simultaneously receives and consumes the benefits provided by the Company (e.g. maintenance contracts).

For the application of the over time method (PoC method), the measurement of progress towards complete satisfaction of a performance obligation is based on inputs (*i.e.* cost incurred).

When none of the criteria stated above have been met, revenue is recognised at a point in time. For instance, revenue is recognised at the delivery of aircraft under IFRS 15 from the sale of military transport aircraft, from the A400M launch contract and most of NH90 serial helicopters' contracts. **Provisions for onerous contracts** — The Company records provisions for onerous contracts when it becomes probable that the total contract costs will exceed total contract revenue. Before a provision for onerous contracts is recorded, the related assets under construction are measured at their net realisable value and written-off if necessary. Onerous contracts are identified by monitoring the progress of the contract together with the underlying programme status. An estimate of the related contract costs is made, which requires significant and complex assumptions, judgements and estimates related to achieving certain performance standards (see "– Note 5: Key Estimates and Judgements", "– Note 13: Revenue and Gross Margin" and "– Note 25: Provisions, Contingent Assets and Contingent Liabilities").

**Research and development expenses** — The costs for internally generated research are expensed when incurred. The costs for internally generated development are capitalised when:

- the product or process is technically feasible and clearly defined (*i.e.* the critical design review is finalised);
- adequate resources are available to successfully complete the development;
- the benefits from the assets are demonstrated (a market exists or the internal usefulness is demonstrated) and the costs attributable to the projects are reliably measured;
- the Company intends to produce and market or use the developed product or process and can demonstrate its profitability.

Income tax credits granted for research and development activities are deducted from corresponding expenses or from capitalised amounts when earned.

**Capitalised development costs**, are recognised either as intangible assets or, when the related development activities lead to the construction of specialised tooling for production ("jigs and tools"), or involve the design, construction and testing of prototypes and models, as property, plant and equipment. Capitalised development costs are generally amortised over the estimated number of units produced. If the number of units produced cannot be estimated reliably, they are amortised over the estimated useful life of the internally generated intangible asset. Amortisation of capitalised development costs is recognised in cost of sales.

**Inventories** are measured at the lower of acquisition cost (generally the average cost) or manufacturing cost and net realisable value. Manufacturing costs comprise all costs that are directly attributable to the manufacturing process, such as direct material and labour, and production related overheads (based on normal operating capacity and normal consumption of material, labour and other production costs), including depreciation charges. Net realisable value is the estimated selling price in the ordinary course of the business less the estimated costs to complete the sale. **Transactions in foreign currency**, *i.e.* transactions in currencies other than the functional currency of an entity of the Company, are translated into the functional currency at the foreign exchange rate prevailing at the transaction date. Monetary assets and liabilities denominated in foreign currencies at the end of the reporting period are remeasured into the functional currency at the exchange rate in effect at that date. Except when deferred in equity as qualifying cash flow hedges (see "– Note 38: Financial Instruments"), these foreign exchange remeasurement gains and losses are recognised, in line with the underlying item:

- in profit before financial result and income taxes if the substance of the transaction is commercial (including sales financing transactions); and
- in financial result for financial transactions.

Non-monetary assets and liabilities denominated in foreign currencies that are stated at historical cost are translated into functional currency at the foreign exchange rate in effect at the date of the transaction. Translation differences on non-monetary financial assets and liabilities that are measured at fair value are reported as part of the fair value gain or loss. However, translation differences of non-monetary financial assets measured at fair value and classified as fair value through other comprehensive income ("OCI") are included in accumulated other comprehensive income ("AOCI").

**Hedge accounting** — Most of the Company's revenue is denominated in US dollar ("US\$"), while a major portion of its costs are incurred in euro. The Company is significantly exposed to the risk of currency changes, mainly resulting from US\$/€ exchange rates. Furthermore, the Company is exposed, though to a much lesser extent, to foreign exchange risk arising from costs incurred in currencies other than the euro and to other market risks such as interest rate risk, commodity price and equity price risk.

In order to manage and mitigate those risks, the Company enters into derivative contracts. The Company applies hedge accounting to its derivative contracts whenever the relevant IFRS criteria can be met. Hedge accounting ensures that derivative gains or losses are recognised in profit or loss (mainly in revenue) in the same period that the hedged items or transactions affect profit or loss.

The major portion of the Company's derivative contracts is accounted for under the cash flow hedge model. The fair value hedge model is used only for certain interest rate derivatives. Derivative contracts which do not qualify for hedge accounting are accounted for at fair value through profit or loss; any related gains or losses being recognised in financial result.

The Company's hedging strategies and hedge accounting policies are described in more detail in "- Note 38: Financial Instruments".

### 5. Key Estimates and Judgements

The preparation of the Company's Consolidated Financial Statements requires the use of estimates and assumptions. In preparing these Financial Statements, management exercises its best judgement based upon its experience and the circumstances prevailing at that time. The estimates and assumptions are based on available information and conditions at the end of the financial period presented and are reviewed on an ongoing basis. Key estimates and judgements that have a significant influence on the amounts recognised in the Company's Consolidated Financial Statements are mentioned below:

**Impairment of long-life assets, work in progress and finished aircraft** — In testing long-life assets such as jigs and tools and capitalised development costs for impairment, the Company makes estimates on the number and timing of aircraft units to be delivered in the future, the margin of these aircraft, and the discount rate associated with the aircraft programme. For aircraft that may need to be remarketed, the impairment of working progress and finished aircraft is assessed based on an estimation of the future selling price and associated remarketing costs.

**Revenue recognition for performance obligations transferred over time** — The PoC method is used to recognise revenue for performance obligations transferred over time. This method places considerable importance on accurate estimates at completion as well as on the extent of progress towards completion. For the determination of the progress of the performance obligations, significant estimates include total contract costs, remaining costs to completion, total contract revenue, contract risks and other judgements.

The management of the segments continually review all estimates involved in such performance obligations and adjusts them as necessary (see "- Note 23: Contract Assets and Contract Liabilities, Trade Receivables and Trade Liabilities").

**Provisions** - The evaluation of provisions, such as onerous contracts, programme-related provisions and restructuring measures are based on best estimates. Onerous contracts are identified by monitoring the progress of the contract and the underlying programme performance. The associated estimates of the relevant contract costs require significant judgement related to performance achievements. Depending on the size and nature of the Company's contracts and related programmes, the extent of assumptions, judgements and estimates in these monitoring processes differs. In particular, the introduction of commercial or military aircraft programmes (e.g. A400M) or major derivative aircraft programmes involves an increased level of estimates and judgements associated with the expected development, production and certification schedules and expected cost components (see "- Note 25: Provisions, Contingent Assets and Contingent Liabilities").

In view of overall commercial relationships, contract adjustments may occur, and must be considered on a case by case basis.

Estimates and judgements are subject to change based on new information as contracts and related programmes progress. Furthermore, the complex design and manufacturing processes of the Company's industry require challenging integration and coordination along the supply chain including an ongoing assessment of suppliers' assertions which may additionally impact the outcome of these monitoring processes.

A restructuring provision is recognised when the Company has developed a detailed formal plan for the restructuring and has raised a valid expectation in those affected that it will carry out the restructuring by starting to implement the plan or announcing its main features to those affected by it. The measurement of a restructuring provision is at the best estimate of the anticipated costs and includes only the direct expenditures arising from the restructuring, which are those amounts that are both necessarily entailed by the restructuring and not associated with the ongoing activities of the Company.

**Non-current assets** — Non-current other assets include payments to be made to Airbus by suppliers after aircraft delivery and are recorded as a reduction of cost of goods sold at the time of aircraft delivery. This valuation involves the use of judgment and is based on the best available estimate of the future aircraft operations, the pattern of future maintenance activity and escalation of costs of long-term contractual arrangement with suppliers. The impact of climate change is also considered when making these estimates. These future payments are discounted to reflect specific contractual terms and repayment profile. In making such estimates, Airbus relies on both management experience and industry regulations, however, these estimates can be subject to revision (see "– Note 27: Other Assets and Other Liabilities").

**Hedge accounting** — The hedge portfolio covers a large portion of the Company's highly probable forecasted transactions derived from its commercial activities. The Company makes estimates and judgement in assessing the highly probable criteria of the forecasted transactions, in order to anticipate future events, as risk of future cancellations of orders (see "– Note 38: Financial Instruments").

**Employee benefits** — The Company accounts for pension and other post-retirement benefits in accordance with actuarial valuations. These valuations rely on statistical and other factors in order to anticipate future events. The actuarial assumptions may differ materially from actual developments mainly due to changing market and economic conditions and therefore result in a significant change in post-retirement employee benefit obligations and the related future expenses (see "– Note 32: Post-Employment Benefits"). Legal contingencies - The Company is party to litigations related to a number of matters as described in "- Note 39: Litigation and Claims". The outcome of these matters may have a material effect on the Financial Position, results of operations or cash flows of the Company. Management regularly analyses current information concerning these matters and provides provisions for probable cash outflows, including the estimate of legal expenses to resolve the matters. Internal and external lawyers are used for these assessments. In making the decision regarding the need for provisions, management considers the degree of probability of an unfavourable outcome and the ability to make a sufficiently reliable estimate of the amount of loss. The filing of a suit or formal assertion of a claim against the Airbus companies or the disclosure of any such suit or assertion, does not automatically indicate that a provision may be appropriate.

**Income taxes** — The Company operates and earns income in numerous countries and is subject to changing tax laws in multiple jurisdictions within these countries. Significant judgements are necessary in determining the worldwide income tax liabilities. Although management believes that it has made reasonable estimates about the final outcome of tax uncertainties, no assurance can be given that the final tax outcome of these matters will be consistent with what is reflected in the historical income tax provisions. At each end of the reporting period, the Company assesses whether the realisation of future tax benefits is probable to recognise deferred tax assets. This assessment requires the exercise of judgement on the part of management with respect to, among other things, benefits that could be realised from available tax strategies and future taxable income, as well as other positive and negative factors.

The recorded amount of total deferred tax assets could be reduced, through valuation allowances recognition, if estimates of projected future taxable income and benefits from available tax strategies are lowered, or if changes in current tax regulations are enacted that impose restrictions on the timing or extent of the Company's ability to utilise future tax benefits. The basis for the recoverability test of deferred tax assets is the same as the Company's latest operative planning also taking into account certain qualitative aspects regarding the nature of the temporary differences. Qualitative factors include but are not limited to an entity's history of planning accuracy, performance records, business model, backlog, existence of long-term contracts as well as the nature of temporary differences (see "– Note 18: Income Taxes").

Other subjects that involve assumptions and estimates are further described in the respective notes (see "- Note 9: Acquisitions and Disposals", "- Note 20: Intangible Assets" and "- Note 23: Contract Assets, Contract Liabilities and Trade Receivables, and Trade Liabilities").

## 6. Change in Accounting Policies and Disclosures

The accounting policies applied by the Company in preparation of its 2022 year-end Consolidated Financial Statements are the same as applied for the previous year. Other than that, amendments, improvements to and interpretations of standards effective from 1 January 2022 have no material impact on the Consolidated Financial Statements.

### New, Revised or Amended IFRSs Applied from 1 January 2022

#### Agenda Decision published by the IFRS Interpretation Committee ("IFRS IC")

In April 2021, IFRS IC published an agenda decision, "Configuration or Customisation Costs in a Cloud Computing Arrangement", which considered how an entity should account for configuration and customisation costs incurred in implementing these service arrangements. IFRS IC concluded that these costs should be expensed, unless the criteria for recognising a separate asset are met. The Company did not perform significant configuration or customisation on its software-as-a-service contracts. As a consequence, the IFRS IC decision has no significant impact on the Consolidated Financial Statements as of 31 December 2022.

### New, Revised or Amended IFRSs Issued but not yet Applied

A number of new or revised standards, amendments and improvements to standards as well as interpretations are not yet effective for the year ended 31 December 2022 and have not been applied in preparing these Consolidated Financial Statements and early adoption is not planned:

Standards and related amendments	IASB effective date for annual reporting periods beginning on or after	Endorsement status
IFRS 17 "Insurance Contracts"	1 January 2023	Endorsed
Amendments to IAS 1 "Presentation of Financial Statements and IFRS Practice Statement 2: Disclosure of Accounting policies"	1 January 2023	Endorsed
Amendments to IAS 8 "Definition of Accounting Estimates"	1 January 2023	Endorsed
Amendments to IAS 12 "Deferred Tax related to Assets and Liabilities arising from a Single Transaction"	1 January 2023	Endorsed
Amendments to IFRS 17 "Initial Application of IFRS 17" and IFRS 9 "Comparative Information"	1 January 2023	Endorsed
Amendments to IAS 1 "Classification of Liabilities as Current or Non-current"	1 January 2024	Not yet endorsed
Amendments to IAS 1 "Non-current Liabilities with Covenants"	1 January 2024	Not yet endorsed
Amendments to IFRS 16 "Lease Liability in a Sale and Leaseback"	1 January 2024	Not yet endorsed

## 7. Climate Impacts

Climate change may have a major impact on both the Company's industrial operations and its upstream and downstream value chains, including aircraft direct operations and the wider air transport ecosystem. Accordingly, climate-related risks can potentially affect the Company's business and competitiveness, its customers and other actors in the aviation industry. For more details, please refer to the Risk Factors in the Report of the Board of Directors – 4.6 Risk Factors – Climate-Related Risks.

As of 31 December 2022, to the best of the Company's judgment, there is no material impact on the Company's assets and liabilities. The Company considered the assumptions related to the life cycle of its programmes and the related impacts on long-lived assets and concluded that there is no need for impairment.

Similarly, the Company did not identify any need for revision to the useful lives of the property, plant and equipment and intangible assets.

For more detailed information, see "- Note 20: Intangible assets" and "- Note 21: Property, Plant and Equipment".

This is supported by the current demand for the Company's products as demonstrated by its order backlog. As it relates to commercial aircraft, the Company's current portfolio already delivers significant  $CO_2$  reduction when compared to the previous generation aircraft. Around 75% of the global commercial aircraft fleet is made up of older generation aircraft,

therefore, renewing the fleet represents an immediate potential for aviation decarbonisation. Furthermore, the Company expects its commitment to certify all current aircraft and helicopter programmes to be capable of flying on 100% Sustainable Aviation Fuels (SAF) by 2030 will play an important role in the sector's decarbonisation journey.

The Company has received approval from the Science Based Targets initiative (SBTi) for its greenhouse gas emission reduction near-term targets. These targets, in line with the Paris agreement's objectives, are based on climate science and cover the full set of the Company's emissions. Airbus intends to reduce its Scope 1 and Scope 2 industrial emissions by up to 63% by 2030, in line with a 1.5°C pathway. The Company also committed to reducing by 46% the greenhouse gas emissions intensity generated by its commercial aircraft in service (Scope 3 - Use of Sold Product) by 2035.

In support of the overall sector ambition, the Company is investing in and accelerating its efforts on complementary strategic pathways to reduce its environmental footprint. Overall, a major portion of the Company capital expenditures, research & technology, and research & development expenses is linked to its commercial aircraft activities and the realisation of five decarbonisation pathways (see Report of the Board of Directors – 6.1.2 – Climate change). In 2022, the total research & development expenses amounted to €3.1 billion (2021: €2.7 billion).

# 2.2 Airbus Structure

### 8. Scope of Consolidation

**Consolidation** — The Company's Consolidated Financial Statements include the Financial Statements of Airbus SE and all material subsidiaries controlled by the Company. The Company's subsidiaries prepare their Financial Statements at the same reporting date as the Company's Consolidated Financial Statements (see Appendix "Simplified Airbus Structure" chart).

Subsidiaries are entities controlled by the Company including so-called structured entities, which are created to accomplish a narrow and well-defined objective. They are fully consolidated from the date control commences to the date control ceases.

The assessment of control of a structured entity is performed in three steps. In a first step, the Company identifies the relevant activities of the structured entities (which may include managing lease receivables, managing the sale or re-lease at the end of the lease and managing the sale or re-lease on default) and in a second step, the Company assesses which activity is expected to have the most significant impact on the structured entities' return. Finally, the Company determines which party or parties control this activity.

**The Company's interests in equity-accounted investees** comprise investments in associates and joint ventures. Such investments are accounted for under the equity method and are initially recognised at cost.

The Financial Statements of the Company's investments in associates and joint ventures are generally prepared for the same reporting period as for the parent company. Adjustments are made where necessary to bring the accounting policies and accounting periods in line with those of the Company.

#### PERIMETER OF CONSOLIDATION

	31 December		
(Number of companies)	2022	2021	
Fully consolidated entities	179	178	
Investments accounted for under the equity method			
in joint ventures	53	57	
in associates	29	23	
Total	261	258	

### 9. Acquisitions and Disposals

**Business combinations** are accounted for using the acquisition method, as at the acquisition date, which is the date on which control is transferred to the Company.

The determination of the fair value of the acquired assets and the assumed liabilities which are the basis for the measurement of goodwill requires key estimates. Land, buildings and equipment are usually independently appraised while marketable securities are valued at market prices. If intangible assets are identified, depending on the type of intangible asset and the complexity of determining its fair value, the Company either consults with an independent external valuation expert or develops the fair value internally, using appropriate valuation techniques which are generally based on a forecast of the total expected future net cash flows.

These evaluations are linked closely to the assumptions made by management regarding the future performance of the assets concerned and the discount rate applied. Loss of control, loss of joint control, loss of significant influence – Upon loss of control of a subsidiary, the assets and liabilities and any components of the Company's equity related to the subsidiary are derecognised. Any gain or loss arising from the loss of control is recognised within other income or other expenses in the Consolidated Income Statement. If the Company retains any interest in the previous subsidiary, such interest is measured at fair value at the date the control is lost.

Assets and liabilities of a material subsidiary for which a loss of control is highly probable are classified as assets and liabilities held for sale when the Company has received sufficient evidence that the loss of control will occur in the 12 months after the classification. These assets and liabilities are presented after elimination of intercompany transactions.

When the loss of significant influence or the loss of joint control of an investment accounted for under the equity method is highly probable and is expected to occur in the coming 12 months, this associate or joint venture is classified as an asset held for sale. **Sale of investment in an associate or joint venture** — Any gain or loss arising from the disposal of investment accounted for under the equity method is recognised within share of profit from investments.

### 9.1 Acquisitions

On 20 June 2022, a Share Purchase Agreement has been signed between a consortium composed of the Company, Safran and Tikehau ACE Capital, and Eramet for the acquisition of its subsidiary Aubert & Duval. The acquisition, which remains subject to certain conditions precedent including regulatory approvals, is expected to be completed in early 2023.

On 20 July 2022, Satair USA, Inc. signed a Membership Interest Purchase Agreement under which it acquired 100% of the shares of VAS Aero Services, LLC. VAS Aero Services provides aviation logistics and aftermarket services including end-of-life support. A preliminary goodwill of €67 million is recognised as of 31 December 2022 and the one year window period for the completion of the purchase price allocation will end in June 2023.

On 31 December 2022, Airbus Helicopters Deutschland GmbH acquired 100% of the shares of ZF Luftfahrttechnik GmbH. ZF Luftfahrttechnik was subsequently renamed Airbus Helicopters Technik GmbH. The company is a manufacturer of dynamic components for light and medium helicopters and a maintenance, repair, and overhaul service partner for helicopter fleet. A preliminary goodwill of €60 million is recognised as of 31 December 2022 and the one year window period for the completion of the purchase price allocation will end in December 2023.

# 9.2 Cash Flows from Disposals including Assets and Disposal Groups Classified as Held for Sale

The following table provides details on cash flows from disposals (resulting in assets and liabilities disposed) of subsidiaries, joint ventures and businesses:

(In € million)	2022	2021
Total selling price received by cash and cash equivalents	0	310
Cash and cash equivalents included in the disposed subsidiaries	0	0
Total	0	310

In 2021, the aggregate cash flows from assets and disposals groups classified as held for sale resulted from the divestment of one of its sites in France.

# 10. Investments Accounted for under the Equity Method

	3	1 December
(In € million)	2022	2021
Investments in joint ventures	1,686	1,471
Investments in associates	381	201
Total	2,067	1,672

Investments accounted for under the equity method increased by  $\in$ +395 million to  $\in$ 2,067 million (2021:  $\in$ 1,672 million). They mainly include the equity investments in ArianeGroup, MBDA and ATR GIE.

### 10.1 Investments in Joint Ventures

The joint ventures in which the Company holds an interest are structured in separate incorporated companies. Under joint arrangement agreements, unanimous consent is required from all parties to the agreement for all relevant activities. The Company and its partners have rights to the net assets of these entities through the terms of the contractual agreements.

The Company's interest in its joint ventures, accounted for under the equity method, is stated in aggregate in the following table:

(In € million)	2022	2021
Carrying amount of the investments at 1 January	1,471	1,367
New joint ventures	0	49
Share of results from continuing operations	99	73
Share of other comprehensive income	173	116
Dividends received during the year	(99)	(70)
Capital increase (decrease)	36	76
Changes in consolidation	0	(28)
Others	6	(112)
Carrying amount of the investments at 31 December	1,686	1,471

The Company's individually material joint ventures are ArianeGroup, Paris (France), MBDA S.A.S., Paris (France), and ATR GIE, Blagnac (France), as parent companies of their respective groups. These joint venture companies are not publicly listed.

**ArianeGroup** is a 50% joint venture between the Company and Safran. ArianeGroup is the head company in a group comprising several subsidiaries and affiliates, such as: APP, Arianespace, Eurocryospace, Europropulsion, Nuclétudes, Pyroalliance, Regulus and Sodern. ArianeGroup inherits a rich portfolio of products and services, enabling it to deliver innovative and competitive solutions to numerous customers around the world. In 2022, ArianeGroup has been strongly impacted by the Ukraine crisis. All Soyuz flights operated by Arianespace and Starsem have been canceled since 24 February 2022 (see "– Note 2: Ukraine Crisis"). In addition, ArianeGroup has announced the postponement of the inaugural flight of the Ariane 6 launcher to the end of 2023. The Company holds a 37.5% stake in **MBDA** at 31 December 2022, which is a joint venture between the Company, BAE Systems and Leonardo. MBDA offers missile systems capabilities that cover the whole range of solutions for air dominance, ground-based air defence and maritime superiority, as well as advanced technological solutions for battlefield engagement.

**ATR GIE** manufactures advanced turboprop aircraft. It is a 50% joint venture between Leonardo and the Company. Both Leonardo and the Company provide airframes which are assembled by ATR GIE in France. The members of ATR GIE are legally entitled exclusively to the benefits and are liable for the commitments of the joint venture. ATR GIE is obliged to transfer its cash to each member of the joint venture.

The following table summarises financial information for ArianeGroup, MBDA and ATR GIE based on their Consolidated Financial Statements prepared in accordance with IFRS:

	Arian	eGroup	MBDA	A	ATR GI	E
(In € million)	2022	2021	2022	2021	2022	2021
Revenue	2,357	3,129	4,210	4,234	852	707
Depreciation and amortisation	(153)	(157)	(199)	(165)	3	21
Interest income	2	1	39	8	0	0
Interest expense	(23)	(12)	(25)	(13)	0	0
Income tax expense	(19)	40	(123)	(112)	(2)	0
Profit (loss) from continuing operations	19	(39)	386	344	(11)	(48)
Other comprehensive income	70	15	316	266	0	0
Total comprehensive income (100%)	89	(24)	702	610	(11)	(48)
Non-current assets	6,086	6,129	2,748	2,727	239	267
Current assets	6,841	6,466	8,160	7,849	785	720
thereof cash and cash equivalents	1,409	1,223	2,987	2,819	4	6
Non-current liabilities	909	1,008	206	766	75	203
thereof non-current financial liabilities (excluding trade and other payables and provisions)	358	423	11	6	0	0
Current liabilities	7,790	7,451	9,171	8,733	748	662
thereof current financial liabilities (excluding trade and other payables and provisions)	59	129	22	21	0	0
Total equity (100%)	4,228	4,136	1,531	1,077	201	122
Equity attributable to the equity owners of the parent	4,230	4,126	1,531	1,077	201	122
Non-controlling interests	(2)	10	0	0	0	0

	Arian	eGroup	MBDA		ATR GI	E
(In € million)	2022	2021	2022	2021	2022	2021
The Company's interest in equity on investee	2,115	2,063	575	404	100	61
Goodwill	244	244	282	282	0	0
PPA adjustments, net of tax	(1,709)	(1,640)	0	0	0	0
Contingent liability release adjustment	(36)	(36)	0	0	0	0
Fair value adjustments and modifications for differences in accounting policies	(93)	(101)	(10)	(10)	0	0
Elimination of downstream inventory	2	2	0	0	(4)	(5)
Other	0	0	0	0	(3)	3
Carrying amount of the investment at 31 December	523	532	847	676	93	59

The development of these investments is as follows:

	Ariane	eGroup	MBDA		ATR GI	E
(In € million)	2022	2021	2022	2021	2022	2021
Carrying amount of the investment at 1 January	532	669	676	498	59	10
Share of results from continuing operations	(47)	(66)	146	130	(5)	(23)
Share of other comprehensive income	38	5	117	99	8	(4)
Dividends received during the year	0	0	(92)	(49)	0	0
Capital increase (decrease)	0	0	0	0	36	76
Changes in consolidation	0	5	0	0	0	0
Others	0	(81)	0	(2)	(5)	0
Carrying amount of the investment at 31 December	523	532	847	676	93	59

The Company's share of contingent liabilities and other commitments as of 31 December 2022 relating to MBDA is €500 million (2021: €393 million).

### 10.2 Investments in Associates

The Company's interests in associates, accounted for under the equity method, are stated in aggregate in the following table:

(In € million)	2022	2021
Carrying amount of the investment at 1 January	201	211
Share of results from continuing operations	35	(33)
Share of other comprehensive income	138	30
Dividends received during the year	(1)	(6)
Changes in consolidation	6	0
Others	2	(1)
Carrying amount of the investment at 31 December	381	201

The cumulative unrecognised comprehensive loss for these associates amounts to €0 million and €-12 million as of 31 December 2022 and 2021, respectively.

# 11. Related Party Transactions

(In € million)	Sales of goods and services and other income	Purchases of goods and services and other expenses	Receivables at 31 December	Liabilities at 31 December	Loans granted / Other receivables due at 31 December	Loans received / Other liabilities due at 31 December
2022						
Total transactions with associates	20	177	2	(0)	96	32
Total transactions with joint ventures	3,073	206	1,273	1,199	2	1,692
2021						
Total transactions with associates	7	132	3	22	108	0
Total transactions with joint ventures	2,807	212	930	1,239	0	1,410

Transactions with unconsolidated subsidiaries are immaterial to the Company's Consolidated Financial Statements.

As of 31 December 2022, the Company granted guarantees of €129 million to Air Tanker Group in the UK (2021: €129 million) and €225 million to NHIndustries in France (2021: €225 million).

For information regarding the funding of the Company's pension plans, which are considered as related parties, see "- Note 32: Post-Employment Benefits".

The information relative to compensation and benefits granted to Members of the Executive Committee and Board of Directors are disclosed in "– Note 34: Remuneration".

# 2.3 Segment Information

The Company operates in three reportable segments which reflect the internal organisational and management structure according to the nature of the products and services provided.

- Airbus Development, manufacturing, marketing and sale of commercial jet passenger aircraft of more than 100 seats, freighter aircraft and regional turboprop aircraft and aircraft components; aircraft conversion and related services. It also includes the holding function of the Company and its bank activities.
- Airbus Helicopters Development, manufacturing, marketing and sale of civil and military helicopters; provision of helicopter related services.

On 1 January 2022, Airbus Atlantic, a wholly-owned Airbus subsidiary, was established. The new company groups the strengths, resources and skills of Airbus's sites in Nantes and Montoir-de-Bretagne, the central functions associated with their activities, as well as the STELIA Aerospace sites worldwide.

- Airbus Defence and Space — Military Aircraft design, development, delivery, and support of military aircraft such as combat, mission, transport and tanker aircraft and their associated services. Space Systems design, development, delivery, and support of full range of civil and defence space systems for telecommunications, earth observations, navigation, science and orbital systems. Connected Intelligence provision of services around data processing from platforms, secure communication and cyber security. Unmanned Aerial Systems design, development, delivery and service support. In addition, the main joint ventures design, develop, deliver, and support missile systems and space launcher systems.

This unification is part of the transformation project announced in April 2021, aimed at strengthening the value chain of aerostructure assembly within Airbus's industrial setup. In addition, Airbus Aerostructures GmbH was established on 1 July 2022. The new wholly-owned Airbus subsidiary manages and delivers large structural components to Airbus. It includes four production sites in Germany: the Hamburg plant and headquarters, the plant in Stade, and the former Premium AEROTEC plants of Nordenham and Bremen. Adjacent Premium AEROTEC sites in Augsburg, Varel and Braşov will initially remain in Premium AEROTEC GmbH and are planned to undergo restructuring and, upon successful restructuring, to be integrated into Airbus Aerostructures GmbH by 30 June 2025.

These have no impact on the segment structure described above.

## 12. Segment Information

The following tables present information with respect to the Company's business segments. As a rule, inter-segment transfers are carried out on an arm's length basis. Inter-segment sales predominantly take place between Airbus and Airbus Defence and Space and between Airbus Helicopters and Airbus. Consolidation effects are reported in the column "Eliminations".

The Company uses EBIT as a key indicator of its economic performance.

Business segment information for the year ended 31 December 2022 is as follows:

(In € million)	Airbus	Airbus Helicopters	Airbus Defence and Space	Eliminations	Consolidated Airbus
Total revenue	41,428	7,048	11,259	0	59,735
Internal revenue	(622)	(291)	(59)	0	(972)
Revenue	40,806	6,757	11,200	0	58,763
thereof					
sales of goods at a point in time	37,681	3,429	3,369	0	44,479
sales of goods over time	18	310	4,115	0	4,443
services, including sales of spare parts	3,107	3,018	3,716	0	9,841
Profit before financial result and income taxes (EBIT)	4,800	639	(118)	4	5,325
thereof					
depreciation and amortisation	(1,571)	(189)	(961)	5	(2,716)
research and development expenses	(2,607)	(275)	(266)	69	(3,079)
share of profit from investments accounted for under the equity method	(4)	6	132	0	134
additions to other provisions <sup>(1)</sup>	(1,035)	(342)	(788)	(19)	(2,184)
Interest result					(232)
Other financial result					(18)
Income taxes					(939)
Profit for the period					4,136

(1) See "- Note 25: Provisions, Contingent Assets and Contingent Liabilities".

Business segment information for the year ended 31 December 2021 is as follows:

(In € million)	Airbus	Airbus Helicopters	Airbus Defence and Space	Eliminations	Consolidated Airbus
Total revenue	36,164	6,509	10,186	0	52,859
Internal revenue	(425)	(230)	(55)	0	(710)
Revenue	35,739	6,279	10,131	0	52,149
thereof					
sales of goods at a point in time	33,455	3,298	3,076	0	39,829
sales of goods over time	20	192	3,557	0	3,769
services, including sales of spare parts	2,264	2,789	3,498	0	8,551
Profit before financial result and income taxes (EBIT)	4,175	535	568	64	5,342
thereof					
depreciation and amortisation	(1,616)	(184)	(525)	0	(2,325)
research and development expenses	(2,252)	(275)	(249)	30	(2,746)
share of profit from investments accounted for under the equity method	(29)	0	69	0	40
additions to other provisions	(989)	(398)	(870)	27	(2,230)
Interest result					(246)
Other financial result					(69)
Income taxes					(853)
Profit for the period					4,174

egment capital expenditures 31 Decem		
(In € million)	2022	2021
Airbus	1,730	1,270
Airbus Helicopters	183	175
Airbus Defence and Space	551	483
Eliminations	0	0
Total capital expenditures <sup>(1)</sup>	2,464	1,928

(1) Excluding expenditure for leased assets.

Segment assets	31	December
(In € million)	2022	2021
Airbus	68,367	60,673
Airbus Helicopters	9,262	8,500
Airbus Defence and Space	17,835	17,081
Eliminations	(8,505)	(6,765)
Total segment assets	86,959	79,489
Unallocated		
Deferred and current tax assets	5,387	4,875
Securities	7,775	8,111
Cash and cash equivalents	15,823	14,572
Assets classified as held for sale	0	0
Total assets	115,944	107,047

Revenue by geographical areas is disclosed in "- Note 13: Revenue and Gross Margin". Property, plant and equipment by geographical areas is disclosed in "- Note 21: Property, Plant and Equipment".

Segment order backlog		31 December					
	2022	2022					
	(In € million)	(In %)	(In € million)	(In %)			
Airbus	390,456	86	345,101	87			
Airbus Helicopters	20,774	5	17,985	4			
Airbus Defence and Space	38,426	9	36,131	9			
Eliminations	(415)	0	(778)	0			
Total	449,241	100	398,439	100			

As of 31 December 2022, the total backlog represents the aggregate amount of the transaction price allocated to the unsatisfied and partially unsatisfied performance obligations to the Company's customers. Backlog commitments are relative to the Company's enforceable contracts with its customers where it is probable that the consideration will be collected. As a result, contractual rebates, engines concessions, and variable considerations are taken into consideration for measurement. Contracts stipulated in a currency different than the presentation currency are translated to euro using the spot rate as of 31 December 2022 and 2021 respectively. Adjustments

to the value of the backlog could result from changes in the transaction price. The backlog will mainly be released into revenue over a period of eight years.

The increase mainly reflects a book to bill above one and the strengthening of the US dollar. In Airbus, total gross commercial aircraft orders amount to 1078 units (2021: 771 units) with net orders of 820 aircraft after cancellations (2021: 507 aircraft) and total deliveries amount to 661 units (2021: 611 units) as of 31 December 2022.

# 2.4 Airbus Performance

# 13. Revenue and Gross Margin

**Revenue** increased by  $\in$ +6,614 million to  $\in$ 58,763 million (2021:  $\in$ 52,149 million). The increase is mainly driven by higher aircraft deliveries of 661 aircraft (in 2021: 611 aircraft) and higher contributions from Airbus Defence and Space and Airbus Helicopters. It also reflects a positive foreign exchange impact at Airbus.

Revenue by geographical areas based on the location of the customer is as follows:

(In € million)	2022	2021
Europe	24,261	19,490
Asia-Pacific	15,380	15,970
North America	13,549	10,546
Middle East	2,598	2,256
Latin America	2,086	980
Other countries	889	2,907
Total	58,763	52,149

The **gross margin** increased by €+940 million to €10,571 million compared to €9,631 million in 2021, mainly driven by higher aircraft deliveries. It includes a non-recurring positive impact related to the re-measurement of past service cost in the retirement obligations of €0.4 billion and the release of compliance-related provisions of €0.3 billion (see "– Note 25: Provisions"), offset by additional losses on A400M of €0.5 billion, contract-related provisions of €0.3 billion and exceptional premium granted to employees of €0.3 billion. The gross margin rate decreased from 18.5% to 18%.

The Company has performed an assessment of the impacts of inflation which mainly relate to the overtime contracts within Airbus Defence and Space, in particular the A400M programme for  $\in 0.2$  billion.

In 2022, the Company has delivered a total of 115 A400M aircraft including 10 aircraft in 2022.

The Company has continued with development activities toward achieving the revised capability roadmap. Retrofit activities are progressing in close alignment with the customer.

In 2021, an update of the contract Estimate At Completion (EAC) was performed and an additional charge of  $\notin$ 212 million recorded reflecting mainly the updated estimates on the delivery pattern of the launch contract and the associated impact on unabsorbed costs. In 2022, an update of the contract EAC has been performed and an additional charge of  $\notin$ 477 million recorded. This mainly reflects updated

assumptions, including inflation and risks related to the remaining SOC3 contractual development milestones to be achieved.

Risks remain on the qualification of technical capabilities and associated costs, on aircraft operational reliability, on cost reductions and on securing export orders in time as per the revised baseline.

Defence export licences to Saudi Arabia were suspended by the German Government until 31 March 2020 and are awaiting renewal. In 2022, the Company updated its contract EAC which confirmed the 2021 position. The Company continues to engage with its customer to agree a way forward. The outcome of these actions is presently unclear but could result in further significant financial impacts.

In a notice of termination dated 9 June 2022, the Norwegian Defence Material Agency notified NHIndustries SAS ("NHI") of the Norwegian Ministry of Defence's decision to terminate its contract for the supply of 14 NH90 helicopters. In a press release dated 10 June 2022, NHI noted it "is extremely disappointed by the decision taken by the Norwegian Ministry of Defence and refutes the allegations being made against the NH90 as well as against [NHI]". NHI considers the termination to be legally groundless and reserves its right to take any necessary legal action to challenge it. The parties are engaging in discussions with a view to resolve this matter.

# 14. Research and Development Expenses

Research and development expenses increased by €333 million to €3,079 million compared to €2,746 million in 2021

### 15. Other Income and Other Expenses

**Other income** decreased by  $\in$ -123 million to  $\in$ 471 million compared to  $\in$ 594 million in 2021. In 2022, it includes an insurance income of  $\in$ 200 million linked to the launch failure of the two satellites Pléiades Neo 5 and 6 in December 2022 (see "-Note 21: Property, Plant and Equipment"). In 2021, it included a restructuring provision release of  $\in$ 207 million and the gain of  $\in$ 122 million for the divestment of one of its sites to a joint venture.

**Other expenses** increased by €389 million to €-590 million compared to €-201 million in 2021, mainly due to the impact of €-437 million linked to the launch failure of the two satellites Pléiades Neo 5 and 6 in December 2022 (see "- Note 21: Property, Plant and Equipment").

# 16. Share of Profit from Investments Accounted for under the Equity Method and Other Income from Investments

(In € million)	2022	2021
Share of profit from investments in joint ventures	99	73
Share of profit from investments in associates	35	(33)
Share of profit from investments accounted for under the equity method	134	40
Other income from investments	58	76

Share of profit from investments under the equity method and other income from investments increased by  $\in$ 76 million to  $\in$ 192 million compared to  $\in$ 116 million in 2021, mainly linked to higher share of result from equity investments, partly offset by the dividends received in 2021 from other investments classified at fair value through OCI.

# 17. Total Financial Result

Interest income derived from the Company's asset accrues, using the effective interest rate method.

(In € million)	2022	2021
Interests on European Governments' refundable advances	(133)	(112)
Others	(99)	(134)
Total interest result <sup>(1)</sup>	(232)	(246)
Change in fair value measurement of financial instruments	(346)	(370)
Foreign exchange translations on monetary items	(99)	53
Unwinding of discounted provisions	8	(19)
Others	419	267
Total other financial result	(18)	(69)
Total	(250)	(315)

(1) In 2022, the total interest income amounts to €180 million (2021: €88 million) for financial assets which are not measured at fair value through profit or loss. For financial liabilities which are not measured at fair value through profit or loss €-412 million (2021: €-334 million) are recognised as total interest expenses. Both amounts are calculated by using the effective interest method.

Total financial result improved by €+65 million to €-250 million compared to €-315 million in 2021. This is mainly driven by the revaluation of certain equity investments (see "– Note 22: Other Investments and Other Long-Term Financial Assets") and a net

positive impact from the revaluation of financial instruments partly offset by the negative impact from the foreign exchange valuation of monetary items.

# 18. Income Taxes

The expense for income taxes is comprised of the following:

(In € million)	2022	2021
Current tax expense	(536)	(348)
Deferred tax expense	(403)	(505)
Total	(939)	(853)

Main income tax rates and main changes impacting the Company:

(Rate in %)	2022	2023	> 2024
Netherlands	25.80	25.80	25.80
France	25.83	25.83	25.83
Germany	30.00	30.00	30.00
Spain	25.00	25.00	25.00
UK <sup>(1)</sup>	19.00	25.00	25.00

(1) A tax law has been enacted in 2022 increasing the rate for income taxes to 25.00% from April 2023 and beyond.

The following table shows a reconciliation from the theoretical income tax (expense) using the Dutch corporate tax rate to the reported income tax (expense):

(In € million)	2022	2021
Profit before income taxes	5,075	5,027
Corporate income tax rate	25.8%	25.0%
Expected (expense) for income taxes	(1,309)	(1,257)
Effects from tax rate differentials / Change of tax rate	39	(103)
Capital gains and losses on disposals / mergers	0	5
Income from investment and associates	29	23
Tax credit	41	53
Change in valuation allowances <sup>(1)</sup>	53	116
Tax contingencies	156	186
Other non-deductible expenses and tax-free income	52	124
Reported tax (expense)	(939)	(853)

(1) Reassessments of the recoverability of deferred tax assets based on future taxable profits.

The income tax expense amounts to €-939 million (2021: €-853 million) and corresponds to an effective income tax rate of 18.5%. This includes impacts on the tax-free revaluation of certain equity investments under IFRS 9, tax risk updates and deferred tax asset impairments. In addition, the establishment of Airbus Aerostructures GmbH and the restructuring of Premium AEROTEC GmbH (see "-Note 12: Segment Information") led to a release of deferred tax asset impairment of €536 million out of which €336 million recorded in the income statement and €200 million in other comprehensive income.

In 2021, the effective tax rate included positive impacts from tax risk updates, the tax-free revaluation of certain equity investments under IFRS 9 and a net release of deferred tax asset impairments mainly due to an updated business outlook.

As the Company controls the timing of the reversal of temporary differences associated with its subsidiaries (usually referred to as "outside basis differences") arising from yet undistributed profits and changes in foreign exchange rates, it does not recognise a deferred tax liability. For temporary differences arising from investments in associates the Company recognises deferred tax liabilities. The rate used reflects the assumptions that these differences will be recovered from dividend distribution unless a management resolution for the divestment of the investment exists at the closing date. For joint ventures, the Company assesses its ability to control the distribution of dividends based on existing shareholder agreements and recognises deferred tax liabilities accordingly.

As of 31 December 2022, the aggregate amount of temporary differences associated with investments in subsidiaries, branches and associates and interests in joint arrangements, for which deferred tax liabilities have not been recognised, amounts to €172 million.

(In € million)	France	Germany	Spain	UK	Other countries	31 December 2022	31 December 2021
NOL	60	3,429	94	1,130	3,448	8,161	8,285
Trade tax loss carry forwards	0	3,719	0	0	0	3,719	3,530
Tax credit carry forwards	0	0	223	0	2	225	221
Tax effect	15	1,069	246	283	893	2,506	2,519
Valuation allowances	(12)	(587)	(127)	(92)	(852)	(1,670)	(2,001)
Deferred tax assets on NOLs and tax credit carry forwards	3	482	119	191	41	836	518

Deferred taxes on net operating losses ("NOLs"), trade tax loss carry forwards and tax credit carry forwards are:

NOLs, capital losses and trade tax loss carry forwards are indefinitely usable under certain restrictions in France, Germany, the UK and Spain. They are usable for 20 years in Canada. In Spain, R&D tax credit carry forwards will expire after 18 years.

Roll forward of deferred tax:

(In € million)	2022	2021
Net deferred tax assets at 1 January	4,207	3,572
Deferred tax expense in income statement	(403)	(505)
Deferred tax recognised directly in AOCI	935	1,435
Deferred tax on remeasurement of the net defined benefit pension plans	(320)	(368)
Others	100	73
Net deferred tax assets at 31 December	4,519	4,207

Details of deferred tax recognised cumulatively in equity are as follows:

(In € million)	2022	2021
Financial assets at fair value through OCI	(24)	(102)
Cash flow hedges	2,180	1,323
Deferred tax on remeasurement of the net defined benefit pension plans	1,806	2,126
Total	3,962	3,347

Deferred income taxes as of 31 December 2022 are related to the following assets and liabilities:

	1 Janua	ry 2022	Other mo	vements	Movement through income statement		31 December 2022	
(In € million)	Deferred tax assets	Deferred tax liabilities	OCI / IAS 19	Others <sup>(1)</sup>	R&D tax credits	Deferred tax benefit (expense)	Deferred tax assets	Deferred tax liabilities
Intangible assets	249	(551)	0	(26)	0	41	305	(592)
Property, plant and equipment	49	(813)	0	(1)	0	(281)	76	(1,122)
Investments and other long-term financial assets	1,221	(108)	0	6	0	304	1,497	(74)
Inventories	3,658	(1,493)	0	(1)	0	478	3,745	(1,103)
Receivables and other assets	806	(1,489)	1,986	4	0	(2,721)	13	(1,427)
Prepaid expenses	11	(3)	0	(1)	0	3	10	0
Provisions for retirement plans	1,071	12	(770)	43	0	(54)	580	(278)
Other provisions	754	(137)	0	24	0	(694)	234	(287)
Liabilities	2,930	(1,823)	(900)	(4)	0	2,297	3,790	(1,290)
Deferred income	(5)	(242)	0	2	0	212	84	(117)
NOLs and tax credit carry forwards	2,519	0	0	23	5	(41)	2,506	0
Deferred tax assets (liabilities) before offsetting	13,263	(6,647)	316	69	5	(456)	12,840	(6,290)
Valuation allowances on deferred tax assets	(2,409)	0	299	(20)	46	53	(2,031)	0
Set-off	(6,531)	6,531	0	0	0	0	(6,126)	6,126
Net deferred tax assets (liabilities)	4,323	(116)	615	49	51	(403)	4,683	(164)

(1) "Others" mainly comprises changes in the consolidation scope and foreign exchange rate effects.

#### Deferred income taxes as of 31 December 2021 are related to the following assets and liabilities:

	1 Janua	ry 2021	Other mo	ovements	Movement through s income statement		31 December 2021	
(In € million)	Deferred tax assets	Deferred tax liabilities	OCI / IAS 19	Others <sup>(1)</sup>	R&D tax credits	Deferred tax benefit (expense)	Deferred tax assets	Deferred tax liabilities
Intangible assets	186	(489)	0	(71)	0	72	249	(551)
Property, plant and equipment	30	(313)	0	67	0	(548)	49	(813)
Investments and other long-term financial assets	1,174	(83)	0	0	0	22	1,221	(108)
Inventories	3,088	(1,603)	0	21	0	659	3,658	(1,493)
Receivables and other assets	2,457	(1,692)	(424)	17	0	(1,041)	806	(1,489)
Prepaid expenses	0	(2)	0	0	0	10	11	(3)
Provisions for retirement plans	1,188	0	(450)	114	0	231	1,071	12
Other provisions	2,043	(330)	0	55	0	(1,151)	754	(137)
Liabilities	1,966	(3,665)	1,886	(194)	0	1,114	2,930	(1,823)
Deferred income	53	(117)	0	16	0	(199)	(5)	(242)
NOLs and tax credit carry forwards	2,283	0	0	50	(24)	210	2,519	0
Deferred tax assets (liabilities) before offsetting	14,468	(8,294)	1,012	75	(24)	(621)	13,263	(6,647)
Valuation allowances on deferred tax assets	(2,602)	0	55	(37)	59	116	(2,409)	0
Set-off	(7,843)	7,843	0	0	0	0	(6,531)	6,531
Net deferred tax assets (liabilities)	4,023	(451)	1,067	38	35	(505)	4,323	(116)

(1) "Others" mainly comprises changes in the consolidation scope and foreign exchange rate effects.

# 19. Earnings per Share

	2022	2021
Profit for the period attributable to equity owners of the parent (Net income)	€4,247 million	€4,213 million
Weighted average number of ordinary shares	787,080,579	785,326,074
Basic earnings per share	€5.40	€5.36

*Diluted earnings per share* — The Company's dilutive potential ordinary shares are equity-settled Performance Shares relating to Long-Term Incentive Plans ("LTIP").

In 2022, a total of 672,906 equity-settled Performance Shares was considered in the calculation of diluted earnings per share. LTIP 2022 plan has been excluded from the calculation because of its antidilutive effect.

	2022	2021
Profit for the period attributable to equity owners of the parent (Net income), adjusted for diluted calculation	€4,247 million	€4,213 million
Weighted average number of ordinary shares (diluted)	787,753,485	785,761,995
Diluted earnings per share	€5.39	€5.36

# 2.5 Operational Assets and Liabilities

# 20. Intangible Assets

**Intangible assets** comprise (i) goodwill (see "- Note 8: Scope of Consolidation"), (ii) capitalised development costs (see "- Note 4: Significant Accounting Policies") and (iii) other intangible assets, *e.g.* internally developed software and acquired intangible assets.

Intangible assets with finite useful lives are generally amortised on a straight-line basis over their respective estimated useful lives (three to ten years) to their estimated residual values.

31 December 2022 and 2021 comprise the following:

	31	December 2022	2	31 December 2021			
(In € million)	Gross amount	Amortisation / Impairment	Net book value	Gross amount	Amortisation / Impairment	Net book value	
Goodwill	14,205	(1,040)	13,165	14,072	(1,044)	13,028	
Capitalised development costs	2,801	(1,319)	1,482	2,534	(1,248)	1,286	
Other intangible assets	5,350	(3,229)	2,121	5,043	(2,990)	2,053	
Total	22,356	(5,588)	16,768	21,649	(5,282)	16,367	

### Net Book Value

(In € million)	Balance at 1 January 2022	Exchange differences	Additions	Changes in consolidation scope	Reclassification	Disposals	Amortisation / Impairment	Balance at 31 December 2022
Goodwill	13,028	10	0	127	0	0	0	13,165
Capitalised development costs	1,286	(12)	319	0	(1)	0	(110)	1,482
Other intangible assets	2,053	89	160	159	5	(7)	(338)	2,121
Total	16,367	87	479	286	4	(7)	(448)	16,768

(In € million)	Balance at 1 January 2021	Exchange differences	Additions	Changes in consolidation scope	Reclassification	Disposals	Amortisation / Impairment	Balance at 31 December 2021
Goodwill	12,999	28	1	0	0	0	0	13,028
Capitalised development costs	1,258	12	152	0	(14)	(16)	(106)	1,286
Other intangible assets	1,942	113	199	(1)	16	(5)	(211)	2,053
Total	16,199	153	352	(1)	2	(21)	(317)	16,367

**Intangible assets** increased by €+401 million to €16,768 million (2021: €16,367 million). Intangible assets mainly relate to goodwill of €13,165 million (2021: €13,028 million). The increase in goodwill is primarily due to the acquisitions of VAS Aero Services, LLC and ZF Luftfahrttechnik GmbH (see "– Note 9: Acquisitions and Disposals").

### Capitalised Development Costs

The Company has capitalised development costs in the amount of  $\in$ 1,482 million as of 31 December 2022 ( $\in$ 1,286 million as of 31 December 2021), for Airbus programmes ( $\in$ 785 million), Airbus Defence and Space ( $\in$ 372 million) and Airbus Helicopters ( $\in$ 325 million). The Company believes that its current portfolio of aircraft and helicopters, which represents a significant portion of its Capitalised Development Costs, could play a pivotal role in achieving near term targets set out by the Company and its

customers' decarbonisation ambitions. This will be achieved by the replacement of less fuel efficient aircraft. The Company's commitment to certify all current aircraft and helicopter programmes to be capable of flying on 100% SAF by 2030 would further substantiate their useful life. Therefore, management estimates that there is no impact on the useful life of capitalised development costs resulting from the Company's journey towards sustainable aerospace.

#### **Impairment Tests**

Each year the Company assesses whether there is an indication that a non-financial asset or a cash generating unit ("CGU") to which the asset belongs may be impaired. In addition, intangible assets with an indefinite useful life, intangible assets not yet available for use and goodwill are tested for impairment annually, irrespective of whether there is any indication for impairment. An impairment loss is recognised in the amount by which the asset's carrying amount exceeds its recoverable amount. For the purpose of impairment testing, any goodwill is allocated to the CGU or group of CGUs in a way that reflects the way goodwill is monitored for internal management purposes.

The discounted cash flow method is used to determine the recoverable amount of a CGU or the group of CGUs to which goodwill is allocated. The discounted cash flow method is particularly sensitive to the selected discount rates and estimates of future cash flows by management. Discount rates are based on the weighted average cost of capital ("WACC") for a CGU or the groups of CGUs. The discount rates are calculated based on a risk-free rate of interest and a market risk premium. In addition, the discount rates reflect the current

market assessment of the risks specific to each group of CGUs by taking into account specific peer group information on beta factors, leverage and cost of debt. Consequently, slight changes to these elements can materially affect the resulting valuation and therefore the amount of a potential impairment charge.

These estimates are influenced by several assumptions including the growth rate of CGUs where a rate of 1% has been applied, the increase of deliveries in the coming years, the availability and composition of future defence and institutional budgets, and foreign exchange fluctuations or implications arising from the volatility of capital markets. Cash flow projections take into account past experience and represent management's best estimate of future developments which align with the Company's climate-related commitments.

The Company tested the intangible assets for which an indicator of impairment was identified. In particular, the Company tested the intangible assets associated with some aircraft programmes and concluded that no impairment was necessary.

As of 31 December 2022 and 2021, goodwill was allocated to CGUs or group of CGUs and is summarised in the following schedule:

(In € million)	Airbus	Airbus Helicopters	Airbus Defence and Space	Eliminations	Consolidated Airbus
Goodwill as of 31 December 2022	10,816	199	2,150	0	13,165
Goodwill as of 31 December 2021	10,731	139	2,158	0	13,028

The goodwill mainly relates to the creation of the Company in 2000 and the Airbus Combination in 2001.

The annual impairment tests performed in 2022 led to no impairment charge. The Company performed sensitivity tests in order to confirm that the recoverability of its long-lived assets was not impaired by climate change. No reasonably possible changes in the main assumptions used (including climate change) would cause the value in use of the goodwill to fall below its carrying value.

### General Assumptions Applied in the Planning Process

The basis for determining the recoverable amount is the value in use of the CGUs. Generally, cash flow projections used for

the Company's impairment testing are based on operative planning.

The operative planning, used for the impairment test, is based on the following key assumptions which are relevant for all CGUs:

- increase of expected future labour expenses of 6.5% for 2023 including an inflation rate of 3.5%;
- future interest rates projected per geographical market, for the European Monetary Union, the UK and the US;
- future exchange rate of 1.05 US\$/€ for 2023 to convert in euro the portion of future US dollar which is not hedged (see "– Note 38: Financial Instruments");

#### Airbus

- The planning takes into account both the current market condition and Airbus production rate, and includes management's best estimates of the progressive increase in aircraft deliveries over the operative planning period.
- In the absence of long-term financial reference, expected cash flows generated beyond the planning horizon are considered through a terminal value.

#### **Airbus Helicopters**

- The planning takes into account the evolution of programmes based upon the current backlog and an assessment of order intake for platforms and services.
- In the absence of long-term financial reference, expected cash flows generated beyond the planning horizon are considered through a terminal value.
- Long-term commercial assumptions in respect of market share, deliveries and market value are based on the latest

### Airbus Defence and Space

- Overall the defence and space markets are expected to have a moderate growth during the period of the operative planning horizon.
- Business growth is underpinned by growing defence opportunities. Underlying performance is improved by focusing on project delivery, cost control and efficiency.

General economic data derived from external macroeconomic and financial studies have been used to derive the general key assumptions.

The operative planning also takes into account expenses and investments the Company has identified to progress towards its decarbonisation ambition.

In addition to these general planning assumptions, the following additional CGU specific assumptions, which represent management's current best assessment as of the date of these Consolidated Financial Statements, have been applied.

- The carrying value and planned cash flows of the CGU Airbus are materially influenced due to the significant hedge portfolio.
- Cash flows are discounted using a euro weighted pre-tax WACC of 14.1% (2021: 11%).

helicopter market forecast. The market is expected to be resilient due to existing mission segment diversity however, it is expected to remain a challenging environment due to persistent economic uncertainties lengthening the sales cycle in particular in parapublic and military due to budget allocation postponement or reduction and delayed growth of emerging markets especially in Asia.

- Cash flows are discounted using a euro weighted pre-tax WACC of 13.1% (2021: 9.3%).
- In the absence of long-term financial reference, expected cash flows generated beyond the planning horizon are considered through a terminal value.
- Cash flows are discounted using a euro weighted pre-tax WACC of 11.5% (2021: 8.3%).

02

# 21. Property, Plant and Equipment

**Property, plant and equipment** is valued at acquisition or manufacturing costs less accumulated depreciation and impairment losses. Items of property, plant and equipment are generally depreciated on a straight-line basis. The following useful lives are assumed:

Buildings	10 to 50 years
Site improvements	6 to 30 years
Technical equipment and machinery	2 to 20 years
Jigs and tools <sup>(1)</sup>	5 years
Other equipment, factory and office equipment	2 to 10 years

(1) If more appropriate, jigs and tools are depreciated using the number of production or similar units expected to be obtained from the tools (sum-of-the-units method).

Property, plant and equipment as of 31 December 2022 and 2021 comprises the following:

	3	1 December 2022		3	1 December 2021	
(In € million)	Gross amount	Depreciation / Impairment	Net book value	Gross amount	Depreciation / Impairment	Net book value
Land, leasehold improvements and buildings, including buildings on land owned by others	10,536	(5,539)	4,997	10,344	(5,324)	5,020
Technical equipment and machinery	21,982	(15,286)	6,696	23,697	(16,609)	7,088
Other equipment, factory and office equipment <sup>(1)</sup>	3,932	(3,107)	825	3,853	(3,013)	840
Construction in progress	2,241	0	2,241	1,890	0	1,890
Right-of-use assets <sup>(2)</sup>	2,578	(832)	1,746	2,486	(788)	1,698
Total	41,269	(24,764)	16,505	42,270	(25,734)	16,536

(1) Includes the net book value of aircraft under operating lease (see "- Note 28: Sales Financing Transactions").

(2) The net book value of Land and Buildings under Right-of-use assets amounts to €1,625 million.

### Net Book Value

(In € million)	Balance at 1 January 2022	Exchange differences	Additions	Changes in consolidation scope	Reclassi- fication	Disposals	Depreciation / Impairment	Balance at 31 December 2022
Land, leasehold improvements and buildings, including buildings on land owned by others	5,020	(20)	21	4	227	(21)	(234)	4,997
Technical equipment and machinery	7,088	10	310	2	942	(44)	(1,612)	6,696
Other equipment, factory and office equipment	840	10	299	6	62	(215)	(177)	825
Construction in progress	1,890	(5)	1,479	0	(1,123)	0	0	2,241
Right-of-use assets	1,698	33	308	0	(29)	(40)	(224)	1,746
Total	16,536	28	2,417	12	79	(320)	(2,247)	16,505

(In € million)	Balance at 1 January 2021	Exchange differences	Additions	Changes in consolidation scope	Reclassi- fications	Disposals	Depreciation / Impairment <sup>(1)</sup>	Balance at 31 December 2021
Land, leasehold improvements and buildings, including buildings on land owned by others	4,681	43	48	5	641	(71)	(327)	5,020
Technical equipment and machinery	7,068	106	225	1	1,038	(66)	(1,284)	7,088
Other equipment, factory and office equipment	811	14	150	2	66	(7)	(196)	840
Construction in progress	2,310	16	1,289	2	(1,678)	(49)	0	1,890
Right-of-use assets	1,804	59	240	0	(96)	(49)	(260)	1,698
Total	16,674	238	1,952	10	(29)	(242)	(2,067)	16,536

(1) Accelerated depreciation previously included in onerous contract provision has been offset with the release of the provision in the presentation of the Consolidated Statement of Cash Flows for the year ended 2021.

**Property, plant and equipment** decreased by €-31 million to €16,505 million (2021: €16,536 million). Property, plant and equipment include right-of-use assets for an amount of €1,746 million as of 31 December 2022 (2021: €1,698 million).

Following the launch failure of the two satellites Pléiades Neo 5 and 6 on 21 December 2022, the corresponding fixed assets were written-off for a total of €248 million and an impairment of €184 million has been recorded for the remaining Pléiades Neo assets value partly offset by the insurance receivable of €200 million, all recognised as of 31 December 2022 in other income and other expenses (see "- Note 15: Other Income and Other Expenses").

Based on management's best estimate, there is no impact on the useful life of Property, plant and equipment, considering the Company's journey towards sustainable aerospace, climate risks and current amortisation schemes over asset life (see "- Note 7: Climate Impacts").

For details on assets related to lease arrangements on sales financing, see "- Note 28: Sales Financing Transactions".

### Property, Plant and Equipment by Geographical Areas

	31 December			
(In € million)	2022	2021		
France	7,423	7,570		
Germany	4,124	4,185		
UK	1,433	1,604		
Spain	1,267	1,273		
Other countries	2,258	1,904		
Total	16,505	16,536		

#### The Company as lessee

The Company leases mainly real estate assets, cars and equipment (such as land, warehouses, storage facilities and offices).

Short-term leases and leases of low-value assets refer mainly to IT equipment (*e.g.* printers, laptops and mobile phones) and other equipment.

The Company incurred interest expense on lease liabilities of  $\in$ 31 million. The expense in relation to short-term and low-value assets is insignificant.

There are no significant variable lease payments included in the Company's lease arrangements.

The discount rate used to determine the right-of-use asset and the lease liability for each country and leased asset is calculated based on the incremental borrowing rate at inception of the lease. The Company calculated the rate applicable to each lease contract on the basis of the lease duration.

The maturity analysis of lease liabilities, based on contractual undiscounted cash flows is shown in "Note 38.1 – Financial Risk Management".

#### Real estate leases

The Company leases land and buildings mainly for its operational business warehouses including logistic facilities, offices, production halls and laboratories. The major leases are located in France, Germany, the US, Canada and China. As lease contracts are negotiated on an individual basis, lease terms contain a wide range of different terms and conditions. Leases are typically made for a fixed period of 3-25 years and may include extension, termination and other options, which provide operational flexibility to the Company.

#### Vehicle leases

The Company leases cars for management and other functions. Vehicle leases typically run for an average period of three years and do not provide renewal options.

#### Other leases

The Company also leases IT equipment, machinery and other equipment that combined are insignificant to the total leased asset portfolio.

#### **Off-Balance Sheet Commitments**

**Commitments related to property, plant and equipment** comprise contractual commitments for future capital expenditures and contractual commitments for purchases of "Land, leasehold improvements and buildings including buildings on land owned by others" (€1,144 million as of 31 December 2022, 2021: €598 million).

# 22. Other Investments and Other Long-Term Financial Assets

	31 December	
(In € million)	2022	2021
Other investments	2,641	2,511
Other long-term financial assets	1,549	1,490
Total non-current other investments and other long-term financial assets	4,190	4,001
Current portion of other long-term financial assets	665	537
Total	4,855	4,538

**Other investments** mainly comprise the Company's participations and include the remaining investment in Dassault Aviation (9.90%, 2021: 9.90%) amounting to €1,309 million at 31 December 2022 (2021: €786 million). It is partly offset by the decrease in fair value of other investments.

Other long-term financial assets and the current portion of other long-term financial assets include other loans in the amount of  $\notin 2,129$  million as of 31 December 2022 (2021:  $\notin 1,909$  million), and the sales financing activities in the form of finance lease receivables and loans from aircraft financing.

# 23. Contract Assets and Contract Liabilities, Trade Receivables and Trade Liabilities

**Contract assets** represent the Company's right to consideration in exchange for goods or services that the Company has transferred to a customer when that right is conditioned by something other than the passage of time (*e.g.* revenue recognised from the application of the PoC method before the Company has a right to invoice).

**Contract liabilities** represent the Company's obligation to transfer goods or services to a customer for which the Company has received consideration, or for which an amount of consideration is due from the customer (*e.g.* advance payments received).

**Net contract assets and contract liabilities** are determined for each contract separately. For serial contracts, contract liabilities are presented in current contract liabilities, if revenues are expected within the next twelve months or material expenses for the manufacturing process have already occurred. For long-term production contracts (e.g. governmental contracts such as A400M, Tiger, NH90), contract liabilities are classified as current when the relating inventories or receivables are expected to be recognised within the normal operating cycle of the long-term contract.

**Trade receivables** arise when the Company provides goods or services directly to a customer with no intention of trading the receivable. Trade receivables include claims arising from revenue recognition that are not yet settled by the debtor. Trade receivables are initially recognised at their transaction prices and are subsequently measured at amortised cost less any allowances for impairment. Gains and losses are recognised in the Consolidated Income Statement when the receivables are derecognised and impaired.

Impairment and allowances of trade receivables and contract assets are measured at an amount equal to the life-time expected loss as described in "- Note 38: Financial Instruments".

## Contract Assets, Contract Liabilities and Trade Receivables

Significant changes in contract assets and contract liabilities during the period are as follows:

	2022		2021	
- (In € million)	Contract assets	Contract liabilities	Contract assets	Contract liabilities
Revenue recognised that was included in the contract liability balance at 1 January	-	(23,494)	_	(19,311)
Increases due to cash received, excluding amounts recognised as revenue $^{\left( 1\right) }$	-	26,797	-	17,792
Transfers from contract assets recognised at 1 January	(2,798)	-	(5,765)	-
Increase as a result of changes in the measure of progress	3,034	-	6,045	-

(1) Including final payments received from customers and others parties in anticipation.

As of 31 December 2022, trade receivables amounting to €301 million (2021: €210 million) will mature after more than one year.

The respective movement in the allowance for expected credit losses in respect of trade receivables and contract assets during the period was as follows:

(In € million)	2022	2021
Allowance balance at 1 January	(363)	(306)
Utilisations / disposals and business combinations	56	47
Additions	(73)	(104)
Allowance balance at 31 December	(380)	(363)

#### **Trade Liabilities**

Trade liabilities of €13,261 million (2021: €9,693 million) increased by €+3,568 million, mainly driven by higher volume and payment terms increase linked to certain agreements reached with suppliers.

As of 31 December 2022, trade liabilities amounting to  $\notin$ 86 million (2021:  $\notin$ 89 million) will mature after more than one year.

# 24. Inventories

	31	31 December 2022			31 December 2021		
(In € million)	Gross amount	Write-down	Net book value	Gross amount	Write-down	Net book value	
Raw materials and manufacturing supplies	4,387	(643)	3,744	3,773	(705)	3,068	
Work in progress	20,484	(1,229)	19,255	19,553	(2,010)	17,542	
Finished goods and parts for resale	5,218	(1,060)	4,158	5,356	(800)	4,556	
Advance payments to suppliers	5,114	(69)	5,045	3,491	(119)	3,372	
Total	35,203	(3,001)	32,202	32,173	(3,634)	28,538	

**Inventories** of €32,202 million (2021: €28,538 million) increased by €+3,664 million. This is driven by Airbus (€+3,825 million), mainly reflecting the inventory build up to support ramp up. It also includes higher advance payments made to suppliers.

In 2022, write-downs of inventories in the amount of €-394 million (2021: €-655 million) are recognised in cost of

sales, whereas reversal of write-downs amounts to  $\notin$ 243 million (2021:  $\notin$ 459 million). At 31 December 2022,  $\notin$ 18,099 million of work in progress and  $\notin$ 4,015 million of finished goods and parts for resale were carried at net realisable value.

Inventories recognised as an expense during the period amount to  $\in$  35,710 million (2021:  $\in$  32,388 million).

# 25. Provisions, Contingent Assets and Contingent Liabilities

**Provisions** — The determination of provisions, *e.g.* for onerous contracts, programme-related provisions, warranty costs, restructuring measures and legal proceedings is based on best estimates.

In general, in the aerospace sector, the contractual and technical parameters considered for provision calculations are complex. Hence uncertainty exists with regard to the timing and amounts of expenses to be taken into account.

	31 De	ecember
(In € million)	2022	2021
Provisions for pensions	3,509	7,072
Other provisions	7,514	8,209
Total	11,023	15,281
thereof non-current portion	6,896	10,771
thereof current portion	4,127	4,510

As of 31 December 2022, **provisions for pensions** decreased by  $\in$ -3.6 billion. It mainly reflects the increase of the discount rates in Germany, France, Canada and the UK of  $\notin$ 7.8 billion, resulting from market volatility related mainly to the Ukraine crisis. It is partly offset by deteriorated performance of the asset market values for  $\notin$ 2.7 billion and increased inflation assumptions particularly in Germany and France for  $\notin$ 0.5 billion.

As a consequence of the increased discount rates a non-current asset of €0.6 billion has been accounted for to reflect the surplus in two pension funds in the UK, the Airbus

Section of the participation in BAE Systems Pension Scheme and the Company UK Pension Scheme (see "– Note 27: Other Assets and Other Liabilities").

Furthermore, due to the re-measurement of past service cost in the retirement obligation, a gain of  $\notin 0.4$  billion was recognised in the first quarter 2022.

**Other provisions** decreased mainly due to the decrease in provisions for onerous contracts due to the utilisation and net presentation of the A400M programme losses against inventories, the reduction in the A220 programme and the release of compliance-related provisions.

Movements in other provisions during the year were as follows:

(In € million)	Balance at 1 January 2022	Exchange differences	Increase from passage of time	Additions	Reclassification / Change in consolidated group	Used	Released	Balance at 31 December 2022
Onerous contracts	2,249	56	0	300	211	(945)	(63)	1,808
Outstanding costs	1,376	3	0	376	0	(283)	(98)	1,374
Aircraft financing risks <sup>(1)</sup>	17	1	0	0	0	(11)	(2)	5
Obligation from services and maintenance agreements	491	1	8	11	0	(53)	(74)	384
Warranties	372	5	(3)	99	12	(53)	(35)	397
Personnel-related provisions <sup>(2)</sup>	769	1	2	421	(25)	(364)	(61)	743
Litigation and claims <sup>(3)</sup>	728	2	0	156	(9)	(29)	(517)	331
Asset retirement	151	0	5	9	0	0	(18)	147
Other risks and charges	2,056	(4)	(6)	812	(8)	(395)	(130)	2,325
Total	8,209	65	6	2,184	181	(2,133)	(998)	7,514

(1) See "- Note 28: Sales Financing Transactions".

(2) See "- Note 31: Personnel-Related Provisions".

(3) See "- Note 39: Litigation and Claims".

**Provisions for onerous contracts** in 2022 mainly include the utilisation and net presentation of the A400M programme losses against inventories and the reduction in the A220 programme.

**Personnel-related provisions** include restructuring provisions and other personnel charges. For more details, see "– Note 31: Personnel-Related Provisions".

**Provisions for litigation and claims** decreased mainly due to the release of compliance-related provisions for an amount of  $\in 0.3$  billion.

**Contingent assets and contingent liabilities** – The Company is exposed to technical and commercial contingent obligations due to the nature of its businesses. To mitigate this exposure, the Company has subscribed a Global Aviation

Insurance Programme ("GAP"). Information required under IAS 37 "Provisions, Contingent Assets and Contingent Liabilities" is not disclosed if the Company concludes that disclosure can be expected to prejudice seriously its position in a dispute with other parties.

For other contingent liabilities, see "- Note 39: Litigation and Claims" and "- Note 13: Revenue and Gross Margin" (mainly A400M programme).

**Other commitments** include contractual guarantees and performance bonds to certain customers as well as commitments for future capital expenditures and amounts which may be payable to commercial intermediaries if future sales materialise.

# 26. Other Financial Assets and Other Financial Liabilities

### Other Financial Assets

	31 Dec	31 December		
(In € million)	2022	2021		
Positive fair values of derivative financial instruments (1)	753	664		
Others	28	27		
Total non-current other financial assets	781	691		
Receivables from related companies	1,104	803		
Positive fair values of derivative financial instruments (1)	1,141	341		
Others	297	307		
Total current other financial assets	2,542	1,451		
Total	3,323	2,142		

(1) See "- Note 38: Financial Instruments".

## Other Financial Liabilities

	31 Dec	ember
(In € million)	2022	2021
Liabilities for derivative financial instruments <sup>(1)</sup>	6,163	2,640
European Governments' refundable advances (2)	3,717	3,730
Others	237	192
Total non-current other financial liabilities	10,117	6,562
Liabilities for derivative financial instruments (1)	3,450	1,923
European Governments' refundable advances (2)	140	131
Liabilities to related companies	186	180
Others	297	298
Total current other financial liabilities	4,073	2,532
Total	14,190	9,094
thereof other financial liabilities due within 1 year	4,073	2,532

(1) See "- Note 38: Financial Instruments".

(2) Refundable advances from European Governments are provided to the Company to finance research and development activities for certain projects on a risk-sharing basis, *i.e.* they are repaid to the European Governments subject to the success of the project.

The total net fair value of derivative financial instruments decreased by  $\epsilon$ -4,161 million to  $\epsilon$ -7,719 million (2021:  $\epsilon$ -3,558 million) as a result of the strengthened US dollar *versus* the euro associated with the mark to market valuation of the hedge portfolio.

decreased by  $\in$ -4 million to  $\in$ 3,857 million (2021:  $\notin$ 3,861 million).

The allocation of European Governments' refundable advances between non-current and current presented in the Consolidated Financial Statements ended 31 December 2022 is based on the applicable contractual repayment dates.

In 2022, the European Governments' refundable advances

# 27. Other Assets and Other Liabilities

## Other Assets

	31 December		
(In € million)	2022	2021	
Cost to fulfil a contract	337	301	
Prepaid expenses	149	116	
Others	1,386	484 (1)	
Total non-current other assets	1,872	901	
Value added tax claims	1,732	1,183	
Cost to fulfil a contract	448	499	
Prepaid expenses	161	392	
Others	509	319	
Total current other assets	2,850	2,393	
Total	4,722	3,294	

(1) 2021 figures restated in accordance with 2022 presentation.

As of 31 December 2022, non-current other assets include  $\in$ 673 million of payments to be made to Airbus by suppliers after aircraft delivery (2021:  $\in$ 411 million). They are recorded as a reduction of cost of goods sold at the time of aircraft delivery. These future payments are discounted to reflect specific contractual terms and repayment profile.

As of 31 December 2022, a non-current asset of  $\in$ 0.6 billion has been accounted for to reflect the surplus in two pension funds in the UK as a consequence of the increased discount rates (see "– Note 25: Provisions").

## **Other Liabilities**

	31 Dece	31 December		
(In € million)	2022	2021		
Others	498	583		
Total non-current other liabilities	498	583		
Tax liabilities (excluding income tax)	1,082	771		
Others	2,721	2,761		
Total current other liabilities	3,803	3,532		
Total	4,301	4,115		
thereof other liabilities due within 1 year	3,803	3,532		

As of 31 December 2022, current other liabilities mainly comprise tax (excluding income tax) and personnel liabilities.

# 28. Sales Financing Transactions

**Sales financing** — With a view to facilitating aircraft sales for Airbus and Airbus Helicopters, the Company may enter into either on-balance sheet or off-balance sheet sales financing transactions.

**On-balance sheet transactions** where the Company is lessor are classified as operating leases, finance leases and loans, inventories and to a minor extent, equity investments:

- (i) operating leases Aircraft leased out under operating leases are included in property, plant and equipment at cost less accumulated depreciation (see "– Note 21: Property, Plant and Equipment"). Rental income from operating leases is recorded as revenue on a straight-line basis over the term of the lease;
- (ii) finance leases and loans When, pursuant to a financing transaction, substantially all the risks and rewards of ownership of the financed aircraft reside with a third party, the transaction is characterised as either a finance lease or a loan. In such instances, revenue from the sale of the aircraft are recorded upon delivery, while financial interest is recorded over time as financial income. The outstanding balance of principal is recorded on the Statement of Financial Position (on-balance sheet) in long-term financial assets, net of any accumulated impairments;
- (iii) inventories Second hand aircraft acquired as part of a commercial buyback transaction, returned to Airbus after a payment default or at the end of a lease agreement are classified as inventories held for resale if there is no subsequent lease agreement in force (see "- Note 24: Inventories").

**Off-balance sheet commitments** — Financing commitments are provided to the customer either as backstop commitments before delivery, asset value guarantees at delivery or counter guarantees:

- (i) backstop commitments are guarantees by Airbus, made when a customer-order is placed, to provide financing to the customer in the event that the customer fails to secure sufficient funding when payment becomes due under the order. Such commitments are not considered to be part of Gross Customer Financing Exposure as (i) the financing is not in place. (ii) commitments may be transferred in full or part to third parties prior to delivery, (iii) past experience suggests it is unlikely that all such proposed financings actually will be implemented and, (iv) Airbus retains the asset until the aircraft is delivered and does not incur an unusual risk in relation thereto. In order to mitigate customer credit risks for Airbus, such commitments typically contain financial conditions, such as condition precedents, which guaranteed parties must satisfy in order to benefit therefrom;
- (ii) asset value guarantees are guarantees whereby Airbus guarantees a portion of the value of an aircraft at a specific date after its delivery. Airbus considers the financial risks

associated with such guarantees to be acceptable, because (i) the guarantee only covers a tranche of the estimated future value of the aircraft, and its level is considered prudent in comparison to the estimated future value of each aircraft, and (ii) the exercise dates of outstanding asset value guarantees are distributed through 2031.

As of 31 December 2022, the nominal value of asset value guarantees considered as variable considerations under IFRS 15 provided to beneficiaries amounts to €247 million (2021: €381 million), excluding €9 million (2021: €9 million) where the risk is considered to be remote. The present value of the risk inherent in asset value guarantees where a settlement is being considered probable is fully provided for and included in the total of contract liabilities for an amount of €236 million (2021: €345 million) (see "– Note 23: Contract Assets, Contract Liabilities and Trade Receivables, and Trade Liabilities").

**Exposure** — In terms of risk management, the Company manages its gross exposure arising from its sales financing activities ("Gross Customer Financing Exposure") separately for (i) customer's credit risk and (ii) asset value risk.

Gross Customer Financing Exposure is the sum of (i) the book value of operating leases before impairment, (ii) the outstanding principal amount of finance leases or loans due before impairment, (iii) the guaranteed amounts under financial guarantees (iv) the book value of second hand aircraft for resale before impairment, and (v) the outstanding value of any other investment in sales financing structured entities before impairment. This Gross Customer Financing Exposure may differ from the value of related assets on the Company's Statement of Financial Position and related off-balance sheet contingent commitments, mainly because (i) assets are recorded in compliance with IFRS, but may relate to transactions that are financed on a limited recourse basis and (ii) the carrying amount of the assets on the Consolidated Statement of Financial Position may have been adjusted for impairment losses.

Gross Customer Financing Exposure amounts to US0.4 billion ( $\in 0.3$  billion) (2021: US0.5 billion ( $\in 0.4$  billion)).

**Net exposure** is the difference between Gross Customer Financing Exposure and the collateral value. Collateral value is assessed using a dynamic model based on the net present value of expected future receivables, expected proceeds from resale and potential cost of default. This valuation model yields results that are typically lower than residual value estimates by independent sources in order to allow for what management believes is its conservative assessment of market conditions and for repossession and transformation costs. The net exposure is provided for by way of impairment losses and other provisions. **Impairment losses and provisions** — For the purpose of measuring an impairment loss, each transaction is tested individually. Impairment losses relating to aircraft under operating lease and second hand aircraft for resale (included in inventory) are recognised for any excess of the aircraft's carrying amount over the higher of the aircraft's value in use and its fair value less cost to sell. Finance leases and loans are measured at fair value, based on the present value of estimated future cash flows (including cash flows expected to be derived from a sale of the aircraft). Under its provisioning policy for sales financing risk, Airbus and Airbus Helicopters record provisions as liabilities for estimated risk relating to off-balance sheet commitments.

**Security** — Sales financing transactions, including those that are structured through structured entities, are generally collateralised by the underlying aircraft. Additionally, the Company benefits from protective covenants and from security packages tailored according to the perceived risk and the legal environment.

The Company endeavours to limit its sales financing exposure by sharing its risk with third parties usually involving the creation of a structured entity. Apart from investor interest protection. interposing a structured entity offers advantages such as flexibility, bankruptcy remoteness, liability containment and facilitating sell-downs of the aircraft financed. An aircraft financing structured entity is typically funded on a non-recourse basis by a senior lender and one or more providers of subordinated financing. When the Company acts as a lender to such structured entities, it may take the role of the senior lender or the provider of subordinated loan. The Company consolidates an aircraft financing structured entity if it is exposed to the structured entity's variable returns and has the ability to direct the relevant remarketing activities. Otherwise, it recognises only its loan to the structured entity under other long-term financial assets. At 31 December 2022 the carrying amount of its loans from aircraft financing amounts to €49 million (2021: €77 million). This amount also represents the Company's maximum exposure to loss from its interest in unconsolidated aircraft financing structured entities.

### **On-Balance Sheet Operating and Finance Leases**

The **future minimum operating lease payments** (undiscounted) **due from customers** to be included in revenue, and the **future minimum lease payments** (undiscounted) **from investments in finance leases** to be received in settlement of the outstanding receivable at 31 December 2022 and 31 December 2021 are as follows:

(In € million)	Aircraft under operating lease	Finance lease receivables
Not later than one year	10	6
Later than one year and not later than five years	48	35
Later than five years	72	21
31 December 2022	130	62

(In € million)	Aircraft under operating lease	Finance lease receivables
Not later than one year	3	5
Later than one year and not later than five years	43	36
Later than five years	80	24
31 December 2021	126	65

## **Customer Financing Cash Flows**

Direct customer financing cash flows amount to €-146 million in 2022 (2021: €28 million).

## **Customer Financing Exposure**

The on-balance sheet assets relating to sales financing, the off-balance sheet commitments and the related financing exposure (not including asset value guarantees) as of 31 December 2022 and 2021 are as follows:

	31	December 2022	2	31 December 2021			
(In € million)	Airbus	Airbus Helicopters	Total	Airbus	Airbus Helicopters	Total	
Operating leases <sup>(1)</sup>	102	0	102	105	13	118	
Finance leases and loans	101	31	132	145	19	164	
Inventories	37	0	37	11	0	11	
Other investments	66	0	66	62	0	62	
On-balance sheet customer financing	306	31	337	323	32	355	
Off-balance sheet customer financing	6	2	8	41	26	67	
Gross Customer Financing Exposure	312	33	345	364	58	422	
Collateral values	(262)	(33)	(295)	(282)	(58)	(340)	
Net exposure	50	0	50	82	0	82	
Operating leases	0	0	0	(7)	0	(7)	
Finance leases and loans	(40)	0	(40)	(53)	0	(53)	
On-balance sheet commitments - inventories	(5)	0	(5)	(6)	0	(6)	
Off-balance sheet commitments - provisions (2)	(5)	0	(5)	(16)	0	(16)	
Asset impairments, fair value adjustments and provisions	(50)	0	(50)	(82)	0	(82)	

(1) For 2022 and 2021, depreciation amounts to €11 million and €1 million respectively and related accumulated depreciation is €14 million and €8 million respectively. (2) See "– Note 25: Provisions, Contingent Assets and Contingent Liabilities".

# 2.6 Employees Costs and Benefits

# 29. Number of Employees

	Airbus	Airbus Helicopters	Airbus Defence and Space	Consolidated Airbus
31 December 2022	79,134	20,803	34,330	134,267
31 December 2021	73,560	20,126	32,809	126,495

# 30. Personnel Expenses

(In € million)	2022	2021
Wages, salaries and social contributions	13,509	12,913
Net periodic pension cost <sup>(1)</sup>	136	356
Total	13,645	13,269

(1) See "- Note 32: Post-Employment Benefits".

In 2022, personnel expenses include €0.3 billion of exceptional premiums granted to Airbus employees in the context of elevated inflation.

# 31. Personnel-Related Provisions

Several German companies provide life-time working account models, being employee benefit plans with a promised return on contributions or notional contributions that qualify as **other long-term employee benefits** under IAS 19. The employees' periodical contributions into their life-time working accounts result in corresponding personnel expenses in that period, recognised in **other personnel charges**.

(In € million)	Balance at 1 January 2022	Exchange differences	Increase from passage of time	Additions	Reclassification / Change in consolidated group	Used	Released	Balance at 31 December 2022
Restructuring measures / pre-retirement part-time work	125	2	0	34	(6)	(55)	(9)	91
Other personnel charges	644	(1)	2	387	(19)	(309)	(52)	652
Total	769	1	2	421	(25)	(364)	(61)	743

# 32. Post-Employment Benefits

	31	1 December
(In € million)	2022	2021
Provisions for retirement plans	3,302	6,240
Provisions for deferred compensation	207	832
Retirement plans and similar obligations	3,509	7,072

In addition, as a consequence of the increased discount rates a non-current asset of  $\in$ 642 million has been accounted for to reflect the surplus in two pension funds in the UK, the Airbus Section of the participation in BAE Systems Pension Scheme and the Company UK Pension Scheme (see "– Note 27: Other Assets and Other Liabilities").

#### Plans description

When Company employees retire, they receive indemnities as stipulated in retirement agreements, in accordance with regulations and practices of the countries in which it operates.

Provision for deferred compensation represents obligations that arise if employees elect to convert part of their remuneration or bonus into an equivalent commitment for deferred compensation which is treated as a defined benefit post-employment plan.

**France** — The French pension system is operated on a "pay as you go" basis. Besides the basic pension from the French social security system, each employee is entitled to receive a complementary pension from defined contribution schemes AGIRC-ARRCO (*Association pour le régime de retraite complémentaire des salariés* and *Association générale des institutions de retraite des cadres*). Moreover, French law stipulates that employees are paid retirement indemnities in the form of lump sums on the basis of the length of service, which are considered as defined benefit obligations.

**Germany** — The Company has a pension plan (P3) for executive and non-executive employees in place. Under this plan, the employer provides contributions for the services rendered by the employees, which are dependent on their salaries in the respective service period. These contributions are converted into components which become part of the accrued pension liability at the end of the year. Total benefits are calculated as a career average over the entire period of service. Certain employees that are not covered by this plan receive retirement indemnities based on salary earned in the last year or on an average of the last three years of employment. For some executive employees, benefits are dependent on the final salary of the respective individual at the date of retirement and the time period served as an executive.

In 2018, Airbus introduced the new Airbus Pensions Plan ("APP") with security-linked benefits in Germany, which all new entrants after 1 January 2018 will join. Accordingly, the existing pension plan has been closed for new entrants. As of 1 January 2019, deferred compensation, which is financed by the employees, is offered exclusively in APP for all employees. In 2020 the Company transferred about half of the active population of the P3 plan into APP. With effect as of 1 January 2020 these employees will accrue future benefits under APP but not in P3 anymore. Benefits related to past service are not affected by this transfer.

Parts of the pension obligation in Germany are funded by assets invested in specific funding vehicles. Besides a relief fund (*"Unterstützungskasse"*), the Company has implemented a Contractual Trust Arrangement. The Contractual Trust Arrangement structure is that of a bilateral trust arrangement. Assets that are transferred to the relief fund and the Contractual Trust Arrangement qualify as plan assets under IAS 19.

In the trust arrangements between the trust and the participating companies a minimum funding requirement is stipulated for the portion of the obligation for deferred compensation, which is not protected by the pension guarantee association or Pensions-Sicherungs Verein in case of an insolvency of the subsidiaries concerned. Some portions of the obligation must be covered with securities in the same amount, while other portions must be covered by 115%.

**United Kingdom** – The Company UK Pension Scheme ("the Scheme") was implemented by Airbus Defence and Space Ltd., Stevenage (UK) as the principal employer. This plan comprises all eligible employees of Airbus Defence and Space Ltd. as well as all personnel, who were recruited by one of the Company subsidiaries located in the UK and participating in the scheme. The major part of the obligation is funded by scheme assets due to contributions of the participating companies. The Scheme is a registered pension scheme under the Finance Act 2004. The trustee's only formal funding objective is the statutory funding objective under the Pensions Act part 3 2004, which is to have sufficient and appropriate assets to cover the Scheme's obligations. Since 1 November 2013, this plan is generally closed for joiners, who participate in a separate defined contribution plan.

Moreover, the Company participates in the UK in several funded trustee-administered pension plans for both executive and non-executive employees with BAE Systems being the principal employer. The Company's most significant investments in terms of employees participating in these BAE Systems UK pension plans is Airbus Operations Ltd. Participating Airbus Operations Ltd. employees have continued to remain members in the BAE Systems UK pension plans due to the UK pension agreement between the Company and BAE Systems and a change in the UK pensions legislation enacted in April 2006.

For the most significant of these BAE Systems Pension Schemes, the Main Scheme, BAE Systems, the Company and the scheme Trustees agreed on a sectionalisation, which was implemented on 1 April 2016. Although BAE Systems remains the only principal employer of the Scheme, the Company has obtained powers in relation to its section which are the same as if it were the principal employer.

Based on the funding situation of the respective pension schemes, the pension plan trustees determine the contribution rates to be paid by the participating employers to adequately fund the schemes. The different UK pension plans in which the Company investments participate are currently underfunded. Airbus Operations Ltd. (for its section of the Main Scheme) and BAE Systems (for the other schemes) have agreed with the trustees various measures designed to make good the underfunding. These include (i) regular contribution payments for active employees well above such which would prevail for funded plans and (ii) extra employers' contributions.

In the event that an employer who participates in the BAE Systems pension schemes fails or cannot be compelled to fulfil its obligations as a participating employer, the remaining participating employers are obliged to collectively take on its obligations.

The Company considers the likelihood of this event as remote. However, for the Main Scheme the Company considers that its obligation is in principle limited to that related to its section. In addition, the Company has two guarantees to cover its obligation towards the Scheme and the BAE Systems pension schemes. To mitigate its exposure, the first guarantee covers an amount up to GBP 1.25 billion for an unlimited period of time while the second one covers an uncapped amount terminating in 2046, respectively for the Scheme and the BAE Systems Pension Schemes.

**Canada** — Airbus Canada Limited Partnership sponsors defined benefit plans for its salaried, hourly and executive employees. In 2020, Airbus acquired Stelia Aeronautics Saint-Laurent Inc. which sponsors a defined benefit plan for its salaried and hourly employees.

#### Actuarial risks for the Company

The Defined Benefit Obligation ("DBO") exposes the Company to actuarial risks, including mainly the following ones:

**Market price risk** — The return on plan assets is assumed to be the discount rate derived from AA-rated corporate bonds. If the actual return rate of plan assets is lower than the applied discount rate, the net liability increases accordingly. Moreover, the market values of the plan assets are subject to volatility, which also impacts the net liability.

**Interest rate risk** — The level of the DBO is significantly impacted by the applied discount rate. The low interest rates in recent years, particular in the euro-denominated market environment, lead to a relatively high net pension liability. If there is again a decline in returns of corporate bonds, the DBO will increase in future periods, which might only be offset

partially by the positive development of market values of those corporate bonds included in plan assets. Generally, the pension obligation is sensitive to movements in the interest rate leading to volatile results in the valuation.

**Inflation risk** — The pension liabilities can be sensitive to movements in the inflation rate, whereby a higher inflation rate could lead to an increasing liability. Since some pension plans are directly related to salaries, increases in compensations could result in increasing pension obligations. For the deferred compensation plan P3, which is financed by the employees a fixed interest rate has been agreed.

**Longevity risk** — The pension liabilities are sensitive to the life expectancy of its members. Rising life expectancies lead to an increase in the valuation of the DBO.

#### Main average assumptions

The weighted average assumptions used in calculating the actuarial values of the most significant retirement plans as of 31 December 2022 are as follows:

(Rate in %)					Pension	plans in				
	Gerr	Germany France			UK		Participation in BAE Systems Pension Scheme in the UK		Canada	
	2022	2021	2022	2021	2022	2021	2022	2021	2022	2021
Discount rate	3.6	1.1	3.7	1.0	4.8	2.0	5.0	1.9	5.3	3.3
Rate of compensation increase	3.4	2.8	3.0	2.5	3.3	3.3	3.4	3.1	3.0	2.9
Rate of pension increase	2.4	1.7	2.1	1.6	3.0	3.0	3.1	3.1	2.0	2.0
Inflation rate	2.4	1.7	2.1	1.6	3.2	3.2	3.3	3.2	2.0	2.0

**Discount rate** — For Germany and France, the Company derives the discount rate used to determine the DBO from yields on high quality corporate bonds with an AA rating. The determination of the discount rate is based on the iBoxx  $\in$  Corporates AA bond data and uses the granularity of single bond data in order to receive more market information from the given bond index. The discount rate for the estimated duration of the respective pension plan is then extrapolated along the yield curve. In the UK, it is determined with reference to the full yield curve of AA-rated sterling-denominated corporate bonds of varying maturities. The salary increase rates are based on long-term expectations of the respective employers, derived

from the assumed inflation rate and adjusted by promotional or productivity scales.

 $\pmb{\textit{Rate of pension increase}}$  — Rates for pension payment increases are derived from the respective inflation rate for the plan.

**Inflation rates** — Inflation rate for German and French plans corresponds to the expected long term increase in cost of living. In the UK, the inflation assumptions are derived by reference to the difference between the yields on index-linked and fixed-interest long-term government bonds.

**Mortality tables** — For the calculation of the German pension obligation, the "2018 G" mortality tables (generation tables) as developed by Professor Dr. Klaus Heubeck are applied, while the disability rates of the Heubeck Tables have been reduced to 30%, to align with actual observation.

For the UK schemes, the Self-Administered Pensions S2 mortality tables based on year of birth (as published by the Institute of Actuaries) is used in conjunction with the results of an investigation into the actual mortality experience of scheme members. In France, Institute for French Statistics ("INSEE") tables are applied.

#### Provision for retirement and deferred compensation plans

The development of the provision for retirement and deferred compensation plans is set out below:

		DBO			Plan assets		
(In € million)	Pension plans of the Company	Participation in BAE Systems Pension Scheme in the UK	Total	Pension plans of the Company	Participation in BAE Systems Pension Scheme in the UK	Total	Total provisions
Balance at 1 January 2021	18,778	4,370	23,148	(9,896)	(3,272)	(13,168)	9,980
Service cost (including past service cost)	225	66	291	0	0	0	291
Interest cost and income	118	61	179	(69)	(45)	(114)	65
Remeasurements: actuarial (gains) and losses arising from							
changes in demographic assumptions	48	(6)	42	0	0	0	42
changes in financial assumptions	(1,378)	(75)	(1,453)	0	0	0	(1,453)
changes in experience adjustments	95	44	139	0	0	0	139
plan assets	0	0	0	(954)	(387)	(1,341)	(1,341)
Changes in consolidation, transfers and others	(12)	0	(12)	(14)	0	(14)	(26)
Benefits paid	(455)	(167)	(622)	156	167	323	(299)
Contributions by employer and other plan participants	117	1	118	(442)	(97)	(539)	(421)
Foreign currency translation adjustments	163	304	467	(134)	(238)	(372)	95
Balance at 31 December 2021	17,699	4,598	22,297	(11,353)	(3,872)	(15,225)	7,072
Service cost (including past service cost)	(25)	72	47	0	0	0	47
Interest cost and income	217	85	302	(141)	(72)	(213)	89
Remeasurements: actuarial (gains) and losses arising from							
changes in demographic assumptions	141	(3)	138	0	0	0	138
changes in financial assumptions	(5,246)	(2,056)	(7,302)	0	0	0	(7,302)
changes in experience adjustments	613	370	983	0	0	0	983
plan assets	0	0	0	1,911	740	2,651	2,651
Changes in consolidation, transfers and others	(34)	0	(34)	9	0	9	(25)
Benefits paid	(442)	(121)	(563)	159	121	280	(283)
Contributions by employer and other plan participants	80	1	81	(348)	(254)	(602)	(521)
Foreign currency translation adjustments	(67)	(178)	(245)	80	183	263	18
Balance at 31 December 2022	12,936	2,768	15,704	(9,683)	(3,154)	(12,837)	2,867

The figures shown in the table include the surplus in two pension funds in the UK, resulting from a defined benefit obligation and assets of €3,867 million and €4,509 million that have been accounted as a non-current asset.

In the figures shown in the table, amounts of  $\in$ 1,715 million and  $\in$ 1,508 million are included for the defined benefit obligation and plan assets for deferred compensation plans in Germany (2021:  $\in$ 2,503 million and  $\in$ 1,682 million).

The past service cost included in the service cost amounts to  $\notin$ -400 million and  $\notin$ -228 million as of 31 December 2022 and 2021, respectively. The employer contributions amount to  $\notin$ 595 million and  $\notin$ 6 million for other plan participants as of 31 December 2022 (2021:  $\notin$ 533 million and  $\notin$ 6 million respectively).

Additionally, the Company considers liabilities for lump sum payments (one-off payment or lump sum instalments) under the German P3 and APP pension arrangements in the total amount of  $\in$ 183 million and  $\in$ 172 million as of 31 December 2022 and 2021, respectively.

The funding of the plans is as follows:

		31 Decemb	ber	
	202	22	202	21
(In € million)	DBO	Plan assets	DBO	Plan assets
Unfunded pension plans	873	0	1,406	0
Funded pension plans (partial)	14,831	(12,837)	20,891	(15,225)
Total	15,704	(12,837)	22,297	(15,225)

As of 31 December 2022, **provisions for pensions** decreased by  $\in$ -3.6 billion. It mainly reflects the increase of the discount rates in Germany, France, Canada and the UK of  $\notin$ 7.8 billion, resulting from market volatility related mainly to the Ukraine crisis. It is partly offset by deteriorated performance of the asset market values for  $\notin$ 2.7 billion and increased inflation assumptions particularly in Germany and France for  $\notin$ 0.5 billion.

Furthermore, due to the re-measurement of past service cost in the retirement obligation, a gain of  $\in 0.4$  billion was recognised in the first quarter 2022.

In 2022, contributions for retirement and deferred compensation plans amount to  $\in$ 601 million. This mainly consists of:

- payments made to the pension and deferred compensation plans of the Company of €342 million (2021: €667 million), mainly relating to the Contractual Trust Arrangement in Germany of €171 million (2021: €431 million), the relief fund in Germany of €99 million (2021: €0 million) and the Company UK scheme of €57 million (2021: €224 million);
- payments made to the participation in BAE Systems Pension Scheme in the UK of €254 million (2021: €96 million).

Contributions of approximately €700 million are expected to be made in 2023.

The weighted average duration of the DBO for retirement plans and deferred compensation is 15 years at 31 December 2022 (31 December 2021: 18 years).

## Pension obligations by countries and type of beneficiaries

The split of the DBO for retirement plans and deferred compensation between active, deferred and pensioner members for the most significant plans is as follows:

	Active	Deferred	Pensioner
Germany	43%	10%	47%
France	99%	0%	1%
UK	63%	16%	21%
Participation in BAE System Pension Scheme (Main Scheme)	35%	15%	50%
Canada	82%	2%	16%

## Pension obligations by countries and type of plans

The split of the present value of DBO for retirement plans and deferred compensation for the most significant plans is as follows:

	Present	Present value of DBO		assets
	Retirement plans	Deferred Compensation plans	Retirement plans	Deferred Compensation plans
Germany	83%	17%	81%	19%
France	100%	0%	100%	0%
UK	100%	0%	100%	0%
Participation in BAE System Pension Scheme (Main Scheme)	100%	0%	100%	0%
Canada	100%	0%	100%	0%

### Pension obligations sensitivity to main assumptions

The following table shows how the present value of the DBO of retirement plans and deferred compensation would have been influenced by changes in the actuarial assumptions as set out for 31 December 2022:

	Change in actuarial assumptions	Impact on D		
		Change at 31 De		
	_	2022	2021	
Present value of the DBO		15,704	22,297	
Discount rate	Increase by 0.5%-point	(1,051)	(1,899)	
	Decrease by 0.5%-point	1,178	2,187	
Rate of compensation increase	Increase by 0.25%-point	84	168	
hate of compensation increase	Decrease by 0.25%-point	(80)	(160)	
Rate of pension increase	Increase by 0.25%-point	259	438	
hate of pension increase	Decrease by 0.25%-point	(250)	(420)	
Life expectancy	Increase by one year	366	654	

Sensitivities are calculated based on the same method (present value of the DBO calculated with the projected unit credit method) as applied when calculating the post-employment benefit obligations. The sensitivity analyses are based on a change of one assumption while holding all other assumptions constant. This is unlikely to occur in practice and changes of more than one assumption may be correlated leading to different impacts on the DBO than disclosed above. If the assumptions change at a different level, the effect on the DBO is not necessarily in a linear relation.

## Plan assets allocation

		2022			2021	
(In € million)	Quoted prices	Unquoted prices	Total	Quoted prices	Unquoted prices	Total
Equity securities						
Europe	565	0	565	1,539	0	1,539
Rest of the world	128	0	128	408	0	408
Emerging markets	417	0	417	561	0	561
Global	1,959	898	2,857	2,896	693	3,589
Bonds						
Corporates	2,502	1,114	3,616	3,125	283	3,408
Governments	2,370	0	2,370	2,393	0	2,393
Pooled investments vehicles	725	0	725	328	0	328
Commodities	0	0	0	0	0	0
Hedge funds	0	0	0	0	459	459
Derivatives	0	(278)	(278)	0	(71)	(71)
Property	0	767	767	0	723	723
Cash and money market funds	202	144	346	344	263	607
Others	0	1,324	1,324	0	1,281	1,281
Balance at 31 December	8,868	3,969	12,837	11,594	3,631	15,225

The fair value of the plan assets for retirement plans and deferred compensation can be allocated to the following classes:

The majority of funded plans apply broadly an asset-liability matching framework. The strategic asset allocation of the plans takes into account the characteristics of the underlying obligations. Investments are widely diversified, such that the failure of any single investment would not have a material impact on the overall level of assets. A large portion of assets in 2022 consists of fixed income and equity instruments, although the Company also invests in property, commodities and hedge funds. The Company reassesses the characteristics of the pension obligations from time to time or as required by the applicable regulation or governance framework. This typically triggers a subsequent review of the strategic asset allocation.

## Provisions by countries

The amount recorded as provision for retirement and deferred compensation plans can be allocated to the countries as follows:

	Pen	ision plans o	f the Compa	ny	Participation in BAE Systems	
(In € million)	Germany	France	UK	Canada	Pension Scheme in the UK	Total
DBO	10,157	1,243	1,100	436	2,768	15,704
Plan assets	7,957	19	1,356	351	3,154	12,837
Recognised at 31 December 2022	2,200	1,224	(256)	85	(386)	2,867
DBO	13,330	1,941	1,858	570	4,598	22,297
Plan assets	9,063	21	1,858	411	3,872	15,225
Recognised at 31 December 2021	4,267	1,920	0	159	726	7,072

#### Contributions to defined contribution plans

Employer's contribution to state and private pension plans, mainly in Germany and France, are to be considered as defined contribution plans. Contributions in 2022 amounted to €894 million (2021: €859 million).

# 33. Share-based Payment

Share-based compensation — Since 2016, the Company operates a **Performance Units and Performance Shares Plan**. Performance Units qualify as a cash-settled share based payment plan under IFRS 2 and Performance Shares qualify as an **equity-settled share-based payment plan** under IFRS 2.

Since 2021, the Company operates only a Performance Shares Plan.

Plans granting Restricted Units, Performance Units and/or Performance Shares are also mentioned as "LTIP" in the following notes.

Since 2018, the Company operates also exceptional grants of Performance and Restricted Units as well as Performance and Restricted Shares under an Equity Pool. Such exceptional grants are validated by specific resolutions from the Board of Directors and qualify as cash-settled or equity-settled share-based payment plans under IFRS 2. Accounting principles and methodology are the ones applied for LTIP as described below.

For cash-settled plans, provisions for associated services received are measured at fair value by multiplying the number of units expected to vest with the fair value of one LTIP unit at the end of each reporting period, taking into account the extent to which the employees have rendered service to date.

Changes of the fair value are recognised as personnel expenses of the period, leading to a re-measurement of the provision. The fair value of Performance Units is re-measured at each closing date as far as they are not paid.

For equity-settled plans, compensation expense is measured at the grant date at the fair value by multiplying the number of shares expected to vest by the fair value of one LTIP share taking into account the extent to which the employees have rendered service to date. The compensation expense is accounting for over the vesting period of each LTIP equity-settled plans.

The fair value of each LTIP share (equity or cash-settled plans) is determined using a forward pricing model and is based on publicly available risk free rate, volatility and dividend rate.

Besides the equity-settled plans described above, the **Employee Share Ownership Plan ("ESOP")** is an additional equity-settled share-based payment plan. Under this plan, the Company offers its employees Airbus SE shares at fair value matched with a number of free shares based on a determining ratio. The fair value of shares provided is reflected as personnel expenses in the Company's Consolidated Income Statement with a corresponding increase in equity.

#### 33.1 LTIP

The Company hedges the share price risk inherent in the cash-settled LTIP units by entering into equity swaps where the reference price is based on the Airbus SE share price. To the extent that cash-settled LTIP units are hedged, compensation expense recognised for these units will effectively reflect the reference price fixed under the equity swaps. In order to avoid any dilution of its current shareholders out of equity-settled LTIP units, the Company used to perform share buybacks to meet its obligations to its employees, following the decisions of the Board of Directors and approval of the Annual General Meeting ("AGM").

In 2022, compensation expenses for LTIPs (incl. Equity Pool) including the effect of the equity swaps amounted to

€49 million (2021: €36 million), among which €21 million for cash-settled plans (2021: €23 million) and €28 million for equity-settled plans (2021: €13 million).

As of 31 December 2022, provisions of €57 million (2021: €55 million) relating to LTIP units (cash-settled) have been accounted for.

The lifetime of the Performance Units as well as Performance Shares is contractually fixed (see the description of the respective tranche in the following table). For the units, the measurement is next to other market data, mainly affected by the share price as of the end of the reporting period ( $\in$ 111.02 as of 31 December 2022) and the lifetime of the units.

The fair value of units and shares granted in the frame of the LTIP 2022 plan is as follows:

Expected vesting date (In € per unit / share granted)	Fair value of Performance Shares
May 2026 - Performance Shares	110.85

	LTIP 2	017 <sup>(7)</sup>	LTIP 2	018 <sup>(8)</sup>	LTIP 2	019 <sup>(9)</sup>	LTIP	2020	LTIP 2021	LTIP 2022
Grant date <sup>(1)</sup>	30 Octo	ber 2017	30 Octo	ber 2018	29 Octo	ber 2019	28 Octo	oer 2020	15 December 2021	14 December 2022
Performance Units and Performance Shares Plan										
Units	Units	Shares	Units	Shares	Units	Shares	Units	Shares	Shares	Shares
Number of units/ shares granted <sup>(2)</sup>	421,638	425,702	278,376	281,181	247,508	247,508	420,004	420,004	520,870	649,373
Fair value at grant date <sup>(3)</sup>	74.83 / 71.69	76.76	84.09 / 83.28	85.01	112.83 / 108.44	112.92	51.04 / 46.98	55.49	89.83	110.85
Fair Value of performance units as of 31 December 2022 <sup>(3)</sup>	0	_	108.79	_	108.77 / 105.94	_	108.77 / 105.94	_	-	-
Number of units/ shares granted through Equity Pool <sup>(4)</sup>	1,898	1,898	6,964	6,964	4,343	4,252	1,224	1,224	7,438	1,348
Number of units/ sharesoutstanding <sup>(5)</sup>	0	0	64,147	0	114,075	115,134	401,527	401,527	522,932	650,721
Total number of eligible beneficiaries		1,601		1,626		1,576		1,602	1,782	1,574
Vesting conditions		of the	Group at th	e respectiv	e vesting da	ates and up	on achiever	nent of mid-	still employed by a co term business perform e date of delivery for sl	nance.
Limited Share price per unit at vesting dates to <sup>(6)</sup>	€147.62	-	€213.88	-	€244.12	-	€136.08	-	-	-
Vesting dates	50% each expected: in June 2021 in June 2022	100% expected in May 2021	50% each expected: in June 2022 in June 2023	100% expected in May 2022	50% each expected: in June 2023 in June 2024	100% expected in May 2023	50% each expected: in June 2024 in June 2025	100% expected in May 2024	100% expected in May 2025	100% expected in May 2026
Number of vested units/shares	192,010	194,975	66,714	132,120	0	0	0	0	0	0

The principal characteristics of the LTIPs as at 31 December 2022 are summarised below:

(1) Date, when the vesting conditions were determined.

(2) Based on 100% target performance achievement. A minimum of 50% of Performance Units will vest; 100% in case of on-target performance achievement; up to a maximum of 150% in case of overachievement of performance criteria. In case of absolute negative results (cumulative EBIT of the Company) during the performance period, the Board of Directors can decide to review the vesting of the Performance Units including the 50% portion which is not subject to performance conditions (additional vesting condition).

(3) Values are provided for units corresponding per vesting date.

(4) Mirroring the respective plan rules and regulations, but granted at a different date based on specific Board of Directors' resolutions.

(5) Including shares granted through the Equity Pool, if applicable.

(6) Corresponds to 200% of the respective reference share price. Overall, the pay-out for Performance Units is limited to a total amount of 250% of the units originally granted, each valued with the respective reference share price of €73.81 (for LTIP 2017), €106.94 (for LTIP 2018), €122.06 (for LTIP 2019), €68.04 (for LTIP 2020).

(7) Based on performance achievement of 50% for Performance Units under LTIP 2017.

(8) Based on performance achievement of 50% for Performance Units under LTIP 2018.

(9) Based on performance achievement of 50% for Performance Units under LTIP 2019.

Additionally, the Board of Directors approved in 2022 the exceptional grant of 1,836 Restricted Units and 47,035 Restricted Shares (2021: 1,354 Units and 10,725 Shares) under the Equity Pool with an average fair value of €102.64. 4,826 Units and 2,165 Shares have vested in 2022 (2021: 2,017 Units and 3,578 Shares). The number of units granted under the Equity Pool and outstanding as of 31 December 2022 is 1,836 Units and 56,857 Shares (2021: 6,086 Units and 13,247 Shares).

#### 33.2 ESOP

In 2022 and 2021, the Board of Directors approved a new ESOP scheme. Eligible employees were able to purchase a fixed number of previously unissued shares at fair market value (5, 10, 15, 30, 60 or 100 shares in 2022, 5, 15, 30, 50 or 100 shares in 2021). The Company matched each fixed number of shares with a number of the Company free shares based on a determined ratio (5, 9, 12, 20, 35 and 55 free shares, respectively in 2022, *versus* 4, 7, 10, 13 and 25 free shares, respectively in 2021). During a custody period of at least one year, employees are restricted from selling the shares, but have the right to receive all dividends paid. Employees who directly purchased the Airbus SE shares have, in addition, the ability to vote at the Annual Shareholder Meetings. The subscription price was equal to the closing price at the Paris

stock exchange on 16 March 2022 (2021: 17 February 2021) and amounted to €106.82 (2021: €93.90). Investing through a mutual fund led to a price which corresponds to the average price at the Paris stock exchange during the 20 trading days immediately preceding 16 February 2022 (2021: 17 February 2021), resulting in a price of €114.01 (2021: €89.52).

In 2022, the Company issued and sold 1,296,252 ordinary shares (2021: 1,442,645) with a nominal value of  $\notin$  1.00 each.

In 2022, the Company issued and distributed 824,793 matching ordinary shares (2021: 491,775) with a nominal value of  $\notin$ 1.00 each. Compensation expense (excluding social security contributions) of  $\notin$ 82 million (2021:  $\notin$ 49 million) was recognised in connection with ESOP in 2022.

# 34. Remuneration

#### 34.1 Remuneration – Executive Committee

The Company's key management personnel consists of Members of the Executive Committee and Non-Executive Board Members. The Chief Executive Officer ("CEO"), who chairs the Executive Committee, is the sole Executive Board Member. The annual remuneration and related compensation costs of the key management personnel as expensed in the respective year can be summarised as follows:

(In € million)	2022	2021
Executive Committee, including Executive Board Member		
Salaries and other short-term benefits (including bonuses)	19.4	19.5
Post-employment benefit costs	4.0	5.2
Share-based remuneration ("LTIP award", including associated hedge result)	4.1	3.4
Termination benefits <sup>(1)</sup>	0	6.1
Other benefits	0.3	0.4
Social charges <sup>(2)</sup>	6.0	4.6
Non-Executive Board Members		
Short-term benefits (including social charges)	2.3	2.0
Total expense recognised	36.1	41.2

(1) 2021 termination benefits include the termination benefits related to the year 2021.

(2) Costs of benefits provided through applicable mandatory collective and social security plans are accounted for among social charges.

#### Salaries and Other Short-Term Benefits (Including Bonuses)

The amount of bonuses is based on estimated performance achievement as at the balance sheet date and difference between previous year estimation and actual pay-out in the current year. Outstanding short-term benefits (bonuses) at year-end 2022 for Executive Committee Members based on estimated performance achievement at year-end was €10.2 million (2021: €11.4 million).

In order to support the Company's target of reducing its Scope 1 and 2 carbon emissions by 63% by 2030, the Board of Directors decided to translate this ambition into a concrete objective and include the  $CO_2$  reduction target in the collective variable remuneration of the CEO and all executives.

#### Post-Employment and Other Long-Term Benefits

The post-employment and other long-term benefits defined obligation for the Executive Committee, including the CEO, amounted to €16.7 million at 31 December 2022 (2021: €25.6 million). The disclosed post-employment and other long-term benefits reflect the total outstanding balance for all Executive Committee Members in charge at the end of the respective balance sheet date.

#### Share-Based Remuneration ("LTIP Award")

The share-based payment expenses result from not yet forfeited units and shares granted to the Executive Committee Members under the Company's LTIP which are re-measured at fair value according to the methodology described in Note 33.

In 2022, the Members of the Executive Committee were granted 70,562 Performance Shares (2021: 66,575). For LTIP 2022, the respective fair value of these Shares at grant date was  $\in$ 8.8 million (2021:  $\in$ 6.5 million for both Performance Shares and Performance Units). As of 31 December 2022, provisions of  $\in$ 5.4 million (2021:  $\in$ 5.4 million) relating to LTIP have been recognised. The total number of outstanding Performance Units and Performance Shares granted to the current Members of the Executive Committee amounted to 81,183 and 206,211 respectively at 31 December 2022 (2021: 91,180 Performance Units and 152,967 Performance Shares).

#### **Termination Benefits**

The following benefits apply to Executive Committee Members, except the CEO.

In the case of contract termination, the Executive Committee Members are entitled to an indemnity equal to 1.5 times the Total Target Remuneration (defined as Base Salary and target Annual Variable Remuneration) with respect to applicable local legal requirements, if any.

This will not apply if the Executive Committee mandate is terminated for cause, in case of dismissal, if the Executive Committee Member resigns or has reached retirement age.

The Executive Committee Members' contract includes a non-compete clause which applies for a minimum of one year and can be extended at the Company's initiative for a further year. The Board of Directors has the discretion to waive or invoke the extension of the non-compete clause when legally or contractually possible. The compensation for each year that the non-compete clause applies is equal to 50% of the last Total Annual Remuneration (defined as Base Salary and Annual Variable Remuneration most recently paid) with respect to applicable local legal requirements, if any.

Past LTIP awards may be maintained in full or prorated, in such cases as in case of retirement or if a mandate is not renewed by the Company without cause, pro rata being based on the presence in the Company during performance periods. The vesting of past LTIP awards follows the plans' rules and regulations and is not accelerated in any case. LTIP awards are forfeited for Executives who leave the Company on their own initiative, but this is subject to review by the Board of Directors.

The termination benefits include assumptions about all effective, known or planned terminations to date.

#### Other Benefits

Other benefits include expenses for Executive Committee Members' medical, death and disability coverage, company car and other usual facilities as applicable.

## 34.2 Remuneration – CEO

The annual remuneration and related compensation costs of the CEO as expensed in the respective year can be summarised as follows:

(In €)	2022	2021
Base salary	1,485,000	1,350,000
Annual variable pay	2,008,800	22,247,750
Post-employment benefit costs	1,385,222	1,138,794
Share-based remuneration ("LTIP award") (1)	1,082,668	822,906
Termination benefits	0	0
Other benefits	32,734	32,479
Social charges <sup>(2)</sup>	1,357,922	1,089,385

(1) Expense related to share-based payment plans as recognised in the annual period (service period) including the result from the hedge of cash-settled share-based payment (see "- Note 33: Share-Based Payment").

(2) Social charges depends on the applicable regulation to the CEO. In France, social charges comprise benefits accrued through mandatory collective and state plans such as pension, death and disability or medical coverage.

#### Annual Variable Pay

The annual variable pay is based on estimated performance achievement as at the balance sheet date and difference between the previous year's estimation and actual pay-out in the current year.

#### Post-Employment Benefit Costs

Post-employment benefit costs relate to the aggregated amount of current service and interest costs for defined benefit plan and company cost for contributions base plans.

Following the Board decision approved in the AGM 2020, the CEO pension rights are accrued through a defined contributions plan from 1 January 2020, which coexists with the former defined benefit pension plan.

The accrued pension rights under the former defined benefit plan have been frozen at the end of 2019 and remain unvested until the retirement date of the CEO. The pension rights arising from the Company's defined contribution plan are deducted from the frozen defined pension rights.

As of 31 December 2022, the defined benefit obligation related to the frozen defined benefit commitment amounts to  $\in$ 6,895,263 (2021:  $\in$ 9,048,433). This obligation has been accrued in the 2022 Consolidated Financial Statements and will be updated annually up to the retirement date of the CEO considering additional service cost and future changes on economic assumptions or other factors like salary increase.

For the fiscal year 2022, the cost related to the CEO's pension rights accrued under Company's plans during the year represented an expense of €1,385,222 (2021: €1,138,794).

The annual cost of pension rights accrued under applicable mandatory collective and state pension plans are accounted for among social charges.

#### Share-based Remuneration

The table below gives an overview of the interests of the CEO, under the various LTIPs of the Company:

Granted Date	LTIP 2017 <sup>(1)</sup>	LTIP 2018 <sup>(1)</sup>	LTIP 2019	LTIP 2020	LTIP 2021	LTIP 2022
Performance Units and Shares	8,808	8,416	11,060	19,840	12,121	14,115
Revaluation	50%	50%	50%	100%	100%	100%
Performance Units and Shares revalued	4,404	4,208	5,531	19,840	12,121	14,115
Vested in 2022						
in cash	1,101	1,052	0	0	0	0
in shares	0	2,104	0	0	0	0
Outstanding 2022						
in cash	0	1,052	2,766	9,920	0	0
in shares	0	0	2,765	9,920	12,121	14,115
Vesting schedule						
Cash-settled units		For v	esting dates, see '	"– Note 33.1: LTIF	)"	
Equity-settled units	May 2021	May 2022	May 2023	May 2024	May 2025	May 2026

(1) 2017 and 2018 awards were granted before the appointment of the CEO and could vest during the CEO's mandate.

Vesting of all Performance Units and Performance Shares granted to the CEO is subject to performance conditions.

As of 31 December 2022, provisions of €1,301,397 (2021: €1,188,050) relating to Performance Units have been recognised. The pay-out from vested cash-settled LTIP in 2022 was €226,388 (2021: €324,504) excluding social charges.

#### **Termination Benefits**

The termination benefit applicable to the CEO is described in the Company's Remuneration policy.

#### Other Benefits

As stipulated in the Company's Remuneration Policy, the benefits offered to the CEO are similar to the benefits granted to other executives of the Company and comprise, among other matters, medical, death and disability coverage (both through the French social security system and mandatory collective Company's plans), a company car and usual facilities. Costs of benefits provided through applicable mandatory collective and social security plans are accounted for among social charges. The monetary value of other benefits provided to the CEO in 2022 amounted to  $\in$  32,734 (2021:  $\in$  32,479).

The Company has not provided any loans to, advances to and guarantees on behalf of the CEO.

## 34.3 Remuneration – Board of Directors

		2022				
		Attendance			Attendance	
(In €)	Fixum <sup>(1)</sup>	Fees <sup>(2)</sup>	Total	Fixum <sup>(1)</sup>	Fees <sup>(2)</sup>	Total
Non-Executive Board Members						
René Obermann	225,000	135,000	360,000	210,000	90,000	300,000
Victor Chu	100,000	66,000	166,000	100,000	43,000	143,000
Jean-Pierre Clamadieu	140,000	96,500	236,500	130,000	67,500	197,500
Ralph D. Crosby, Jr.	100,000	100,000	200,000	100,000	61,000	161,000
Mark Dunkerley <sup>(3)</sup>	124,420	112,000	236,420	100,000	66,000	166,000
Stephan Gemkow	110,000	98,000	208,000	100,000	63,000	163,000
Catherine Guillouard	140,000	98,000	238,000	130,000	67,500	197,500
Amparo Moraleda	140,000	103,000	243,000	130,000	54,500	184,500
Claudia Nemat	100,000	76,500	176,500	100,000	56,500	156,500
Irene Rummelhoff (4)	72,100	75,000	147,100	-	-	-
Antony Wood <sup>(5)</sup>	3,913	10,000	13,913	-	-	-
Former Non-Executive Board Members						
Lord Drayson <sup>(6)</sup>	33,811	15,000	48,811	120,000	49,500	169,500
Carlos Tavares (7)	22,541	5,000	27,541	80,000	45,000	125,000
Total	1,311,785	990,000	2,301,785	1,300,000	663,500	1,963,500

The remuneration of the Non-Executive Members of the Board of Directors was as follows:

(1) Fixum includes a base fee for Board membership and the relevant Committee membership as the case may be (Audit Committee, Remuneration, Nomination and Governance Committee ("RNGC"), Ethics, Compliance and Sustainability Committee ("ECSC") and/or ad hoc Committee). The fixum for the year 2022 was paid 50% in January 2022 and 50% in July 2022 except in relation to the ad hoc Committee for which the full amount was paid in January 2023. The fixum for the year 2021 was paid 50% in January 2021 and 50% in July 2021.

(2) 2022 attendance fees include the Board attendance fees and the fees in relation to the relevant Committee (Audit Committee, RNGC and ECSC) meetings. The Board attendance fees related to the first se mester 2022 were paid in July 2022, those related to the second semester 2022 were paid in January 2023. The Committees' attendance fees related to full year 2022 were paid in January 2023.

(3) Member of the RNGC since 12 April 2022.

(4) Member of the Board of Directors and the ECSC since 12 April 2022.

(5) Member of the Board of Directors since 14 December 2022

(6) Member of the Board of Directors, the RNGC and the ECSC until 12 April 2022.

(7) Member of the Board of Directors until 12 April 2022.

# 2.7 Capital Structure and Financial Instruments

# 35. Total Equity

## 35.1 Equity Attributable to Equity Owners of the Parent

The Company's shares are exclusively ordinary shares with a par value of €1.00. The following table shows the development of the number of shares issued and fully paid:

(In number of shares)	2022	2021
Issued at 1 January	786,083,690	784,149,270
Issued for ESOP	2,121,318	1,934,420
Issued at 31 December	788,205,008	786,083,690
Treasury shares	(647,500)	(454,735)
Outstanding at 31 December	787,557,508	785,628,955

Holders of ordinary shares are entitled to dividends and to one vote per share at general meetings of the Company.

**Equity attributable to equity owners of the parent** (including purchased treasury shares) amounts to €12,950 million (2021: €9,466 million) representing an increase of €+3,484 million. This is mainly due to the net income for the period of € +4,247 million and a change in actuarial gains and losses of € +3,432 million, partly offset by the mark to market revaluation of the hedge portfolio of €-2,240 million, the change in fair value of financial assets of €-1,091 million and a dividend payment of €-1,181 million (€1.50 per share).

**Capital stock** comprises the nominal amount of shares outstanding. The addition to capital stock represents the contribution for exercised options by employees of  $\notin$ 2,121,318 (2021:  $\notin$ 1,934,420) in compliance with the implemented ESOPs.

**Share premium** mainly results from contributions in kind in the course of the creation of the Company, cash contributions from the Company's initial public offering, capital increases and reductions due to the issuance and cancellation of shares.

**Retained earnings** include mainly the profit for the period and the changes in other comprehensive income from remeasurements of the defined benefit pension plans net of tax which amounts to  $\notin$ +3,432 million in 2022 (2021:  $\notin$ +2,363 million).

On 12 April 2022, the Annual General Meeting ("AGM") decided to distribute a gross amount of €1.50 per share, which was

paid on 21 April 2022. For the fiscal year 2022, the Company's Board of Directors proposes a cash distribution payment of  $\in$ 1.80 per share.

**Treasury shares** represent the amount paid or payable for own shares held in treasury. During 2022, the number of treasury stock held by the Company increased to 647,500 compared to 454,735 as of 31 December 2021, mainly due to the share buybacks partly offset by vested shares in 2022 under LTIP 2018 (see "– Note 33: Share-based Payment"). No shares were sold back to the market nor cancelled (2021: 0 shares).

On 12 April 2022, the AGM of the Company authorised the Board of Directors, for a period expiring at the AGM to be held in 2023, to issue shares and to grant rights to subscribe for shares in the Company's share capital for the purpose of:

- ESOPs and share-related LTIPs, provided that such powers shall be limited to an aggregate of 0.14% of the Company's authorised share capital (see "- Note 33: Share-based Payment");
- funding the Company and its subsidiaries, provided that such powers shall be limited to an aggregate of 0.3% of the Company's authorised share capital (see "- Note 37.3: Financing Liabilities").

For each operation, such powers shall not extend to issuing shares or granting rights to subscribe for shares if there is no preferential subscription right and for an aggregate issue price in excess of €500 million per share issuance.

On 14 April 2021, the AGM authorised the Board of Directors for an 18-month period to repurchase up to 10% of the Company's issued share capital at a price per share not less than the nominal value and not more than the higher of the price of the last independent trade and the highest current independent bid on the trading venues of the regulated market of the country in which the purchase is carried out.

Furthermore, the AGM authorised the Board of Directors to determine on a case by case basis the share repurchase programmes to be implemented by the Company, if any.

## 35.2 Non-Controlling Interests

The **non-controlling interests ("NCI")** from non-wholly owned subsidiaries increased to €32 million as of 31 December 2022 (2021: €20 million). These NCI do not have a material interest in the Company's activities and cash flows.

# 36. Capital Management

The Company seeks to maintain a strong financial profile to safeguard its going concern, financial flexibility as well as shareholders', credit investors' and other stakeholders' confidence in the Company. Consequently, operating liquidity is of great importance.

As part of its capital management, it is one of the Company's objectives to maintain a strong credit rating by institutional rating agencies. This enables the Company to contain its cost of capital which positively impacts its stakeholder value (entity value). Next to other non-financial parameters, the credit rating is based on financial indicators such as cash flow, profitability, leverage ratios and liquidity ratios. The Company monitors these ratios to keep them in a range compatible with a strong rating.

Rating agency	Long-term rating	Outlook	Short-term rating
Standard and Poor's	А	Stable	A-1
Moody's Investors Services	A2	Stable	P1
Fitch Rating (unsolicited)	BBB+	Stable	F1

The stand-alone rating reflects the Company's strong backlog providing revenue visibility, dominant market position in the single-aisle market, operating performance and overall its strong positioning to benefit from the recovery in air travel demand. It also reflects Airbus' exceptional liquidity, solid balance sheet as well as its prudent financial policy. Finally, it reflects the management's focus on programmes execution, profitability and cash generation improvement.

In accordance with the Company's conservative financial policy, a strong rating is key to maintain a wide array of funding sources at competitive conditions, to have broad access to long-term hedging and to strengthen the Company's position as a financially sound counterparty for its customers and suppliers.

Every year, the Company constructs a five-year plan used to assess its financial flexibility at current ratings and a value creation ambition. It is composed of (i) EBIT and (ii) Free Cash Flow, which is defined as Cash provided by operating activities and Cash used for investing activities less Change of securities, Contribution to plan assets for pensions, realised Treasury swaps and bank activities.

The Company uses the WACC to determine the Net Present Value ("NPV"), which is used for any investment decision.

The Company also monitors the level of dividends paid to its shareholders.

The Company generally satisfies its obligations arising from **ESOPs** and Share Incentive Plans ("SIPs") by issuing new shares. In order to avoid any dilution of its current shareholders out of **LTIPs**, the Company performs share buybacks to meet its obligations to its employees, following the decisions of the Board of Directors and approval of the AGM. Apart from this purpose, the Company generally does not trade with treasury shares.

The Company complies with the capital requirements under applicable law and its Articles of Association.

# 37. Net Cash

The net cash position provides financial flexibility to fund the Company's operations, to react to business needs and risk profile and to return capital to the shareholders.

	31 Dece	ember
(In € million)	2022	2021
Cash and cash equivalents	15,823	14,572
Current securities	1,762	1,317
Non-current securities	6,013	6,794
Gross cash position	23,598	22,683
Short-term financing liabilities	(2,142)	(1,946)
Long-term financing liabilities	(10,631)	(13,094)
Interest rate contracts (1)	(1,394)	97
Total	9,431	7,740

(1) The Company has decided to refine the net cash definition to include interest rate contracts related to fair value hedges, which is also reflected in the 2022 balance.

The net cash position on 31 December 2022 amounted to  $\notin 9,431$  million (2021:  $\notin 7,740$  million), with a gross cash position of  $\notin 23,598$  million (2021:  $\notin 22,683$  million).

Derivative instruments recognised on the Company's Statement of Financial Position consist of (i) instruments that are entered into as hedges of the Company's operating activities or interest result, and (ii) embedded foreign currency derivatives that arise from separating the foreign currency component from certain operating contracts. Cash flows resulting from the settlement of these derivatives are therefore recorded as part of cash flow from operations. Similarly, financial assets and liabilities arising from customer financing activities and refundable advances from European Governments are considered part of operating activities and related cash flows are hence recognised as cash flows from operating activities.

## 37.1 Cash and Cash Equivalents

Cash and cash equivalents are composed of the following elements:

	31 D	31 December		
(In € million)	2022	2021		
Bank account and petty cash	3,687	1,964		
Short-term securities (at fair value through profit or loss)	11,135	12,075		
Short-term securities (at fair value through OCI)	1,001	533		
Total cash and cash equivalents	15,823	14,572		

Only securities with a maturity of three months or less from the date of the acquisition, that are readily convertible to known amounts of cash and which are subject to an insignificant risk of changes in value, are recognised in cash equivalents.

Cash and cash equivalents have increased by  $\in$ +1.3 billion from  $\in$ 14.6 billion at 31 December 2021 to  $\in$ 15.8 billion at 31 December 2022. They include payments received in advance from certain customers and payments made to suppliers in anticipation.

The main variations are as follows:

Cash provided by operating activities amounts to €+6.3 billion in 2022, mainly driven by a profit translated into cash, a positive phasing impact from contracts assets and liabilities reflecting higher advance payments and a positive impact from net payments made to suppliers in anticipation. It also reflects an increase in trade liabilities driven by higher volume and payment terms increase linked to certain agreements reached with suppliers. It is partly offset by the increase in inventory. Cash used for investing activities amounts to  $\in$ -3.1 billion, mainly reflecting capital expenditures.

Cash used for financing activities amounts to  $\in$ -2.1 billion. It mainly includes the cash distribution to Airbus SE shareholders of  $\in$ -1.2 billion and the bond buyback of  $\in$ -1.0 billion.

Similar to previous years, the Company has supported its suppliers concerning supply chain financing arrangements. As of 31 December 2022, these arrangements have no impact on

#### 37.2 Securities

The majority of the Company's securities consists of debt securities and are classified at fair value through OCI (see "- Note 38.2: Carrying Amounts and Fair Values of Financial Instruments").

The Company's securities portfolio amounts to €7,775 million and €8,111 million as of 31 December 2022 and 2021, respectively. The security portfolio contains a non-current portion of €6,013 million (2021: €6,794 million), and a current portion of €1,762 million (2021: €1,317 million).

Included in the securities portfolio as of 31 December 2022

### 37.3 Financing Liabilities

**Financing liabilities** include debt obligations towards financial institutions, issued corporate bonds, deposits made by customers of Airbus Bank, borrowings received from joint ventures and other parties as well as finance lease liabilities. Financing liabilities are recorded initially at the fair value of the proceeds received, net of transaction costs incurred. Subsequently, financing liabilities are measured at amortised cost, using the effective interest rate method with any difference between proceeds (net of transaction costs) and redemption amount being recognised in total finance income (cost) over the period of the financing liability.

the Company's Consolidated Financial Statements. The Company evaluates such suppliers' early payment arrangements against a number of indicators to assess whether the payable continues to hold the characteristics of a trade payable or should be classified as borrowings; these indicators include whether the payment terms exceed customary payment terms in the industry. As at 31 December 2022, the payables subject to supplier financing arrangements do not meet the criteria to be reclassified as borrowings.

and 2021, respectively, are corporate and government bonds bearing either fixed rate coupons ( $\in$ 8,368 million nominal value; 2021:  $\in$ 7,866 million) or floating rate coupons ( $\in$ 32 million nominal value; 2021:  $\in$ 103 million), and foreign currency funds of fixed income funds ( $\in$ 0 million fair value; 2021:  $\in$ 2 million).

When the Company enters into securities lending or other financing activities that involve the pledging of securities as collateral, the securities pledged continue to be recognised on the balance sheet. As of 31 December 2022 and 2021, they were no securities pledged as collateral for borrowings from banks.

Financing liabilities to financial institutions may include liabilities from securities lending transactions. In securities lending transactions, the Company receives cash from its counterparty and transfers the securities subject to the lending transaction as collateral. The counterparty typically has the right to sell or repledge the securities pledged. The amount of cash received is recognised as a financing liability. The securities pledged are not derecognised, but remain on the Company's Statement of Financial Position.

	31 D	ecember
(In € million)	2022	2021
Bonds and commercial papers	8,681	11,061
Liabilities to financial institutions	383	467
Loans	75	75
Lease liabilities	1,492	1,491
Total long term financing liabilities	10,631	13,094
Bonds and commercial papers	0	0
Liabilities to financial institutions	27	26
Loans	83	96
Lease liabilities	242	245
Others <sup>(1)</sup>	1,790	1,579
Total short term financing liabilities	2,142	1,946
Total	12,773	15,040

(1) Included in "others" are financing liabilities to joint ventures.

**Long-term financing liabilities**, mainly comprising of bonds and lease liabilities, decreased by  $\notin$ -2,463 million to  $\notin$ 10,631 million (2021:  $\notin$ 13,094 million), mainly due to the decrease in the value of bonds linked to higher interest rates and a  $\notin$ 1 billion bond buyback performed in June 2022.

**Short-term financing liabilities** increased by  $\in$ +196 million to  $\in$ 2,142 million (2021:  $\in$ 1,946 million).

The Company has several euro-denominated bonds issued under its EMTN programme and two stand-alone US dollar-denominated bonds issued on the US institutional market under Rule 144A, outstanding as of 31 December 2022.

The Company can issue **commercial papers** under its €11 billion Negotiable European Commercial Paper ("NEuCP") programme, its €4 billion Euro Commercial Paper ("ECP") programme and its \$3 billion US Commercial Paper programme.

As of 31 December 2022, there were no outstanding amounts under any of its commercial paper programmes.

		Issuance Coupon c							
	Principal			loguanaa		Effective			
	amount (In million)			interest rate	interest rate	Maturity date	Additional features		
EMTN 15 years	€500	444	525	October 2014	2.12%	2.21%	October 2029	Interest rate swapped into 3M Euribor +0.84%	
EMTN 10 years	€823	799	1,043	April 2014	2.38%	2.42%	April 2024	Interest rate swapped into 3M Euribor +1.40%	
EMTN 10 years	€461	419	645	May 2016	0.88%	0.98%	May 2026	Interest rate swapped into 3M Euribor +0.50%	
EMTN 15 years	€900	737	903	May 2016	1.38%	1.50%	May 2031	Interest rate swapped into 3M Euribor +0.66%	
EMTN 5 years	€561	515	732	March 2020	1.63%	1.80%	April 2025	Interest rate swapped into 3M Euribor +2.01%	
EMTN 8 years	€611	512	725	March 2020	2.00%	2.10%	April 2028	Interest rate swapped into 3M Euribor +2.15%	
EMTN 12 years	€1,000	754	957	March 2020	2.38%	2.49%	April 2032	Interest rate swapped into 3M Euribor +2.24%	
EMTN 20 years	€1,000	646	958	June 2020	2.38%	2.44%	June 2040	Interest rate swapped into 3M Euribor +1.93%	
EMTN 6 years	€894	792	1,215	June 2020	1.38%	1.47%	June 2026	Interest rate swapped into 3M Euribor +1.66%	
EMTN 10 years	€1,250	989	1,200	June 2020	1.63%	1.74%	June 2030	Interest rate swapped into 3M Euribor +1.61%	
US\$ Bond 10 years	US\$750	653	694	April 2017	3.15%	3.20%	April 2027	Interest rate swapped into 3M Libor +0.87%	
US\$ Bond 30 years	US\$750	643	731	April 2017	3.95%	4.02%	April 2047	Interest rate swapped into 3M Libor +1.61%	
ACLP Private placement	US\$830	778	733	July 2020, Dec 2020	1.98% -2.54%	2.77% -3.09%	July 2026 to July 2029		
Bonds		8,681	11,061						
Others		410	493						
Liabilities to financial institutions		410	493						

The terms and repayment schedules of these bonds and loans are as follows:

Reconciliation of liabilities arising from financing liabilities as of 31 December 2022 is as follows:

			Nor	-cash movem		
(In € million)	Balance at 1 January 2022	Cash flows	Changes in scope	Foreign exchange movements	Others	Balance at 31 December 2022
Bonds and commercial papers	11,061	(989)	0	126	(1,517)	8,681
Liabilities to financial institutions	493	(83)	0	0	0	410
Loans	171	(63)	49	1	0	158
Finance lease liabilities	1,736	(262)	0	32	228	1,734
Others	1,579	220	0	(9)	0	1,790
Total	15,040	(1,177)	49	150	(1,289)	12,773

Reconciliation of liabilities arising from financing liabilities as of 31 December 2021 is as follows:

	Non-			-cash movem	ents	
(In € million)	Balance at 1 January 2021	Cash flows	Changes in scope	Foreign exchange movements	Others	Balance at 31 December 2021
Bonds and commercial papers	13,107	(1,903)	0	168	(311)	11,061
Liabilities to financial institutions	529	(48)	0	12	0	493
Loans	188	(23)	0	6	0	171
Finance lease liabilities	1,798	(400)	0	58	280	1,736
Others	1,473	79	0	27	0	1,579
Total	17,095	(2,295)	0	271	(31)	15,040

# 38. Financial Instruments

#### 38.1 Financial Risk Management

By the nature of its activities, the Company is exposed to a variety of financial risks: (i) market risks, in particular foreign exchange risk, but also interest rate risk, equity price risk and commodity price risk, (ii) liquidity risk and (iii) credit risk. The Company's overall financial risk management activities focus on mitigating unpredictable financial market risks and their potential adverse effects on the Company's operational and financial performance.

The financial risk management of the Company is generally carried out by the Treasury department of the Company under

#### Market Risk

**Foreign exchange risk** — Foreign exchange risk arises when future commercial transactions or firm commitments, recognised monetary assets and liabilities and net investments

policies approved by the Board of Directors or by the Chief Financial Officer. The identification, evaluation and hedging of the financial risks is in the joint responsibility of several established specific committees such as the Foreign Exchange Committee and the Asset Liability Management Committee, including the Company business segments.

The Company uses financial derivatives solely for risk mitigating purposes ("hedging") and applies hedge accounting for a significant portion of its hedging portfolio.

in foreign operations are denominated in a currency that is not the entity's functional currency.

The Company manages a long-term hedge portfolio with maturities of several years covering its net exposure to US dollar sales, mainly from the commercial activities of Airbus. This hedge portfolio covers a large portion of the Company's firm commitments and highly probable forecasted transactions.

For Airbus, the highly probable criteria of the underlying foreign currency exposure of cash flow hedges is assessed based on the IFRS15 backlog value analysis. This consists in reducing the contractual firm backlog by all deliveries which cannot be considered as highly probable due to the existence of either cancellation rights, risk of bankruptcy or other risk of order restructuring. The latter assessments is taking into account customers' situation and commercial aspects. The resulting backlog is further adjusted to the foreign exchange management hedging horizon. The highly probable underlying foreign currency exposure is then capped to the production plan when applicable.

Most of the Company's revenue is denominated in US dollars, while a major portion of its costs is incurred in euro and to a lesser extent in other foreign currencies. Consequently, to the extent that the Company does not use financial instruments to hedge its exposure resulting from this currency mismatch, its profits will be affected by changes in the  $\notin$ /US\$ exchange rate. As the Company intends to generate profits primarily from its operations rather than through speculation on exchange rate movements, it uses hedging strategies to manage and minimise the impact of exchange rate fluctuations on these profits.

With respect to its commercial aircraft products, as of 30 June 2018, the Company adopted a new hedge strategy to hedge its net exposure (US dollar revenue less US dollar cost) resulting from commercial aircraft deliveries of specific aircraft types. The strategy more closely aligns hedge accounting with risk management activities.

Under the new strategy the foreign exchange derivatives used as hedging instruments are designated as a hedge of a portion of the cash flows received for each of a number of deliveries of a specific aircraft type that are expected to occur in a given month and hence will allow the hedge result to move along with the hedged deliveries in the event of a shift in deliveries.

If such a shift in hedged deliveries occurs, hedge ineffectiveness will arise to the extent the maturities of the hedging instrument and the expected timing of the hedged cash flows are no longer perfectly aligned. In order to minimise such ineffectiveness the Company will close the timing gap by rolling over hedges to new maturities, using foreign exchange swap contracts.

In addition, the Company will designate the risk of changes in the spot element as the hedged risk in order to eliminate the ineffectiveness resulting from changes in forward points between different maturities. The forward element will be accounted for as a cost of hedging similar to the time value of options.

Until 30 June 2018, the Company typically hedged firmly committed sales in US dollar using a "first flow approach". Under that approach, the foreign currency derivatives the

Company entered into were designated as a hedge of the first US dollar inflows received from the customer at aircraft delivery in a given month. The strategy implied that only a portion of the expected monthly customer payments made at aircraft delivery were hedged and that a reduction of monthly cash inflows as a result of postponements or order cancellations had no impact on the effectiveness of the hedge as long as the actual gross US dollar cash inflows received at aircraft delivery in a particular month exceeded the portion designated as being hedged in that month. According to the prospective application requirement of IFRS 9, the fair values of the legacy portfolio in place at inception of the new strategy continue to be assigned to the previous first flow hedge regime and remain in the hedge reserve in OCI, to be recognised in profit or loss only at maturity of the originally hedged cash flows (unless those cash flows are no longer expected to occur).

As a result of prospective application, the hedging instruments designated under the new strategy had a non-zero fair value at hedge inception, which might create some small ineffectiveness.

Another source of ineffectiveness is the counterparty credit risk inherent in the hedge portfolio. As such, credit risk is absent from the hedged cash flows. However, since netting arrangements are in place with all the hedge counterparties and the Company has a policy of trading with investment grade counterparties only, the credit risk arising from its hedging instruments, and associated changes in credit risk, have historically been negligible and are expected to remain so.

The Company also hedges its expected foreign currency exposure arising from US dollar or pound sterling cash outflows in the commercial aircraft business on a first outflow basis, though to a much lesser extent than US dollar cash inflows.

In military aircraft and non-aircraft businesses, the Company hedges inflows and outflows in foreign currencies from firmly committed or highly probable forecast sales and purchase contracts. Here, foreign currency derivatives are typically contracted in lower volumes; they may be accounted for using a first flow approach or are designated as hedges of specific agreed milestone payments. The amount of the expected flows to be hedged can cover up to 100% of the equivalent of the net US dollar exposure at inception. The coverage ratio considers the variability in the range of potential outcomes taking into account macroeconomic movements affecting spot rates and interest rates as well as the robustness of the commercial cycle.

In situations where the payment dates for hedged firmly committed cash flows are not fixed and subject to potentially significant delays, the Company may use rollover strategies, usually involving foreign exchange swaps.

For all foreign currency hedges of future cash flows which qualify for hedge accounting under IFRS 9, the Company uses the cash flow hedge model, which requires (i) recognising the effective portion of the fair value changes of the hedging derivatives in equity (within OCI) and (ii) recognising the effect of the hedge in profit or loss when the hedged cash flows affect profit or loss. In addition, the Company hedges currency risk arising from financial assets or liabilities denominated in currencies other than the euro, including foreign currency receivable and pavable accounts, as well as foreign currency denominated funding transactions or securities. The Company applies hedge accounting if a mismatch in terms of profit or loss recognition of the hedging instrument and hedged item would otherwise occur. Frequently, however, the currency-induced gains or losses of the hedging instrument and the hedged item match in terms of profit or loss recognition ("natural hedge"), so no hedge accounting is required. Sometimes such gains or losses may end up in different sections of the income statement (such as operating profit for the hedged item and financial result for the hedging instrument). If so, the Company may choose to present the gains or losses of both the hedging instrument and the hedged item in the same income statement line item if certain formal requirements are met.

As hedging instruments, the Company primarily uses foreign currency forwards, foreign currency options and to a minor extent non-derivative financial instruments. A hedge ratio of 1:1 is applied by the Company.

The Company also has foreign currency derivative instruments which are embedded in certain purchase contracts denominated in a currency other than the functional currency of any substantial party to the contract, principally in US dollar and pound sterling. If such embedded derivatives are required to be accounted for separately from the host purchase contract, related gains or losses are generally recognised in other financial result. However, if the embedded derivatives qualify for hedge accounting, the Company might choose to designate them as a hedging instrument in a hedge of foreign currency risk, in which case they are accounted for under the cash flow hedge model as described above.

**Interest rate risk** — The Company uses an asset-liability management approach with the objective to limit its interest rate risk. It undertakes to match the risk profile of its interest-bearing assets with those of its interest-bearing liabilities. The remaining net interest rate exposure is managed through several types of interest rate derivatives, such as interest rate swaps and interest rate futures contracts, in order to minimise risks and financial impacts.

The vast majority of related interest rate hedges qualify for hedge accounting, and most of them are accounted for under the fair value hedge model. As a result, both the fair value changes of these derivatives and the portion of the hedged items' fair value change that is attributable to the hedged interest rate risk are recognised in profit or loss, where they offset to the extent the hedge is effective.

The Company has applied the relief introduced by the amendments made to IFRS 9 in September 2019 on hedge accounting, having the effect that the IBOR reform should not cause hedge accounting to terminate.

The Company invests in financial instruments such as overnight deposits, certificates of deposits, commercial papers, other money market instruments and short-term as well as medium-term bonds. For its financial instruments portfolio, the Company has an Asset Liability Management Committee in place that meets regularly and aims to limit the interest rate risk on a fair value basis through a value-at-risk approach, from which results a hedge ratio that is however not actively steered.

**Commodity price risk** — The Company is exposed to risk relating to fluctuations in the prices of commodities used in the supply chain. It manages these risks in the procurement process and to a certain extent uses derivative instruments in order to mitigate the risks associated with the purchase of raw materials. To the extent that the gains or losses of the derivative and those of the hedged item or transaction do not match in terms of profit or loss, the Company applies cash flow hedge accounting to the derivative instruments, with a hedge ratio of 1:1.

**Equity price risk** — The Company is to a small extent invested in equity securities mainly for operational reasons. Its exposure to equity price risk is hence limited. Furthermore, it is exposed under its LTIP to the risk of the Company share price increases. The Company limits these risks through the use of equity derivatives that qualify for hedge accounting and have been designated as hedging instruments in cash flow hedges, with a hedge ratio of 1:1.

**Sensitivities of market risks** — The approach used to measure and control market risk exposure of the Company's financial instrument portfolio is, amongst other key indicators, the value-at-risk model ("VaR"). The VaR of a portfolio is the estimated potential loss that will not be exceeded over a specified period of time (holding period) from an adverse market movement with a specified confidence level. The VaR used by the Company is based upon a 95% confidence level and assumes a five-day holding period. The VaR model used is mainly based on the so-called "Monte-Carlo-Simulation" method. The model generates a wide range of potential future scenarios for market price movements by deriving the relevant statistical behaviour of markets for the portfolio of market data from the previous two years and observed interdependencies between different markets and prices.

The Company's VaR computation includes the Company's financial debt, short-term and long-term investments, foreign currency forwards, swaps and options, commodity contracts, finance lease receivables and liabilities, foreign currency trade liabilities and receivables and contract assets.

Although VaR is an important tool for measuring market risk, the assumptions on which the model is based give rise to some limitations, including the following:

- a five-day holding period assumes that it is possible to hedge or dispose of positions within that period. This is considered to be a realistic assumption in almost all cases but may not be the case in situations in which there is severe market illiquidity for a prolonged period;
- a 95% confidence level does not reflect losses that may occur beyond this level. Even within the model used there is a 5% statistical probability that losses could exceed the calculated VaR;
- the use of historical data as a basis for estimating the statistical behaviour of the relevant markets and finally determining the possible range of future outcomes out of this statistical behaviour may not always cover all possible scenarios, especially those of an exceptional nature.

The Company uses VaR amongst other key figures in order to determine the riskiness of its financial instrument portfolio and in order to optimise the risk-return ratio of its financial asset portfolio. Further, its investment policy defines a VaR limit for the total portfolio of cash, cash equivalents and securities. The

total VaR as well as the different risk-factor specific VaR figures of this portfolio are measured and serve amongst other measures as a basis for the decisions of the Company's Asset Liability Management Committee.

A summary of the VaR position of the Company financial instruments portfolio at 31 December 2022 and 2021 is as follows:

(In € million)	Total VaR	Equity price VaR	Currency VaR	Commodity price VaR	Interest rate VaR
31 December 2022					
Foreign exchange hedges for forecast transactions or firm commitments	1,450	0	1,535	0	238
Financing liabilities, financial assets (including cash, cash equivalents, securities and related hedges)	268	67	225	0	80
Finance lease receivables and liabilities, foreign currency trade payables and receivables	130	0	83	0	112
Commodity contracts	2	0	0	2	0
Equity swaps	2	2	0	0	0
Diversification effect	(584)	(1)	(472)	0	(139)
All financial instruments	1,268	68	1,371	2	291
31 December 2021					
Foreign exchange hedges for forecast transactions or firm commitments	910	0	945	0	173
Financing liabilities, financial assets (including cash, cash equivalents, securities and related hedges)	127	58	68	0	110
Finance lease receivables and liabilities, foreign currency trade payables and receivables	52	0	39	0	39
Commodity contracts	3	0	0	3	0
Equity swaps	5	0	0	0	0
Diversification effect	(162)	2	(125)	0	(169)
All financial instruments	935	60	927	3	153

As of 31 December 2022, the total VaR amounts to €1,268 million (2021: €935 million). The increase is mainly attributable to the currency and interest rate volatilities.

The Company uses its derivative instruments entirely for hedging purposes. As a result, the respective market risks of these hedging instruments are – depending on the hedges' actual effectiveness – offset by corresponding opposite market risks of the underlying forecast transactions, assets or liabilities. Under IFRS 7, the underlying forecast transactions do not qualify as financial instruments and are therefore not included in the tables shown above. Accordingly, the VaR of the foreign exchange hedging portfolio in the amount of €1,535 million (2021: €945 million) cannot be considered as a risk indicator for the Company in the economic sense.

#### Liquidity Risk

The Company's policy is to maintain sufficient cash and cash equivalents at any time to meet its present and future commitments as they fall due. It manages its liquidity by holding adequate volumes of liquid assets and maintains a committed revolving credit facility, in addition to the cash inflow generated by its operating business. The Company continues to keep the focus on low counterparty risk within its asset portfolio. In addition, it maintains a set of other funding sources, and accordingly may raise loans from commercial banks and Development Finance Institutions and issue bonds, notes and commercial papers or enter into security lending agreements. Adverse changes in the capital markets could increase its funding costs and limit its financial flexibility.

In particular, Airbus signed on 5 July 2022 a €8 billion Sustainability

Linked Revolving Syndicated Credit Facility in order to refinance its €6 billion existing facility signed in 2020.

Management considers the Company has sufficient resources to continue operating for at least 12 months and that there are no material uncertainties about the Company's ability to continue as a going concern.

Further, the management of the vast majority of the Company's liquidity exposure is centralised by a daily cash concentration process. This process enables it to manage its liquidity surplus as well as its liquidity requirements according to the actual needs of its subsidiaries. In addition, management monitors the Company's liquidity reserve as well as the expected cash flows from its operations.

The contractual maturities of the Company's financial liabilities, based on undiscounted cash flows and including interest payments,

if applicable, are as follows:

(In € million)	Carrying amount	Contractual cash flows	< 1 year	1 year - 2 years	2 years - 3 years	3 years - 4 years	4 years - 5 years	> 5 years
31 December 2022								
Non-derivative financial liabilities	(26,753)	(29,230)	(15,885)	(1,791)	(936)	(1,760)	(1,192)	(7,666)
Derivative financial liabilities	(9,613)	(10,861)	(3,538)	(2,647)	(1,610)	(1,118)	(537)	(1,411)
Total	(36,366)	(40,091)	(19,423)	(4,438)	(2,546)	(2,878)	(1,729)	(9,077)
31 December 2021								
Non-derivative financial liabilities	(25,387)	(27,962)	(12,072)	(1,000)	(1,539)	(1,095)	(2,381)	(9,875)
Derivative financial liabilities	(4,563)	(6,193)	(1,887)	(1,661)	(1,245)	(728)	(440)	(232)
Total	(29,950)	(34,155)	(13,959)	(2,661)	(2,784)	(1,823)	(2,821)	(10,107)

Non-derivative financial liabilities included in the table above comprise financing liabilities as presented in "– Note 38.2: Carrying Amounts and Fair Values of Financial Instruments". Due to their specific nature, namely their risk-sharing features and uncertainty about the repayment dates, the European Governments' refundable advances, which amount to €-3,857 million at 31 December 2022 (€-3,861 million at 31 December 2021) are not included.

#### Lease liabilities

The maturity analysis of lease liabilities, based on contractual undiscounted cash flows is as follows:

	31 December			
(In € million)	2022	2021		
Not later than one year	(241)	(245)		
Later than one year and not later than five years	(747)	(758)		
Later than five years	(1,036)	(1,043)		
Total undiscounted lease liabilities	(2,024)	(2,046)		
Lease liabilities included in the statement of financial position	(1,734)	(1,736)		
Current	(242)	(245)		
Non-current	(1,492)	(1,491)		

#### **Credit Risk**

The Company is exposed to credit risk to the extent of non-performance by either its customers (*e.g.* airlines) or its counterparts with regard to financial instruments or issuers of financial instruments for gross cash investments. However, it has policies in place to avoid concentrations of credit risk and to ensure that credit risk is limited.

As far as central treasury activities are concerned, credit risk resulting from financial instruments is managed by the Company. In order to ensure sufficient diversification, a credit limit system is used.

The Company monitors the performance of the individual financial instruments and the impact of market developments on their performance and takes appropriate action on foreseeable adverse development based on pre-defined procedures and escalation levels.

Sales of products and services are made to customers after

#### 38.2 Carrying Amounts and Fair Values of Financial Instruments

**Financial instruments** — The Company's financial assets mainly consist of cash, short to medium-term deposits and securities. Its financial liabilities include trade liabilities, obligations towards financial institutions, issued bonds and refundable advances from European Governments. All purchases and sales of financial assets are recognised on the settlement date according to market conventions.

**Financial assets at amortised cost** — This category comprises assets that are held for collection of contractual cash flows where those cash flows represent solely payments of principal and interest. It includes trade receivables.

Financial assets at fair value through OCI — This category comprises:

- (i) equity investments that are not held for trading. With the exception of dividends received, the associated gains and losses (including any related foreign exchange component) are recognised in OCI. Amounts presented in OCI are not subsequently transferred to profit or loss on derecognition of the equity investment nor in the event of an impairment;
- (ii) debt instruments where contractual cash flows are solely payments of principal and interest, and that are held both for sales and collecting contractual cash flows. Changes in their fair value other than impairment losses and foreign exchange gains and losses on monetary items are recognised directly within AOCI. Upon disposal of such financial assets, the cumulative gain or loss previously recognised in equity is recorded as part of other income (other expenses) from investments in the Consolidated Income Statement for the period. Interest earned on the investment are presented as interest income in the Consolidated Income Statement using the effective interest method. Dividends earned on investment were recognised as other income (other expenses) from investments in the Consolidated Income Statement when the right to the payment had been established.

In order to support sales, primarily at Airbus, Airbus Helicopters and ATR, the Company may agree to participate in customer financing, on a case-by-case basis either directly or through guarantees provided to third parties. In determining the amount and terms of the financing transaction, the Company takes into account the airline's credit rating and economic factors reflecting the relevant financial market conditions, together with appropriate assumptions as to the anticipated future value of the financed asset.

having conducted appropriate internal credit risk assessment.

The booked amount of financial assets represents the maximum credit exposure. The credit quality of financial assets can be assessed by reference to external credit rating (if available) or internal assessment of customers' creditworthiness *e.g.* airlines by way of internal risk pricing methods. For further information relating to gross credit risk and impairment see "– Note 38.7: Impairment Losses".

02

**Financial assets at fair value through profit or loss** — This category comprises all other financial assets (*e.g.* derivative instruments) that are to be measured at fair value (including equity investments for which the Company did not elect to present changes in fair value in OCI).

The Company assigns its financial instruments into classes based on their balance sheet category.

The following table presents the carrying amounts and fair values of financial instruments by class and by IFRS 9 measurement category as of 31 December 2022:

	Fair value	Fairwalter	Financial assets ar amortised		Financial inst	ruments total
(In € million)	through profit or loss	Fair value through OCI	Amortised cost	Fair value	Book value	Fair value
Assets						
Other investments and other long-term financial assets						
Equity investments <sup>(1)</sup>	1,474	1,166	0	0	2,640	2,640
Customer financing	86	0	0	0	86	86
Other loans (2)	0	0	2,129	2,129	2,129	2,129
Trade receivables	0	0	4,953	4,953	4,953	4,953
Contract assets	0	0	1,527	1,527	1,527	1,527
Other financial assets						
Derivative instruments	1,894	0	0	0	1,894	1,894
Non-derivative instruments	0	0	1,429	1,429	1,429	1,429
Securities	0	7,775	0	0	7,775	7,775
Cash and cash equivalents	11,135	1,001	3,687	3,687	15,823	15,823
Total	14,589	9,942	13,725	13,725	38,256	38,256
Liabilities						
Financing liabilities						
Bonds and commercial papers	0	0	(8,681)	(9,071)	(8,681)	(9,071)
Liabilities to financial institutions and others	0	0	(2,358)	(2,358)	(2,358)	(2,358)
Finance lease liabilities (2)	0	0	(1,734)	(1,734)	(1,734)	(1,734)
Other financial liabilities						
Derivative instruments	(9,613)	0	0	0	(9,613)	(9,613)
European Governments' refundable advances <sup>(3)</sup>	0	0	(3,857)	(3,857)	(3,857)	(3,857)
Others	0	(83)	(636)	(636)	(719)	(719)
Trade liabilities	0	0	(13,261)	(13,261)	(13,261)	(13,261)
Total	(9,613)	(83)	(30,527)	(30,917)	(40,223)	(40,613)

(1) Other than those accounted for under the equity method.

(2) The carrying amounts are used as reasonable fair value approximations.

(3) The European Governments' refundable advances of €-3,857 million are measured at amortised cost. Fair values cannot be reliably measured because their risk sharing nature and the uncertainty of the repayment dates give rise to a broad range of reasonable fair value estimates and make it impossible to reasonably assess the probabilities of the various estimates within the range. This may change and reliable fair value measures become available as the related programmes approach the end of production.

The following table presents the carrying amounts and fair values of financial instruments by class and by IFRS 9 measurement category as of 31 December 2021:

	Fair value	Fair value	Financial assets ar amortised		Financial instruments total		
(In € million)	through profit or loss	through OCI	Amortised cost	Fair value	Book value	Fair value	
Assets							
Other investments and other long-term financial assets							
Equity investments (1)	1,033	1,478	0	0	2,511	2,511	
Customer financing	118	0	0	0	118	118	
Other loans (2)	0	0	1,909	1,909	1,909	1,909	
Trade receivables (3)	0	0	4,957	4,957	4,957	4,957	
Contract assets	0	0	1,404	1,404	1,404	1,404	
Other financial assets							
Derivative instruments	1,005	0	0	0	1,005	1,005	
Non-derivative instruments	0	0	1,137	1,137	1,137	1,137	
Securities	0	8,111	0	0	8,111	8,111	
Cash and cash equivalents	12,075	533	1,964	1,964	14,572	14,572	
Total	14,231	10,122	11,371	11,371	35,724	35,724	
Liabilities							
Financing liabilities							
Bonds and commercial papers	0	0	(11,061)	(11,886)	(11,061)	(11,886)	
Liabilities to financial institutions and others	0	0	(2,243)	(2,243)	(2,243)	(2,243)	
Finance lease liabilities (2)	0	0	(1,736)	(1,736)	(1,736)	(1,736)	
Other financial liabilities							
Derivative instruments	(4,563)	0	0	0	(4,563)	(4,563)	
European Governments' refundable advances <sup>(4)</sup>	0	0	(3,861)	(3,861)	(3,861)	(3,861)	
Others	0	(16)	(654)	(654)	(670)	(670)	
Trade liabilities	0	0	(9,693)	(9,693)	(9,693)	(9,693)	
Total	(4,563)	(16)	(29,248)	(30,073)	(33,827)	(34,652)	

(1) Other than those accounted for under the equity method.

(2) The carrying amounts are used as reasonable fair value approximations.

(3) 2021 figures restated in accordance with 2022 presentation

(4) The European Governments' refundable advances of €-3,861 million are measured at amortised cost. Fair values cannot be reliably measured because their risk sharing nature and the uncertainty of the repayment dates give rise to a broad range of reasonable fair value estimates and make it impossible to reasonably assess the probabilities of the various estimates within the range. This may change and reliable fair value measures become available as the related programmes approach the end of production.

#### Fair Value Hierarchy

**Fair value of financial instruments** — The fair value of quoted investments is based on current market prices. If the market for financial assets is not active, or in the case of unlisted financial instruments, the Company determines fair values by using generally accepted valuation techniques on the basis of market information available at the end of the reporting period. Derivative instruments are generally managed on the basis of the Company's net exposure to the credit risk of each particular counterparty and fair value information is provided to the Company's key management personnel on that basis. For these derivative instruments, the fair value is measured based on the price that would be received to sell a net long position, or transfer a net short position, for a particular credit risk exposure as further described below.

Depending on the extent the inputs used to measure fair values rely on observable market data, fair value measurements may be hierarchised according to the following levels of input:

 Level 1: quoted prices (unadjusted) in active markets for identical assets and liabilities;

- Level 2: inputs other than quoted prices that are observable for the asset or liability – fair values measured based on Level 2 input typically rely on observable market data such as interest rates, foreign exchange rates, credit spreads or volatilities;
- Level 3: inputs for the asset or liability that are not based on observable market data – fair values measured based on Level 3 input rely to a significant extent on estimates derived from the Company's own data and may require the use of assumptions that are inherently judgemental and involve various limitations.

The fair values disclosed for financial instruments accounted for at amortised cost reflect Level 2 input. Otherwise, the Company determines mostly fair values based on Level 1 and Level 2 inputs and to a lesser extent on Level 3 input.

The following table presents the carrying amounts of the financial instruments held for the three levels of the **fair value hierarchy** as of 31 December 2022 and 2021, respectively:

		202	22			202	21	
(In € million)	Level 1	Level 2	Level 3	Total	Level 1	Level 2	Level 3	Total
Financial assets measured at fair value								
Equity Investments	1,896	0	744	2,640	1,808	0	703	2,511
Derivative instruments	0	1,894	0	1,894	0	1,005	0	1,005
Securities	7,775	0	0	7,775	8,111	0	0	8,111
Customer financing	0	0	86	86	0	0	118	118
Cash equivalents	11,135	1,001	0	12,136	12,075	533	0	12,608
Total	20,806	2,895	830	24,531	21,994	1,538	821	24,353
Financial liabilities measured at fair value								
Derivative instruments	0	(9,529)	(84)	(9,613)	0	(4,485)	(78)	(4,563)
Other financial liabilities	0	0	(83)	(83)	0	0	(16)	(16)
Total	0	(9,529)	(167)	(9,696)	0	(4,485)	(94)	(4,579)

The development of financial instruments of Level 3 is as follows:

(In € million)	Derivatives	Participations	Customer financing	Total	Written put options on NCI interests	Commodity swap agreements	Total
Balance at 1 January 2021	0	465	237	702	0	(12)	(12)
Business combination	0	0	0	0	0	0	0
Profit or loss	0	0	(119)	(119)	0	(95)	(95)
Equity	0	238	0	238	(16)	0	(16)
Settlements	0	0	0	0	0	29	29
Release	0	0	0	0	0	0	0
Balance at 31 December 2021	0	703	118	821	(16)	(78)	(94)
Business combination	0	0	0	0	0	0	0
Profit or loss	0	0	(32)	(32)	0	(98)	(98)
Equity	0	41	0	41	(67)	0	(67)
Settlements	0	0	0	0	0	92	92
Others	0	0	0	0	0	0	0
Balance at 31 December 2022	0	744	86	830	(83)	(84)	(167)

As at 31 December 2022, the fair value of the written put options on non-controlling interests ("NCI puts") relating to ACLP amounts to  $\in$ 83 million (2021:  $\in$ 16 million) and includes a funding of ACLP by IQ in 2022.

The fair value of these NCI puts is derived from a discounted cash flow analysis using the latest operating plan and a projection over the lifetime of the A220 programme. In addition, a post-tax WACC of 9.74% is used to discount the forecasted cash flows, taking into account the specificities of the programme (2021: 9.58%).

#### Financial Assets Designated at Fair Value through Profit or Loss

The following types of financial assets held at 31 December 2022 and 2021, respectively, are designated at fair value through profit or loss:

(In € million)	Nominal amount at initial recognition at 31 December 2022	Fair value at 31 December 2022	Nominal amount at initial recognition at 31 December 2021	Fair value at 31 December 2021
Designated at fair value through profit or loss at recognition:				
Money market funds	11,135	11,135	12,075	12,075
Foreign currency funds of fixed income funds	0	0	2	2
Total	11,135	11,135	12,077	12,077

The Company manages these assets and measures their performance on a fair value basis.

#### Fair Value Measurement Method

The Company uses the following methods to measure fair values:

**Equity instruments** — The fair values of listed equity instruments reflect quoted market prices. For non-listed equity investments for which quoted market prices are not available, the Company determines the fair values using valuation methods such as net asset values, discounted cash flow method or a comparable valuation technique.

**Customer financing assets and other loans** — The carrying amounts reflected in the annual accounts are used as a proxy for fair value.

**Contract assets, trade receivables and other receivables** — The carrying amounts reflected in the annual accounts are used as reasonable estimates of fair value because of the relatively short period between the receivables' origination and their maturity.

**Securities** — The fair values of securities reflect their quoted market price at the end of the reporting period.

**Cash and cash equivalents** — include cash in hand, cash in banks, checks, fixed deposits as well as commercial papers and money market funds. The carrying amounts reflected in the annual accounts are used as reasonable estimates of fair value because of the relatively short period between the origination of the instrument and its maturity or due date. The fair value of commercial papers is determined based on Level 2 input by discounting future cash flows using appropriate interest rates. The fair values of money market funds are determined by reference to their quoted market price.

Derivatives - The fair values of derivative instruments reflect

quoted market prices, where available, but in most cases are determined using recognised valuation techniques such as option-pricing models (e.g. Black & Scholes model) and discounted cash flow models. The valuation is based on observable market data such as currency rates, currency forward rates, interest rates and yield curves, commodity forward prices as well as price and rate volatilities obtained from recognised vendors of market data. Furthermore, to the extent that these instruments are subject to master netting arrangements and similar agreements and managed on the basis of net credit exposure, their fair values reflect credit and debit value adjustments based on the net long or net short position that the Company has with each counterparty. Except for certain short-term commodity contracts and derivatives presented in the Level 3 section above, derivative fair values are measured based on Level 2 input.

**Financing liabilities** — The fair values disclosed for financing liabilities, other than those of issued bonds and commercial papers, are determined based on Level 2 input by discounting scheduled or expected cash flows using appropriate market interest rates. The fair values disclosed for the issued EMTN and US dollar bonds reflect public price quotations that qualify as Level 1 input. For issued commercial papers, the carrying amounts reflected in the annual accounts are used as reasonable estimates of fair value because of the relatively short period between the origination of these instruments and their maturity.

**Trade liabilities and current other financial liabilities** — For the same reason as trade receivables, carrying amounts are used as reasonable fair value approximations for trade liabilities and current other financial liabilities.

The following interest rate curves are used in the determination of the fair value in respect of the derivative financial instruments as of 31 December 2022 and 2021:

		31 December							
	2022	2021	2022	2021	2022	2021			
(Rate in %)	€	€		US\$		£			
6 months	2.39	(0.49)	4.75	0.29	4.03	0.52			
1 year	2.80	(0.48)	4.79	0.53	4.30	0.80			
5 years	2.62	0.01	3.66	1.35	3.81	1.13			
10 years	2.58	0.30	3.47	1.56	3.44	1.07			

# 38.3 Potential Effect of Set-Off Rights on Recognised Financial Assets and Liabilities

The Company reports all its financial assets and financial liabilities on a gross basis. With each derivative counterparty there are master netting agreements in place providing for the immediate close-out of all outstanding derivative transactions and payment of the net termination amount in the event a party to the agreement defaults or another defined termination event occurs. Furthermore, securities lending transactions are accounted for as collateralised borrowings. As a result, the securities pledged as collateral continue to be recognised on

the balance sheet and the amount of cash received at the outset of the transaction is separately recognised as a financial liability. The following tables set out, on a counterparty specific basis, the potential effect of master netting agreements and collateralised borrowings on the Company's Financial Position, separately for financial assets and financial liabilities that were subject to such agreements as of 31 December 2022 and 2021, respectively:

(In € million)		Gross amounts recognised	Net amounts presented in the Financial Statements	Related amount in Statement o Positio		
	Gross amounts recognised	set off in the Financial Statements		Financial instruments	Cash collateral received	Net amount
31 December 2022						
Financial asset	1,821	0	1,821	(1,820)	0	1
Financial liabilities	9,449	0	9,449	(1,820)	0	7,629
31 December 2021						
Financial asset	802	0	802	(788)	0	14
Financial liabilities	4,156	0	4,156	(788)	0	3,368

### 38.4 Notional Amounts of Derivative Financial Instruments

The contract or notional amounts of derivative financial instruments shown below do not necessarily represent amounts exchanged by the parties and thus are not necessarily a measure for the exposure of the Company through its use of derivatives.

The notional amounts of **foreign exchange derivative financial instruments** are as follows, specified by year of expected maturity:

	Remaining period							
(In € million)	1 year	2 years	3 years	4 years	5 years	> 5 years	Total	
31 December 2022								
Net forward and swap contracts	20,076	18,636	12,128	8,100	7,284	1,201	67,425	
31 December 2021								
Net forward sales contracts	21,225	17,923	17,102	10,899	8,161	7,233	82,543	

The following table sets out the notional amount of foreign exchange hedges in place as of 31 December 2022 relating to the commercial activities of Airbus, and the average euro converted rates applicable to corresponding EBIT.

(In \$ million)	2023	2024	2025	2026	2027+	Total
Total hedges	22,737	21,274	13,772	9,138	9,467	76,388
Forward rates						
€/US\$	1.21	1.23	1.24	1.30	1.30	1.24

In 2022 new hedge contracts of US\$7.5 billion (2021: US\$29.5 billion) were added at an average rate of 1.12 US\$/€ (2021: 1.21 US\$/€).

As of 31 December 2022, the total hedge portfolio with maturities up to 2029 amounts to US\$76.4 billion (2021: US\$88.3 billion) and covers a major portion of the foreign exchange exposure expected over the hedging horizon. The average US\$/ $\in$  hedge rate of the US\$/ $\in$  hedge portfolio until 2029 amounts to 1.24 US\$/ $\in$  (2021: 1.25 US\$/ $\in$ ).

(In £ million)	2023	2024	2025	2026	2027+	Total
Total hedges	852	789	537	333	311	2,822
Forward rates						
€/£	0.88	0.89	0.90	0.91	0.93	0.89

Since 2021, €/£ hedges were implemented in order to cover the GBP exposure of the Company.

The notional amounts of interest rate contracts are as follows:

	Remaining period								
(In € million)	1 year	2 years	3 years	4 years	5 years	6 years	7 years	>7 years	Total
31 December 2022									
Interest rate contracts	0	823	561	1,355	1,406	611	500	4,150	9,406
31 December 2021									
Interest rate contracts	12	0	1,000	750	1,850	1,324	750	4,650	10,336

Please also refer to "- Note 37.3: Financing Liabilities".

The notional amounts of **commodity contracts** are as follows:

(In € million)	1 year	2 years	3 years	4 years	>4 years	Total
31 December 2022	13	4	0	0	0	17
31 December 2021	20	21	3	0	0	44

#### The notional amounts of **equity swaps** are as follows:

	Remaining period						
(In € million)	1 year	2 years	3 years	4 years	> 4 years	Total	
31 December 2022	17	22	14	0	0	53	
31 December 2021	18	17	18	10	0	63	

### 38.5 Derivative Financial Instruments and Hedge Accounting Disclosure

The following table presents the **reconciliation of AOCI**, net of tax, resulting from cash flow hedge accounting as of 31 December 2022 and 31 December 2021:

	31 Dece	mber
	2022	2021
(In € million)	Hedge re	serve
Opening balance	3,448	(262)
Foreign exchange contracts	5,575	5,279
Others	34	12
Changes in fair values	5,609	5,291
Foreign exchange contracts	(2,358)	(64)
Others	(7)	(3)
Amount reclassified to profit or loss (matured hedges)	(2,365)	(67)
Foreign exchange contracts	(146)	(106)
Others	(1)	1
Amount classified to profit or loss (inefficiency)	(147)	(105)
Tax impact	(857)	(1,409)
Closing balance	5,688	3,448

The following table presents the amounts relating to **items designated as hedging instruments and hedge ineffectiveness** for cash flow hedges as of 31 December 2022:

	Carry	ing values	00	CI			
(In € million)	Asset	Liability	Changes in values of the hedging instrument	Other changes in value of the hedge reserve	Hedge inefficiency recorded in financial result	0	
Foreign currency risk							
Net forward sales contracts	1,492	(7,643)	4,429	1,146	(146)	(2,358)	
Foreign exchange options	0	0	0	0	0	0	
Embedded Derivatives	0	(60)	36	0	0	(7)	
Interest rate risk	0	0	0	0	0	0	
Commodity swap risk	6	0	(2)	0	(1)	0	
Equity swap risk	1	(4)	0	0	0	0	
Total	1,499	(7,707)	4,463	1,146	(147)	(2,365)	

The following table presents the amounts relating to **items designated as hedging instruments and hedge ineffectiveness** for cash flow hedges as of 31 December 2021:

	Carr	ying values	00	CI			
(In € million)	Asset	Liability	Changes in values of the hedging instrument	Other changes in value of the hedge reserve	Hedge inefficiency recorded in financial result	Amounts reclassified from hedge reserve to profit or loss	
Foreign currency risk							
Net forward sales contracts	637	(4,092)	5,349	(72)	(106)	(64)	
Foreign exchange options	0	0	0	2	0	0	
Embedded Derivatives	0	(40)	30	0	0	(3)	
Interest rate risk	0	(1)	0	0	0	0	
Commodity swap risk	7	(3)	(12)	0	1	0	
Equity swap risk	3	(5)	(6)	0	0	0	
Total	647	(4,141)	5,361	(70)	(105)	(67)	

#### 38.6 Net Gains or Net Losses

The Company's net gains or net losses recognised in profit or loss in 2022 and 2021, respectively, are as follows:

(In € million)	2022	2021
Financial assets or financial liabilities at fair value through profit or loss		
Held for trading	497	404
Designated on initial recognition	95	188
Financial assets at amortised cost	(232)	283
Financial assets at fair value through OCI (previously available-for-sale)	55	20
Financial liabilities measured at amortised cost	(75)	(700)

Net losses of €-1,169 million (2021: €-218 million) are recognised directly in equity relating to financial assets at fair value.

Interest income from financial assets or financial liabilities through profit or loss is included in net gains or losses.

#### 38.7 Impairment Losses

Loss allowances — For its portfolio of debt instruments including bonds, term deposits and commercial papers, the Company measures loss allowances at an amount that represents credit losses resulting from default events that are possible within the next 12 months, unless the credit risk on a financial instrument has increased significantly since initial

recognition. In the event of such significant increase in credit risk the Company measures loss allowances for that financial instrument at an amount equal to its life-time expected losses, *i.e.* at an amount equal to the expected credit losses that result from all possible default events over the expected life of that financial instrument. The Company applies the low credit risk exemption allowing the Company to assume that there is no significant increase in credit risk since initial recognition of a financial instrument, if the instrument is determined to have low credit risk at the reporting date. Similarly, the Company has determined that its trade receivables and contract assets generally have low credit risk. The Company applies the simplified approach permitted by IFRS 9 of measuring expected credit losses of trade receivables and contract assets on a lifetime basis from initial recognition. **Investment grade instruments** — The Company considers a significant increase in credit risk to have occurred, if there is a downgrade by four notches such that the instrument moves into a high yield bucket as a direct result of the downgrade. With respect to instruments that were high yield at initial recognition, a downgrade by four notches is considered as a significant increase in credit risk.

(In € million)	Stage 1 12-month ECL	Stage 2 Life-time ECL	Stage 3 Credit impaired ECL	Total
At 1 January 2022	12.08	20.74	18.77	51.59
Change in financial assets	3.82	(5.44)	(1.47)	(3.09)
Change in risk parameters	1.32	(6.95)	9.41	3.78
At 31 December 2022	17.22	8.35	26.71	52.28

(In € million)	Stage 1 12-month ECL	Stage 2 Life-time ECL	Stage 3 Credit impaired ECL	Total
At 1 January 2021	8.09	18.26	23.42	49.77
Change in financial assets	1.91	(2.17)	(1.77)	(2.03)
Change in risk parameters	2.08	4.65	(2.88)	3.85
At 31 December 2021	12.08	20.74	18.77	51.59

The following table breaks down the **gross carrying amount of loans and receivables** as of 31 December 2022 and 2021, separately showing those that are impaired, renegotiated or past due:

(In € million)	Not past due	Renegotiated / not past due / not impaired	Gross impaired	Past due ≤ 3 months	Past due > 3 and ≤ 6 months	Past due > 6 and ≤ 9 months	Past due > 9 and ≤ 12 months	Past due > 12 months	Impairment	Total
31 December 2022										
Trade receivables	3,727	0	376	373	147	132	99	479	(380)	4,953
Contract assets	1,528	0	0	0	0	0	0	0	(1)	1,527
Others	2,552	2	93	131	391	116	7	452	(188)	3,556
Total	7,807	2	469	504	538	248	106	931	(569)	10,036

(In € million)	Not past due	Renegotiated / not past due / not impaired	Gross impaired	Past due ≤ 3 months	Past due > 3 and ≤ 6 months	Past due	Past due > 9 and ≤ 12 months	Past due > 12 months	Impairment	Total
31 December 2021										
Trade receivables (1)	3,686	3	356	485	124	207	64	393	(361)	4,957
Contract assets	1,406	0	0	0	0	0	0	0	(2)	1,404
Others	2,301	3	248	68	122	12	29	464	(187)	3,060
Total	7,393	6	604	553	246	219	93	857	(550)	9,421

(1) 2021 figures restated in accordance with 2022 presentation.

The management believes that the unimpaired amounts that are past due are still collectible in full, based on historic payment behaviour and analysis of customer credit risk, including underlying customers' credit ratings if they are available.

The following impairment losses on financial assets are recognised in profit or loss in 2022 and 2021, respectively:

(In € million)	2022	2021
Trade receivables	(65)	(83)
Contract assets	0	(1)
Total	(65)	(84)

# 2.8 Other Notes

## 39. Litigation and Claims

Litigation and claims — Various legal actions, governmental investigations, proceedings and other claims are pending or may be instituted or asserted in the future against the Company. Litigation is subject to many uncertainties, and the outcome of individual matters is not predictable with certainty. Provisions have been accounted for in accordance with IFRS criteria. It is reasonably possible that the final resolution of some of these matters may require the Company to make expenditures, in excess of established provisions over an extended period of time and in a range of amounts that cannot be reasonably estimated. The term "reasonably possible" is used herein to mean that the chance of a future transaction or event occurring is more than remote but less than likely. The Company is involved from time to time in various governmental, legal and arbitration proceedings in the ordinary course of its business, the most significant of which are described below. Other than as described below, there are no material governmental, legal or arbitration proceedings (including any such proceedings which are pending or threatened) which may have or have had in the recent past significant effects on Airbus SE's or the Company's Financial Position or profitability.

If the Company concludes that the disclosures relative to contingent liabilities can be expected to prejudice seriously its position in a dispute with other parties, the Company limits its disclosures to the nature of the dispute.

### Investigation by the UK SFO, France's PNF, US Departments of State and Justice and Related Commercial Litigation

The Company reached final agreements ("the agreements") with the French Parquet National Financier ("PNF"), the UK Serious Fraud Office ("SFO"), and the US Department of Justice ("DoJ") resolving the authorities' investigations into allegations of bribery and corruption, as well as with the US Department of State ("DoS") and the DoJ to resolve their investigations into inaccurate and misleading filings made with the DoS pursuant to the US International Traffic in Arms Regulations ("ITAR"). The agreements were approved and made public on 31 January 2020.

Under the terms of the agreements, the Company agreed to pay penalties of €3,597,766,766 plus interest and costs to the French, UK and US authorities. This was recognised in the Company's 2019 accounts. The settlements with each authority were as follows: PNF €2,083,137,455, the SFO €983,974,311, the DoJ €526,150,496 and the DoS €9,009,008 of which €4,504,504 May be used for approved remedial compliance measures. All penalties have been paid.

Under the terms of the *Convention judiciaire d'intérêt public* ("CJIP") with the PNF, the Company has an obligation to submit its compliance programme to targeted audits carried out by the Agence Française Anticorruption ("AFA") over a period of three years.

Under the terms of the Deferred Prosecution Agreement ("DPA") with the SFO, no independent compliance monitor will be imposed on the Company in light of the continuing monitorship to be conducted by the AFA.

Under the terms of the DPA with the DoJ, no independent compliance monitor will be imposed on Airbus under the agreement with the DoJ, but the Company will periodically report on its continuing compliance enhancement progress during the three year term of the DPA and carry out further reviews as required by the DoJ.

The agreements resulted in the suspension of prosecution for a duration of three years. This deferral period ended on 31 January 2023. The Company awaits the formal determination by the authorities that it has complied with the agreements' terms throughout the period whereupon it expects the closure of the prosecutions in line with the procedural requirements of each country.

Under the terms of the Consent Agreement with the DoS, the DoS has agreed to settle all civil violations of the ITAR outlined in the Company's voluntary disclosures identified in the Consent Agreement, and the Company has agreed to retain an independent export control compliance officer, who will monitor the effectiveness of the Company's export control systems and its compliance with the ITAR for a duration of three years.

As a result of the Company's decision to redirect export control compliance resources to ensure compliance with export control restrictions and international sanctions announced against Russia, Belarus and certain Russian entities and individuals following Russia's invasion of Ukraine on 24 February 2022, the Company asked the DoS to extend the Consent Agreement by nine months. The DoS has granted the extension. The Company does not expect the Consent Agreement extension to have an impact on the DPAs with the SFO and DoJ, nor on the CJIP with the PNF, nor on the AFA's monitorship, as those are independent of the DoS's civil compliance programme review.

Any breach of the terms of the agreements by the Company could lead to rescission by the authorities of the terms of the agreements and reopening of the prosecutions. Prosecution could result in the imposition of further monetary penalties or other sanctions including additional tax liability and could have a material impact on the Financial Statements, business and operations of the Company.

In addition to any pending investigation in other jurisdictions, the factual disclosures made in the course of reaching the agreements may result in the commencement of additional investigations in other jurisdictions. Such investigations could also result in (i) civil claims or claims by shareholders against the Company, (ii) adverse consequences on the Company's ability to obtain or continue financing for current or future projects, (iii) limitations on the eligibility of group companies for certain public sector contracts, and/or (iv) damage to the Company's business or reputation *via* negative publicity adversely affecting the Company's prospects in the commercial market place.

Airbus will continue to cooperate with the authorities in the future, pursuant to the agreements and to enhance its strong Ethics & Compliance culture within the Company.

Several consultants and other third parties have initiated commercial litigation and arbitration against the Company seeking relief. The agreements reached with authorities may lead to additional commercial litigation and arbitration against the Company and tax liability in the future, which could have a material impact on the Financial Statements, business and operations of the Company.

#### Securities Litigation

In August 2020, a putative class action lawsuit was filed in US federal court in the state of New Jersey against Airbus SE and members of its current and former management. The Company was served with the complaint in the fourth guarter of 2021. The lawsuit was brought on behalf of alleged shareholders that purchased or otherwise acquired Airbus SE securities in the US between 24 February 2016 and 30 July 2020, and asserted violations of US securities laws. The complaint alleged that defendants made false and misleading statements or omissions concerning, among other things, the Company's agreements approved on 31 January 2020 with the French PNF, the UK SFO, the US DoJ and the US DoS as well as the Company's historic practices regarding the use of third party business partners and anti-corruption compliance. The matter was fully and finally settled on 30 September 2022 in exchange for a payment in the amount of \$5,000,000 USD without any acknowledgement of liability.

In addition, the Company received notification in August 2021 of two separate claims and in March 2022 of a third claim, all alleging similar facts as the US class action. Three claims have been filed in the Netherlands purportedly on behalf of Airbus investors.

The first Dutch claim was filed in August 2021 by a special purpose vehicle incorporated under the laws of Guernsey, an assignee purportedly representing numerous private shareholders and institutional investors, seeking a declaratory judgment with damages to be assessed in follow on proceedings. This claim is now pending before the Amsterdam District Court.

The second Dutch claim was filed in December 2021 following a demand letter sent by a foundation incorporated under the laws of the Netherlands, a purported representative of unnamed institutional and retail investors worldwide, starting a class action against the Company before the Dutch courts. This second Dutch claim targets the Company, certain of the Company's current and former directors and officers, and the Company's current and former auditors.

The third Dutch claim was a class action filed in April 2022 against the Company by a foundation incorporated under the laws of the Netherlands. In accordance with Dutch procedural law, the two Dutch class action claims are treated jointly as one case.

The Dutch claims allege that the Company violated its reporting obligations by failing to adequately inform investors and providing false or misleading information about its use of intermediaries and alleged corrupt practices, its related financial exposure, internal investigations and subsequent measures taken by the Company, and related criminal investigations, which allegedly impacted the Company's share price.

The Company cannot exclude the possibility that additional claims are filed related to this subject matter attempting different theories of recovery in the same or different jurisdictions.

The Company believes it has solid grounds to defend itself against the allegations. The consequences of such litigation and the outcome of the proceedings cannot be fully assessed at this stage, but any judgment or decision unfavourable to the Company could have a material adverse impact on the Financial Statements, business and operations of the Company.

### Air France Flight 447 Trial

On 1 June 2009, an A330 operated by Air France flight AF447 from Rio de Janeiro to Paris disappeared over the Atlantic Ocean with 228 persons onboard. The wreckage was located in April 2011 after several search campaigns organised by the Bureau d'Enquêtes et d'Analyses (BEA), which published its final investigation report in July 2012. In the wake of the accident, the prosecutor in Paris opened an investigation for involuntary manslaughter and Airbus SAS was charged in March 2011. In September 2019, the investigating magistrates closed the investigation and dismissed all criminal charges after

#### Qatar Airways Commercial Litigation

Citing surface degradation on some of its A350 fleet and alleging an underlying "design defect", Qatar Airways filed a legal claim against the Company in the London Commercial Court on 17 December 2021. On 1 February 2023, the parties announced they had reached an amicable and mutually agreeable settlement in relation to their legal dispute over A350 a thorough analysis of the technical and legal elements of the case. However, the Paris Court of Appeal overturned the magistrates' decision and ordered trial for involuntary manslaughter. The Company's appeal to the French Supreme Court has been dismissed. The trial took place in the fourth quarter of 2022. The prosecutor recommended a dismissal of all criminal charges against Air France and Airbus. The judgment of the Paris Criminal Court expected on 17 April 2023, if unfavourable to the Company, could result in damage to its business or reputation.

surface degradation and the grounding of A350 aircraft. The parties have proceeded to discontinue their legal claims. The settlement agreement is not an admission of liability for either party. The parties have also agreed terms for the delivery of 50 A321 and 23 A350 aircraft.

### Grand Canyon Helicopter Accident

On 10 February 2018, a fatal accident occurred in the Grand Canyon at a site called Quartermaster in Arizona involving an EC130 B4 helicopter operated by Papillon Helicopters impacting the canyon floor and catching fire, leading to five fatalities and two severely injured persons. Following the accident, product liability claims were filed in Nevada state court in the US, including claims by the estate and parents of a deceased passenger and by the injured pilot of the helicopter. The Company intends to vigorously defend itself against the claims, but such claims may generate negative publicity and reputational harm. The trial is scheduled to take place in the first quarter of 2024. Any judgment or decision unfavourable to the Company could have a material adverse impact on the Financial Statements, business and operations of the Company as well as on its reputation.

#### **Other Investigations**

The Company cooperated fully with the authorities in relation to three investigations initiated by independent magistrates in France concerning the activities of commercial intermediaries in Libya, Kazakhstan, Kuwait and several Eastern European countries. In recognition of the fulsome nature of the cooperation and upon payment of a penalty of €15.8 million, all three investigations were closed by means of a Convention judiciaire d'intérêt public ("CJIP") with the PNF on 30 November 2022. This ends all remaining prosecutions in France for similar historical activities.

In 2019, the Company self-reported to German authorities potentially improper advance receipt and communication of confidential customer information by employees of Airbus Defence and Space GmbH. The information concerned relates to future German government procurement projects. The self-disclosure by the Company followed an internal review with the support of an external law firm. Both the German Ministry of Defence and the Munich public prosecutor opened an investigation into the matter. The investigation could have an impact on Airbus Defence and Space GmbH's and Airbus Secure Land Communications GmbH's ability to participate in future public procurement projects in Germany. In 2021 the Munich prosecution issued a penalty notice against Airbus Defence and Space GmbH for €10 million for negligent violation of supervisory duties in connection with this matter. The Company continues to fully cooperate with relevant authorities.

# 40. Auditor Fees

With reference to Section 2:382a (1) and (2) of the Netherlands Civil Code, the following fees for the financial year 2022 have been charged by EY to the Company, its subsidiaries and other consolidated entities:

(In € thousand)	2022	2021
Audit of the Financial Statements	11,975	10,265
Other audit engagements	485	284
Tax services	316	497
Other non-audit services	793	257
Total	13,569	11,303

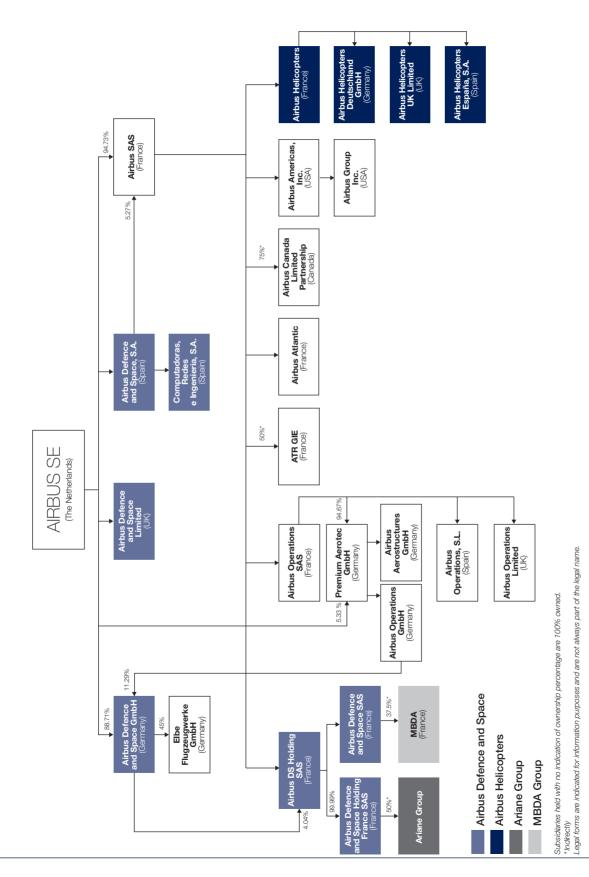
Other audit firms have audit fees related to audit process, certification and examination of individual and consolidated accounts of  $\in$ 7 million in 2022 (2021:  $\in$ 5 million).

# 41. Events after the Reporting Date

On 1 February 2023, Qatar Airways and Airbus announced they had reached an amicable and mutually agreeable settlement in relation to their legal dispute over A350 surface degradation and the grounding of A350 aircraft. The parties have proceeded to discontinue their legal claims. The settlement agreement is not an admission of liability for either party (see "– Note 39: Litigation and Claims"). The parties have also agreed terms for the delivery of 50 A321 and 23 A350 aircraft.

02

# 2.9 Appendix "Simplified Airbus Structure"



For further information, please refer to the Company's website.

2. Notes to the IFRS Consolidated Financial Statements Appendix "Simplified Airbus Structure"

02



# 03

# Airbus SE IFRS - Company Financial Statements

FRS Company Income Statement for the Years Ended 31 December 2022 and 2021	96
FRS Company Statement of Comprehensive Income for the Years Ended 31 December 2022 and 2021	96
FRS Company Statement of Financial Position for the Years Ended 31 December 2022 and 2021	97
FRS Company Statement of Cash Flows for the Years Ended 31 December 2022 and 2021	98
FRS Company Statement of Changes in Equity for the Years Ended 31 December 2022 and 2021	99

## IFRS Company Income Statement for the Years Ended 31 December 2022 and 2021

(In € million)	Note	2022	2021
Operating income		73	53
Operating expenses		(74)	(113)
Income from investments		219	28
Impairment of investments	8, 11	0	(21)
Total operating result	8	218	(53)
Interest income		311	63
Interest expense		(468)	(157)
Other financial result		391	32
Total financial result	9	234	(62)
Profit (Loss) before income taxes		452	(115)
Income Taxes	10	(17)	1
Profit (Loss) for the period		435	(114)

# IFRS Company Statement of Comprehensive Income for the Years Ended 31 December 2022 and 2021

(In € million)	2022	2021
Profit (Loss) for the period	435	(114)
Other comprehensive income		
Items that may be reclassified to profit or loss:		
Change in fair value of financial assets	(676)	(80)
Change in fair value of cash flow hedges	0	0
Other comprehensive income, net of tax	(676)	(80)
Total comprehensive income of the period	(241)	(194)

# IFRS Company Statement of Financial Position for the Years Ended 31 December 2022 and 2021

(In ∈ million)	Note	2022	2021
Assets			
Non-current assets			
Investments in subsidiaries and associates	11	20,270	17,334
Long-term financial assets	12	2,040	1,389
Non-current other financial assets	12	4,233	2,931
Non-current other assets		14	14
Deferred tax assets	10	0	C
Non-current securities	16	5,662	6,477
Total non-current assets		32,219	28,145
Current assets			
Trade receivables		28	19
Short-term financial assets	12	35	9
Current other financial assets	12	3,596	1,981
Current accounts Airbus companies	12	9,670	11,239
Current other assets		139	96
Current securities	16	1,692	1,245
Cash and cash equivalents	16	13,283	13,145
Total current assets		28,443	27,734
Total assets		60,662	55,879
Equity and liabilities			
Stockholders' equity	15		
Capital stock		789	787
Share premium		3,837	3,712
Retained earnings		3,616	4,796
Legal reserves		(634)	42
Treasury shares		(68)	(45)
Result of the year		435	(114)
Total equity		7,975	9,178
Non-current liabilities			
Long-term financing liabilities	16	7,903	10,328
Non-current other financial liabilities	12	5,653	2,836
Deferred tax liabilities	10	0	C
Total non-current liabilities		13,556	13,164
Current liabilities			
Short-term financing liabilities	16	0	591
Current accounts Airbus companies	12	35,355	30,756
Current other financial liabilities	12	3,602	1,982
Current other liabilities		174	208
Total current liabilities		39,131	33,537
Total equity and liabilities		60,662	55,879

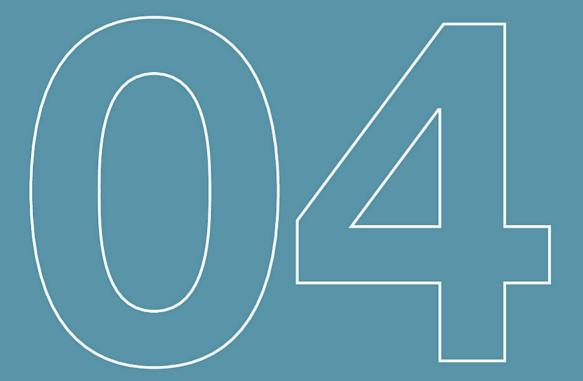
## IFRS Company Statement of Cash Flows for the Years Ended 31 December 2022 and 2021

(In € million)	Note	2022	2021
Operating Activities			
Profit (Loss) for the period (Net income)		435	(114)
Adjustments to reconcile profit for the period to cash provided by operating activities:		0	0
Interest income		(311)	(63)
Interest expense		468	157
Interest received		342	93
Interest paid		(476)	(205)
Tax expense (income)	10	17	(1)
Impairment of Investments	11	0	21
Valuation adjustments		(561)	(460)
Dividends income		(194)	(17)
Change in current and non-current provisions		10	30
Change in other operating assets and liabilities		(117)	440
Trade receivables		(9)	483
Trade liabilities		(44)	(68)
Other assets and liabilities and others		(64)	25
Cash provided by (used for) operating activities		(387)	(119)
Investing activities			
Acquisitions of subsidiaries, joint ventures, businesses and non-controlling interests (net of cash)	11	(2,374)	(550)
Payments for long-term financial assets		(1,581)	(130)
Proceeds from long-term financial assets		954	504
Proceeds from subsidiaries, joint ventures, businesses and non-controlling interests (net of cash)		43	2
Dividends received		194	17
Payments for investments in securities		(1,674)	(2,890)
Proceeds from disposals of securities		1,382	1,730
Cash provided by (used for) investing activities		(3,056)	(1,317)
Financing activities			
Increase in financing liabilities		0	591
Repayment of financing liabilities		(1,569)	(1,985)
Change in current accounts Airbus companies		6,075	5,541
Cash distribution to Airbus SE shareholders		(1,181)	0
Changes in capital		140	134
Change in treasury shares		(36)	(22)
Cash provided by (used for) financing activities		3,429	4,259
Effect of foreign exchange rate changes on cash and cash equivalents		152	(349)
Net increase in cash and cash equivalents		138	2,474
Cash and cash equivalents at beginning of period		13,145	10,671
Cash and cash equivalents at end of period	16	13,283	13,145

# IFRS Company Statement of Changes in Equity for the Years Ended 31 December 2022 and 2021

					Legal res	erves <sup>(1)</sup>		
(In € million)	Note	Capital stock	Share premium	Retained earnings	Financial assets at fair value	Cash flow hedges	Treasury shares	Total equity
Balance at 1 January 2021		785	3,599	4,735	122	0	(42)	9,199
Profit (Loss) for the period		0	0	(114)	0	0	0	(114)
Other comprehensive income		0	0	0	(80)	0	0	(80)
Total comprehensive income for the period		0	0	(114)	(80)	0	0	(194)
Capital increase		2	113	0	0	0	0	115
Share-based payment (IFRS 2)		0	0	61	0	0	0	61
Cash distribution to Airbus SE shareholders		0	0	0	0	0	0	0
Change in treasury shares		0	0	0	0	0	(3)	(3)
Balance at 31 December 2021		787	3,712	4,682	42	0	(45)	9,178
Profit (Loss) for the period		0	0	435	0	0	0	435
Other comprehensive income		0	0	0	(676)	0	0	(676)
Total comprehensive income for the period		0	0	435	(676)	0	0	(241)
Capital increase	15	2	125	0	0	0	0	127
Share-based payment (IFRS 2)		0	0	115	0	0	0	115
Cash distribution to Airbus SE shareholders	15	0	0	(1,181)	0	0	0	(1,181)
Change in treasury shares	15	0	0	0	0	0	(23)	(23)
Balance at 31 December 2022		789	3,837	4,051	(634)	0	(68)	7,975

(1) The distribution of Legal Reserves, when positive, is restricted by Dutch law.



# 04

# Notes to the IFRS Company Financial Statements

4.1 Basis of Preparation	103
4.2 Company Performance	106
4.3 Operational Assets and Liabilities	109
4.4 Employees	112
4.5 Capital Structure and Financial Instruments	112
4.6 Other Notes	125

#### Contents

4.1	Basis of Preparation
1.	The Company
2.	Ukraine Crisis
3.	Macroeconomic Environment
4.	Significant Accounting Policies
5.	Key Estimates and Judgements
6.	Climate impacts
7.	Related Party Transactions
4.2	Company Performance
8.	Total Operating Result
9.	Total Financial Result
10.	Income Taxes

4.3 Operational Assets and Liabilities	109
12. Financial Assets and Financial Liabilities	111
13. Commitments and Contingencies	111
4.4 Employees	112
14. Number of Employees	112
4.5 Capital Structure and Financial Instruments	112
15. Total Equity	112
16. Cash, Securities and Financing Liabilities	114
17. Information about Financial Instruments	117
4.6 Other Notes	125
18. Auditor Fees	125
19. Events after the Reporting Date	125

# 4.1 Basis of Preparation

## 1. The Company

The Company's principal activity is acting as a holding and management company for the subsidiaries of **Airbus SE**, the "Company", a listed company in the form of a European public limited-liability company (Societas Europaea), legally seated in Amsterdam (current registered office at Mendelweg 30, 2333 CS Leiden, The Netherlands) and registered at the Dutch Commercial Register (Handelsregister) in The Hague under number 24288945. The Company is listed on the European stock exchanges in Paris, Frankfurt am Main, Madrid, Barcelona, Valencia and Bilbao. The IFRS Financial Statements were authorised for issue by the Company's Board of Directors on 15 February 2023.

## 2. Ukraine Crisis

Regarding the impact of the Ukraine Crisis, please refer to "- Note 2: Ukraine Crisis" of the Consolidated Financial Statements.

### 3. Macroeconomic Environment

Regarding the impact of changes in the macroeconomic environment, please refer to "- Note 3: Macroeconomic Environment" of the Consolidated Financial Statements.

### 4. Significant Accounting Policies

**Basis of preparation** — The Company's Financial Statements are prepared in accordance with International Financial Reporting Standards ("IFRS"), issued by the International Accounting Standards Board ("IASB") as endorsed by the European Union ("EU") and with Part 9 of Book 2 of the Netherlands Civil Code. They are prepared and reported in euro (" $\in$ ") and all values are rounded to the nearest million appropriately. Due to rounding, numbers presented may not add up precisely to the totals provided and percentages may not precisely reflect the absolute figures.

In the Company Financial Statements of Airbus SE, unless otherwise disclosed, the same accounting principles have been applied as set out in the Notes to the Consolidated Financial Statements, except for the valuation of the investments as presented under investments in subsidiaries and associates in the Company Financial Statements. These policies have been consistently applied to all years presented.

In the Company Financial Statements, the investments in subsidiaries and associates are recorded at acquisition cost. In the Company Income Statement, dividends received from investments are recorded as dividend income.

Due to this application, the Company equity and net result are not equal to the consolidated equity and net result. A reconciliation of the total shareholders' equity and profit for the period is presented in "– Note 15: Total Equity" of the Company Financial Statements.

The Company Financial Statements have been prepared on a historical cost basis, except for the equity instruments, securities and derivative instruments that have been measured at fair value.

Regarding the application of new, revised or amended IFRS issued and applying from 1 January 2022 and issued but not yet applied please refer to "- Note 6: Change in Accounting Policies and Disclosures" of the Consolidated Financial Statements.

In addition, no material changes are expected in the Company Financial Statements of Airbus SE from the implementation of the new standards not yet applied. Further information about Share-based payment and Employee Stock Ownership Plans (ESOP) is presented in "– Note 33: Share-Based Payment" and "– Note 34: Remuneration" of the Consolidated Financial Statements. A number of new or revised standards, amendments and improvements to standards as well as interpretations are not yet effective for the year ended 31 December 2022 and have not been applied in preparing these Financial Statements and early adoption is not planned:

Standards and related amendments	IASB effective date for annual reporting periods beginning on or after	Endorsement status
IFRS 17 "Insurance Contracts"	1 January 2023	Endorsed
Amendments to IAS 8 "Definition of Accounting Estimates"	1 January 2023	Endorsed
Amendments to IAS 1 "Presentation of Financial Statements and IFRS Practice Statement 2: Disclosure of Accounting policies"	1 January 2023	Endorsed
Amendments to IAS 12 "Deferred Tax related to Assets and Liabilities arising from a Single Transaction"	1 January 2023	Endorsed
Amendments to IFRS 17 "Initial Application of IFRS 17" and IFRS 9 "Comparative Information"	1 January 2023	Endorsed
Amendments to IAS 1 "Classification of Liabilities as Current or Non-current"	1 January 2024	Not yet endorsed
Amendments to IAS 1 "Non-current Liabilities with Covenants"	1 January 2024	Not yet endorsed
Amendments to IFRS 16 "Lease Liability in a Sale and Leaseback"	1 January 2024	Not yet endorsed

The information with regard to Capital Management is disclosed in "- Note 36: Capital Management", further information about Litigation and Claims refers to "- Note 39: Litigation and Claims" and Events after the Reporting Date are disclosed in "- Note 41: Events after the Reporting Date" of the Consolidated Financial Statements.

Unless reference is made to the accounting policies described in the Consolidated Financial Statements, the main accounting policies applied in the preparation of these Company Financial Statements are described in each accounting area. These accounting policies have been consistently applied to all financial years presented, unless otherwise stated.

## 5. Key Estimates and Judgements

The preparation of the Company Financial Statements requires the use of estimates and assumptions. In preparing these Financial Statements, management exercises its best judgement based upon its experience and the circumstances prevailing at that time. The estimates and assumptions are based on available information and conditions at the end of the financial period presented and are reviewed on an ongoing basis. The details regarding the use of estimates and judgements are described in "– Note 5: Key Estimates and Judgements" of the Consolidated Financial Statements.

Key accounting estimates and judgements affecting the assessment and measurement of impairment are included in "-Note 11: Investments in Subsidiaries, Associates and Participations" of the Company Financial Statements.

## 6. Climate impacts

Climate change may have a major impact on both the Company's industrial operations and its upstream and downstream value chains, including aircraft direct operations and the wider air transport ecosystem. Regarding the Climate impacts please refer to "- Note 7: Climate impacts" of the Consolidated Financial Statements.

## 7. Related Party Transactions

#### Key Management Personnel

The details regarding the compensation of key management personnel are described in "- Note 34: Remuneration" of the Consolidated Financial Statements.

#### Intercompany Transactions

A comprehensive exchange of internal services between the subsidiaries of a multinational corporation like Airbus SE is common practice. In its responsibility as holding company to manage its subsidiaries and to assist the business activities

conducted by Airbus companies and its subsidiaries, Airbus SE applies transfer prices for its business activities in conformity with market levels and in accordance with national and international tax requirements (arm's length principle).

The following table discloses the related party intercompany transactions in 2022 and 2021:

	202	22	2021		
(In € million)	Total transactions with subsidiaries	Total transactions with associates	Total transactions with subsidiaries	Total transactions with associates	
Sales of goods and services and other income	377	9	103	37	
Purchase of goods and services and other expenses	(265)	(9)	(314)	(1)	
Receivables at 31 December	9,698	1	11,258	0	
Liabilities at 31 December	(34,101)	(1)	(29,369)	0	
Loans granted / Other receivables due at 31 December	1,971	87	1,290	108	
Loans received / Other liabilities due at 31 December	0	(1,255)	(591) <sup>(1)</sup>	(1,410)	
Hedge relationships receivables at 31 December	7,081	0	4,140	0	
Hedge relationship payables at 31 December	(770)	0	(585)	0	

(1) Due to the merge of Airbus Finance BV, the existing loans between the Company and the subsidiary have been acquired and cancelled and the bonds of Airbus Finance BV from third parties have also been acquired (see "- Note 11: Investments in Subsidiaries, Associates and Participations").

For further information about granted guarantees to subsidiaries please refer to "- Note 13: Commitments and Contingencies" of the Company Financial Statements.

For further information about the impairment and the expected credit losses on receivables, please refer to "- Note 17.7: Impairment Losses" of the Company Financial Statements.

04

# 4.2 Company Performance

# 8. Total Operating Result

(In € million)	Note	2022	2021
Operating income		73	53
Corporate services rendered to Airbus companies		73	53
Operating expenses		(74)	(113)
Service fees charged by Airbus companies		(17)	(50)
Administrative expenses		(57)	(63)
Income from investments		219	28
Dividends received from Airbus companies		194	17
Gain on disposal of investments		25	11
Expense from investments		0	(21)
Impairment	11	0	(21)
Total operating result		218	(53)

Corporate services rendered to Airbus companies increased by €20 million to €73 million (2021: €53 million).

# 9. Total Financial Result

(In € million)	Note	2022	2021
Interest result		(157)	(94)
Interest income from securities measured at fair value through OCI		35	28
Interest income (expenses) from securities measured at fair value through P&L		75	(20)
Interest income on financial assets measured at amortised cost		201	55
Interest expense on financial liabilities measured at amortised cost		(468)	(157)
Other financial result		391	32
Change in fair value measurement of financial assets	11	464	57
Impairment and Expected Credit Loss	17	5	79
Others <sup>(1)</sup>		(78)	(104)
Total financial result		234	(62)

(1) Other includes various amounts such as foreign exchange result and bank fees.

The Company is acting as a financial market agent on behalf of its subsidiaries, therefore the fair value changes of derivatives are reported on a net basis.

## 10. Income Taxes

The Company is tax registered in the Netherlands. The Company is heading a fiscal unity, which also includes Airbus Defence and Space Netherlands B.V. Until 31 December 2021 Airbus Group Finance B.V. was included (see "– Note 11: Investments in Subsidiaries, Associates and Participations" of the Company Financial Statements). Therefore the Company is severally and jointly liable for income tax liabilities of the fiscal unity as a whole.

**Income taxes** — The tax expense for the year comprises deferred tax. Tax is recognised in the Income Statement, except to the extent that it relates to items recognised directly in Other Comprehensive Income.

The amount of income tax included in the Income Statement is determined in accordance with the rules established by the tax authorities in the Netherlands, based on which income taxes are payable or recoverable.

Deferred tax assets and/or liabilities, arising from temporary differences between the carrying amounts of assets and liabilities and the tax base of assets and liabilities, are calculated using the substantively enacted tax rates expected to apply when they are realised or settled. Deferred tax assets are recognised if it is probable that they will be realised.

The expense for income taxes is comprised of the following:

(In € million)	2022	2021
Current tax income (expense)	(2)	0
Deferred tax income (expense)	(15)	1
Total	(17)	1

The following table shows reconciliation from the theoretical income tax (expense) using the Dutch corporate tax rate to the reported income tax (expense):

(In € million)	2022	2021
Profit (loss) before income taxes	452	(115)
Corporate income tax rate	25.8%	25.0%
Expected income (expense) for income taxes	(117)	29
Effects from tax rate differentials / Change of tax rate	0	3
Non-taxable income from investment and associates	170	18
Income from other companies within the fiscal unity	(1)	0
Impairment on investment and associates	0	34
Other non-deductible expenses and tax-free income	(3)	22
Changes in valuation allowances (1)	(66)	(105)
Reported income (expense) for income taxes	(17)	1

(1) Reassessment of recoverability of deferred tax assets based on future taxable profits.

Deferred income taxes as of 31 December 2022 are related to the following assets and liabilities:

	1 January 2022		Other movements		Movement through income statement	31 December 2022	
(In € million)	Deferred tax assets	Deferred tax liabilities	OCI	Others	Deferred tax benefit (expense)	Deferred tax assets	Deferred tax liabilities
Securities	0	(15)	179	0	0	164	0
Financial instruments	44	0	0	0	63	125	(18)
Net operating loss and tax loss carry forwards	75	0	0	0	(15)	60	0
Deferred tax assets (liabilities) before offsetting	119	(15)	179	0	47	349	(18)
Valuation allowances on deferred tax assets	(104)	0	(164)	0	(63)	(331)	0
Set-off	(15)	15	0	0	0	(18)	18
Net deferred tax assets (liabilities)	0	0	15	0	(15)	0	0

Deferred income taxes as of 31 December 2021 are related to the following assets and liabilities:

	1 January	/ 2021	Other mo	vements	Movement through income statement	31 Decemb	ber 2021
(In € million)	Deferred tax assets	Deferred tax liabilities	OCI	Others	Deferred tax benefit (expense)	Deferred tax assets	Deferred tax liabilities
Securities	0	(41)	26	0	0	0	(15)
Financial instruments	4	0	0	0	39	44	0
Net operating loss and tax loss carry forwards	10	0	0	0	65	75	0
Deferred tax assets (liabilities) before offsetting	14	(41)	26	0	105	119	(15)
Valuation allowances on deferred tax assets	0	0	0	0	(104)	(104)	0
Set-off	(14)	14	0	0	0	(15)	15
Net deferred tax assets (liabilities) <sup>(1)</sup>	0	(27)	26	0	1	0	0

(1) 2021 figures restated in accordance with 2022 presentation.

Details of net deferred taxes recognised cumulatively in equity are as follows:

	31 Decemb		
(In € million)	2022	2021	
Financial instrument at fair value through OCI	0	(15)	
Total	0	(15)	

Deferred taxes on net operating losses ("NOLs"), trade tax loss carry forwards and tax credit carry forwards are:

(In € million)	31 Decer	31 December		
	2022	2021		
NOLS	231	292		
Tax credit carry forwards	0	0		
Tax effect	60	75		
Valuation allowances	(60)	(75)		
Deferred tax assets on NOLs and tax credit carry forwards	0	0		

As of 1 January 2022, tax losses can be carried forward indefinitely but profits in one year which exceed EUR 1 million will only be offsettable for up to 50 percent of that higher taxable profit against losses, minus an amount of EUR 1 million.

# 4.3 Operational Assets and Liabilities

### 11. Investments in Subsidiaries, Associates and Participations

(In € million)	Subsidiaries	Associates	Participations	Total
Balance at 1 January 2021	15,721	49	920	16,690
Additions	550	0	0	550
Disposals	(3)	0	0	(3)
Impairment	(21)	0	0	(21)
Share-based payment (IFRS 2)	62	0	0	62
Fair value changes through Profit or Loss	0	0	57	57
Balance at 31 December 2021	16,309	49	977	17,334
Additions	2,369	0	5	2,374
Disposals	(18)	0	0	(18)
Impairment	0	0	0	0
Share-based payment (IFRS 2)	115	0	0	115
Fair value changes through Profit or Loss $^{\left( 1\right) }$	0	0	464	464
Balance at 31 December 2022	18,775	49	1,446	20,270

(1) For more details please refer to "- Note 22: Other Investments and Other Long-Term Financial Assets" of the Consolidated Financial Statements.

### Investments in Subsidiaries, Associated Companies and Participations

Investments in subsidiaries and associated companies are stated at cost, less impairment. Dividend income from the Company's subsidiaries and associated companies is recognised when the right to receive payment is established.

The participations are stated at fair value with changes in fair value recognised in Profit and Loss.

For the purpose of impairment testing all consolidated subsidiaries are allocated to cash generating units ("CGU") in a way they are monitored for internal management purposes. At each balance sheet date, the Company reviews whether there is an indication that a CGU to which its investments in subsidiaries and associated companies belong to are impaired.

An indication for impairment of the investments in subsidiaries and associated companies may include, respectively, management's downward adjustment of the strategic plan, a significant decrease in the share price of a publicly listed company or a significant decrease in future sales. Further indications for impairment of its investments may include other areas where observable data indicates that there is a measurable decrease in the estimated future cash flows. These determinations require significant judgment. In making this judgment, management evaluates, among other factors, the financial performance of and business outlook for its investments, including factors such as industry and sector performance, changes in technology and operational and financing cash flow.

If any indication for impairment exists, the recoverable amount of the investments is estimated in order to determine the amount, if any, of the impairment loss. An investment is impaired if its recoverable amount is lower than its carrying value. The recoverable amount is defined as the higher of an investment's fair value less costs of disposal and its value in use. The determination of the investment's value in use is based on calculations using pre-tax cash flow projections based on financial budgets approved by management covering a five-year period. Cash flows beyond the five-year period are extrapolated using estimated growth rates. The discounted cash flow method is used to determine the recoverable amount of a CGU to which its investments in subsidiaries and associated companies belong. The discounted cash flow method is particularly sensitive to the selected discount rates and estimates of future cash flows by management. Key assumptions used to determine the recoverable value of the CGU are the expected future labour expenses, future interest rates, future exchange rates to translate into euro the portion of future US dollar and pound sterling which are not hedged and the estimated growth rate of terminal values.

If the recoverable amount of an investment is estimated to be less than its carrying amount, the carrying amount of the investment is reduced to its recoverable amount. Any impairment loss is recognised immediately in the Income Statement.

Impairment losses recognised in prior periods shall be reversed only if there has been a change in the estimates or external market information used to determine the investment's recoverable amount since the last impairment loss was recognised. The recoverable amount shall not exceed the carrying amount that would have been determined had no impairment loss been recognised in prior years.

The annual impairment test performed in 2022 led to an impairment charge of  $\in$ 0 million (2021:  $\in$ 21 million).

#### Change of Investments in Subsidiaries and Associates

On 26 October 2022, Airbus SE contributed 1,05% of the shares of Airbus SAS to Airbus Defence and Space S.A.U (a wholly owned subsidiary of Airbus SE) for a value of  $\notin$ 121 million.

On 27 October 2022, Airbus SE made a further capital contribution of €540 million into Premium AEROTEC GmbH. Following the creation of Airbus Aerostructures GmbH on 1 July 2022 (indirectly owned by the Company), which includes four production sites in Germany: the Hamburg plant and headquarters, the plant in Stade, and the former Premium AEROTEC plants of Nordenham and Bremen, the shareholding of Airbus SE in Premium AEROTEC GmbH has been diluted. Nevertheless Premium AEROTEC GmbH remains indirectly fully owned by Airbus SE.

On 30 November 2022, Airbus Proj B.V. merged with Airbus Defence and Space Netherlands B.V. - As a consequence, both the value of the investment and of the impairment have been recorded through profit and loss with a net impact of  $\in$ 0 million (2021:  $\in$  (187) million).

On 14 December 2022, Airbus SE made a further capital contribution of €1,800 million into Airbus Defence and Space GmbH.

During the year 2022, Airbus SE made other contributions to participations and subsidiaries for a total amount of €34 million.

		2021	2022
Head office	Company	%	
Bertrange (Luxembourg)	Aero Ré S.A.	100.00	100.00
Taufkirchen (Germany)	Airbus Defence and Space GmbH	88.71	88.71
Stevenage (UK)	Airbus Defence and Space Limited	100.00	100.00
Leiden (Netherlands)	Airbus Defence and Space Netherlands B.V.	100.00	100.00
Madrid (Spain)	Airbus Defence and Space S.A.	100.00	100.00
Munich (Germany)	Airbus Bank GmbH	100.00	100.00
Leiden (Netherlands)	Airbus Group Proj B.V.	100.00	0.00
Toulouse (France)	Airbus S.A.S.	95.78	94.73
Paris (France)	Dassault Aviation S.A.	9.90	9.90
Augsburg (Germany)	Premium Aerotec GmbH	100.00	5.33
Brussels (Belgium)	MIRIS	0.00	8.33

Information on principal investments of the Company:

Percentages represent share held directly by Airbus SE

# 12. Financial Assets and Financial Liabilities

Financial assets at 31 December 2022 and 2021:

	з	1 December
(In € million)	2022	2021
Long-term loans Airbus companies (1)	2,040	1,389
Long-term loans external	0	0
Positive fair values of derivative financial instruments	4,233	2,931
Non-current financial assets	6,273	4,320
Positive fair values of derivative financial instruments	3,596	1,981
Current portion long-term loans Airbus companies	35	9
Current accounts Airbus companies (1)	9,670	11,239
Current financial assets	13,301	13,229
Total	19,574	17,549

(1) The receivables from subsidiaries include mainly transactions in connection with the cash pooling in Airbus SE. Terms and conditions are in agreement with the prevailing market environment.

Financial liabilities at 31 December 2022 and 2021:

	31 Dece	mber
(In € million)	2022	2021
Negative fair values of derivative financial instruments	5,653	2,836
Non-current financial liabilities	5,653	2,836
Negative fair values of derivative financial instruments	3,602	1,982
Current accounts Airbus companies (1)	35,355	30,756
Current financial liabilities	38,957	32,738
Total	44,610	35,574

(1) The liabilities to subsidiaries include mainly transactions in connection with the cash pooling in Airbus SE. Terms and conditions are in agreement with the prevailing market environment

# 13. Commitments and Contingencies

#### **Off-Balance Sheet Commitments**

Airbus SE issued guarantees on behalf of Airbus companies in the amount of €10,508 million (2021: €10,858 million). The commitments of these companies to third parties mainly relate to their operating business as described in "- Note 21: Property, Plant and Equipment", "- Note 28: Sales Financing Transactions" and "- Note 38: Financial Instruments" of the Consolidated Financial Statements.

On 8 December 2015, Airbus SE entered into a partnership agreement to establish a corporate venture capital fund, dubbed Airbus Ventures Fund II, as well as a technology and business innovation center in Silicon Valley with a total commitment amount of US\$150 million. The remaining commitment is US\$8 million at 31 December 2022.

On 1 April 2019, Airbus SE entered into a partnership agreement with effective date 1 July 2019 to establish a

venture capital fund, dubbed Airbus Ventures Fund III, with a total commitment amount of US\$100 million. The remaining commitment is US\$21 million at 31 December 2022.

On 22 October 2022, Airbus SE entered into a partnership agreement to establish a venture capital fund, dubbed Airbus Ventures Fund IV, with a total commitment amount of US\$75 million.

In addition, the Company has two guarantees to cover its obligation towards the Scheme and the BAE Systems pension schemes. To mitigate its exposure, the first guarantee covers an amount up to GBP 1.25 billion for an unlimited period of time while the second one covers an uncapped amount terminating in 2046, respectively for the Scheme and the BAE Systems Pension Schemes.

# 4.4 Employees

## 14. Number of Employees

The average number of the persons employed by the Company in 2022 was 0 (2021: 1).

# 4.5 Capital Structure and Financial Instruments

# 15. Total Equity

Airbus SE's shares are exclusively ordinary shares with a par value of €1.00. The following table shows the development of the number of shares issued and fully paid:

(In number of shares)	2022	2021
Issued as at 1 January	786,083,690	784,149,270
Issued for ESOP	2,121,318	1,934,420
Issued as at 31 December	788,205,008	786,083,690
Treasury shares	(647,500)	(454,735)
Outstanding at 31 December	787,557,508	785,628,955
Authorised shares	3,000,000,000	3,000,000,000

Holders of ordinary shares are entitled to dividends and are entitled to one vote per share at general meetings of the Company.

**Capital stock** comprises the nominal amount of shares outstanding. The addition to capital stock represents the contribution for exercised options by employees of €2,121,318 (in 2021: €1,934,420) in compliance with the implemented Stock Option Plans and the Employee Stock Ownership Plans ("ESOP").

**Share premium** mainly results from contributions in kind in the course of the creation of the Company, cash contributions from the Initial Public Offering, capital increases and reductions due to the issuance and cancellation of shares.

**Retained earnings** include mainly the profit of the period and cash dividend payments to Airbus SE shareholders.

On 12 April 2022, the Annual General Meeting ("AGM") decided to distribute a gross amount of  $\in$ 1.50 per share, which was paid on 21 April 2022. For the fiscal year 2022, the Company's Board of Directors proposes a cash distribution payment of  $\in$ 1.80 per share.

Legal reserves include:

- change from *financial assets at fair value* (see "- Note 17: Information about Financial Instruments" of the Company Financial Statements);
- change in fair value of derivatives designated as cash flow hedges (see "- Note 17: Information about Financial Instruments" of the Company Financial Statements).

According to Dutch law, the OCI is considered to be a Legal Reserve and therefore when positive, the distribution is restricted.

**Treasury shares** represent the amount paid or payable for own shares held in treasury. During 2022, the number of treasury stock held by the Company increased to 647,500 compared to 454,735 as of 31 December 2021, mainly due to the share buybacks partly offset by vested shares in 2022 under LTIP 2018 (see "- Note 33: Share-based Payment" of the Consolidated Financial Statements). No shares were sold back to the market nor cancelled in 2022 (2021: 0 shares).

# Authorisations Granted by the Annual' General Meeting of Airbus SE Held on 12 April 2022

On 12 April 2022, the AGM of the Company authorised the Board of Directors, for a period expiring at the AGM to be held in 2023, to issue shares and to grant rights to subscribe for shares in the Company's share capital for the purpose of:

- ESOPs and share-related LTIPs, provided that such powers shall be limited to an aggregate of 0.14% of the Company's authorised share capital (see "- Note 33: Share-Based Payment" of the Consolidated Financial Statements);
- funding the Company and its subsidiaries, provided that such powers shall be limited to an aggregate of 0.3% of the Company's authorised share capital (see "- Note 37.3: Financing Liabilities" of the Consolidated Financial Statements).

For each operation, such powers shall not extend to issuing shares or granting rights to subscribe for shares if there is no preferential subscription right and for an aggregate issue price in excess of €500 million per share issuance.

Also on 12 April 2022, the AGM authorised the Board of Directors for an 18 months period to repurchase up to 10% of the Company's issued share capital at a price per share not less than the nominal value and not more than the higher of the price of the last independent trade and the highest current independent bid on the trading venues of the regulated market of the country in which the purchase is carried out.

Furthermore, the AGM authorised the Board of Directors to determine on a case by case basis the share repurchase programme to be implemented by the Company, if any.

#### Reconciliation Consolidated to Company Equity and Net Income

The difference between the total shareholders' equity according to the Consolidated Financial Statements and Company's Financial Statements as at 31 December 2022 and 2021 is as follows:

(In € million)	2022	2021
Consolidated equity	12,950	9,466
OCI - Restatement of investments from Consolidated to Company Financial Statements	4,382	1,864
Retained Earnings - Restatement of investments from Consolidated to Company Financial Statements	(9,819)	(2,610)
Retained Earnings - Valuation investments at historical cost	1,487	1,487
Retained Earnings - Impairment of financial assets	(1,025)	(1,029)
Company's equity	7,975	9,178

The difference between the net income according to the Consolidated Financial Statements and Company's Financial Statements for the year ended 31 December 2022 and 2021 is as follows:

(In € million)	2022	2021
Consolidated net income	4,247	4,213
Income from investments according to Consolidated Financial Statements	(4,012)	(4,571)
Income from investments according to Company Financial Statements	200	17
Loss on / Impairment of financial assets	0	244
Other valuation differences	0	(17)
Company's net income (Profit or loss for the period)	435	(114)

# 16. Cash, Securities and Financing Liabilities

### 16.1 Net Cash

	31 Dece	mber
(In € million)	2022	2021
Cash and cash equivalents	13,283	13,145
Current securities	1,692	1,245
Non-current securities	5,662	6,477
Gross cash position	20,637	20,867
Short-term financing liabilities	0	(591)
Long-term financing liabilities	(7,903)	(10,328)
Interest rate swap (1)	(1,394)	97
Total	11,340	10,045
	,	

(1) The company has decided to refine the net cash definition to include interest rate contracts related to fair value hedges, which is reflected in the 2022 and 2021 balances.

The net cash position on 31 December 2022 amounted to €11,340 million (2021: €10,045 million), with a gross cash position of €20,636 million (2021: €20,867 million).

### 16.2 Cash and Cash Equivalents

Cash and cash equivalents are composed of the following elements:

(In € million)	31 D	31 December			
	2022	2021			
Bank account and petty cash	1,147	537			
Short-term securities (at fair value through profit or loss)	11,135	12,075			
Short-term securities (at fair value through OCI)	1,001	533			
Total cash and cash equivalents	13,283	13,145			

Only securities with a maturity of three months or less from the date of the acquisition, that are readily convertible to known amounts of cash and which are subject to an insignificant risk of changes in value are recognised in cash equivalents.

The main variations are as follows:

Cash provided by operating activities amounted to  ${\in}\text{-}387$  million in 2022.

Cash used for investing activities amounted to €-3,056 million, mainly reflecting the net investment in securities €-291 million and the net investment in subsidiaries €-2,374 million (see "- Note 11:

Investments in Subsidiaries, Associates and Participations" of the Company Financial Statements).

Cash used for financing activities amounted to €3,429 million and mainly reflects the increase in current accounts Airbus companies €6,076 million, the pre-payment of a €1 billion bond, the repayment of the repo transaction with Airbus Bank €591 million and the dividend payment €1,181 million (see "– Note 16: Cash, Securities and Financing Liabilities" of the Company Financial Statements).

See IFRS Company Statement of Cash Flows for the years ended 31 December 2022 and 2021.

### 16.3 Securities

(In € million)	31 Deceml	31 December			
	2022	2021			
Current securities (at fair value through OCI)	1,692	1,245			
Non-current securities (at fair value through OCI)	5,662	6,477			
Total securities	7,354	7,721			

The majority of the Company's securities consists of debt securities and are classified at fair value through OCI (see "– Note 38.2: Carrying Amounts and Fair Values of Financial Instruments" of the Consolidated Financial Statements).

The Company's securities portfolio amounts to €7,354 million and €7,721 million as of 31 December 2022 and 2021, respectively. The security portfolio contains a non-current portion of €5,662 million (2021: €6,477 million), and a current portion of €1,692 million (2021: €1,245 million).

Included in the securities portfolio as of 31 December 2022 and 2021, respectively, are corporate and government bonds bearing either fixed rate coupons ( $\in$ 7,953 million nominal value; 2021:  $\in$ 7,497 million) or floating rate coupons ( $\in$ 0 million nominal value; 2021:  $\in$ 50 million).

When the Company enters into securities lending or other financing activities that involve the pledging of securities as collateral, the securities pledged continue to be recognised on the balance sheet. As of 31 December 2022 and 2021, there were no securities pledged as collateral for borrowings from banks.

### 16.4 Financing Liabilities

**Current and non-current classification** - A financial asset or liability is classified as current if it is settled within 12 months after the reporting date, and as non-current otherwise.

**Financing liabilities** comprise obligations towards financial institutions, issued corporate bonds, and borrowing received from associates and other parties.

		Carrying a (In € mi					
	Principal amount	31 Dece	mber	Coupon or interest	Effective interest		
	(In million)	2022	2021	rate	rate	Maturity	Additional features
Loans from financial institutions							
Airbus Bank GmbH		0	591				
Bonds							
EMTN 15 years	€500	444	525	2.12%	2.21%	Oct. 2029	Interest rate swapped into 3M Euribor +0.84%
EMTN 10 years	€823	799	1,043	2.38%	2.42%	Apr. 2024	Interest rate swapped into 3M Euribor +1.40%
EMTN 10 years	€461	419	645	0.88%	0.98%	May 2026	Interest rate swapped into 3M Euribor +0.50%
EMTN 15 years	€900	737	903	1.38%	1.50%	May 2031	Interest rate swapped into 3M Euribor +0.66%
EMTN 5 years	€561	515	732	1.63%	1,80%	Apr. 2025	Interest rate swapped into 3M Euribor +2.01%
EMTN 8 years	€611	512	725	2.00%	2.10%	Apr. 2028	Interest rate swapped into 3M Euribor +2.15%
EMTN 12 years	€1,000	754	957	2,38%	2.49%	Apr. 2032	Interest rate swapped into 3M Euribor +2.24%
EMTN 6 years	€894	792	1,215	1,38%	1,47%	Jun. 2026	Interest rate swapped into 3M Euribor +1.66%
EMTN 10 years	€1,250	989	1,200	1.63%	1,74%	Jun. 2030	Interest rate swapped into 3M Euribor +1.61%
EMTN 20 years	€1,000	646	958	2.38%	2,44%	Jun. 2040	Interest rate swapped into 3M Euribor +1.93%
US\$ Bond 10 years	US\$750	653	694	3.15%	3.20%	April 2027	Interest rate swapped into 3M Libor +0.87%
US\$ Bond 30 years	US\$750	643	731	3.95%	4.02%	April 2047	Interest rate swapped into 3M Libor +1.61%
Total		7,903	10,919				
Thereof non-current financing liabilities		7,903	10,328				
Thereof current financing liabilities		0	591				

**Long-term financing liabilities**, mainly comprising bonds and liabilities to financial institutions, decreased by € -2,425 million to €7,903 million (2021: €10,328 million), mainly due to the decrease in values of bonds linked to higher interest rates and a €1 billion bond buyback performed in June 2022 (see "– Note 17: Information about Financial Instruments" of the Company Financial Statements).

**Short-term financing liabilities** decreased by  $\in$ -591 million to  $\in$ 0 million (2021:  $\in$ 591 million), mainly due to repayment of the repo transaction with Airbus Bank. As part of group-wide liquidity management, the Company could agree on repo transaction with Airbus Bank to increase flexibility and short-term borrowing capacity.

The Company can issue commercial papers under its €11 billion Negotiable European Commercial Paper ("NEuCP") programme, its €4 billion Euro Commercial Paper ("ECP") programme and its US\$3 billion US Commercial Paper programme.

As of 31 December 2022, there were no outstanding amounts under any of its Commercial Paper Programme.

Reconciliation of liabilities arising from financing liabilities:

			Nor			
(In € million)	Balance at 1 January 2022	Cash flows	Fair value through profit or loss	Foreign exchange movements	Others	Balance at 31 December 2022
Bonds and commercial papers	10,328	(978)	(1,517)	80	(10)	7,903
Liabilities to financial institutions	0	0	0	0	0	0
Loans from Subsidiaries	591	(591)	0	0	0	0
Total	10,919	(1,569)	(1,517)	80	(10)	7,903

			Non-cash movements			
(In € million)	Balance at 1 January 2021	Cash flows	Fair value through profit or loss	Foreign exchange movements	Others <sup>(1)</sup>	Balance at 31 December 2021
Bonds and commercial papers	8,358	(1,078)	(46)	102	2,992	10,328
Liabilities to financial institutions	81	(82)	0	1	0	0
Loans from Subsidiairies	4,073	(233)	(279)	10	(2,979)	591
Total	12,512	(1,394)	(325)	113	14	10,919

(1) Due to the merge of Airbus Finance BV, the existing loans between the Company and the subsidiary have been acquired and cancelled and the bonds of Airbus Finance BV from third parties have also been acquired (see "- Note 11: Investments in Subsidiaries, Associates and Participations" of the Company Financial Statements).

# 17. Information about Financial Instruments

### 17.1 Financial Risk Management

The Company acts as an intermediary for its subsidiaries when they wish to enter into derivative contracts to hedge against foreign exchange risk or other market risks such as interest rate risk, commodity price risk or equity price risk. The Company's practice is to set up a derivative contract with a subsidiary and at the same time enter into a back-to-back derivative transaction with a bank. Contracts with subsidiaries being thus mirrored (on a one-to-one basis) by contracts with banks, the Company's net exposure is virtually zero. There are, however, a few derivative contracts the Company holds in order to hedge its own market risk exposure.

As the Company's back-to-back hedge contracts are entered

#### Market Risk

Foreign exchange risk — The Company manages a long-term hedge portfolio with maturities of several years for its subsidiaries, mainly Airbus, and to a small extent for its joint ventures or associates. This hedge portfolio covers a large

into with different counterparties, their fair values are reflected separately in the statement of Financial Position and recognised as other financial assets and financial liabilities as disclosed in "– Note 12: Financial assets and liabilities" of the Company Financial Statements.

In the Income Statement, the results of the back-to-back hedge transactions, both realised and unrealised, are presented on a net basis as the Company acts as an agent for its subsidiaries.

The Company's overall financial risk management activities and their objectives are described in detail in "– Note 38.1: Financial Risk Management" of the Consolidated Financial Statements.

portion of Airbus' firm commitments and highly probable forecast transactions. As explained above, owing to the Company's back-to-back approach, its own exposure to foreign exchange risk is very limited. **Interest rate risk** — The Company uses an asset-liability management approach with the objective to limit its interest rate risk. It undertakes to match the risk profile of its interest-bearing assets with those of its interest-bearing liabilities. The remaining net interest rate exposure is managed through several types of interest rate derivatives, such as interest rate swaps and interest rate futures contracts, in order to minimise risks and financial impacts.

The vast majority of related interest rate hedges qualify for hedge accounting, and most of them are accounted for under the fair value hedge model. As a result, both the fair value changes of these derivatives and the portion of the hedged items' fair value change that is attributable to the hedged interest rate risk are recognised in Profit and Loss, where they offset to the extent the hedge is effective. The Company has applied the relief introduced by the amendments made to IFRS 9 in September 2019 on hedge accounting, having the effect that the IBOR reform should not cause hedge accounting to terminate.

The Company invests in financial instruments such as overnight deposits, certificates of deposits, commercial papers, other money market instruments and short-term as well as medium-term bonds. For its financial instruments portfolio, the Company has an Asset Liability Management Committee in place that meets regularly and aims to limit the interest rate risk on a fair value basis through a value-at-risk approach, from which results a hedge ratio that is however not actively steered.

**Commodity price risk** — The Company manages a hedge portfolio for its subsidiaries. Owing to the Company's back-to-back approach, its own exposure to foreign exchange risk is very limited.

**Equity price risk** — The Company is to a small extent invested in equity securities mainly for operational reasons. Its exposure to equity price risk is hence limited. Furthermore, it is exposed under its LTIP to the risk of the Company share price increases.

**Sensitivities of market risks** — The approach used to measure and control market risk exposure within the Company's financial instrument portfolio is amongst other key indicators the value-at-risk ("VaR"). For information about VaR and the approach used by the Company to assess and monitor sensitivities of market risks please refer to "-Note 38.1: Financial Risk Management" of the Consolidated Financial Statements.

The Company is part of the Group risk management process, which is more fully described in "– Note 38.1: Financial Risk Management" of the Consolidated Financial Statements.

A summary of the VaR position of the Company's financial instruments portfolio at 31 December 2022 and 31 December 2021 is as follows:

(In € million)	Total VaR	Equity price VaR	Currency VaR	Interest rate VaR
31 December 2022				
Foreign exchange hedges	20	0	19	1
Financing liabilities, financial assets (including cash, cash equivalents, securities and related hedges)	194	66	18	175
Equity swaps	2	2	0	0
Diversification effect	(29)	0	(34)	(2)
All financial instruments	187	68	3	174
31 December 2021				
Foreign exchange hedges	8	0	8	1
Financing liabilities, financial assets (including cash, cash equivalents, securities and related hedges)	67	58	4	51
Equity swaps	5	5	0	0
Diversification effect	(12)	(2)	(8)	(1)
All financial instruments	68	61	4	51

The increase in the total VaR of €119 million (2021: €68 million) is mainly attributable to the exceptional increase of interest rate volatility due to Global Central Banks historical rate hikes in 2022. The derivative instruments entered into with external counterparties are passed on a 1:1 basis to Airbus entities. As a result, the respective market risks of the external derivative instruments are offset by corresponding opposite market risks of intragroup transactions.

### Liquidity Risk

The Company's policy is to maintain sufficient cash and cash equivalents at any time to meet its present and future commitments as they fall due. It manages its liquidity by holding adequate volumes of liquid assets and maintains a committed revolving credit facility, in addition to the cash inflow generated by its operating business. The Company continues to keep within its asset portfolio the focus on low counterparty risk. In addition, it maintains a set of other funding sources, and accordingly may raise loans from commercial banks and Development Finance Institutions and issue bonds, notes and commercial papers or enter into security lending agreements. Adverse changes in the capital markets could increase its funding costs and limit its financial flexibility. For further information relating to Commercial Paper Programme (see "– Note 16.4: Financing Liabilities" of the Company Financial Statements).

In particular, Airbus signed on 5 July 2022 a €8 billion Sustainability Linked Revolving Syndicated Credit Facility in order to refinance its €6 billion existing facility signed in 2020.

Further, the management of the vast majority of the Company's liquidity exposure is centralised by a daily cash concentration process. This process enables it to manage its liquidity surplus as well as its liquidity requirements according to the actual needs of its subsidiaries. In addition, management monitors the Company's liquidity reserve as well as the expected cash flows from its operations.

The contractual maturities of the Company financial liabilities, based on undiscounted cash flows and including interest payments, if applicable, are as follows:

(In € million)	Carrying amount	Contractual cash flows	< 1 year	1 year- 2 years	2 years- 3 years	3 years- 4 years	4 years- 5 years	More than 5 years
31 December 2022								
Non-derivative financial liabilities (1)	(43,258)	(46,785)	(35,553)	(1,021)	(740)	(1,524)	(856)	(7,091)
Derivative financial liabilities	(9,255)	(11,631)	(3,867)	(2,866)	(1,690)	(1,090)	(706)	(1,412)
Total	(52,513)	(58,416)	(39,420)	(3,887)	(2,430)	(2,614)	(1,562)	(8,503)
31 December 2021								
Non-derivative financial liabilities (1)	(41,675)	(43,918)	(31,559)	(211)	(1,211)	(937)	(2,025)	(7,975)
Derivative financial liabilities	(4,818)	(6,260)	(1,938)	(1,678)	(1,244)	(728)	(440)	(232)
Total	(46,493)	(50,178)	(33,497)	(1,889)	(2,455)	(1,665)	(2,465)	(8,207)

(1) Current accounts Group companies have been included in "Non-derivative financial liabilities" and have a maturity less than 1 year.

### Credit Risk

The Company is exposed to credit risk to the extent of non-performance by its counterparts with regard to financial instruments or issuers of financial instruments for gross cash investments. However, it has policies in place to avoid concentrations of credit risk and to ensure that credit risk is limited.

As far as central treasury activities are concerned, credit risk resulting from financial instruments is managed by the Company. In order to ensure sufficient diversification, a credit limit system is used.

The Company monitors the performance of the individual financial instruments and the impact of market developments on their performance and takes appropriate action on foreseeable adverse development based on pre-defined procedures and escalation levels.

Sales of products and services are made to customers after having conducted appropriate internal credit risk assessment.

The booked amount of financial assets represents the

maximum credit exposure. The credit quality of financial assets can be assessed by reference to external credit rating (if available) or internal assessment of customers' creditworthiness by way of internal risk pricing methods.

In 2022, the trade receivables, neither past due nor impaired amount to  $\in$ 28 million (in 2021:  $\in$ 19 million).

The Company measures loss allowances at an amount that represents credit losses resulting from default events that are possible within the next 12 months, unless the credit risk on a financial instrument has increased significantly since initial recognition, as described in "– Note 38.7: Impairment losses" of the Consolidated Financial Statements. In 2022, an amount of  $\in$ 5 million of impairment gain on financial assets is recognised in Profit and Loss (2021:  $\in$ -1 million).

For further information relating to gross credit risk and impairment (see "– Note 17: Information about Financial Instruments" of the Company Financial Statements).

### 17.2 Carrying Amounts and Fair Values of Financial Instruments

**Financial instruments** — The Company's financial assets mainly consist of cash, short to medium-term deposits and securities. The Company's financial liabilities include intragroup liabilities, obligations towards financial institutions and issued bonds. The Company has the same classification and accounting policies as in the Consolidated Financial Statements. Please refer to "– Note 38.1: Financial Risk Management" of the Consolidated Financial Statements for more information.

The Company classifies its financial assets in one of the following categories: (i) at fair value through OCI, (ii) at fair value through profit and loss and (iii) at amortised cost. Classification depends on the Company's business model for managing the financial assets and the contractual terms of the cash flows.

The Company assigns its financial instruments (excluding its at-cost investments, which are outside the scope of IFRS 9 "Financial Instruments") into classes based on their category in the Statement of Financial Position.

The following table presents the carrying amounts and fair values of financial instruments by class and by IFRS 9 measurement category as of 31 December 2022:

	Fair value through	Fair value	Financial assets a at amortise		Financial instrument Total	
(In € million)	profit or loss		Amortised cost	Fair value	Book value	Fair value
Assets						
Other investments and long-term financial assets						
Equity investments	1,446	0	0	0	1,446	1,446
Loans	0	0	2,075	2,194	2,075	2,194
Trade receivables	0	0	28	28	28	28
Other financial assets						
Derivative instruments	7,829	0	0	0	7,829	7,829
Current account Group companies	0	0	9,670	9,670	9,670	9,670
Securities	0	7,354	0	0	7,354	7,354
Cash and cash equivalents	11,135	1,001	1,146	1,146	13,282	13,282
Total	20,410	8,355	12,919	13,038	41,684	41,803
Liabilities						
Financing liabilities						
Bonds and commercial papers	0	0	7,903	8,356	7,903	8,356
Internal loans payable	0	0	0	0	0	0
Other financial liabilities						
Derivative instruments	9,255	0	0	0	9,255	9,255
Current accounts Group companies	0	0	35,355	35,355	35,355	35,355
Trade liabilities	0	0	18	18	18	18
Total	9,255	0	43,276	43,729	52,531	52,984

The following table presents the carrying amounts and fair values of financial instruments by class and by IFRS 9 measurement category as of 31 December 2021:

	Fair value through	Fair value	Financial assets a at amortise		Financial instrument Total	
(In € million)	profit or loss		Amortised cost	Fair value	Book value	Fair value
Assets						
Other investments and long-term financial assets						
Equity investments	977	0	0	0	977	977
Loans	0	0	1,398	1,427	1,398	1,427
Trade receivables	0	0	19	19	19	19
Other financial assets						
Derivative instruments	4,912	0	0	0	4,912	4,912
Current account Group companies	0	0	11,239	11,239	11,239	11,239
Securities	0	7,721	0	0	7,721	7,721
Cash and cash equivalents	12,075	533	537	537	13,145	13,145
Total	17,964	8,254	13,193	13,222	39,411	39,440
Liabilities						
Financing liabilities						
Bonds and commercial papers	0	0	10,328	11,145	10,328	11,145
Internal loans payable	0	0	591	0	591	0
Other financial liabilities						
Derivative instruments	4,818	0	0	0	4,818	4,818
Current accounts Group companies	0	0	30,756	30,756	30,756	30,756
Trade liabilities	0	0	39	39	39	39
Total	4,818	0	41,714	41,941	46,533	46,759

(1) 2021 figures restated in accordance with 2022 presentation.

#### Fair Value Hierarchy

For further details please refer to "- Note 38.2: Carrying Amounts and Fair Values of Financial Instruments" of the Consolidated Financial Statements.

The fair values disclosed for financial instruments accounted for at amortised cost reflect Level 2 input.

The following table presents the carrying amounts of the financial instruments held at fair value across the three levels of the **fair** value hierarchy as of 31 December 2022 and 2021, respectively:

		2022				2021		
(In € million)	Level 1	Level 2	Total	Level 1	Level 2	Total		
Financial assets measured at fair value								
Equity instruments	1,446	0	1,446	977	0	977		
Derivative instruments	0	7,829	7,829	0	4,912	4,912		
Securities	7,354	0	7,354	7,721	0	7,721		
Cash equivalents	11,135	1,001	12,136	12,075	533	12,608		
Total	19,935	8,830	28,765	20,773	5,445	26,218		
Financial liabilities measured at fair value			0					
Derivative instruments	0	9,255	9,255	0	4,818	4,818		
Total	0	9,255	9,255	0	4,818	4,818		

### Financial Assets Designated at Fair Value through Profit or Loss

The following types of financial assets held at 31 December 2022 and 2021, respectively, are designated at fair value through profit or loss:

	Nominal amount at initia			
(In € million)	31 December 2022	31 December 2021		
Designated at fair value through profit or loss at recognition:				
Money market funds (accumulating)	11,135	12,075		
Total	11,135	12,075		

The Company manages these assets and measures their performance on a fair value basis.

# 17.3 Potential Effect of Set-Off Rights on Recognised Financial Assets and Liabilities

The Company reports all its financial assets and financial liabilities on a gross basis. With each derivative counterparty there are master netting agreements in place providing for the immediate close-out of all outstanding derivative transactions and payment of the net termination amount in the event a party to the agreement defaults or another defined termination event occurs. The following tables set out, on a counterparty specific basis, the potential effect of master netting agreements on the Company's financial position, separately for financial assets and financial liabilities that were subject to such agreements as of 31 December 2022 and 31 December 2021, respectively:

	0	Financial	Net amounts presented in the Financial Statements	Related amoun the Statemer Pos		
Derivative instruments (In € million)	Gross amounts recognised			Financial instruments		Net amount
31 December 2022						
Financial assets	7,829	0	7,829	(1,410)	0	6,419
Financial liabilities	9,255	0	9,255	(1,410)	0	7,845
31 December 2021						
Financial assets	1,060	0	1,060	(835)	0	225
Financial liabilities	4,230	0	4,230	(835)	0	3,395

### 17.4 Notional Amounts of Derivative Financial Instruments

The notional amount of **interest rate contracts** are as follows, specified by year of expected maturity:

(In € million)		Remaining period							
	1 year	2 years	3 years	4 years	5 years	6 years	7 years	> 7 years	Total
31 December 2022	42	922	703	1,367	1,475	654	517	4,200	9,880
31 December 2021	0	0	1,000	750	1,850	1,324	750	4,650	10,324

The notional amounts of equity swaps are as follows:

(In € million)	Remaining period					
	1 year	2 years	3 years	4 years	> 4 years	Total
31 December 2022	17	22	14	0	0	53
31 December 2021	18	17	18	10	0	63

### 17.5 Derivative Financial Instruments and Hedge Accounting Disclosure

The following table presents the amounts relating to items designated as hedging instruments:

	31 December					
	2022		2021			
	Carr	ying values	Carry	ing values		
(In ∈ million)	Asset	Liability	Asset	Liability		
Foreign currency risk	0	0	0	0		
Interest rate risk	0	1,394	190	93		
Commodity swap risk	0	0	0	0		
Equity swap risk	0	0	0	0		
Total	0	1,394	190	93		

### 17.6 Net Gains or Net Losses

The Company's net gains or net losses recognised in profit or loss in 2022 and 2021, respectively are as follows:

	31 Decer	mber
(In € million)	2022	2021
Financial assets or financial liabilities at fair value through profit or loss:		
Held for trading	(46)	29
Designated on initial recognition	142	318
Financial assets at amortised cost <sup>(1)</sup>	(90)	268
Financial assets at fair value through OCI	55	20
Financial assets at fair value through profit or loss	464	57
Financial liabilities measured at amortised cost	(111)	(737)
Total	414	(45)

(1) Including impairment and Expected Credit Losses on Financial assets at amortised cost.

### 17.7 Impairment Losses

**Loss allowances** — For its portfolio of debt instruments including bonds, term deposits and commercial papers, the Company measures loss allowances at an amount that represents credit losses resulting from default events that are possible within the next 12 months, unless the credit risk on a financial instrument has increased significantly since initial recognition. In the event of such significant increase in credit risk the Company measures loss allowances for that financial instrument at an amount equal to its life-time expected losses, *i.e.* at an amount equal to the expected credit losses that result from all possible default events over the expected life of that financial instrument.

The Company applies the low credit risk exemption allowing the Company to assume that there is no significant increase in credit risk since initial recognition of a financial instrument, if the instrument is determined to have low credit risk at the reporting date. Similarly, the Company has determined that its trade receivables generally have low credit risk. The Company applies the simplified approach permitted by IFRS 9 of measuring expected credit losses of trade receivables on a lifetime basis from initial recognition.

**Investment grade instruments** — The Company considers a significant increase in credit risk to have occurred, if there is a downgrade by four notches such that the instrument moves into a high yield bucket as a direct result of the downgrade. With respect to instruments that were high yield at initial recognition, a downgrade by four notches is considered as a significant increase in credit risk.

(In € million)	Stage 1 12-month ECL	Stage 2 Life-time ECL	Stage 3 Credit impaired ECL	Total
At 1 January 2022	7	6	0	13
Change in financial assets and risk parameters	1	(6)	0	(5)
At 31 December 2022	8	0	0	8
	Stage 1	Stage 2	Stage 3	
(In € million)	12-month ECL	Life-time ECL	Credit impaired ECL	Total
At 1 January 2021	4	94	0	98
Change in financial assets and risk parameters	3	(88)	0	(85)
At 31 December 2021	7	6	0	13

There are no significant impairment on Financial Assets recognised in Profit and Loss in 2022 and 2021 respectively.

# 4.6 Other Notes

# 18. Auditor Fees

Fees related to professional services rendered by the Company's auditor, Ernst & Young Accountants LLP, for the fiscal year 2022 were €0.8 million (in 2021: €0.7 million) and the fees related to professional services rendered other EY member firms €1.9 million (in 2021: €1.8 million). These fees relate to audit services only.

# 19. Events after the Reporting Date

Regarding the events after the reporting date, please refer to "- Note 41: Events after the Reporting Date" of the Consolidated Financial Statements.

04



# 05

Other Supplementary Information

# Other supplementary Information

# 1. Appropriation of Result

Articles 30 and 31 of the Articles of Association provide that the Board of Directors shall determine which part of the result shall be attributed to the reserves. The General Meeting of Shareholders may dispose of a reserve only upon a proposal of the Board of Directors and to the extent it is permitted by law and the Articles of Association. Dividends may only be paid after adoption of the annual accounts from which it appears that the shareholders' equity of the Company is more than the amount of the issued and paid-in part of the capital increased by the reserves that must be maintained by law.

It will be proposed at the Annual General Meeting of Shareholders that the gain for the period of €435 million as shown in the income statements for the financial year 2022 is to be added to retained earnings. For the fiscal year 2022, the Company's Board of Directors proposes a cash distribution payment of €1.80 per share.



### Airbus SE

Mendelweg 30 2333 CS Leiden The Netherlands